### UNITED STATES SECURITIES AND EXCHANGE COMMISSION

Washington, D.C. 20549

#### FORM F-1 REGISTRATION STATEMENT UNDER

THE SECURITIES ACT OF 1933

## Waldencast plc

(Exact name of registrant as specified in its charter)

2844 (Primary Standard Industrial 98-1575727

(I.R.S. Employer Identification No.)

10 Bank Street, Suite 560 White Plains, NY 10606 (917) 546-6828

Classification Code Number

(Address, including zip code and telephone number, including area code, of registrant's principal executive offices)

Michel Brousset Chief Executive Officer c/o Waldencast plc 10 Bank Street, Suite 560 White Plains, NY 10606 (917) 546-6828 (Name, address, including zip code, and telephone number, including area code, of agent for service)

Copies to:

Paul T. Schnell, Esq. Gregg A. Noel, Esq. Maxim O. Mayer-Cesiano, Esq. Michael J. Schwartz, Esq. Skadden, Arps, Slate, Meagher & Flom LLP One Manhattan West New York, NY 10001 (212) 735-3000

Approximate date of commencement of proposed sale to the public: As soon as practicable after this Registration Statement becomes effective.

If any of the securities being registered on this Form are to be offered on a delayed or continuous basis pursuant to Rule 415 under the Securities Act of 1933, check the following box.

If this Form is filed to register additional securities for an offering pursuant to Rule 462(b) under the Securities Act, please check the following box and list the Securities Act registration statement number of the earlier effective registration statement for the same offering.  $\Box$ 

If this Form is a post-effective amendment filed pursuant to Rule 462(c) under the Securities Act, check the following box and list the Securities Act registration statement number of the earlier effective registration statement for the same offering.  $\Box$ 

If this Form is a post-effective amendment filed pursuant to Rule 462(d) under the Securities Act, check the following box and list the Securities Act registration statement number of the earlier effective registration statement for the same offering.  $\Box$ 

Indicate by check mark whether the registrant is an emerging growth company as defined in Rule 405 of the Securities Act of 1933 (§230.405 of this chapter) or Rule 12b-2 of the Securities Exchange Act of 1934 (§240.12b-2 of this chapter).

Emerging growth company

Jersey (State or other jurisdiction of

incorporation or organization)

If an emerging growth company, indicate by check mark if the registrant has elected not to use the extended transition period for complying with any new or revised financial accounting standards provided pursuant to Section 13(a) of the Exchange Act.  $\Box$ 

The Registrant hereby amends this Registration Statement on such date or dates as may be necessary to delay its effective date until the Registrant shall file a further amendment which specifically states that this Registration Statement shall thereafter become effective in accordance with Section 8(a) of the Securities Act of 1933, as amended, or until the Registration Statement shall become effective on such date as the U.S. Securities and Exchange Commission, acting pursuant to said Section 8(a), may determine. The information in this prospectus is not complete and may be changed. Neither we nor the selling shareholders may sell these securities described herein until the registration statement filed with the Securities and Exchange Commission is effective. This prospectus is not an offer to sell and is not soliciting an offer to buy the securities in any jurisdiction where the offer or sale is not permitted.

SUBJECT TO COMPLETION, DATED AUGUST 24, 2022

PRELIMINARY PROSPECTUS

# waldencast

## Waldencast plc

#### Up to 29,533,282 Class A Ordinary Shares (for issuance)

#### Up to 121,120,063 Class A Ordinary Shares (for resale)

#### Up to 18,033,332 Warrants to Purchase Class A Ordinary Shares (for resale)

This prospectus relates to the issuance by us of up to 29,533,282 Class A ordinary shares, par value \$0.0001 ("Class A ordinary shares"), consisting of: (i) Class A ordinary shares issuable upon the exercise of the private placement warrants (as defined below) and (ii) Class A ordinary shares issuable upon the exercise of the public warrants (as defined below).

This prospectus also relates to the resale by certain of the selling holders named in this prospectus and their pledgees, donees, transferees, assignees and successors (the "Selling Holders") of: (1) up to 121,120,063 Class A ordinary shares, consisting of (i) 8,545,000 Class A ordinary shares converted from the founder shares (as defined below) held in the aggregate by Burwell Mountain PTC LLC, as trustee of Burwell Mountain Trust (collectively, "Burwell"), Dynamo Master Fund and Waldencast Ventures LP (each, a member of the Waldencast Long-Term Capital LLC, a Cayman Islands limited liability company (the "Sponsor"); (ii) 80,000 Class A ordinary shares converted from the founder shares held by the Investor Directors (as defined below); (iii) 20,000 Class A ordinary shares issued to Aaron Chatterley, one of our independent directors, in a private placement exempt from registration pursuant to Section 4(a)(2) of the Securities Act, and Rule 506 of Regulation D promulgated thereunder, in connection with the consummation of the Business Combination; (iv) 28,237,506 Class A ordinary shares issued pursuant to the Obagi Merger Agreement (as defined below); (v) 21,104,225 Class A ordinary shares issuable in exchange for 21,104,225 Waldencast LP Common Units (as defined below) (and the redemption by Waldencast of an equivalent number of Class B ordinary shares, par value \$0.0001 per share ("Class B ordinary shares") held by such holder for no additional consideration) pursuant to the Milk Equity Purchase Agreement (as defined below); (vi) 13,300,000 Class A ordinary shares issued pursuant the Forward Purchase Agreements (as defined below); and (viii) 18,033,332 Class A ordinary shares issuable in respect of the private placement warrants and (2) up to 18,033,332 private placement warrants.

This prospectus provides you with a general description of such securities and the general manner in which we and the Selling Holders may offer or sell the securities. More specific terms of any securities that we and the Selling Holders may offer or sell may be provided in a prospectus supplement that describes, among other things, the specific amounts and prices of the securities being offered and the terms of the offering. The prospectus supplement may also add, update or change information contained in this prospectus.

We will not receive any proceeds from the sale of the Class A ordinary shares or warrants by the Selling Holders pursuant to this prospectus. We also will not receive any proceeds from the issuance of the Class A ordinary shares by us pursuant to this prospectus, except with respect to amounts received by us upon exercise of the warrants to the extent such warrants are exercised for cash. However, as of the date of this prospectus, our warrants are "out-of-the money," which means that the trading price of Class A ordinary shares underlying our warrants is below the \$11.50 exercise price of the warrants. For so long as the warrants remain "out-of-the money," we do not expect warrantholders to exercise their warrants and, therefore, we do not expect to receive cash proceeds from any such exercise. See the risk factor entitled *"There is no guarantee that the warrants will ever be in the money, and they may expire worthless*" for more information. We will pay the expenses, other than underwriting discounts and commissions, associated with the sale of securities pursuant to this prospectus. Our registration of the securities covered by this prospectus in a number of different ways and at varying prices. We provide more information in the section entitled *"Plan of Distribution.*"

You should read this prospectus and any prospectus supplement or amendment carefully before you invest in our securities.

Our Class A ordinary shares and warrants are traded on The Nasdaq Stock Market LLC ("Nasdaq") under the symbols "WALD" and "WALDW," respectively. On August 22, 2022, the closing price of our Class A ordinary shares was \$8.30 per share and the closing price of our warrants was \$1.00 per warrant.

#### Investing in our securities involves risks. See "Risk Factors" beginning on page 9 and in any applicable prospectus supplement.

None of the U.S. Securities and Exchange Commission or any state securities commission has approved or disapproved of the securities or determined if this prospectus is accurate or adequate. Any representation to the contrary is a criminal offense.

The date of this prospectus is , 2022.

#### TABLE OF CONTENTS

About this Prospectus	ii
Trademarks	iv
Selected Definitions	v
Cautionary Note Regarding Forward-Looking Statements	ix
Prospectus Summary	1
The Offering	8
<u>Risk Factors</u>	9
<u>Use of Proceeds</u>	76
Dividend Policy	77
Unaudited Pro Forma Condensed Combined Financial Information	78
Waldencast's Management's Discussion and Analysis of Financial Condition and Results of Operations	100
Obagi's Management's Discussion and Analysis of Financial Condition and Results of Operations	105
Milk's Management's Discussion and Analysis of Financial Condition and Results of Operations	129
<u>Our Business</u>	139
<u>Management</u>	174
Executive Compensation	182
Certain Relationships and Related Party Transactions	187
Beneficial Ownership of Securities	193
Selling Holders	195
Description of Share Capital	200
U.S. Federal Income Tax Considerations	210
Jersey Tax Considerations	217
Plan of Distribution	219
Expenses Related to this Offering	221
Legal Matters	221
Experts	221
Enforceability of Civil Liability	222
Where You Can Find More Information	222
Index to Consolidated Financial Information	F-1

#### i

#### ABOUT THIS PROSPECTUS

This prospectus is part of a registration statement on Form F-1 that we filed with the SEC using a "shelf" registration process. Under this shelf registration process, we and the Selling Holders may, from time to time, issue, offer and sell, as applicable, any combination of the securities described in this prospectus in one or more offerings. We may use the shelf registration statement to issue up to an aggregate of 29,533,282 Class A ordinary shares upon exercise of the public warrants and private placement warrants. The Selling Holders may use the shelf registration statement to sell up to an aggregate of 121,120,063 Class A ordinary shares and up to 18,033,332 warrants from time to time through any means described in the section entitled "*Plan of Distribution*." More specific terms of any securities that the Selling Holders offer and sell may be provided in a prospectus supplement that describes, among other things, the specific amounts and prices of the Class A ordinary shares and/or warrants being offered and the terms of the offering.

A prospectus supplement may also add, update or change information included in this prospectus. Any statement contained in this prospectus will be deemed to be modified or superseded for purposes of this prospectus to the extent that a statement contained in such prospectus supplement modifies or supersedes such statement. Any statement so modified will be deemed to constitute a part of this prospectus only as so modified, and any statement so superseded will be deemed not to constitute a part of this prospectus. You should rely only on the information contained in this prospectus, any applicable prospectus supplement or any related free writing prospectus. See "Where You Can Find More Information."

Neither we nor the Selling Holders have authorized anyone to provide any information or to make any representations other than those contained in this prospectus, any accompanying prospectus supplement or any free writing prospectus we have prepared. We and the Selling Holders take no responsibility for, and can provide no assurance as to the reliability of, any other information that others may give you. This prospectus is an offer to sell only the securities offered hereby and only under circumstances and in jurisdictions where it is lawful to do so. No dealer, salesperson or other person is authorized to give any information or to represent anything not contained in this prospectus, any applicable prospectus supplement or any related free writing prospectus. This prospectus is not an offer to sell securities, and it is not soliciting an offer to buy securities, in any jurisdiction where the offer or sale is not permitted. You should assume that the information appearing in this prospectus or any prospectus supplement is accurate only as of the date on the front of those documents only, regardless of the time of delivery of this prospectus or any applicable prospectus supplement, or any sale of a security. Our business, financial condition, results of operations and prospects may have changed since those dates.

This prospectus contains summaries of certain provisions contained in some of the documents described herein, but reference is made to the actual documents for complete information. All of the summaries are qualified in their entirety by the actual documents. Copies of some of the documents referred to herein have been filed, will be filed or will be incorporated by reference as exhibits to the registration statement of which this prospectus is a part, and you may obtain copies of those documents as described below under "*Where You Can Find More Information*."

On July 27, 2022 (the "Closing Date"), we consummated the previously announced business combination with Obagi Global Holdings Limited, a Cayman Islands exempted company limited by shares ("Obagi"), and Milk Makeup LLC, a Delaware limited liability company ("Milk"). Pursuant to the Agreement and Plan of Merger, dated as of November 15, 2021 (the "Obagi Merger Agreement"), by and among us, Obagi Merger Sub, Inc., a Cayman Islands exempted company limited by shares and our indirect subsidiary ("Merger Sub"), and Obagi, Merger Sub merged with and into Obagi, with Obagi surviving as our indirect subsidiary (the "Obagi Merger"). Pursuant to the Equity Purchase Agreement, dated as of November 15, 2021 (the "Milk Equity Purchase Agreement" and, together with the Obagi Merger Agreement, the "Transaction Agreements"), by and among us, Obagi Holdco 1 Limited, a limited company incorporated under the laws of Jersey ("Holdco 1"), Waldencast Partners LP, a Cayman Islands exempted limited partnership ("Waldencast LP" and together with Holdco 1, the "Milk Purchasers"), Milk, certain former members of Milk (the "Milk Members"), and Shareholder Representative Services LLC, a Colorado limited liability company, solely in its capacity as representative of the Milk Members (the "Equityholder Representative"), the Milk Purchasers acquired from the Milk Members, and the Milk Members sold to the Milk Purchaser, all of the issued and outstanding membership units of Milk (the "Milk Membership Units") in exchange for the Milk Cash Consideration (as defined in the Milk Equity Purchase Agreement), the Milk Equity Consideration (as defined in the Milk Equity Purchase Agreement), which consists of partnership units of Waldencast LP ("Waldencast LP Common Units") exchangeable for our Class A ordinary shares, and our Class B ordinary shares (the "Milk Transaction").



On July 26, 2022, prior to the Closing Date, with the approval of our shareholders, and in accordance with the Companies Act (As Revised) of the Cayman Islands ("Cayman Act"), the Companies (Jersey) Law 1991, as amended (the "Jersey Companies Law"), and our amended and restated memorandum and articles of association (the "Constitutional Document"), we effected a deregistration under the Cayman Act and a domestication under Part 18C of the Jersey Companies Law, pursuant to which our jurisdiction of incorporation was changed from the Cayman Islands to Jersey and we changed our name from "Waldencast Acquisition Corp." to "Waldencast ple" (the "Domestication" and, collectively with the Obagi Merger, the Milk Transaction and the other transactions contemplated by the Transaction Agreements, the "Business Combination").

The Jersey Financial Services Commission (the "JFSC") has given, and has not withdrawn, its consent under Article 4 of the Control of Borrowing (Jersey) Order 1958 to the issue of the warrants.

The JFSC is protected by the Control of Borrowing (Jersey) Law 1947, as amended, against liability arising from the discharge of its functions under that Law.

A copy of this prospectus has been delivered to the Jersey Registrar of Companies (the "Jersey Registrar") in accordance with Article 5 of the Companies (General Provisions) (Jersey) Order 2002 and the Jersey Registrar has given, and has not withdrawn, his consent to its circulation.

It must be directly understood that, in giving these consents, neither the Jersey Registrar nor the JFSC takes any responsibility for the financial soundness of the Company or for the correctness of any statements made, or opinions expressed, with regard to it.

The JFSC is protected by the Control of Borrowing (Jersey) Law 1947, as amended, against liability arising from the discharge of its functions under that law.

The directors of the Company have taken all reasonable care to ensure that the facts stated in this prospectus are true and accurate in all material respects, and that there are no other facts the omission of which would make misleading any statement in the document, whether or facts or of opinion. The directors accept responsibility accordingly.

It should be remembered that the price of securities and the income from them can go down as well as up.

If you are in any doubt about the contents of this prospectus, you should consult your stockbroker, bank manager, solicitor, accountant or financial adviser.

Unless the context indicates otherwise, references to the "Company," "Waldencast," "we," "us" and "our" refer, prior to the Business Combination, to Waldencast Acquisition Corp., and, following the Business Combination, to Waldencast plc, including its subsidiaries.

iii

#### TRADEMARKS

This document contains references to trademarks and service marks belonging to other entities. Solely for convenience, trademarks and trade names referred to in this prospectus may appear without the  $^{(R)}$  or  $^{TM}$  symbols, but such references are not intended to indicate, in any way, that the applicable licensor will not assert, to the fullest extent under applicable law, its rights to these trademarks and trade names. We do not intend our use or display of other companies' trade names, trademarks or service marks to imply a relationship with, or endorsement or sponsorship of us by, any other companies.

#### SELECTED DEFINITIONS

Unless stated in this prospectus or the context otherwise requires, references to:

- "affiliate" means, with respect to any specified Person, any Person that, directly or indirectly, controls, is controlled by, or is under common control with, such specified Person, whether through one or more intermediaries or otherwise. The term "control" (including the terms "controlling," "controlled by" and "under common control with") means the possession, directly or indirectly, of the power to direct or cause the direction of the management and policies of a Person, whether through the ownership of voting securities, by contract or otherwise;
- "Beauty FPA Investor" means the Sponsor, in its capacity as managing member of Beauty Ventures;
- "Beauty Ventures" means Beauty Ventures LLC, a Cayman Islands limited liability company, that is managed by the Sponsor;
- "Board" means our board of directors;
- "Business Combination" means the Obagi Merger, the Milk Transaction, the other transactions contemplated by the Transaction Agreements and the Domestication;
- "Cedarwalk" means Cedarwalk Skincare Ltd., a Cayman Islands exempted company limited by shares;
- "Class A ordinary shares" means our Class A ordinary shares, par value \$0.0001 per share;
- "Class B ordinary shares" means our Class B ordinary shares, par value \$0.0001 per share;
- "Closing Date" means the date of the Obagi Closing and the date of the Milk Closing, together;
- "Code" means the U.S. Internal Revenue Code of 1986, as amended;
- "Constitutional Document" means our memorandum and articles of association;
- "Continental" means Continental Stock Transfer & Trust Company;
- "COVID-19" means SARS-CoV-2 or COVID-19, and any evolutions or mutations thereof or related or associated epidemics, pandemics or disease outbreaks;
- "Dollars" or "\$" means lawful money of the U.S.;
- "Domestication" means the domestication by way of continuance of Waldencast as a Jersey public limited company and deregistration in the Cayman Islands in accordance with Part 18C of the Jersey Companies Law and the Cayman Islands Companies Act;
- "DTC" means The Depository Trust Company;
- "Exchange Act" means the Securities Exchange Act of 1934, as amended;
- "Forward Purchaser" means each of Burwell, Dynamo Master Fund, and Beauty Ventures;
- "Forward Purchase Agreements" means the Third-Party Forward Purchase Agreement and the Sponsor Forward Purchase Agreement, together;
- "Forward Purchase Securities" means the Class A ordinary shares and warrants issued pursuant to the Forward Purchase Agreements;

v

- "founder shares" means the Waldencast Acquisition Corp. Class B ordinary shares purchased by the Sponsor in a private placement prior to the initial public offering, and the Class A ordinary shares issued upon the conversion thereof;
- "GAAP" means generally accepted accounting principles in the U.S.;
- "Governmental Authority" means any federal, state, provincial, municipal, local or foreign government, governmental authority, regulatory or administrative agency, governmental commission, department, board, bureau, agency or instrumentality, court or tribunal, or arbitrator;
- "Holdco 1" means Obagi Holdco 1 Limited, a private limited company incorporated under the laws of Jersey;
- "Holdco 2" means Obagi Holdco 2 Limited, a private limited company incorporated under the laws of Jersey;
- "initial public offering" means our initial public offering that was consummated on March 18, 2021;
- "Investor Directors" means Sarah Brown, Juliette Hickman, Lindsay Pattison and Zach Werner;
- "Investor Rights Agreement" means the Investor Rights Agreement, dated July 27, 2022, entered into by and among us, Cedarwalk, the Sponsor and CWC Skincare Ltd., the guarantor of Cedarwalk's obligations thereunder;
- "IRS" means the U.S. Internal Revenue Service;
- "Jersey Companies Law" means the Companies (Jersey) Law 1991, as amended;
- "JOBS Act" means the Jumpstart Our Business Startups Act of 2012;
- "Legacy units" means the units of Waldencast Acquisition Corp., each unit representing one Class A ordinary share and one-third of one redeemable warrant to acquire one Class A ordinary share;
- "Lock-Up Agreements" means the Obagi Lock-Up Agreement and the Milk Lock-Up Agreement, together;
- "Merger Sub" means Obagi Merger Sub, Inc., a Cayman Islands exempted company limited by shares;
- "Milk" means Milk Makeup LLC, a Delaware limited liability company;
- "Milk Closing" means the closing of the transactions contemplated by the Milk Equity Purchase Agreement;
- "Milk Equity Purchase Agreement" means the Equity Purchase Agreement, dated as of November 15, 2021, by and among us, Waldencast LP, Holdco 1, Milk, the Milk Members and the Equityholder Representative;
- "Milk Lock-Up Agreement" means each of the lock-up agreements, dated as of July 27, 2022, entered into by each of the Milk Members;
- "Milk Members" means the preferred and common members of Milk;
- "Milk Membership Units" mean the issued and outstanding membership units of Milk;
- "Milk Transaction" means the Milk Purchasers' acquisition from the Milk Members, and the Milk Members' sale to the Milk Purchasers, of the Milk Membership Units in exchange for the Milk Cash Consideration (as defined in the Milk Equity Purchase Agreement), the Milk Equity Consideration (as defined in the Milk Equity Purchase Agreement), which consists of Waldencast LP Common Units exchangeable for our Class A ordinary shares, and our Class B ordinary shares;
- "Nasdaq" means The Nasdaq Stock Market LLC;



- "Obagi" means Obagi Global Holdings Limited, a Cayman Islands exempted company limited by shares;
- "Obagi Closing" means the closing of the transactions contemplated by the Obagi Merger Agreement;
- "Obagi Common Stock" means the shares in the capital of Obagi of par value US \$0.50 each per share;
- "Obagi Holdco" means Obagi Holdings Company Limited, a Cayman Islands exempted company limited by shares;
- "Obagi Hong Kong" means Obagi Hong Kong Limited;
- "Obagi Lock-Up Agreement" means each of the lock-up agreements, dated as of July 27, 2022, entered into by each of the Obagi Shareholders;
- "Obagi Merger" means the merger of Merger Sub with and into Obagi, with Obagi surviving the merger as a wholly owned subsidiary of Holdco 2;
- "Obagi Merger Agreement" means that certain Agreement and Plan of Merger, dated as of November 15, 2021, by and among us, Merger Sub and Obagi;
- "Obagi Shareholders" means the shareholders of Obagi;
- "Obagi Worldwide" means Obagi Cosmeceuticals LLC, a Delaware limited liability company, and Obagi Holdings Company Limited, a Cayman Islands exempted company limited by shares;
- "ordinary shares" means our Class A ordinary shares and our Class B ordinary shares, collectively;
- "Person" means any individual, firm, corporation, partnership, exempted limited partnership, limited liability company, exempted company, incorporated or unincorporated association, joint venture, joint stock company, Governmental Authority or instrumentality or other entity of any kind;
- "PFIC" means a passive foreign investment company;
- "PIPE Investment" means the purchase of our shares pursuant to the PIPE Subscription Agreements;
- "PIPE Investors" means those certain investors participating in the purchase of our shares pursuant to the PIPE Subscription Agreements;
- "private placement warrants" means those certain private placement warrants issued (i) in connection with the consummation of our initial public offering in a private placement to our Sponsor; and/or (ii) in connection with the consummation of our Business Combination in a private placement (A) pursuant to the Forward Purchase Agreements and (B) as a result of the conversion of \$1,500,000 working capital loans, at the price of \$1.50 per warrant;
- "public warrants" means the redeemable warrants (including those underlying the units) that were offered and sold by us in our initial public offering and registered pursuant to the initial public offering registration statement or our redeemable warrants issued as a matter of law upon the conversion thereof at the time of the Domestication, as context requires;
- "Registration Rights Agreement" means the Amended and Restated Registration Rights Agreement, dated as of July 27, 2022, entered into by and among us, the Sponsor and certain of our shareholders, Obagi and Milk and certain of their respective affiliates;
- "Sarbanes-Oxley Act" means the Sarbanes-Oxley Act of 2002, as amended;
- "SEC" means the U.S. Securities and Exchange Commission;

vii

- "Securities Act" means the Securities Act of 1933, as amended;
- "Sponsor" means Waldencast Long-Term Capital LLC, a Cayman Islands limited liability company;
- "Stockholder Support Agreement," means that certain Support Agreement, dated November 15, 2021, by and among us, Cedarwalk and Obagi, as amended and modified from time to time;
- "Transaction Agreements" means the Obagi Merger Agreement together with the Milk Equity Purchase Agreement;
- "Transactions" means the Obagi Merger together with the Milk Transaction;
- "transfer agent" means Continental, acting as transfer agent;
- "U.S. Holder" means a beneficial owner of our Class A ordinary shares who or that is, for U.S. federal income tax purposes: (a) an individual citizen or resident of the U.S., (b) a corporation (or other entity that is treated as a corporation for U.S. federal income tax purposes) that is created or organized (or treated as created or organized) in or under the laws of the U.S. or any state thereof or the District of Columbia, (c) an estate whose income is subject to U.S. federal income tax regardless of its source, or (d) a trust if (i) a U.S. court can exercise primary supervision over the administration of such trust and one or more U.S. persons have the authority to control all substantial decisions of the trust or (ii) it has a valid election in place to be treated as a U.S. person;
- "Waldencast" and the "Registrant" mean Waldencast Acquisition Corp., a Cayman Islands exempted company limited by shares, prior to the Domestication, and Waldencast plc, a public limited company incorporated under the laws of Jersey, after the Domestication;
- "Waldencast LP" means Waldencast Partners LP, a Cayman Islands exempted limited partnership;
- "Waldencast LP Common Units" means limited partnership units of Waldencast LP that, in the case of such units issued as part of, or in respect of, the Milk Equity Consideration (as defined in the Milk Equity Purchase Agreement), are redeemable at the option of the holder of such units and, if such option is exercised, exchangeable for Class A ordinary shares or cash in accordance with the terms of the Amended and Restated Waldencast Partners LP Agreement;
- · "warrants" means the public warrants and the private placement warrants; and
- "Working Capital Loans" means any loan made to Waldencast by any of the Sponsor, an affiliate of the Sponsor, or any of Waldencast's officers or directors, and evidenced by a promissory note, for the purpose of financing costs incurred in connection with a Business Combination.

Unless otherwise stated in this prospectus or the context otherwise requires, all references in this prospectus to our warrants include such Class A ordinary shares underlying the warrants.

viii

#### CAUTIONARY NOTE REGARDING FORWARD-LOOKING STATEMENTS

This prospectus contains statements that are forward-looking and as such are not historical facts. This includes, without limitation, statements regarding our financial position, business strategy and the plans and objectives of management for future operations. These statements constitute forecasts and forward-looking statements, and are not guarantees of performance. Such statements can be identified by the fact that they do not relate strictly to historical or current facts. When used in this prospectus, words such as "anticipate," "believe," "continue," "could," "estimate," "expect," "intend," "may," "might," "plan," "possible," "potential," "predict," "project," "should," "strive," "would" and similar expressions may identify forward-looking statements, but the absence of these words does not mean that a statement is not forward-looking. When we discuss our strategies or plans, we are making forecasts or forward-looking statements. Such statements are based on the beliefs of, as well as assumptions made by and information currently available to, our management.

Forward-looking statements in this prospectus and in any document incorporated by reference in this prospectus may include, for example, statements about:

- the inability to recognize the anticipated benefits of the transactions with Obagi and Milk;
- changes in general economic conditions, including as a result of the COVID-19 pandemic;
- the ability to continue to meet Nasdaq's listing standards;
- volatility of our securities due to a variety of factors, including our inability to implement its business plans or meet or exceed its financial projections and changes;
- the ability to implement business plans, forecasts, and other expectations, and identify and realize additional opportunities;
- the ability of Obagi and Milk to implement their strategic initiatives and continue to innovate their existing products and anticipate and respond to market trends and changes in consumer preferences; and
- other factors detailed in the section entitled "Risk Factors."

The forward-looking statements contained in this prospectus and in any document incorporated by reference in this prospectus are based on current expectations and beliefs concerning future developments and their potential effects on us. There can be no assurance that future developments affecting us will be those that we have anticipated. These forward-looking statements involve a number of risks, uncertainties (some of which are beyond our control) or other assumptions that may cause actual results or performance to be materially different from those expressed or implied by these forward-looking statements. These risks and uncertainties include, but are not limited to, those factors described in the section entitled "*Risk Factors*" beginning on page 9 of this prospectus. Should one or more of these risks or uncertainties materialize, or should any of our assumptions prove incorrect, actual results may vary in material respects from those projected in these forward-looking statements. We undertake no obligation to update or revise any forward-looking statements, whether as a result of new information, future events or otherwise, except as may be required under applicable securities laws.

ix

#### PROSPECTUS SUMMARY

This summary highlights, and is qualified in its entirety by, the more detailed information and financial statements included elsewhere in this prospectus. This summary does not contain all of the information that may be important to you in making your investment decision. You should read this entire prospectus carefully, including our financial statements and the related notes included in this prospectus and the information set forth under the headings "Risk Factors," "Waldencast's Management's Discussion and Analysis of Financial Condition and Results of Operations," "Obagi's Management's Discussion and Analysis of Financial Condition and Analysis of Financial Condition and Results of Operations," before deciding to invest in our Class A ordinary shares or warrants.

#### Overview

#### Waldencast

Founded by Michel Brousset and Hind Sebti, our ambition is to build a global best-in-class beauty and wellness operating platform by developing, acquiring, accelerating, and scaling conscious, high-growth purpose-driven brands. Our vision is fundamentally underpinned by our brand-led business model that ensures proximity to our customers, business agility and market responsiveness, while maintaining each brand's distinct DNA. The first step in realizing our vision was the business combination with Obagi and Milk. As part of the Waldencast platform, our brands will benefit from the operational scale of a multi-brand platform; the expertise in managing global beauty brands at scale; a balanced portfolio to mitigate category fluctuations; asset light efficiency; and the market responsiveness and speed of entrepreneurial indie brands.

We were incorporated on December 8, 2020 as a Cayman Islands exempted company and a blank check company solely for the purpose of effecting the Business Combination, which was consummated on July 27, 2022. On July 26, 2022, with the approval of our shareholders, and in accordance with the Cayman Act, the Jersey Companies Law and the Constitutional Document, we effected the Domestication, pursuant to which our jurisdiction of incorporation was changed from the Cayman Islands to Jersey and our name was changed from Waldencast Acquisition Corp. to Waldencast plc, a public limited company incorporated under the laws of Jersey. Upon the closing of the Business Combination, we acquired the businesses of Obagi and Milk, which are now indirect subsidiaries of Waldencast.

#### **Our Obagi Business**

Obagi is currently headquartered in Long Beach, California, but will begin operating out of new headquarters in Houston, Texas in the third quarter of 2022. Obagi is a pioneer of the professional skincare category and its products are rooted in research and skin biology. Obagi develops, markets and sells innovative skin health products in more than 60 countries around the world. The Obagi® collection of products includes the following brands, with more than 200 products sold throughout the medical, spa and retail channels: Obagi Medical<sup>®</sup>, Obagi Clinical<sup>®</sup>, Obagi Professional<sup>™</sup> and Skintrinsiq<sup>™</sup>. While the product portfolio consists predominantly of cosmetic and over-the-counter ("OTC") drug products, Obagi does offer prescription-strength drug products, which require approval from the U.S. Food and Drug Administration (the "FDA") prior to marketing. Neither we nor Obagi have sought or obtained FDA pre-market approval or foreign regulatory authorities' authorization for any Obagi products, including the Skintrinsiq device, which we believe does not require marketing authorization from the FDA. These prescription-strength products include the Obagi Nu-Derm<sup>®</sup> System and related products, some of which contain a 4% concentration of the ingredient hydroquinone ("HQ"). These products are marketed as prescription-use only drugs but have not received marketing authorization from the FDA or other regulatory authorities. The FDA has historically utilized a risk-based enforcement approach with respect to drugs marketed without the required New Drug Application ("NDA") in accordance with a Compliance Policy Guide ("CPG") it issued in 2006 and subsequently amended in 2011, in which the FDA announced a drug safety initiative to remove unapproved drugs from the market, and established enforcement priorities and a policy of enforcement discretion with respect to marketed unapproved products. We believe Obagi's prescription-only HQ products do not fall within the categories of unapproved drugs for which the FDA has indicated it prioritizes enforcement. Neither we nor Obagi have received any communications from the FDA or any similar regulatory authorities regarding its HQ or any of its other products. However, whether due to safety concerns or otherwise, in the future the FDA may choose to pursue an enforcement action against us and determine that Obagi HQ products should be removed from the market until we obtain FDA approval of the required NDA. Although Obagi prescription-only HO products are made with 4% HO, the FDA has historically expressed concerns regarding the safety of 2% HO products sold on an OTC basis. In addition, the CARES Act implemented a number of changes to regulation of OTC drugs, one of which prohibited the sale of HQ (at any concentration level) from being marked in the U.S. as an OTC drug without FDA approval effective September 2020. On April 19, 2022, the FDA announced that it had issued warning letters to 12 companies for continuing to sell 2% HQ products on an OTC basis in violation of the CARES Act. The FDA's announcement also cited reports describing serious side effects associated with the use of skin lightening products containing HQ, including reports of skin rashes, facial swelling, and ochronosis (discoloration of the skin). The FDA's safety concerns regarding these lower-concentration OTC HQ products could prompt the FDA to assert that Obagi's higherconcentration, prescription-only HQ products represent a higher priority for enforcement pursuant to the active CPG. In addition, Obagi's prescription-only products are not currently available in pharmacies. Certain states, including Massachusetts, Montana, New Hampshire, New York and Texas, prohibit physicians from dispensing prescription products without a pharmacy or other license or authorization, permitting dispensing of such products only in certain limited circumstances. For these states Obagi offers alternate products under its Obagi Nu-Derm Fx® and Obagi-C Fx product lines that contain the skin brightening ingredient arbutin rather than 4% HQ. Further, we are aware that the state of Texas and Puerto Rico, as well as certain credit card authorization vendors, have taken action against physician customers who sell Obagi's prescription products to patients over the Internet. Most of these physicians ceased selling the prescription products online, offering them only in office to patients, and/or chose to sell Obagi's alternate arbutin products online instead. These actions have not had a material impact on our or Obagi's sales or net revenue. The Obagi Nu-Derm System and related products accounted for approximately 24.5% and 32.6% of our net revenue for the years ended December 31, 2021 and 2020, respectively, and 31.9% and 27.1% of our net revenue for the six months ended June 30, 2022 and 2021, respectively. For further details, see the section entitled "Our Business-Information About Obagi - The Skincare Market - Obagi Medical."

#### **Our Milk Business**

Milk is a leading, award-winning clean prestige makeup brand with unique products, a dedicated following among Gen-Z consumers and an emerging global presence. Milk has achieved significant growth thus far but believes even more significant growth opportunities remain in terms of building awareness, product and category expansion, channel expansion and regional expansion.

We believe that Milk's inclusive brand values, "clean" product philosophy and commitments to sustainability and philanthropy are at the zeitgeist of what will motivate the next generation of beauty consumers around the world, and that these values and product attributes will only become more relevant. We believe that Milk's ability to authentically connect with youth culture while developing unique, effective and easy to use products that are also 100% vegan, clean and cruelty-free sets Milk apart from other brands.

Milk was launched in 2016 with the goal of building a global movement to challenge and broaden the definition of beauty. Community and self-expression are at the heart of everything Milk does. Milk believes that it's not how you wear your makeup, it's what you do in it that matters. This ethos is captured in Milk's brand signature, "Live Your Look."

#### Background

#### **Domestication and Business Combination**

On the Closing Date, we consummated the previously announced business combination with Obagi and Milk.

Pursuant to the Obagi Merger Agreement, by and among us, Merger Sub, and Obagi, Merger Sub merged with and into Obagi, with Obagi surviving as our indirect subsidiary.

Pursuant to the Milk Equity Purchase Agreement, by and among us, Holdco Purchaser, Waldencast LP, Milk, the Milk Members, and the Equityholder Representative, the Milk Purchasers acquired from the Milk Members, and the Milk Members sold to the Milk Purchasers, the Milk Membership Units in exchange for the Milk Cash Consideration (as defined in the Milk Equity Purchase Agreement), the Milk Equity Consideration (as defined in the Milk Equity Purchase Agreement), which consists of Waldencast LP Common Units exchangeable for our Class A ordinary shares, and our Class B ordinary shares.

On July 26, 2022, prior to the Closing Date, with the approval of our shareholders, and in accordance with the Cayman Act, the Jersey Companies Law, and the Constitutional Document, we effected a deregistration under the Cayman Act and a domestication under Part 18C of the Jersey Companies Law (by means of filing a memorandum and articles of association with the Registrar of Companies in Jersey), pursuant to which our jurisdiction of incorporation was changed from the Cayman Islands to Jersey and we changed our name from "Waldencast Acquisition Corp." to "Waldencast plc."

In connection with the Domestication: (i) each of the then issued and outstanding Waldencast Acquisition Corp. Class A ordinary shares, par value \$0.0001 per share, converted automatically, on a one-for-one basis, into our Class A ordinary shares, par value \$0.0001 per share, (ii) each of the then issued and outstanding Waldencast Acquisition Corp. Class B ordinary shares, par value \$0.0001 per share, converted automatically, on a one-for-one basis, into our Class A ordinary shares, (iii) each of the then issued and outstanding Waldencast Acquisition Corp. Warrants converted automatically, on a one-for-one basis, into our Class A ordinary shares, par value \$0.001 per share, converted automatically, on a one-for-one basis, into our Warrants, pursuant to the Warrant Agreement, dated March 15, 2021 (the "Warrant Agreement"), between us and Continental Stock Transfer & Trust Company, as warrant agent (the "Warrant Agent"), and (iv) each of the then issued and outstanding Waldencast Acquisition Corp. units were cancelled and the holders thereof were entitled, on a one-for-one basis, to one Class A ordinary share and one-third of one warrant.

The Business Combination was consummated on July 27, 2022. The transaction was unanimously approved by our Board and was approved at the extraordinary general meeting of our shareholders held on July 25, 2022 (the "Extraordinary General Meeting"). Our shareholders also voted to approve all other proposals presented at the Extraordinary General Meeting. As a result of the Business Combination, Obagi and Milk have become indirect subsidiaries of the Company.

The foregoing description of the Business Combination does not purport to be complete and is qualified in its entirety by the full text of the Obagi Merger Agreement, which is incorporated by reference hereto as Exhibit 2.1, and the full text of the Milk Equity Purchase Agreement, which is incorporated herein by reference hereto as Exhibit 2.2.

#### PIPE Investments & Forward Purchase Agreements

In connection with the execution of the Transaction Agreements, we entered into certain subscription agreements, executed on or prior to November 14, 2021 (the "Initial Subscription Agreements"), pursuant to which certain investors (the "Initial PIPE Investors") agreed to purchase, in the aggregate, 10,500,000 Class A ordinary shares at \$10.00 per share for an aggregate commitment amount of \$105.0 million (the "Initial PIPE Investment").

The Transaction Agreements provided that we could enter into additional subscription agreements with investors to participate in the purchase of our shares after November 15, 2021 but prior to the Closing Date. On June 14, 2022, we entered into subsequent subscription agreements (the "June Subsequent Subscription Agreements") with certain investors (collectively, the "June Subsequent PIPE Investors") on the same terms as the Initial PIPE Investors, pursuant to which the June Subsequent PIPE Investors collectively subscribed for 800,000 Class A ordinary shares for an aggregate purchase price equal to \$8.0 million (the "June Subsequent PIPE Investment").

On July 15, 2022, we further entered into subsequent subscription agreements (the "July Subsequent Subscription Agreements" and together with the Initial Subscription Agreements and the June Subsequent Subscription Agreements, the "PIPE Subscription Agreements") with certain investors (collectively, the "July Subsequent PIPE Investors" and, together with the Initial PIPE Investors and the June Subsequent PIPE Investors, the "PIPE Investors") on the same terms as the Initial PIPE Investors and the June Subsequent PIPE Investors. Pursuant to, and on the terms and subject to the conditions of the applicable July Subsequent Subscription Agreement, the July Subsequent PIPE Investors collectively subscribed for 500,000 Class A ordinary shares for an aggregate purchase price equal to \$5,000,000 (the "July Subsequent PIPE Investment").

In connection with our initial public offering; (i) on February 22, 2021, we, the Sponsor and Dynamo Master Fund (a member of the Sponsor) entered into a Forward Purchase Agreement (the "Sponsor Forward Purchase Agreement"), which was subsequently amended by the assignment and assumption agreement entered into by and between the Sponsor and Burwell on December 20, 2021, under which the Sponsor assigned, and Burwell assumed, all of the Sponsor's rights and benefits under the Sponsor Forward Purchase Agreement, pursuant to which, Burwell and Dynamo Master Fund committed to subscribe for and purchase 16,000,000 Class A ordinary shares and 5,333,333 warrants for an aggregate commitment amount of \$160.0 million; and (ii) we and Beauty Ventures LLC ("Beauty Ventures" and, together with Dynamo Master Fund and Burwell, the "Forward Purchases") entered into a Forward Purchase Agreement on March 1, 2021 ("the Third-Party Forward Purchase Agreement" and, together with the Sponsor Forward Purchase Agreement, the "Forward Purchase Agreement, the "Forward Purchase Agreement, the "Sorward Purchase Agreement"), pursuant to which Beauty Ventures committed to subscribe for and purchase 17,300,000 Class A ordinary shares and up to 5,766,666 warrants for an aggregate commitment amount of \$173.0 million. Members of our Sponsor or their affiliates will begin to receive a twenty percent (20%) performance fee allocation on the return of the forward purchase securities in excess of the hurdle rate, calculated on the total return generated from forward purchase securities (whether by dividend, transfer or increase in value as measured from date of issuance), when the return of such securities (less the expenses of Beauty Ventures) underlying the Third-Party Forward Purchase Agreement exceeds a hurdle rate of five percent (5%) accrued annually until the fifth anniversary of the issuance of such securities. In the event of a transfer and subsequent sale of any forward purchase securities prior to such fifth anniversary, the performance fe

We granted the PIPE Investors and the Forward Purchasers certain registration rights in connection with the PIPE Subscription Agreements and the Forward Purchase Agreements.

#### Lock-Up Restrictions

Pursuant to a Letter Agreement, dated March 15, 2021, between us and our initial shareholders (as amended, the "Letter Agreement"), such shareholders have agreed not to transfer, assign or sell any of their founder shares until the earlier to occur of: (A) July 27, 2023 (one year after the completion of our initial business combination); and (B) subsequent to our initial business combination (x) if the last reported sale price of our Class A ordinary shares equals or exceeds \$12.00 per share (as adjusted for share sub-divisions, share dividends, rights issuances, consolidations, reorganizations, recapitalizations and other similar transactions) for any 20 trading days within any 30-trading day period commencing at least 150 days after our initial business combination or (y) the date on which we complete a liquidation, merger, share exchange, reorganization or other similar transaction that results in all of our public shareholders having the right to exchange their ordinary shares for cash, securities or other property (except with respect to permitted transferees). Any permitted transferees would be subject to the same restrictions and other agreements of our initial shareholders with respect to any founder shares.

In addition, pursuant to the Sponsor Forward Purchase Agreement, Burwell and Dynamo Master Fund agreed not to transfer, assign or sell any of their respective Forward Purchase Securities until the earlier to occur of: (A) July 27, 2023 (one year after the completion of our initial business combination); and (B) subsequent to our initial business combination (x) if the last reported sale price of our Class A ordinary shares equals or exceeds \$12.00 per share (as adjusted for share sub-divisions, share dividends, rights issuances, consolidations, reorganizations, recapitalizations and other similar transactions) for any 20 trading days within any 30-trading day period commencing at least 150 days after our initial business combination or (y) the date on which we complete a liquidation, merger, share exchange, reorganization or other similar transaction that results in all of our public shareholders having the right to exchange their ordinary shares for cash, securities or other property (except with respect to permitted transferees). Any permitted transferees would be subject to the same restrictions and other agreements as a purchaser under the Sponsor Forward Purchase Agreement with respect to any such Forward Purchase Securities.

Further, pursuant to the Transaction Agreements, at the Closing Date, certain of the Obagi Shareholders entered into lock-up agreements (the "Obagi Lock-Up Agreement") and certain of the Milk Members entered into lock-up agreements (the "Milk Lock-Up Agreement" and together with the Obagi Lock-Up Agreement, the "Lock-Up Agreements"), pursuant to which they agreed not to transfer, assign or sell during the respective Lock-Up Period (as defined below), (I) in the case of any of our Class A ordinary shares and the Waldencast LP Common Units, as applicable, received as consideration in connection with the Business Combination, until the earlier of (A) one year after the Closing and (B) (x) if the last reported sale price of our Class A ordinary shares equals or exceeds \$12.00 per share (as adjusted for share sub-divisions, share dividends, rights issuances, reorganizations, recapitalizations and the like) for any 20 trading days within any 30-trading day period commencing at least 150 days after the date of the Closing or (y) the date on which we complete a liquidation, merger, share exchange, reorganization or other similar transaction that results in all of our shareholders having the right to exchange their Class A ordinary shares for cash, securities or other property; and (II) in the event that a certain portion of the Obagi Cash Consideration (as defined therein) or the Milk Cash Consideration (as defined therein) is paid in our equity of Waldencast as a result of the occurrence of certain events set forth in the Obagi Merger Agreement and the Milk Equity Purchase Agreement, as applicable, such equity of Waldencast received by Obagi or Milk, for the same period as set forth in clause (I) above, provided that solely for the purpose of this clause (II), the term "one-year" in clause (I)(A) shall be replaced with the term "six months."

#### **Corporate Information**

We were incorporated as a Cayman Islands exempted company on December 8, 2020 under the name Waldencast Acquisition Corp. Upon the closing of the Business Combination, with the approval of our shareholders, and in accordance with the Cayman Act, the Jersey Companies Law, and the Constitutional Document, we effected a deregistration under the Cayman Act and a domestication under Part 18C of the Jersey Companies Law (by means of filing a memorandum and articles of association with the Registrar of Companies in Jersey), pursuant to which our jurisdiction of incorporation was changed from the Cayman Islands to Jersey and we changed our name from Waldencast Acquisition Corp. to Waldencast plc, a public limited company incorporated under the laws of Jersey. Our Class A ordinary shares and our warrants are listed on Nasdaq under the symbols "WALD" and "WALDW," respectively. Our registered office is 2nd Floor Sir Walter Raleigh House, 48-50 Esplanade, St. Helier, Jersey JE2 3QB and our principal executive office is 10 Bank Street, Suite 560, White Plains, NY 10606, and our telephone number is (917) 546-6828. Our register of members is kept at our registered office. Our secretary is Maples Company Secretary (Jersey) Limited of 2nd Floor, Sir Walter Raleigh House, 48-50 Esplanade, St Helier, JE2 3QB, Jersey. Maples Company Secretary (Jersey) Limited is regulated to conduct trust company business by the JFSC pursuant to the Financial Services (Jersey) Law 1998. Our website address is *www.waldencast.com*. Our website and the information contained on, or that can be accessed through, our website is not deemed to be incorporated by reference in, and is not considered part of, this prospectus.

#### **Emerging Growth Company**

We are an "emerging growth company," as defined in Section 2(a) of the Securities Act, as modified by the JOBS Act, and it may take advantage of certain exemptions from various reporting requirements that are applicable to other public companies that are not emerging growth companies, including, but not limited to, not being required to comply with the auditor attestation requirements of Section 404 of the Sarbanes-Oxley Act, reduced disclosure obligations regarding executive compensation in our periodic reports and proxy statements, and exemptions from the requirements of holding a nonbinding advisory vote on executive compensation and stockholder approval of any golden parachute payments not previously approved.

Further, Section 102(b)(1) of the JOBS Act exempts emerging growth companies from being required to comply with new or revised financial accounting standards until private companies (that is, those that have not had a Securities Act registration statement declared effective or do not have a class of securities registered under the Exchange Act) are required to comply with the new or revised financial accounting standards. The JOBS Act provides that a company can elect to opt out of the extended transition period and comply with the requirements that apply to non-emerging growth companies but any such election to opt out is irrevocable. We have elected not to opt out of such extended transition period, which means that when a standard is issued or revised and it has different application dates for public or private companies, we, as an emerging growth company, can adopt the new or revised standard at the time private companies adopt the new or revised standard. This may make comparison of our financial statements with certain other public companies difficult or impossible because of the potential differences in accounting standards used.

We will remain an emerging growth company until the earlier of: (1) the last day of the fiscal year (a) following the fifth anniversary of the closing of our initial public offering, (b) in which we have total annual gross revenue of at least \$1,070.0 million or (c) in which we are deemed to be a large accelerated filer, which means the market value of its common equity that is held by non-affiliates exceeds \$700.0 million as of the end of the prior fiscal year's second fiscal quarter; and (2) the date on which we have issued more than \$1,000 million in non-convertible debt securities during the prior three-year period. References herein to "emerging growth company" shall have the meaning associated with it in the JOBS Act.

#### **Foreign Private Issuer**

We are a "foreign private issuer" under SEC rules and will report under the Exchange Act as a non-U.S. company with "foreign private issuer" status and will be subject to the reporting requirements under the Exchange Act applicable to foreign private issuers. This means that, even after e no longer qualify as an "emerging growth company," as long as we qualify as a "foreign private issuer" under the Exchange Act, we will be exempt from certain provisions of and intend to take advantage of certain exemptions from the Exchange Act that are applicable to U.S. public companies. Such exemptions include the sections of the Exchange Act regulating the solicitation of proxies, consents or authorizations in respect of a security registered under the Exchange Act and the sections of the Exchange Act requiring insiders to file public reports of their stock ownership.

Additionally, we will not be required to file our annual report on Form 20-F until 120 days after the end of each fiscal year and we will furnish reports on Form 6-K to the SEC regarding certain information required to be publicly disclosed by us in Jersey or that is distributed or required to be distributed by us to our shareholders. Further, based on our foreign private issuer status, we will not be required to file periodic reports and financial statements with the SEC as frequently or as promptly as a U.S. company whose securities are registered under the Exchange Act. We will also not be required to comply with Regulation FD, which addresses certain restrictions on the selective disclosure of material information. In addition, among other matters, our officers, directors and principal shareholders will be exempt from the reporting and "short-swing" profit recovery provisions of Section 16 of the Exchange Act and the rules under the Exchange Act with respect to their purchases and sales of our ordinary shares.

We may take advantage of these reporting exemptions until such time as it is no longer a "foreign private issuer." We could lose our status as a "foreign private issuer" under current SEC rules and regulations if more than 50% of our outstanding voting securities become directly or indirectly held of record by U.S. holders and any one of the following is true: (i) the majority of our directors or executive officers are U.S. citizens or residents; (ii) more than 50% of our assets are located in the U.S.; or (iii) our business is administered principally in the U.S.

We may choose to take advantage of some but not all of these reduced burdens. We have taken advantage of reduced reporting requirements in this prospectus. Accordingly, the information contained in this prospectus may be different from the information you receive from our competitors that are public companies, or other public companies in which you have made an investment.

#### **Risk Factors**

You should consider carefully the risks and uncertainties described in this prospectus before investing in our securities. These risks are discussed more fully in the section titled "*Risk Factors*" following this summary. If any of these risks actually occur, our business, financial condition or results of operations would likely be materially adversely affected. These risks include, but are not limited to, the following:

#### Risks Related to Our Obagi Business

Unless the context otherwise requires, all references in this subsection to "we," "us" or "our" refer to Obagi and its subsidiaries, which are indirectly owned by us.

- Our sales and profitability may suffer if ongoing economic uncertainties in any of our major markets inhibit people from spending their disposable income on aesthetic and skin health products.
- The loss of a significant customer could materially and adversely affect our business, financial condition and results of operations.
- We face intense competition, in some cases from companies that have significantly greater resources than we do, which could limit our ability to generate sales and/or render our products obsolete.
- Our revenues and financial results depend significantly on sales of our Obagi Nu-Derm products. If we are unable to manufacture or sell the Nu-Derm products in sufficient quantities and in a timely manner, or maintain physician and/or patient acceptance of Nu-Derm products, our business will be materially and adversely impacted.
- We are dependent on third parties that we enter into agreements with to manufacture and distribute products for us and for other essential services and to whom we license our intellectual property rights.
- Our inability to anticipate and respond to market trends and changes in consumer preferences could adversely affect our financial results.
- Any damage to our reputation or brands may materially and adversely affect our business, financial condition and results of operations.
- The drug regulatory approval processes of the FDA and comparable foreign authorities are lengthy, time-consuming and inherently unpredictable, and if we are required to seek and obtain any regulatory approvals that may be required for our products, we may be unable to obtain or maintain such regulatory approvals, which would substantially harm our business.
- Our products containing the active ingredient, hydroquinone, are marketed as prescription-use only drugs but have not received required premarket authorization from the FDA or other regulatory authorities, and the FDA could require us to remove these products from the market until we obtain approval of the required NDA, and we could be found to be marketing and selling these products in violation of the law.
- Our products may cause adverse events or side effects, or could be associated with safety issues, that could result in recalls, withdrawals, or regulatory enforcement action. For example, the FDA has historically expressed concerns regarding the safety of HQ products, including risks for potentially serious side effects, including skin rashes, facial swelling, skin discoloration, carcinogenicity and reproductive toxicity.
- Failure to obtain regulatory approvals or to comply with regulations in foreign jurisdictions would prevent us from marketing our products internationally.



#### **Risks Related to Our Milk Business**

Unless the context otherwise requires, all references in this subsection to "we," "us" or "our" refer to Milk and its subsidiaries, which are indirectly owned by us.

- The cosmetics industry is highly competitive, and if we are unable to compete effectively, our results will suffer.
- Any damage to our reputation or brand or dilution of our brand uniqueness may materially and adversely affect our business, financial condition and
  results of operations.
- We may be unable to grow our business effectively or efficiently, which would harm our business, financial condition and results of operations.
- We rely on a number of third-party suppliers, distributors and other vendors, and they may not continue to produce products or provide services that are
  consistent with our standards or applicable regulatory requirements, which could harm our brand, cause consumer dissatisfaction and require us to find
  alternative suppliers of our products.
- We maintain single supply relationships for certain key components, and our business and operating results could be harmed if supply is restricted or ends, or the price of raw materials used in our manufacturing process increases.
- The loss of a significant reseller could materially and adversely affect our business, financial condition and results of operations.
- A negative reputation event to any of our retail partners could cause a decline in our net revenues or a reduction in our earnings.
- We have growing operations in China, which exposes us to risks inherent in doing business in that country.
- New laws, regulations, enforcement trends or changes in existing regulations governing the introduction, marketing and sale of our products to consumers could harm our business.
- We are involved, and may become involved in the future, in disputes and other legal or regulatory proceedings, including an ongoing legal proceeding involving our founders, that, if adversely decided or settled, could materially and adversely affect our business, financial condition and results of operations.

#### **Other Risks Related to Us**

- We may make investments into or acquire other companies, which could divert our management's attention, result in dilution to our shareholders and otherwise disrupt our operations, and we may have difficulty integrating any such acquisitions successfully or realizing the anticipated benefits therefrom, any of which could have an adverse effect on our business, financial condition and results of operations.
- We may face risks related to companies in the beauty and skincare industries.
- Our shareholders may be held liable for claims by third parties against us to the extent of distributions received by them upon redemption of their shares.
- Your rights and responsibilities as a shareholder will be governed by Jersey law, which differs in some material respects with respect to the rights and
  responsibilities of shareholders of U.S. companies.
- Our only material asset is our indirect interest in Waldencast LP, and we are accordingly dependent upon distributions from Waldencast LP to pay dividends, taxes and other expenses.
- The Sponsor and its affiliates and Cedarwalk have significant ownership of us.
- We are currently an emerging growth company within the meaning of the Securities Act, and to the extent we have taken advantage of certain exemptions from disclosure requirements available to emerging growth companies, this could make our securities less attractive to investors and may make it more difficult to compare our performance with other public companies.



Use of proceeds

Class A ordinary shares to be issued upon exercise of all

Class A ordinary shares outstanding prior to exercise of all

public warrants and private placement warrant

public warrants and private placement warrants

#### THE OFFERING

We are registering the issuance by us of up to 29,533,282 Class A ordinary shares that may be issued upon exercise of warrants to purchase Class A ordinary shares, including the public warrants and the private placement warrants. We are also registering the resale by the Selling Holders or their permitted transferees of (i) up to 121,120,063 Class A ordinary shares and (ii) up to 18,033,332 warrants. Any investment in the securities offered hereby is speculative and involves a high degree of risk. You should carefully consider the information set forth under "*Risk Factors*" on page 9 of this prospectus.

The following information is as of August 15, 2022 and does not give effect to issuances of our Class A ordinary shares or warrants after such date, or the exercise of warrants after such date.

#### **Issuance of Class A Ordinary Shares**

29,533,282 Class A ordinary shares.

86,460,560 Class A ordinary shares.

We will receive up to an aggregate of approximately \$339.6 million from the exercise of all public warrants and private placement warrants assuming the exercise in full of all such warrants for cash. Unless we inform you otherwise in a prospectus supplement or free writing prospectus, to the extent we elect the exercise of such warrants for cash, we intend to use the net proceeds from such exercise for general corporate purposes. To the extent the warrants are exercised on a "cashless" basis, we will receive no proceeds.

	"cashless" basis, we will receive no proceeds.
Resale of Class A Ordinary Sha	ares and Warrants
Class A ordinary shares offered by the Selling Holders	121,120,063 Class A ordinary shares.
Warrants offered by the Selling Holders	18,033,332 warrants.
Exercise price for warrants	\$11.50
Redemption	The warrants are redeemable in certain circumstances. See "Description of Share Capital—Redeemable Warrants" for further discussion.
Use of proceeds	We will not receive any proceeds from the sale of the Class A ordinary shares and warrants to be offered by the Selling Holders. With respect to Class A ordinary shares underlying the warrants, we will not receive any proceeds from such shares except with respect to amounts received by us upon exercise of such warrants to the extent such warrants are exercised for cash. Our warrants are currently out-of-the money. We do not expect warrant holders to exercise their warrants and, therefore, we do not expect to receive cash proceeds from any such exercise, for so long as the warrants remain out-of-the money. See the risk factor entitled " <i>There</i> <i>is no guarantee our warrants will ever be in the money, and they may</i> <i>expire worthless</i> " for more information.
Lock-up agreements	Certain securities that are owned by the Selling Holders are subject to the lock-up provisions pursuant to the Letter Agreement, the Sponsor Forward Purchase Agreement or the Lock-Up Agreements, as applicable, which provide for certain restrictions on transfer until the termination of applicable lock-up periods. See the Letter Agreement, the Sponsor Forward Purchase Agreement and the Form of Lock-Up Agreement, which are filed as exhibits to the registration statement of which this prospectus forms a part.
Risk factors	See the section titled " <i>Risk Factors</i> " beginning on page 9 of this prospectus and other information included in this prospectus for a discussion of factors that you should consider carefully before deciding to invest in our Class A ordinary shares and warrants.
Nasdaq symbol for our Class A ordinary shares	"WALD."
Nasdaq symbol for our warrants	"WALDW."

#### **RISK FACTORS**

An investment in our Class A ordinary shares and warrants involves a high degree of risk. You should consider carefully the following risks, together with the financial and other information contained in this prospectus, including "Management's Discussion and Analysis of Financial Condition and Results of Operations," before you decide to purchase our Class A ordinary shares and warrants. If any of the following risks actually occur, our business, financial condition and operating results could be materially and adversely affected. In that case, the market price of our Class A ordinary shares and warrants could decline and you may lose all or a part of your investment. The risks discussed below are not the only risks we face. Additional risks or uncertainties not currently known to us, or that we currently deem immaterial, may also have a material adverse effect on our business, financial condition and operating results. See "Cautionary Note Regarding Forward-Looking Statements."

#### **Risks Related to Our Obagi Business**

Unless the context otherwise requires, all references in this subsection to "we," "us" or "our" refer to Obagi and its subsidiaries, which, following the Business Combination, are indirectly owned us.

#### **Risks Related to Obagi's Business and Industry**

## Public health emergencies, epidemics or pandemics, such as COVID-19, have had, and could in the future have, an adverse impact on our operations and financial condition.

Public health emergencies, epidemics or pandemics have had, and could in the future have, an adverse impact on Obagi's operations and financial condition. The continuing pandemic caused by COVID-19 has caused many countries, including the U.S., to declare national emergencies and implement preventive measures such as travel bans and shelter in place or total lock-down orders. Our net revenue was materially and adversely affected in the first two quarters of 2020, as many of our physician customers were required to close their practices for several weeks, which greatly diminished demand for our products. Although some of these customers have now established websites to be able to provide products to their patients through online sales, any re-implementation of similar restrictions could have a material impact on our future net revenue.

In addition, the COVID-19 pandemic has caused us to modify our business practices, including accelerating the launch of a redesigned website to enable us to sell our own products online, creating an e-commerce platform to enable our physician customers to sell Obagi products online to their patients, designing a Door-Step Delivery Program for our customers' patients, and investing in our Helping Hands program to provide free hand sanitizer to healthcare professionals. Obagi may take further actions as may be required by government authorities or as we determine are in the best interests of our employees, customers and their patients, any of which may require unanticipated investments in management time and money.

While the impact of COVID-19 on Obagi's manufacturing and supply chain, sales and marketing, and commercial and clinical trial operations, to date has not been material, the impact of COVID-19 on Obagi over the long term is uncertain and cannot be predicted with confidence. The extent of the adverse impact of COVID-19 on our operations will depend on the extent and severity of the continued spread of COVID-19 globally, the timing and nature of actions taken to respond to COVID-19 and the resulting economic consequences.

## Our sales and profitability may suffer if ongoing economic uncertainties in any of our major markets inhibit people from spending their disposable income on aesthetic and skin health products.

Virtually all of our products are purchased based on consumer choice due to the fact that our products are generally considered cosmetic in nature and not covered by health insurance policies. As a result, they are typically paid for directly by the customer out of disposable income and are not subject to reimbursement by third-party payors such as health insurers. Adverse changes in the economy, such as the recent high rates of inflation experienced in the U.S. and many other countries, recent or potentially looming recession or ongoing economic uncertainties, could accordingly have a significant negative effect on consumer spending for these products. If consumers reassess their spending choices, the demand for these products could decline significantly. If demand declines significantly in our major markets, such as North America, Asia and the Middle East, it would have a material adverse effect on our sales and profitability.

#### The loss of a significant customer could materially and adversely affect our business, financial condition and results of operations.

We sell our products in the U.S. to healthcare professionals through an authorized wholesale distributor, Boxout Health. Under this model, we sell the products to Boxout Health, which then sells the products through to our physician customers when they order them. As a result, Boxout Health accounted for approximately 34.8% and 54.1% of our net revenue in the years ended December 31, 2021 and 2020, respectively, and approximately 32.7% and 41.0% of our net revenue for the six months ended June 30, 2022 and 2021, respectively. Our agreement with Boxout Health does not contain any minimum purchase requirements on its part. Accordingly, we do not have any guarantees regarding the quantity of each of our products that Boxout Health will order each quarter. We provide Boxout Health with forecasts of demand for our products from our physician customers, however, our forecasts may not always accurately assess demand for one or more products during any given quarter, which many affect subsequent orders for the affected products from them. Our e-commerce partners and international distributors purchase our products directly from us. One of our distributors in Southeast Asia, Gevie, Inc. together with its affiliate, Lemed, Inc. (collectively, the "SA Distributor"), accounted for approximately 28.0% and 8.1% of our net revenue in the years ended December 31, 2021 and 2020, respectively, and 38.4% and 2.3, 2022 and 2021, respectively. Our agreement with the SA Distributor a non-exclusive right to distribute our products in Vietnam and South Korea, contains minimum purchase requirements and has a term that expires on December 31, 2026. In January 2022, we executed an amendment with the SA Distributor to expand the countries within Southeast Asia in which it may distribute our products. Accordingly, our sales to such distributor may comprise an even greater proportion of our net revenue in the future. We are currently in discussions with the SA Distributor to expand the countries within Southeast Asia in which it may distrib

## We face intense competition, in some cases from companies that have significantly greater resources than we do, which could limit our ability to generate sales and/or render our products obsolete.

The market for aesthetic and therapeutic skin health products is highly competitive and we expect the intensity of competition to increase in the future. We also expect to encounter increased competition as we enter new markets and/or distribution channels, attempt to penetrate existing markets with new products and expand into new distribution channels. We may not be able to compete effectively in these markets, may face significant pricing pressure from our competitors and may lose market share to our competitors. Our principal competitors are large, well-established companies in the fields of pharmaceuticals, cosmetics, medical devices and health care. Our largest direct competitors include SkinCeuticals, a division of L'Oréal S.A., SkinMedica, Inc., a division of Allergan, Inc., ZO Skin Health, a majority of which is owned by Blackstone Tactical Opportunities, and PCA Skin and EltaMD, each a division of Colgate-Palmolive.

Our indirect competitors for Obagi Medical products and direct competitors for our Obagi Clinical products sell skincare products directly to consumers, and generally consist of large well known cosmetic companies, including, but not limited to, La Roche-Posay Laboratoire Dermatologique SAS, Dermalogica, Inc., Murad Inc. and dermatologist backed brands, such as Dr. Dennis Gross Skincare, LLC. We also face competition from medical device companies offering products to physicians that are used to enhance the skin's appearance.

Many of these competitors have significantly greater resources than we have. This enables them, among other things, to make greater research and development investments and spread their research and development costs, as well as their marketing and promotional costs, over a broader revenue base. It is also possible that developments by our competitors could make our products or technologies less competitive or obsolete. The treatment of skin conditions and the enhancement of the appearance of skin are the subjects of active research and development by many potential competitors, including major pharmaceutical companies and specialized biotechnology firms, such as those listed above, as well as universities and other research institutions. Competitive advances may also include the potential development of new laser or radio frequency therapies to treat hyperpigmentation and photodamaged skin. While we intend to expand our technological capabilities to remain competitive, research and development by others may result in the introduction of new products by competitors that represent substantial improvements over our existing products. If that occurs, sales of our existing products could decline rapidly. Similarly, if we fail to make sufficient investments in research and development programs, our current and planned products could be surpassed by more effective or advanced products developed by our competitors.

# Our revenues and financial results depend significantly on sales of our Obagi Nu-Derm products. If we are unable to manufacture or sell the Nu-Derm products in sufficient quantities and in a timely manner, or maintain physician and/or patient acceptance of Nu-Derm products, our business will be materially and adversely impacted.

To date, a substantial portion of our revenues have resulted from sales of our principal product line, the Obagi Nu-Derm System and related products. Nu-Derm products accounted for approximately 24.5% and 32.6% of our net revenue for the years ended December 31, 2021 and 2020, respectively, and 31.9% and 27.1% of our net revenue for the six months ended June 30, 2022 and 2021, respectively. Although we currently offer other products such as Obagi-C Rx, Professional-C, ELASTIderm, CLENZIderm, Blue Peel products and our Obagi Clinical line, and intend to introduce additional new products, we still expect sales of our Obagi Nu-Derm System and related products to account for a substantial portion of our sales for the foreseeable future. Because our business is highly dependent on Nu-Derm products, factors adversely affecting the pricing of, or demand for, these products could have a material and adverse effect on our business.

Sales of our Obagi Nu-Derm products also experience seasonality. We believe this is due to variability in patient compliance that relates to several factors such as a tendency to travel and/or engage in other disruptive activities during the summer months. Additionally, our commercial success depends in large part on our ability to sustain market acceptance of the Nu-Derm System. If existing users of our products determine that our products do not satisfy their requirements, if our competitors develop a product that is perceived by patients or physicians to better satisfy their respective requirements, or if state or federal regulations or enforcement actions prohibit sales of the Nu-Derm System, individual products within the system, or any related products, sales of these products may decline, and our total net revenue may correspondingly decline. We cannot assure you that we will be able to continue to manufacture these products in commercial quantities at acceptable costs. Our inability to do so would adversely affect our operating results and cause our business to suffer.

## We are dependent on third parties that we enter into agreements with to manufacture and distribute products for us and for other essential services and to whom we license our intellectual property rights.

We currently outsource all our product manufacturing to third-party contract manufacturers. We have two or more qualified manufacturers for some of our key products, however, certain products, including some of our sun protection products, are currently supplied by a single source. In the event that such a sole source supplier or any of our other third-party manufacturers terminates its supply arrangement with us, experiences financial difficulties, encounters regulatory or quality assurance issues, experiences a significant disruption in supply of raw materials or components for our products or suffers any damage to its facilities, we may experience delays in securing sufficient amounts of our products, which could harm our business, reputation and relationships with customers.

Bausch Health Companies Inc. ("Bausch Health"), which formerly owned the business of Obagi, is our only supplier and manufacturer of tretinoin. We have a contract with Bausch Health that has an initial termination date in 2027. While there are several other manufacturers of generic tretinoin, the termination of this agreement or any loss of services under the agreement could be difficult for us to replace upon the same favorable terms.

We expect to continue to rely on third parties to produce materials required for clinical trials and for the commercial production of our products. However, there are a limited number of third-party manufacturers that operate under the FDA's current Good Manufacturing Practices ("cGMPs") regulations and that have the necessary expertise and capacity to manufacture our products. As a result, for the six months ended June 30, 2022, we purchased approximately 31.0% and 8.4% of our products from G.S. Cosmeceutical USA Inc. ("G.S. Cosmeceutical") and Swiss America CDMO LLC ("Swiss"), respectively. In the year ended December 31, 2021, we purchased approximately 44.3% and 5.4% of our products from G.S. Cosmeceutical and Swiss, respectively. In the year ended December 31, 2020, we purchased approximately 50.0% and 12.0% of our products from G.S. Cosmeceutical and Swiss, respectively. In the event one of these suppliers terminates its arrangement with us, it may be difficult for us to locate alternate manufacturers for our anticipated future needs. If we are unable to arrange for third-party manufacturing of our products, or to do so on commercially reasonable terms, we may not be able to complete development of, market and sell our new products.

Reliance on third-party manufacturers entails risks to which we would not be subject if we manufactured products ourselves, including reliance on the third party for regulatory compliance and quality assurance. To the extent that any of our third-party manufacturers fails to comply with regulatory requirements or encounters quality assurance issues, we may experience an interruption in the supply of products, which could impair our customer relationships and adversely affect our business, financial condition and results of operations. In addition, reliance on third-party manufacturers subjects us to the possibility of breach of the manufacturing agreement by the third party, and the possibility of termination or non-renewal of the agreement by the third party. Dependence upon third parties for the manufacture of our products may also reduce our profit margins or the sale of our products, and may limit our ability to develop and deliver products on a timely and competitive basis.

We have also outsourced the distribution of our products to Boxout Health for our physician-dispensed sales as well as to third-party logistics providers, who store and distribute our products to our international distributors and retail and spa customers. The failure of one or more of these entities to provide the expected services on a timely basis, or at all, or at the prices we expect, or the costs and disruption incurred in changing these outsourced functions to being performed under our management and direct control or that of a third party, may have a material adverse effect on our business, financial condition and results of operations. We are not party to long-term contracts with any of these parties, and upon expiration of these existing agreements, we may not be able to renegotiate the terms on a commercially reasonable basis, or at all.

Further, our third-party manufacturers and other third-party service providers may:

- have economic or business interests or goals that are inconsistent with ours;
- take actions contrary to our instructions, requests, policies or objectives;
- be unable or unwilling to fulfill their obligations to comply with applicable regulations, including those regarding the safety and quality of products and ingredients and good manufacturing practices;
- have financial difficulties;
- encounter raw material or labor shortages;
- encounter increases in raw material or labor costs that may affect our procurement costs;
- disclose our confidential information or intellectual property to competitors or third parties;
- engage in activities or employ practices that may harm our reputation; and
- work with, be acquired by, or come under control of, our competitors.

The occurrence of any of these events, alone or together, could have a material adverse effect on our business, financial condition and results of operations. In addition, such problems may require us to find new manufacturers or other third-party service providers, and there can be no assurance that we would be successful in finding third-party suppliers, manufacturers or distributors meeting our standards of innovation and quality.

The management and oversight of the engagement and activities of our manufacturers and other third-party service providers require substantial time and effort from our employees, and we may be unable to successfully manage and oversee such activities.

We license our trademarks and product formulas to Obagi Hong Kong, a subsidiary of Cedarwalk, a former shareholder of Obagi, for commercialization in the China Region. The failure of Obagi Hong Kong, or any other third-party manufacturer, service provider or other entity that licenses our product formulas, to comply with our quality standards and other controls, could materially and adversely affect our financial condition and operating results. Our licensees or others may dispute the scope of their rights under any of these licenses. Our licensees under these licenses may breach the terms of their respective agreements. Loss or breach of any of these licenses for any reason could materially and adversely affect our financial condition and operating results. Any dispute with a licensee could be complex, expensive and time-consuming, and an outcome adverse to us could materially and adversely affect our business and impair our ability to commercialize our licenseed products.

#### If we fail to manage our inventory effectively, our results of operations, financial condition and liquidity may be materially and adversely affected.

Our business requires us to manage a large volume of inventory effectively. We depend on our forecasts of demand for, and popularity of, various products to make purchase decisions and to manage our inventory of stock-keeping units. Demand for products, however, can change significantly between the time inventory or components are ordered and the date of sale. Demand may be affected by new product launches, changes in customer and consumer preferences or spending patterns, changes in product cycles and pricing, product defects and promotions, and our customers may not purchase products in the quantities that we expect. It may be difficult to accurately forecast demand and determine appropriate levels of product or components. Our ability to accurately forecast demand may be further hindered in the future as we expand the percentage of our sales made outside of the U.S. because we depend on our international distributors to provide us with forecasts for demand for our products in their respective territories.

If we or our distributors overestimate demand, we may be required to write-off inventories and increase our reserves for product returns. If we or our distributors underestimate demand, we may not have sufficient inventory of products to ship to our customers. Our products have expiration dates that generally range from 24 to 36 months from the date of manufacture. We establish reserves for potentially excess, dated or otherwise impaired inventories. However, we may not be able to accurately estimate the reserve requirement that will be needed in the future. Although our estimates are reviewed quarterly for reasonableness, our product return activity could differ significantly from our estimates. Judgment is required in estimating these reserves and we rely on data from third parties, including, but not limited to, distributor forecasts and independent market research reports. The actual amounts could be different from our estimates, and differences are accounted for in the period in which they become known. If we determine that the actual amounts exceed our reserve amounts, we will record a charge to earnings to approximate the difference. A material reduction in earnings resulting from a charge would have a material adverse effect on our net income, results of operations and financial condition.

#### Our inability to anticipate and respond to market trends and changes in consumer preferences could adversely affect our financial results.

Our continued success depends on our ability to anticipate and react in a timely and cost-effective manner to changes in consumer preferences for skincare products. We must continually work to develop, manufacture and market new products and create product line extensions for existing and emerging or new distribution channels. The development of new products and line extensions requires significant commitments of personnel and financial resources, and we cannot assure you that these products will be commercially successful. We reevaluate our development efforts regularly to assess whether our efforts to develop a particular new product or technology are progressing at a rate that justifies our continued expenditures. On the basis of these reevaluations, we have abandoned in the past, and may abandon in the future, our efforts on a particular product or technology. If we fail to take any product or technology from the development stage to market on a timely basis or fail to gain successful market adoption of such product, we may incur significant expenses without a near-term or any financial return.

In addition, we must continually monitor attitudes toward our industry and product lines, as well as where and how consumers shop to satisfy changing consumer preferences. To remain competitive, we must maintain and enhance the recognition of our brands in existing and new distribution channels, achieve a favorable mix of products among these channels, successfully manage our inventories, and modernize and refine our approach as to how and where we market and sell our products. We recognize that consumer preferences cannot be predicted with certainty and can change rapidly, driven by the use of digital and social media by consumers and the speed by which information and opinions are shared. If we are unable to anticipate and respond to sudden challenges that we may face in the marketplace, trends in the market for our products and changing consumer demands and sentiment, our financial results will suffer. In addition, from time to time, sales growth or profitability may be concentrated in a relatively small number of products, channels or countries. If such a situation persists or a number of our products, channels or countries fail to perform as expected, there could be a material adverse effect on our business.

In key markets, such as the U.S., we have seen a shift in consumer preference to the online channel, which accelerated in response to the COVID-19 pandemic. During this time, we saw our sales becoming increasingly dependent on key e-commerce retailers, which could result in an increased risk related to the concentration of our customers. A severe, adverse impact on the business operations of our customers could have a corresponding material adverse effect on us.

#### Our new product introductions may not be as successful as we anticipate.

We have an established process for the development, evaluation and validation of our new product concepts. Nonetheless, each new product launch involves risks, as well as the possibility of unexpected consequences. For example, the acceptance of new product launches and sales to our customers may not be as high as we anticipate, due to lack of acceptance of the products themselves or their price, or limited effectiveness of our marketing strategies. In addition, our ability to launch new products may be limited by delays or difficulties affecting the ability of our suppliers or manufacturers to timely manufacture, distribute and ship new products or displays for new products. Sales of new products may be affected by inventory management by our customers, and we may experience product shortages. We may also experience a decrease in sales of certain existing products as a result of newly launched products. Any of these occurrences could delay or impede our ability to achieve our sales objectives, which could have a material adverse effect on our business, financial condition and results of operations.

As part of our ongoing business strategy, we expect we will continue to develop new products, potentially in new categories, expand our brand further into the consumer and spa channels, build and execute a global e-commerce platform and expand our presence in key large international markets. Any expansion into new product categories, channels or markets may prove to be an operational and financial constraint that inhibits our ability to successfully accomplish such expansion. Our inability to introduce successful products in our traditional categories or in adjacent categories and channels could limit our future growth and have a material adverse effect on our business, financial condition and results of operations.

#### Any damage to our reputation or brands may materially and adversely affect our business, financial condition and results of operations.

We believe that developing and maintaining our brands is critical and that our financial success is directly dependent on consumer perception of our brands. Furthermore, the importance of brand recognition may become even greater as competitors offer more products similar to ours.

Many factors, some of which are beyond our control, are important to maintaining our reputation and brands. These factors include our ability to comply with ethical, social, product, labor and environmental standards. Any actual or perceived failure in compliance with such standards could damage our reputation and brands. The growth of our brands depends largely on our ability to provide a high-quality consumer experience, which in turn depends on our ability to bring innovative, effective products to the market at competitive prices that respond to consumer demands and preferences. If we are unable to preserve our reputation, enhance our brand recognition or increase positive awareness of our products, it may be difficult for us to maintain and grow our consumer base, and our business, financial condition and results of operations may be materially and adversely affected.

The success of our brands may also suffer if our marketing plans or product initiatives do not have the desired impact on our brands' image or our ability to attract consumers. Further, our brand value could diminish significantly due to a number of factors, including consumer perception that we have acted in an irresponsible manner, adverse publicity about our products, our failure to maintain the quality of our products, product contamination, the failure of our products to deliver consistently positive consumer experiences, or the products becoming unavailable to consumers.

#### Our failure to successfully in-license or acquire additional products and technologies would impair our ability to grow.

We intend to in-license, acquire, develop and market new products and technologies. Because we have limited internal research capabilities, our business model depends in part on our ability to license patents, products and/or technologies from third parties. The success of this strategy also depends upon our ability and the ability of our third-party formulators to formulate products under such licenses, as well as our ability to manufacture, market and sell such licensed products.

We may not be able to successfully identify any new products to in-license, acquire or internally develop. Moreover, negotiating and implementing an economically viable acquisition is a lengthy and complex process. Other companies, including those with substantially greater financial, marketing and sales resources, may compete with us for the acquisition of products. We may not be able to acquire or in-license the rights to such products on terms that we find acceptable, or at all. As a result, our ability to grow our business or increase our profits could be adversely impacted.



#### **Risks Related to International Business and Business Combinations**

#### We are subject to risks associated with doing business internationally.

Our international sales currently depend upon the marketing efforts of and sales by certain distributors and licensees, particularly Rohto Pharmaceutical Co., Ltd. ("Rohto"), a licensee of certain trademarks for the retail drug store channel in Japan, from whom we receive royalties that accounted for approximately 2.8%, 7.0%, 2.3% and 3.4% of our net revenue for the years ended December 31, 2021 and 2020, and for the six months ended June 30, 2022 and 2021, respectively, and 3.6%, 9.2%, 3.0% and 4.6% of our adjusted gross profit for the years ended December 31, 2021 and 2020, and for the six months ended June 30, 2022 and 2021, respectively. Because incremental costs associated with this agreement are minimal, a material decline in licensing revenues from or termination of this agreement would have a material adverse effect on our net income. In addition, the SA Distributer accounted for approximately 28.0% and 8.1% of our net revenue in the years ended December 31, 2021 and 2020, respectively. The loss of this distributor could have a material adverse impact on our net income.

In addition, our future growth is dependent on our ability to continue to expand our presence in international markets and our business is and may increasingly be subject to certain risks inherent in international business, many of which are beyond our control. These risks include:

- adverse changes in tariff and trade protection measures;
- unexpected changes or differences in foreign regulatory requirements;
- potentially negative consequences from changes in tax laws;
- the potential business failure of one or more of our distribution partners;
- changing economic conditions in countries where our products are sold or manufactured;
- exchange rate risks;
- potential political unrest and hostilities;
- potential natural disasters in countries where our products are sold;
- differing degrees of protection for intellectual property; and
- difficulties in coordinating foreign distribution.

Any of these factors could adversely affect our business, financial condition and results of operations. We cannot assure you that we can successfully manage these risks or avoid their effects.

#### **Risks Related to Legal and Regulatory Matters**

## Laws, regulations, enforcement trends or changes in existing regulations governing the introduction, marketing and sale of our OTC drug, device and cosmetic products to consumers could harm our business.

Our products are subject to regulation by the FDA, the Federal Trade Commission (the "FTC") and comparable state, local and foreign regulatory authorities, including the European Commission, and over time, the regulatory landscape for our products has become more complex with increasingly strict requirements. If the laws and regulations governing our products continue to change, we may find it necessary to alter some of the ways we have traditionally marketed our products to stay in compliance with applicable regulations, and this could add to the costs of our operations and have a material adverse effect on our business. To the extent federal, state, local or foreign regulatory requirements regarding consumer protection, or the ingredients, claims or safety of our products continue to change in the future, such changes could require us to reformulate or discontinue certain products, revise the product packaging or labeling, or adjust operations and systems, any of which could result in, among other things, increased costs, delays in product launches, product returns or recalls and lower net sales, and therefore could have a material adverse effect on our business, financial condition and results of operations. Noncompliance with applicable regulations could result in enforcement action by the FDA or other regulatory authorities within or outside the U.S., including, but not limited to, product seizures, injunctions, product recalls, and criminal or civil monetary penalties, all of which could have a material adverse effect on our business effect on our business.

In the U.S., with the exception of color additives, the FDA does not currently require premarket approval for or premarket review of products intended to be sold as cosmetics. However, the FDA may in the future require premarket approval, clearance or registration/notification of cosmetic products, establishments or manufacturing facilities. The statutory and regulatory requirements applicable to drugs are extensive and require significant resources and time to ensure compliance. The Federal Food, Drug, and Cosmetic Act ("FDCA") defines cosmetics, in relevant part, as "articles intended to be rubbed, poured, sprinkled, or sprayed on, introduced into, or otherwise applied to the human body . . . for cleansing, beautifying, promoting attractiveness, or altering the appearance." The term "drug," in contrast, is defined by reference to its intended use, as "articles intended for use in the diagnosis, cure, mitigation, treatment, or prevention of disease" and "articles (other than food) intended to affect the structure or any function of the body of man or other animals." Therefore, almost any ingested or topical or injectable product that, through its label or labeling (including Internet websites, promotional pamphlets, and other marketing material), is claimed to be beneficial for such uses will be regulated by the FDA as a drug. This definition also includes components of drugs, such as active pharmaceutical ingredients. Drug products must generally either receive premarket approval from the FDA or conform to a "monograph" for a particular drug category, as established by the FDA's OTC Drug Review process, which has been subject to recent reforms pursuant to the Coronavirus Aid, Relief, and Economic Security Act ("CARES Act").

In the European Union (the "E.U."), cosmetics are subject to notification through the Cosmetic Products Notification Portal by the company responsible for placing them on the E.U. market. A cosmetic is defined as "any substance or mixture intended to be placed in contact with the external parts of the human body (epidermis, hair, nails, lips and external genital organs) or with the teeth and the mucous membranes of the oral cavity with a view exclusively or mainly to cleaning them, perfuming them, changing their appearance, protecting them, keeping them in good condition or correcting body odours." Consequently, a product is notably considered to be a cosmetic if it is presented as protecting the skin, maintaining the skin in good condition or improving the appearance of the skin, provided that it is not a medicinal product due to its composition or intended use. In the E.U., the composition of a cosmetic may not be such that it has a significant effect on the body through a pharmacological, immunological or metabolic mode of action. No test has been determined yet for the significance of the effect. Indeed, by contrast, a medicinal product is defined as "any substance or combination of substances presented as having properties for treating or preventing disease in human beings; or any substance or combination of substances which may be used in or administered to human beings either with a view to restoring, correcting or modifying physiological functions by exerting a pharmacological, immunological or metabolic action, or to making a medical diagnosis."

We market certain products, such as eyelash serums and chemical peels, as cosmetics (i.e., not pursuant to an FDA approval or OTC monograph), but the FDA may disagree with our determination that these products do not require FDA premarket review and approval. We also market the Skintrisiq device for use in connection with certain of our cosmetic and OTC skin care products. We believe that, based on its intended use, the Skintrinsiq device does not meet the FDCA's definition of a medical device and have not sought FDA premarket review of this product. However, the FDA may disagree with our determination and subject the Skintrinsiq device to medical device regulations. Similar risks may apply in foreign jurisdictions where we market our products.

If any of our products we intend to sell as cosmetics or for use with our cosmetic products were to be regulated as drugs or medical devices, we might be required to conduct, among other things, clinical trials to demonstrate the safety and efficacy of these products and/or submit applications to the FDA in order to obtain required marketing authorizations for such products, and we may be required to cease distribution of or recall these products. We may not have sufficient resources to conduct any required clinical trials or to ensure compliance with the manufacturing requirements applicable to drugs or medical devices. If the FDA or any other regulatory authorities determine that any of our products intended to be sold as cosmetics or for use with our cosmetic products should be classified and regulated as drug products or medical devices, or were to ban or restrict the use of certain ingredients in such cosmetic products, and we are unable to comply with applicable requirements for those products, we may be unable to continue to market those products and may be subject to enforcement action.

In many countries, including the U.S., E.U., Canada, Australia and Japan, where HQ is regulated as a drug and requires a prescription, we have not sought nor obtained regulatory approval to distribute our HQ products in these countries, and instead offer our Nu-Derm Fx and Obagi-C Fx solutions, which contain the skin brightening agent arbutin, for these markets. The effects of arbutin on the skin could be attributed to their gradual hydrolysis and release of HQ. In the E,U., the safety of alpha- and beta-arbutin has been previously assessed by the European Commission's Scientific Committee on Consumer Products (SCCS) in 2015 and 2008 respectively, which concluded that the use of alpha-arbutin is safe for consumers in cosmetic products in a concentration up to 2% in face creams and up to 0.5% in body lotions, and the use of beta-arbutin is safe for consumers in cosmetic products in a concentration up to 7% in face creams provided that the contamination of hydroquinone in the cosmetic formulations remain below 1 ppm. Nevertheless, the SCCS highlighted in both opinions that a potential combined use of HQ releasing substances in cosmetic products has not been evaluated. HO is listed in Annex II to the Cosmetic Regulation, which means that, with certain exceptions not applicable to us, UQ is a prohibited cosmetic ingredient in the EU. Recently, concerns have been raised within the European Commission on the HQ content, its release, as well as on the aggregate exposure from cosmetic products containing alphaarbutin and/or beta-arbutin. This led to additional consultation with the SCCS and resulted in the identification of a number of issues in the previous submissions, in particular the stability and dermal absorption of alpha-arbutin and/or betaarbutin, the release rate of HQ and the aggregate exposure calculation from cosmetics exposure. Following this, a call for data was launched from July 2020 to April 2021 during which interested parties were asked to contribute with data/information relevant to the stability of alpha- and beta-arbutin, their dermal absorption, the HQ release rate (including biotransformation) and the aggregate exposure. In its preliminary opinion on the safety of alpha-arbutin and beta-arbutin in cosmetic products dated March 15-16, 2022, the SCCS considered that it cannot conclude on the safety of alpha-arbutin (when used in face creams up to a maximum concentration of 2% and in body lotions up to a maximum concentration of 0.5%) or beta-arbutin (when used in face cream up to a maximum concentration of 7%) because not all relevant scientific data which are required for the safety assessment, e.g. data on the degradation/metabolism of arbutin when exposed to the skin microbiome/enzymes and the release and final fate of HQ, are available. This preliminary opinion is open for comments until May 27, 2022, on the basis of which the SCCS will issue a final, safety opinion which may include specific recommendations on the use of arbutin in cosmetic products. Scientific opinions of the SCCS that consider a substance to be unsafe for cosmetic products, or only safe under certain circumstances, are typically followed by a decision of the European Commission to amend the Cosmetics Regulation to add the substance to the list of substances prohibited in cosmetic products (annex II) or to add the substance to the list of substances that can only be used under certain circumstances (annex III). This means that, depending on the outcome of the SCCS's safety assessment, it cannot be excluded that the use of alpha- and/or beta-arbutin in certain cosmetic products will be banned or restricted in the E.U. per future E.U. legislation. Usually in cases where cosmetics products that are already on the market, suddenly become non-compliant due to a legislative modification, a transition regime will be imposed, allowing manufacturers a certain amount of time to comply with the rules. In addition, Obagi's arbutin products are permitted to be sold in the Asia-Pacific region countries in which Obagi distributes such products.

Any inquiry into the regulatory status of our cosmetics and related products, including the Skintrinsiq device, and any related interruption in the marketing and sale of these products could damage our reputation and image in the marketplace. In recent years, the FDA has issued warning letters to several cosmetic companies alleging improper claims regarding their cosmetic products. The FDA has also historically taken action against manufacturers of some light-emitting products used to alter or improve appearance on the grounds that those products are medical devices that require clearance or approval. If the FDA or any other regulatory authorities determine that we have made inappropriate drug or medical device claims regarding our products, we could receive a warning or untitled letter, be required to modify our product claims or take other actions to satisfy the FDA or any other regulatory authorities. In addition, plaintiffs' lawyers have filed class action lawsuits against cosmetic companies after receipt of these types of FDA warning letters. There can be no assurance that we will not be subject to state, federal or foreign government actions or class action lawsuits, which could harm our business, financial condition and results of operations.

In addition, we sell products, such as sunscreens, that are subject to the FDA's OTC drug monograph regulatory requirements. The FDA regulates the formulation, manufacturing, packaging and labeling of OTC drug products. Certain of our products, such as some of our sunscreen and acne drug products, are regulated pursuant to the FDA's OTC drug monographs that specify acceptable active drug ingredients and acceptable product claims that are generally recognized as safe and effective for particular uses. If any of these products that are marketed as OTC drugs pursuant to an OTC monograph are not in compliance with the applicable FDA monograph, we may be required to reformulate the product, stop making claims relating to such product or stop selling the product until we are able to obtain costly and time-consuming FDA approvals. We are also required to submit adverse event reports to the FDA for our OTC drug products, and failure to comply with this requirement may subject us to FDA regulatory action. Moreover, the FDA's process for establishing, amending, and finalizing monographs has recently been reformed pursuant to the CARES Act. If these reforms affect the regulatory requirements to which we or our products are subject, or if we do not comply, we could be subject to enforcement action, which could materially adversely affect our business.

# The drug regulatory approval processes of the FDA and comparable foreign authorities are lengthy, time-consuming and inherently unpredictable, and if we are required to seek and obtain any regulatory approvals that may be required for our products, we may be unable to obtain or maintain such regulatory approvals, which would substantially harm our business.

Any products that are regulated by the FDA as drugs must generally obtain premarket approval from the FDA, unless subject to the OTC monograph process or subject to other limited exceptions. The FDA approves new drugs through the NDA or Abbreviated New Drug Application ("ANDA") processes before they may be legally marketed in the U.S. In the NDA process, an applicant must generally demonstrate through well-controlled clinical trials that a drug is safe and effective for its intended uses. The Hatch-Waxman Act established the ANDA process, which is an abbreviated FDA approval procedure for drugs that are shown to be bioequivalent to proprietary drugs previously approved by the FDA through its NDA process. Premarket applications for generic drugs are termed "abbreviated" because such applications generally do not include preclinical and clinical data to demonstrate safety and effectiveness. Instead, an ANDA applicant must demonstrate that its product is bioequivalent to the innovator drug. In certain situations, an applicant may obtain ANDA approval of a generic drug with a strength or dosage form that differs from a referenced innovator drug pursuant to the filing and approval of an ANDA Suitability Petition. Similar requirements apply in foreign jurisdictions.

Certain of our products, including our tretinoin-based products, are marketed pursuant to an ANDA held by Bausch Health or dispensed under the category of unlicensed medicines in the United Kingdom (the "UK"). However, we have not sought or obtained FDA premarket approval or foreign regulatory authorities' authorization for any of our products. The time required to obtain approval by the FDA and comparable foreign authorities is unpredictable but typically takes many years following the commencement of clinical trials and depends upon numerous factors, including the substantial discretion of the regulatory authorities. In addition, approval policies, regulations or the type and amount of clinical data necessary to gain approval may change during the course of a product candidate's clinical development and may vary among jurisdictions.

The FDA or any foreign regulatory authorities can delay, limit or deny approval or require us to conduct additional nonclinical or clinical testing or abandon a program for, among others, the following reasons:

- the FDA or comparable foreign regulatory authorities may disagree with the design or implementation of any clinical trials we may be required to conduct;
- we may be unable to demonstrate to the satisfaction of the FDA or comparable foreign regulatory authorities that a product is safe and effective for its
  proposed indication or bioequivalent to a listed drug;
- the results of clinical trials may not meet the level of statistical significance required by the FDA or comparable foreign regulatory authorities for approval;
- serious and unexpected drug-related side effects experienced by participants in our clinical trials or by individuals using drugs similar to our products;
- we may be unable to demonstrate that a product's clinical and other benefits outweigh its safety risks;
- the FDA or comparable foreign regulatory authorities may disagree with our interpretation of data from preclinical studies or clinical trials;
- the data collected from clinical trials may not be acceptable or sufficient to support the submission of an NDA, ANDA or other submission or to obtain regulatory approval in the U.S. or elsewhere, and we may be required to conduct additional clinical studies;



- the FDA's or the applicable foreign regulatory authority may disagree regarding the formulation, labeling and/or the specifications of our products;
- the FDA or comparable foreign regulatory authorities may fail to approve the manufacturing processes or facilities of third-party manufacturers with which we contract for clinical and commercial supplies; and
- the approval policies or regulations of the FDA or comparable foreign regulatory authorities may significantly change in a manner rendering our clinical data insufficient for any approvals.

The lengthy approval process as well as the unpredictability of future clinical trial results may result in our failing to obtain regulatory approvals to market our products, which could significantly harm our business, results of operations and prospects.

#### Our products containing the active ingredient, hydroquinone, are marketed as prescription-use only drugs but have not received required premarket authorization from the FDA or other regulatory authorities, and the FDA could require us to remove these products from the market until we obtain approval of the required NDA, and we could be found to be marketing and selling these products in violation of the law.

We market our products that contain HQ on a prescription-only (i.e., non-OTC) basis, and we have not sought nor obtained premarket approval from the FDA to market these products in the U.S., nor have we sought marketing authorizations in other jurisdictions. Although, to date, neither the FDA nor any other regulators have taken action against us for selling our prescription HQ products in the U.S. and in other jurisdictions without marketing approval, there can be no assurance the FDA or any other regulatory authorities will not take enforcement action against us, or otherwise require us to obtain premarket approval or similar authorization of our prescription HQ products, and we may be required to suspend marketing of our prescription HQ products unless and until such products are approved.

Based on the historical evolution of the legal and regulatory framework applicable to drugs in the U.S., the FDA acknowledges that there are some drugs on the market that lack required FDA approval for marketing. The FDA has historically utilized a risk-based enforcement approach with respect to drugs marketed without required approvals. In 2003, the FDA issued a CPG, which was finalized in 2006 and subsequently amended in 2011, in which it announced a drug safety initiative to remove unapproved drugs from the market and established enforcement priorities and a policy of enforcement discretion with respect to marketed unapproved products. Under this policy, the FDA indicated that it intended to give higher priority to enforcement actions involving unapproved drug products in certain categories, including drugs with potential safety risks and ineffective dugs that could be used in lieu of effective treatments. Although this CPG was withdrawn and the drug safety initiative was terminated on the basis of a Federal Register notice in 2020, a subsequent Federal Register notice in May 2021 withdrew the prior notice terminating the program and the CPG, and the FDA indicated that it plans to continue to prioritize enforcement based on its existing general approach, which involves risk-based prioritization in light of all the facts of a given circumstance, and issue new guidance on this topic.

We believe our prescription-only HQ products do not fall within the previously established categories of unapproved drugs for which the FDA has indicated it prioritizes enforcement. We have not received any communications from the FDA or any similar regulatory authority regarding these or any of our other products. However, in the future the FDA may pursue an enforcement action against us and determine that our HQ products should be removed from the market until we obtain approval of an NDA. For example, although our prescription-only HQ products are made with 4% HQ, the FDA has expressed concerns regarding the safety of 2% HQ products marketed OTC. In addition, the CARES Act implemented a number of changes to regulation of OTC drugs, one of which prohibited the sale of HQ (at any concentration level) from being marked in the U.S. as an OTC drug without FDA approval effective September 2020. On April 19, 2022, the FDA announced that it had issued warning letters to 12 companies for continuing to sell 2% HQ products on an OTC basis in violation of the CARES Act. The FDA's announced that it had issued warning letters to 12 companies for continuing to sell 2% HQ products containing HQ, including reports of skin rashes, facial swelling, and skin discoloration. See the section entitled "*—Risks Related to Legal and Regulatory Matters - Our products may cause adverse events or side effects, or could be associated with safety issues, that could result in recalls, withdrawals, or regulatory enforcement action. For example, the FDA has historically expressed concerns regarding the safety of HQ products, including risks for potentially serious side effects, including skin discoloration, carcinogenicity and reproductive toxicity." If the FDA determines that our prescription-only HQ products present the same concerns as OTC 2% HQ products, the FDA could determine that our HQ products also represent a high priority for enforcement of the requirements for an NDA.* 



If we are required to seek FDA approval or foreign authorities' authorization of these products, our attention and resources will be dedicated to the clinical development and regulatory approval processes, which will be time-consuming and very expensive. We may also not successfully obtain such approvals or may be delayed in obtaining such approvals if one of our competitors obtains approval and non-patent marketing exclusivity for the same uses for which we intend to seek approvals. In addition, if we are determined to be marketing our prescription HQ products unlawfully, or if patients experience adverse events from using our prescription HQ products, we may be required to recall or cease distribution of these products and may be subject to product liability claims or enforcement action. If we are required to suspend or cease marketing of our prescription HQ products for any reason, our business would be materially adversely affected.

In addition, even if we obtain regulatory approvals for any of our prescription HQ products, such approvals will require the submission of reports to regulatory authorities and surveillance to monitor the safety and efficacy of the product, may contain significant limitations related to use restrictions for specified age groups, warnings, precautions or contraindications, and may include burdensome post-approval study or risk management requirements. In addition, if the FDA or foreign regulatory authorities approve our products, the manufacturing processes, labeling, packaging, distribution, adverse event reporting, storage, advertising, promotion, import, export and recordkeeping for our product candidates will be subject to extensive and ongoing regulatory requirements, any of which may materially increase our costs and limit our ability to maintain profitability.

## Our products may cause adverse events or side effects, or could be associated with safety issues, that could result in recalls, withdrawals, or regulatory enforcement action. For example, the FDA has historically expressed concerns regarding the safety of HQ products, including risks for potentially serious side effects, including skin rashes, facial swelling, skin discoloration, carcinogenicity and reproductive toxicity.

Adverse events or other undesirable side effects caused by our products could cause us or regulatory authorities to issue warnings about our products or could lead to recalls or regulatory enforcement action. For example, our HQ products could be subject to enforcement action and/or recalls based on the FDA's concerns regarding OTC HQ-based products. Specifically, in August 2006, the FDA issued a proposed rule that cited certain preclinical evidence suggesting that HQ may be a carcinogen, if orally administered, may present fertility risks and may be related to a skin condition called ochronosis, which results in the darkening and thickening of the skin and the appearance of small bumps and grayish-brown spots, after use of concentrations as low as 1 to 2 percent. The FDA also concluded that it could not rule out the potential carcinogenic risk from topically applied HQ. Accordingly, the FDA recommended that additional studies be conducted to determine if there is a risk to humans from the use of HQ. The FDA nominated HQ for further study by the National Toxicology Program (the "NTP"), and in December 2009, the NTP Board of Scientific Counselors approved the nomination.

On April 19, 2022, the FDA announced that it had issued warning letters to 12 companies for continuing to sell 2% HQ products on an OTC basis in violation of the CARES Act. The FDA's announcement also cited reports describing serious side effects associated with the use of skin lightening products containing HQ, including reports of skin rashes, facial swelling, and skin discoloration.

Our Obagi Nu-Derm Clear, Blender and Sunfader products, and our Obagi-C Rx C-Clarifying Serum and Obagi-C Rx C-Night Therapy Cream products, which are part of our Obagi-C Rx Systems, contain HQ at 4% concentration. Until the completion of the NTP studies, the FDA recommended classifying OTC skinbleaching drug products, including HQ, as not generally recognized as safe and effective ("GRASE"), as misbranded, and as new drugs within the meaning of the FDCA, meaning that such products would need to be approved through the NDA process in order to be legally marketed in the U.S.

Although this proposed rule was never finalized, in March 2020, Congress passed the CARES Act, which among other things, amended the FDCA to incorporate FDA's proposed rulemaking with respect to OTC drugs into final OTC monograph determinations. In particular, the CARES Act deemed any OTC drugs that were identified as not GRASE in the FDA's most recent proposed rulemaking for such OTC drugs to be "new drugs" and misbranded within the meaning of the FDCA, meaning that as of September 23, 2020, such drugs required an approved drug application before they could be lawfully marketed. As a result, products containing HQ were prohibited from being marketed in the U.S. as OTC drug products without an approved NDA. Subsequently, in April 2022, the FDA issued the aforementioned warning letters to 12 companies for selling 2% HQ products on an OTC basis, citing violations of the applicable CARES Act provisions.



While the legal framework with respect to HQ products marketed OTC does not directly affect the regulatory status of our prescription-only HQ products, the FDA's cited concerns regarding the safety of HQ in OTC products at concentrations as low as 1% or 2% could nevertheless trigger regulatory scrutiny of our prescription-only HQ products. To the extent that the FDA were to determine that our prescription-use only HQ products present safety concerns, the FDA could determine that the products should be recalled, and such determination could trigger the FDA to require marketing authorization for these products based on the FDA's established enforcement priorities for drugs marketed without an approved NDA. See the section entitled "*—Risks Related to Legal and Regulatory Matters— Our products containing the active ingredient, hydroquinone, are marketed as prescription-use only drugs but have not received required premarket authorization from the FDA or other regulatory authorities, and the FDA could require us to remove these products from the market until we obtain approval of the required NDA, and we could be found to be marketing and selling these products in violation of the law.*"

If our products are associated with undesirable side effects or adverse events, a number of potentially significant negative consequences could result, including, but not limited to:

- regulatory authorities may suspend, limit or withdraw approvals of such product (to the extent subject to such approvals), or seek an injunction against its
  manufacture or distribution;
- regulatory authorities may require warnings or issue safety alerts, Dear Healthcare Provider letters, press releases or other communications containing
  warnings or other safety information about the product;
- we may be required to change the way the product is administered or conduct clinical trials;
- we may be subject to fines, injunctions or the imposition of criminal penalties;
- we could be sued and held liable for harm caused to patients; and
- our reputation may suffer.

Any of these events could seriously harm our business.

#### Regulations could prohibit physicians from dispensing our prescription-only products directly or through their e-commerce websites.

In our primary market, the U.S., we market our prescription-only products and systems directly to physicians to dispense in their offices. All such products and systems we sell are dispensed by physicians directly to their patients in their offices. Although several of our systems contain prescription-strength HQ products and we sell different strengths of tretinoin, all of which require a prescription, our products are not currently available in pharmacies. Certain states, including Massachusetts, Montana, New Hampshire, New York and Texas, prohibit physicians from dispensing prescription products without a pharmacy or other license or authorization, permitting physicians dispensing of such products only in certain limited circumstances for "immediate need" until a patient can get to a pharmacy or in rural areas with a small population. For these states we offer alternate products under our Obagi Nu-Derm Fx and Obagi-C Fx product lines that contain the skin brightening ingredient arbutin rather than 4% HQ. We are aware that the State of Texas and Puerto Rico, as well as certain credit card authorization vendors, that have taken action against physician customers who sell our prescription products to patients over the Internet, questioning whether these practices are consistent with such states' pharmacy licensure and physician dispensing rules and requiring them to either obtain the proper licenses or to cease selling our prescription products through their e-commerce sites. Most of these physicians ceased selling the prescription products online, offering them only in office to patients, and/or chose to sell our alternate arbutin products online instead. These actions did not have a material impact on our sales or net revenue. However, in the future there may be additional states that take similar enforcement actions against our customers. In the event that occurs, affected customers may be unable to continue selling our prescriptionstrength products over the Internet or at all, or be required to incur additional costs to obtain the required licensure to be able to dispense the products, which may discourage such customers from continuing to purchase them. Moreover, in the event state regulations change or the interpretation of existing regulations change that limit or prohibit the ability of physicians to dispense prescription products directly to patients in their offices, or limit or prevent our ability to distribute products directly through physicians, patients may be unable to obtain our prescription-strength products, as they are not currently available in pharmacies, which would have a material effect on our business and on both customers' and patients' ability to purchase HQ products.

## Our ability to commercially distribute our products and our business may be significantly harmed if we or our contract manufacturers fail to comply with applicable laws and regulations.

We do not currently have the infrastructure or internal capability to manufacture our products. We rely, and expect to continue to rely, on third-party manufacturers for the production of our products. The facilities used by our contract manufacturers are generally subject to regulation under the FDCA and FDA implementing regulations, and comparable regulatory frameworks in foreign markets. The FDA and foreign authorities may inspect the facilities of our third-party manufacturers periodically to determine if we and our third-party manufacturers are complying with applicable provisions of the FDCA, FDA and foreign regulations.

Manufacturing facilities for drug products are required to comply with the FDA's cGMPs and with similar requirements outside the U.S., which require manufacturers to maintain, among other things, stringent vendor qualifications, ingredient identification procedures, manufacturing controls and record keeping processes. With respect to cosmetic products, the FDA has not promulgated mandatory cGMP regulations. However, adherence to recommended cGMPs can reduce the risk that the FDA finds such products have been rendered adulterated or misbranded in violation of applicable law. The FDA's draft guidance on cosmetic cGMPs, most recently updated in June 2013, provides recommendations related to process documentation, recordkeeping, building and facility design, equipment maintenance and personnel. The FDA also recommends that manufacturers maintain product complaint and recall files and voluntarily report adverse events to the agency. In addition, FDA regulations prohibit or otherwise restrict the use of certain ingredients in cosmetic products. Similar or stricter requirements may apply in foreign jurisdictions. For instance, in the E.U., cosmetic products must be manufactured in compliance with good manufacturing practice and E.U. regulations equally prohibit or otherwise restrict the use of certain ingredients in compliance.

We rely on third parties to manufacture our products in accordance with our specifications and in compliance with applicable laws and regulations, including the cosmetic cGMP guidelines in the FDA's draft guidance and applicable cGMP or similar requirements for drug products. Compliance with these standards can increase the cost of manufacturing our products as we work with our vendors to assure they are qualified and in compliance. For our tretinoin-based products, which we distribute pursuant to an ANDA held by Bausch Health or which we dispense under the category of unlicensed medicines in the United Kingdom, we also rely on our contract manufacturers to maintain appropriate regulatory clearances or approvals, or otherwise qualify for exemptions from FDA premarket review requirements for such products.

We do not have complete control over all aspects of the manufacturing process of, and are dependent on, our contract manufacturing partners for compliance with cGMP and similar regulations. Our contract manufacturing partners may be found in violation of applicable requirements, which could have a material adverse effect on us and our business. For example, G.S. Cosmeceutical, which manufactures our prescription HQ products, has been subject to a number of FDA inspections in recent years in which the FDA identified a number of violations, including most recently following an inspection ended in August 2019. Although we believe G.S. Cosmeceutical has resolved the observations identified by the FDA during the August 2019 inspection, there is no assurance that the FDA will not identify further deficiencies in future inspections. If we or our contract manufacturers fail to comply with these applicable standards, laws, and regulations, it could lead to customer complaints, adverse events, product withdrawal or recall, or increase the likelihood that our products are rendered adulterated or misbranded, any of which could result in negative publicity, remedial costs, or regulatory enforcement that could impact our ability to continue selling certain products. In addition, reliance on third-party manufacturers entails additional risks, including:

- the failure of the third party to manufacture our products on schedule, or at all, including if our third-party contractors give greater priority to the supply of other products over our products or otherwise do not satisfactorily perform according to the terms of the agreements between us and them;
- the reduction or termination of production or deliveries by suppliers, or the raising of prices or renegotiation of terms;
- the termination or nonrenewal of arrangements or agreements by our third-party contractors at a time that is costly or inconvenient for us;



- the breach by the third-party contractors of our agreements with them;
- the failure of third-party contractors to comply with applicable regulatory requirements; and
- the failure of the third party to manufacture our products according to our specifications.

Our failure, or the failure of our third-party manufacturers, to comply with applicable regulations could result in sanctions being imposed on us, including fines, injunctions, civil penalties, delays, suspension or withdrawal of approvals, license revocation, seizures or recalls of product candidates or drugs, operating restrictions and criminal prosecutions, any of which could significantly and adversely affect supplies of our product candidates or drugs and harm our business and results of operations.

#### Product liability lawsuits could divert our resources, result in substantial liabilities and reduce the commercial potential of our products.

Our business exposes us to the risk of product liability claims that are inherent to the development, clinical testing and marketing of aesthetic and skin health products. These lawsuits may divert our management from pursuing our business strategy and may be costly to defend. In addition, if we are held liable in any of these lawsuits, we may incur substantial liabilities and may be forced to limit or forgo further commercialization of those products. Although we maintain general liability and product liability insurance in amounts that we believe are reasonably adequate to insulate us from potential claims, the scope and limits of such insurance may not be sufficient to cover the types or extent of liability risks for which we do not maintain or procure insurance coverage or for which the insurance coverage may not respond. If we incur any product liability loss that is not covered by our general liability or product liability insurance policies, or any net insurance recovery is less than our actual loss, our business, financial condition and results of operations could be materially and adversely affected. In addition, our inability to obtain or maintain sufficient insurance coverage at an acceptable cost or to otherwise protect against potential product liability claims could prevent or inhibit the commercial product of and sale of our products, which would adversely affect our business.

#### Failure to obtain regulatory approvals or to comply with regulations in foreign jurisdictions would prevent us from marketing our products internationally.

We market our products outside of the U.S. To market our products in many non-U.S. jurisdictions, we must obtain separate regulatory approvals and comply with numerous and varying regulatory requirements. In some countries, we do not have to obtain prior regulatory approval but do have to comply with other regulatory restrictions on the manufacture, importation, distribution, marketing and sale of our products. We may be unable to file for regulatory approvals and may not receive necessary approvals to commercialize our products in any market. The approval procedure varies among countries and can involve additional testing and data review. The time required to obtain approval in non-U.S. jurisdictions may differ from that required to obtain FDA approval. The foreign regulatory approval process may include all of the risks associated with obtaining FDA approval. In addition, many countries from time to time evaluate the regulatory status of various products and ingredients. We may not obtain foreign regulatory approvals on a timely basis, if at all, or may choose not to implement a country's labeling requirements if to do so would have a negative impact on our international or domestic operations. If any of our products receives FDA approval, such approvals do not ensure approval by regulatory agencies in other countries, and approval by one foreign regulatory authority does not ensure approval by regulatory agencies in other foreign countries or by the FDA. The failure to obtain any required approvals could materially harm our business.

In the United Kingdom, certain of our products may be deemed medicinal products and therefore subject to regulation by the Medicines and Healthcare products Regulatory Agency ("MHRA") under the medicines regime. We have not obtained a marketing authorization for such products in the United Kingdom, however the UK's Human Medicines Regulations 2012 allow for supply of medicinal products which have not been authorized for marketing to patients with special needs at the request of the healthcare professional responsible for the treatment of individual patients. Our tretinoin-based products are currently supplied in the United Kingdom under the category of an unlicensed medicine or "special." Unlicensed medicines should not, however, be supplied where an equivalent licensed medicinal product can meet special needs of the patient. The responsibility for deciding whether an individual patient has "special needs," which a licensed product cannot meet, is a matter for the healthcare professional. Examples of "special needs" include an intolerance or allergy to a particular ingredient, or an inability to ingest solid oral dosage forms. The MHRA has a wide range of enforcement powers and failure to comply with regulatory restrictions or obtain regulatory approvals if required could harm our business. If the MHRA were to decide that our products do not meet the "specials" requirements, we may need to cease supply of these products and obtain a marketing authorization in the United Kingdom.



In addition, if foreign regulatory authorities were to ban or restrict the use of certain ingredients in cosmetic products, and we are unable to comply with the applicable requirements and regulations for those products, we may be unable to continue to market those products and may be subject to enforcement action. For instance, in certain countries we offer our Nu-Derm Fx and Obagi-C Fx solutions, which contain the skin brightening agent arbutin. In the E.U., the safety of alphaand beta-arbutin is currently being assessed by the SCCS. See "*—Laws, regulations, enforcement trends or changes in existing regulations governing the introduction, marketing and sale of our OTC drug, device and cosmetic products to consumers could harm our business.*" If the European Commission were to decide to restrict or ban the use of alpha- and/or beta-arbutin in certain cosmetic products, we may be unable to continue marketing Nu-Derm Fx and Obagi-C Fx solutions as cosmetics in the EU.

#### If we fail to comply with governmental regulations, we could face substantial penalties and our business, financial condition and results of operations could be adversely affected.

The healthcare industry in and outside the U.S. is heavily regulated and closely scrutinized by federal, state, local and foreign authorities. Although our offerings are not currently covered by any commercial third-party payor or government healthcare program, our business activities may nonetheless be subject to regulation and enforcement by the U.S. Department of Justice, the Department of Health and Human Services and other federal, state and foreign governmental authorities. Federal, state and foreign laws and regulations that may affect our ability to conduct business include, without limitation:

- the federal Anti-Kickback Statute, which prohibits, among other things, persons or entities from knowingly and willfully soliciting, offering, receiving or
  paying any remuneration, directly or indirectly, overtly or covertly, in cash or in kind, to induce or reward either the referral of an individual for, or the
  purchase, lease, order, or arranging for or recommending the purchase, lease or order of, any item or service, for which payment may be made, in whole or
  in part, under federal healthcare programs such as Medicare and Medicaid. A person or entity does not need to have actual knowledge of the statute or
  specific intent to violate it in order to have committed a violation;
- the federal civil false claims laws, including, without limitation, the federal False Claims Act, which can be enforced through "qui tam," or whistleblower actions, by private citizens, on behalf of the federal government, and civil monetary penalties laws, which prohibit, among other things, individuals or entities from knowingly presenting, or causing to be presented, false or fraudulent claims for payment of government funds, or knowingly making or using or causing to be made or used, a false record or statement material to an obligation to pay money to the government or knowingly and improperly avoiding, decreasing or concealing an obligation to pay money to the federal government. In addition, the government may assert that a claim including items and services resulting from a violation of the federal Anti-Kickback Statute constitutes a false or fraudulent claim for purposes of the civil False Claims Act;
- the Civil Monetary Penalties Law, which prohibits, among other things, an individual or entity from offering remuneration to a federal healthcare program beneficiary that the individual or entity knows or should know is likely to influence the beneficiary to order or receive healthcare items or services from a particular provider any item or service for which payment may be made by the federal healthcare program;
- the criminal healthcare fraud provisions of HIPAA and related rules that prohibit knowingly and willfully executing a scheme or artifice to defraud any
  healthcare benefit program or falsifying, concealing or covering up a material fact or making any material false, fictitious or fraudulent statement in
  connection with the delivery of or payment for healthcare benefits, items or services. Similar to the federal Anti-Kickback Statute, a person or entity does
  not need to have actual knowledge of the statute or specific intent to violate it to have committed a violation;
- the federal Physician Payment Sunshine Act, which requires certain manufacturers of drugs, devices, biologicals, and medical supplies for which payment is
  available under Medicare, Medicaid or the Children's Health Insurance Program to report annually to the Centers for Medicare & Medicaid Services under
  the Open Payments Program, information related to payments or other transfers of value made to teaching hospitals, physicians (as defined by statute) and
  certain non-physician practitioners including physician assistants and nurse practitioners, as well as ownership and investment interests held by physicians
  and their immediate family members;
- federal consumer protection and unfair competition laws, which broadly regulate platform activities and activities that potentially harm consumers; and
- state and foreign law equivalents of each of the above federal laws, such as anti-kickback, self-referral and false claims laws which may apply to items or services reimbursed by any third-party payor, including commercial insurers, and self-pay patients.

Because of the breadth of these laws and the narrowness of the statutory exceptions and safe harbors available, it is possible that some of our business activities could be subject to challenge under one or more of such laws. Achieving and sustaining compliance with these laws may prove costly. The risk of our being found in violation of these laws and regulations is increased by the fact that many of them have not been fully interpreted by regulatory authorities or the courts, and their provisions are sometimes complex and open to a variety of interpretations. Failure to comply with these laws and other laws can result in significant penalties, including, without limitation, administrative, civil and criminal penalties, damages, fines, disgorgement, the curtailment or restructuring of operations, integrity oversight and reporting obligations and exclusion from participation in federal, state and foreign healthcare programs and imprisonment. Our failure to accurately anticipate the application of these laws and regulations to our business or any other failure to comply with regulatory requirements could create liability for us and negatively affect our business. In addition, any action against us for violation of these laws or regulations, even if we successfully defend against it, could cause us to incur significant legal expenses, divert our management's attention from the operation of our business and result in adverse publicity, or otherwise result in a material adverse impact on our business, results of operations, financial condition, cash flows and/or reputation.

## We are subject to the U.S. Foreign Corrupt Practices Act and other anti-corruption laws and anti-money laundering laws. Failure to comply with these laws could subject us to penalties and other adverse consequences.

We are subject to anti-corruption laws, including the U.S. Foreign Corrupt Practices Act (the "FCPA"), the U.S. domestic bribery statute contained in 18 U.S.C. § 201, the U.S. Travel Act and other anti-corruption and anti-money laundering laws that apply in countries where we conduct activities. The FCPA and these anti-corruption laws generally prohibit us and our employees, agents, representatives, business partners, and third-party intermediaries from authorizing, promising, offering, or providing, directly or indirectly, improper or prohibited payments, or anything else of value, to recipients in the public or private sector in order to obtain or retain business or gain some other business advantage. These laws have been enforced aggressively in recent years and are interpreted broadly. We are also required to comply with all applicable economic and financial sanctions, trade embargoes and export/import control laws.

We sell our products in several countries outside of the U.S. As we increase our international sales, we may engage with business partners and third-party intermediaries to sell our products and conduct our business abroad. In addition, we or our third-party intermediaries may have direct or indirect interactions with officials and employees of government agencies or state-owned or -affiliated entities. We can be held liable for the corrupt or other illegal activities of these third-party intermediaries, our employees, representatives, contractors, partners and agents, even if we do not explicitly authorize such activities. While we have mechanisms to identify high-risk individuals and entities before contracting with them, we will be operating in a number of jurisdictions that pose a high risk of potential FCPA violations. We cannot assure you that all of our employees, agents, representatives, business partners or third-party intermediaries will not take actions that violate applicable law, for which we may be ultimately held responsible. As we increase our international sales and business, our risks under these laws may increase.

Some of these anti-corruption laws also require that we keep accurate books and records and maintain internal controls and compliance procedures reasonably designed to prevent any corrupt conduct. While we have policies and procedures to address compliance with those laws, we cannot assure you that none of our employees, agents, representatives, business partners or third-party intermediaries will take actions that violate our policies and applicable law, for which we may be ultimately held responsible. In addition, we cannot predict the nature, scope or effect of future regulatory requirements to which our international operations might be subject or the manner in which existing laws might be administered or interpreted.

Any violations of these anti-corruption laws, or even allegations of such violations, can lead to an investigation and/or enforcement action, which could disrupt our operations, involve significant management distraction, and lead to significant costs and expenses, including legal fees. If we, or our employees or agents acting on our behalf, are found to have engaged in practices that violate these laws and regulations, we could suffer severe fines and penalties, profit disgorgement, injunctions on future conduct, securities litigation, bans on transacting government business, delisting from securities exchanges and other consequences that may have a material adverse effect on our business, financial condition and results of operations. In addition, our brand and reputation, our sales activities and/or our stock price could be adversely affected if we become the subject of any negative publicity related to actual or potential violations of anti-corruption, anti-bribery or trade control laws and regulations.

#### Failure to comply with governmental laws and regulations could harm our business.

Our business is subject to regulation by various federal, state, local and foreign governments. In certain jurisdictions, these regulatory requirements may be more stringent than those in the U.S. Noncompliance with applicable regulations or requirements could subject us to investigations, sanctions, enforcement actions, disgorgement of profits, fines, damages, civil and criminal penalties, injunctions or other collateral consequences. If any governmental sanctions are imposed, or if we do not prevail in any possible civil or criminal litigation, our business, operating results, and financial condition could be materially adversely affected. In addition, responding to any action will likely result in a significant diversion of management's attention and resources and an increase in professional fees. Enforcement actions and sanctions could harm our business, reputation, operating results and financial condition.

Further, we use a number of third parties to perform services or act on our behalf. It may be the case that one or more of those third parties may violate applicable federal, state, local, and international laws, including, but not limited to, those related to corruption, bribery, economic and financial sanctions and trade embargoes and export/import controls. Despite the significant challenges in asserting and maintaining control and compliance by these third parties, we may be held fully liable for third parties' actions as fully as if they were a direct employee of ours. Such liabilities may create harm to our reputation, inhibit our plans for expansion, or lead to extensive liability either to private parties or government regulators, which could adversely impact our business, results of operations, and financial condition.

### Risks Related to Obagi's Technology and Cyber Security

# We are dependent on information technology systems and infrastructure; failure to protect sensitive information of our consumers and information technology systems against security breaches could damage our reputation and brand and substantially harm our business.

We rely to a large extent on our information technology systems and infrastructure, which may be the subject of breakdowns, malicious intrusion and attacks. We collect, maintain, transmit and store data about our consumers, suppliers and others, including personal data, financial information, including consumer payment information, as well as other confidential and proprietary information important to our business. We also employ third-party service providers that collect, store, process and transmit personal data, and confidential, proprietary and financial information on our behalf, and as a result a number of third-party vendors may or could have access to our confidential information. If our third-party service providers fail to protect their information technology systems and our confidential and proprietary information, we may be vulnerable to disruptions in service and unauthorized access to our confidential or proprietary information and we could incur liability and reputational damage. We have in place certain technical and organizational measures to maintain the security and safety of critical proprietary, personal, employee, customer and financial data that we continue to maintain and upgrade to industry standards. However, advances in technology, the increasing ingenuity of criminals, new exposures via cryptography, acts or omissions by our employees, contractors or service providers or other events or developments could result in a compromise or breach in the security of confidential or personal data. Further, attacks upon information technology systems are increasing in their frequency, levels of persistence, sophistication and intensity, and are being conducted by sophisticated and organized groups and individuals with a wide range of motives and expertise. As a result of the COVID-19 pandemic, we may also face increased cybersecurity risks due to our reliance on Internet technology and the number of our employees who are working remotely, which may create additional opportunities for cybercriminals to exploit vulnerabilities. Furthermore, because the techniques used to obtain unauthorized access to, or to sabotage, systems change frequently and often are not recognized until launched against a target, we may be unable to anticipate these techniques or implement adequate preventative measures. We may also experience security breaches that may remain undetected for an extended period.

We and our service providers may not be able to prevent third parties, including criminals, competitors or others, from breaking into or altering our systems, disrupting business operations or communications infrastructure through denial-of-service attacks, attempting to gain access to our systems, information or monetary funds through phishing or social engineering campaigns, installing viruses or malicious software on our e-commerce websites or mobile applications or devices used by our employees or contractors, or carrying out other activity intended to disrupt our systems or gain access to confidential or sensitive information in our or our service providers' systems. Actual or anticipated attacks may cause us to incur increasing costs, including costs to deploy additional personnel and protection technologies, train employees and engage third-party experts and consultants. If a material security breach were to occur, our reputation and brands could be damaged, and we could be required to expend significant capital and other resources to alleviate problems caused by such breaches, including exposure of litigation or regulatory action and a risk of loss and possible liability.

### Payment methods used on our e-commerce websites subject us to third-party payment processing-related risks.

We accept payments from our consumers using a variety of methods, including online payments with credit cards and debit cards issued by major banks, payments made with gift cards processed by third-party providers and payment through third-party online payment platforms such as Afterpay. We also rely on third parties to provide payment processing services. For certain payment methods, including credit and debit cards, we pay interchange and other fees, which may increase over time and raise our operating costs and lower our profit margins. We may also be subject to fraud and other illegal activities in connection with the various payment methods we offer, including online payment options and gift cards. Transactions on our e-commerce websites and mobile applications are card-not-present transactions, so they present a greater risk of fraud. Criminals are using increasingly sophisticated methods to engage in illegal activities such as unauthorized use of credit or debit cards and bank account information. Requirements relating to consumer authentication and fraud detection with respect to online sales are complex. We may ultimately be held liable for the unauthorized use of a cardholder's card number in an illegal activity and be required by card issuers to pay charge-back fees. Charge-backs result not only in our loss of fees earned with respect to the payment, but also leave us liable for the underlying money transfer amount. If our charge-backs rate becomes excessive, card associations also may require us to pay fines or refuse to process our transactions. In addition, we may be subject to additional fraud risk if third-party service providers or our employees fraudulently use consumer information for their own gain or facilitate the fraudulent use of such information. Overall, we may have little recourse if we process a criminally fraudulent transaction.

# Our business is subject to complex and evolving U.S. and foreign laws and regulations regarding privacy and data protection. Many of these laws and regulations are subject to change and uncertain interpretation, and any failure or perceived failure to comply could result in claims, changes to our business practices, monetary penalties or increased costs of operations, or otherwise could harm our business.

We are subject to a variety of laws and regulations in the U.S. and abroad regarding privacy and data protection, some of which can be enforced by private parties or government entities and some of which provide for significant penalties for noncompliance. Such laws and regulations govern the collection, use, disclosure, retention, and security of personal information, such as information that we may collect in connection with clinical trials. Implementation standards, interpretations and enforcement practices are likely to remain uncertain for the foreseeable future, and we cannot yet determine the impact future laws, regulations, standards, or perception of their requirements may have on our business. This evolution may create uncertainty in our business, affect our ability to operate in certain jurisdictions or to collect, store, transfer, use and share personal information, necessitate the acceptance of more onerous obligations in our contracts, result in liability or impose additional costs on us. The cost of compliance with these laws, regulations and standards is high and is likely to increase in the future. Any failure or perceived failure by us to comply with federal, state or foreign laws or regulation, our internal policies and procedures or our contracts governing our processing of personal information could result in negative publicity, claims by third parties, government investigations and enforcement actions, including injunctions, fines and/or criminal penalties if we knowingly obtain or disclose individually identifiable health information from a covered entity in a manner that is not authorized or permitted by HIPAA or applicable state laws, any of which could have a material adverse effect on our operations, financial performance and business.

In the U.S., numerous federal and state laws and regulations, including federal and state health information privacy laws, state data breach notification laws, and federal and state consumer protection laws (e.g., Section 5 of the Federal Trade Commission Act), that govern the collection, use, disclosure and protection of health-related and other personal information could apply to our operations or the operations of our collaborators and third-party providers. For example, the California Consumer Privacy Act (the "CCPA"), which went into effect on January 1, 2020, creates individual privacy rights for California consumers, including the right to opt out of certain disclosures of personal information, increases the privacy and security obligations of entities handling certain personal information, and also establishes significant penalties for noncompliance. The CCPA also provides for a private right of action for data breaches, which is expected to increase data breach litigation. The CCPA may increase our compliance costs and potential liability. Additionally, in November 2020, California voters passed the California Privacy Rights Act (the "CPRA"). The CPRA, which is expected to take effect on January 1, 2023, significantly expands the CCPA, including by introducing additional obligations such as data minimization and storage limitations, granting additional rights to consumers such as correction of personal information and additional opt-out rights and creating a new entity, the California Privacy Protection Agency, to implement and enforce the law. The CPRA may require us to modify our data collection or processing practices and policies, cause us to incur substantial costs and expenses to comply, and increase our potential exposure to regulatory enforcement and/or litigation.

Other U.S. states have also enacted or are considering enacting stricter data privacy laws. For example, on March 2, 2021, Virginia enacted the Virginia Consumer Data Protection Act, a comprehensive privacy statute that is similar to the CCPA and CPRA.

Further, the FTC and many state Attorneys General continue to enforce federal and state consumer protection laws against companies for online collection, use, dissemination and security practices that appear to be unfair or deceptive. For example, according to the FTC, violating consumers' privacy rights or failing to take appropriate steps to keep consumers' personal information secure can constitute unfair acts or practices in or affecting commerce in violation of Section 5(a) of the Federal Trade Commission Act. The FTC expects a company's data security measures to be reasonable and appropriate in light of the sensitivity and volume of consumer information it holds, the size and complexity of its business, and the cost of available tools to improve security and reduce vulnerabilities.

We are also or may become subject to rapidly evolving data protection laws, rules and regulations in foreign jurisdictions. For example, the EU's General Data Protection Regulation 2016/679 (the "GDPR") governs certain collection and other processing activities involving personal data about data subjects in the European Economic Area ("EEA"). Among other things, the GDPR imposes requirements regarding the security of personal data and the rights of data subjects to access and delete personal data, requires having lawful bases on which personal data can be processed, includes requirements relating to the consent of individuals to whom the personal data relates, requires detailed notices for clinical trial participants and investigators and regulates transfers of personal data from the EEA to third countries that have not been found to provide adequate protection to such personal data, including the U.S. In addition, the GDPR imposes substantial administrative fines for breaches and violations ranging from  $\in 10.0$  million to  $\epsilon 20.0$  million or 2% to 4% of our annual global revenue, whichever is higher. The GDPR also confers a private right of action on data subjects to lodge complaints with supervisory authorities, seek judicial remedies (including data subject-led class actions and injunctions) and obtain compensation for damages resulting from violations of the GDPR. Further, following the UK's withdrawal from the E.U. on January 31, 2021 ("Brexit"), organizations have been subject to the UK General Data Protection Regulation ("UK GDPR"), which, together with the amended UK Data Protection Act 2018, transposed the GDPR in UK national law. The UK GDPR imposes separate and additional fines to the GDPR, ranging from £8.7 million to £17.5 million or 2% to 4% of total worldwide annual revenue, whichever is higher.

We are also subject to E.U. and UK rules with respect to cross-border transfers of personal data out of the EEA and the UK to third countries. Recent legal developments in the E.U. and the UK have created complexity and uncertainty regarding transfers of personal data. In July 2020, the Court of Justice of the European Union ("CJEU") in Schrems II invalidated the E.U.-U.S. Privacy Shield Framework, a mechanism for the transfer of personal data from the EEA to the U.S., and made clear that reliance on standard contractual clauses may not be sufficient in all circumstances, in which organizations may be required to take supplementary measures. On June 4, 2021, the European Commission published a new set of modular standard contractual clauses which are designed to take into account the CJEU's judgement in Schrems II and must be used for all new contracts entered into, and new processing operations undertaken, as of September 2021. The new standard contractual clauses only apply to the transfer of personal data outside of the EEA and not the UK. Although the European Commission adopted an adequacy decision with respect to the UK in June 2021, allowing the flow of personal data from the EEA to the UK to continue, this decision will be regularly reviewed and may be revoked if the UK diverges from its current adequate data protection laws following Brexit. Furthermore, the UK Information Commissioner's Office has consulted on, and is developing, its own international data transfer requirements, including its own specific international data transfer agreement and a UK addendum to the standard contractual clauses. We are accordingly monitoring these developments, but we may, in addition to other impacts, experience additional costs associated with increased compliance burdens and be required to engage in new contract negotiations with third parties that aid in processing personal data on our behalf. As supervisory authorities issue further guidance on personal data export mechanisms, including circumstances where the standard contractual clauses cannot be used, and/or start taking enforcement action, we could suffer additional costs, complaints and/or regulatory investigations or fines, and/or if we are otherwise unable to transfer personal data between and among countries and regions in which we operate, it could affect the manner in which we operate our business and could harm our business, financial condition and results of operations. The relationship between the UK and the E.U. in relation to certain aspects of data protection laws remains unclear and it is unclear how UK data protection laws and regulations will develop in the medium to longer term.

Regulators in the EEA and the UK are increasingly focusing on compliance with requirements in the online behavioral advertising ecosystem. National laws in the EEA that implement the ePrivacy Directive are likely to be replaced by the ePrivacy Regulation, which will significantly increase fines for noncompliance, although it will not have effect in the UK as a result of Brexit. This again introduces the possibility that we will be subject to separate and additional legal regimes with respect to eprivacy, which may result in further costs and may necessitate changes to our business practices. The GDPR and UK GDPR requires opt-in, informed consent for the placement of cookies on a customer's device, and imposes conditions on obtaining valid consent (e.g., a prohibition on prechecked consents). Increased regulation of cookies may lead to broader restrictions and impairments on our online activities and may negatively impact our effects to understand our customers, and there has been a notable rise in enforcement activity from supervisory authorities across the EEA in relation to cookies-related violations.

Compliance with existing, not yet effective, and proposed privacy and data protection laws and regulations can be costly and can delay or impede our ability to market and sell our products, affect our ability to conduct business through websites and mobile applications we and our partners may operate, require us to modify or amend our information practices and policies, change and limit the way we use consumer information in operating our business, increase our operating costs, or require significant management time and attention. Failure to comply could result in negative publicity or subject us to inquiries or investigations, claims or other remedies, including significant fines and penalties, or demands that we modify or cease existing business practices. We may also face civil claims, including representative actions and other class action type litigation (where individuals have suffered harm), potentially amounting to significant compensation or damages liabilities, as well as associated costs, and diversion of internal resources. Any of the foregoing could have a material adverse effect on our business, financial condition and results of operations.

#### **Risks Related to Obagi's Intellectual Property**

#### If we are unable to protect our proprietary rights, we may not be able to compete effectively.

Our success depends significantly on our ability to protect our proprietary rights to the formulas and technologies used for our products. We rely primarily on maintaining the confidentiality of our trade secrets and the protection of trade secret laws, as well as a combination of patent, copyright, trademark and trade dress (including common law trademark and trade dress) laws, and nondisclosure, confidentiality and other contractual restrictions, to protect our proprietary formulas and technologies. However, these legal means afford only limited protection and may not adequately protect our rights or permit us to gain or keep any competitive advantage. For example, our trade secrets may be misappropriated by current or former employees, contractors or parties with whom we partner, or may be inadvertently disclosed or obtained by breach of a confidentiality agreement or other confidentiality agreements and intellectual property assignment agreements may not be enforceable or may not provide meaningful protection for our trade secrets or other proprietary information in the event of unauthorized use or disclosure or other breaches of the agreements. Further, the parties with whom we enter into confidentiality and intellectual property assignment agreements could dispute the ownership of intellectual property developed under these agreements. In addition, the laws of some foreign countries may not protect our intellectual property rights to the same extent as the laws of the U.S.

# If we are involved in intellectual property claims and litigation, the proceedings may divert our resources and subject us to significant liability for damages, substantial litigation expense and the loss of our proprietary rights.

In order to protect or enforce our intellectual property rights, we may initiate litigation. In addition, others may initiate litigation related to intellectual property against us. Companies against whom we might initiate litigation or who might initiate litigation against us may be better able to sustain the costs of litigation because they have substantially greater resources. We may become subject to interference proceedings conducted in patent and trademark offices to determine the priority of inventions or uses. There are numerous issued and pending patents in the skincare product field. The validity and breadth of such patents may involve complex legal and factual questions for which important legal principles may remain unresolved. If third parties file oppositions to our patent applications. We also have worked with consultants in developing our intellectual property portfolio. To the extent any of these consultants are engaged in litigation involving intellectual property related to us, we may also become a party to such actions or otherwise be adversely affected by virtue of our relationships with the consultants.

Litigation may be necessary for us to assert or defend against infringement claims, enforce our issued and licensed patents, protect our trade secrets or know-how or determine the enforceability, scope and validity of the proprietary rights of others. Our involvement in intellectual property claims and litigation could:

- divert existing management, scientific and financial resources;
- subject us to significant liabilities;
- result in a ruling that allows our competitors to market competitive products without obtaining a license from us;
- require us to enter into royalty or licensing agreements, which may not be available on terms acceptable to us, if at all; or
- force us to discontinue selling or modify our products, or to develop new products.

If any of these events occurs, our business could be materially and adversely affected.

# We and our manufacturers and suppliers license certain product and device technologies from third parties. If these licenses are breached, terminated or disputed, our ability to commercialize products dependent on these technologies and patents may be compromised.

We have licensed certain products and proprietary technology for various products, including our SUZANOBAGIMD® products, Nu-CiI<sup>TM</sup> Eyelash Enhancing Serum and Skintrinsiq device. If one or more of our licenses that we have with the parties who own these formulas or technologies terminate, or if we violate the terms of our licenses or otherwise lose our rights to these products or technology, we may be unable to continue developing and selling our products that are covered by these licenses. Our licensors or others may dispute the scope of our rights under any of these licenses. The licensors under these licenses may breach the terms of their respective agreements or fail to prevent infringement of the licensed formulas or technology by third parties. Loss of any of these licenses for any reason could materially and adversely affect our financial condition and operating results.

Further, we purchase products from manufacturers and suppliers who have licensed patent rights to use and sell these products from third-party licensors, and if any dispute arises as to these licensed rights, the third-party licensors may bring legal actions against us, our respective licensees, suppliers, customers or collaborators, and claim damages and seek to enjoin the manufacturing and marketing of such products.

In addition, if we determine that our products do not incorporate the patented technology that we have licensed from third parties, or that one or more of the patents that we have licensed are not valid, we may dispute our obligation to pay royalties to our licensors. Any dispute with a licensor could be complex, expensive and time-consuming and an outcome adverse to us could materially and adversely affect our business and impair our ability to commercialize our patent-licensed products.

### Risks Related to Obagi's Capital Requirements and Finances

#### If we fail to generate sufficient cash flow from our operations, we will be unable to continue to develop and commercialize new products.

Waldencast expects capital and operating expenditures to increase over the next several years as we expand Obagi's infrastructure, distribution channels and our commercialization, clinical trial, research and development and manufacturing activities. Waldencast believes that net cash provided by operating activities and existing cash and cash equivalents, including proceeds received from the Credit Agreement, dated as of June 24, 2022, by and among Waldencast Finco Limited, a wholly-owned subsidiary of Waldencast, Waldencast Partner LP, as the parent guarantor, the lenders party thereto and JPMorgan Chase Bank, N.A., as administrative agent (the "2022 Credit Agreement"), will be sufficient to fund our operations for the foreseeable future. However, our present and future funding requirements will depend on many factors, including, among other things:

- the level of research and development investment required to maintain and improve our competitive position;
- the success of our product sales and related collections;
- our need or decision to acquire or license complementary businesses, products or technologies;
- costs relating to the expansion of our distribution channels;
- costs relating to the expansion of the sales force, management and operational support;
- competing technological and market developments; and
- costs relating to changes in regulatory policies or laws that affect our operations.

If our net cash provided by operating activities and existing cash and cash equivalents are not sufficient to fund our operations in the future, Waldencast may need to draw down on the revolving loan facility under the 2022 Credit Agreement or raise additional funds, and Waldencast cannot be certain that such funds will be available on acceptable terms when needed, if at all. If Waldencast is required to draw down on the revolving loan facility under the 2022 Credit Agreement, Obagi's ability to in-license new technologies, develop future products or expand the pipeline of products could all be negatively impacted, which would have an adverse effect on Obagi's ability to grow its business and remain competitive in the marketplace.

### Our quarterly operating results are variable, and future operating results may be difficult to predict.

Our quarterly results of operations have varied in the past and are likely to vary significantly in the future due to a number of factors, many of which are outside of our control, including:

- demand for and market acceptance of our products;
- the development of new competitive products by others;
- changes in regulatory classifications of our products;
- changes in physician or patient acceptance of the use of physician-dispensed products;
- changes in treatment practices of physicians who currently prescribe our products;
- reduced demand for our products during the summer months due to variability of patient compliance resulting from travel and other disruptive activities, particularly during July and August;

- delays between our expenditures to acquire new product lines or expand into new distribution channels and the generation of revenues from those new
  products or distribution channels;
- capital investments and expenditures to support strategic initiatives;
- the timing, release and competitiveness of our products;
- increases in the cost of raw materials used to manufacture our products;
- the mix of products that we sell during any time period;
- the amount and timing of operating expenses;
- increased price competition;
- our ability to achieve and sustain a level of liquidity sufficient to grow and support our business and operations;
- legal costs and settlement expenses associated with litigation and related reimbursements from insurance carriers, if any;
- changes in the regulatory environment;
- · legal costs and potential penalties related to regulatory matters; and
- adverse changes in the level of economic activity in the U.S. and other major regions in which we do business, including any economic downturn caused by the COVID-19 pandemic and other factors outside our control.

Due to the factors summarized above, we do not believe that period-to-period comparisons of our results of operations are necessarily meaningful and should not necessarily be relied upon to predict future results of operations. In addition, due to the reduced demand for our products during the summer months as discussed above, our results of operations for the third quarter have historically been lower than our results of operations for the second quarter. While we enjoyed greater revenues in the third quarter of 2021 as compared to the preceding second quarter due to product launches in July and August of 2021, we generally anticipate to see some seasonality in our product sales. It is also possible that in future periods, our results of operations will not meet the expectations of investors or analysts, or any published reports or analyses regarding our company. In that event, the price of our common stock could decline, perhaps substantially.

#### Impairment of our significant intangible assets may reduce our profitability.

The costs of our goodwill, acquired product rights, distribution rights, and trademarks are recorded as intangible assets and all, except for goodwill, are amortized over the period that we expect to benefit from the applicable assets. As of December 31, 2021 and June 30, 2022, acquired net intangible assets and goodwill comprised approximately 53.1% and 48.2% of our total assets, respectively. We evaluate periodically the recoverability and the amortization period of our intangible assets. Some factors we consider important in assessing whether or not impairment exists include performance relative to expected historical or projected future operating results, significant changes in the manner of our use of the assets or the strategy for our overall business, and significant negative industry or economic trends. These factors, assumptions, and changes in them could result in an impairment of our long-lived assets. Any impairment of our intangible assets may reduce our profitability and have a material adverse effect on our results of operations and financial condition.

### We received a Paycheck Protection Program loan, and our application for such loan could in the future be determined to have been impermissible or could result in damage to our reputation.

In May 2020, we applied for and received an unsecured \$6.8 million loan under the Paycheck Protection Program (the "PPP Loan"). In June 2021, the PPP Loan was fully forgiven. The Paycheck Protection Program was established under the CARES Act, and is administered by the U.S. Small Business Administration (the "SBA").

Our receipt of the PPP Loan or the forgiveness of the PPP Loan could result in adverse publicity. In addition, if we are later determined to have been ineligible to receive the PPP Loan or loan forgiveness, we may be subject to significant penalties, including significant civil, criminal and administrative penalties, we could be required to repay the PPP Loan in its entirety, and our reputation could suffer. A review or audit by the SBA or other government entity or claims under the U.S. False Claims Act could consume significant financial and management resources.

### General Risk Factors Related to Obagi

#### If we lose key personnel or are unable to attract and retain other qualified personnel, we may be unable to execute our business plan and our business would be materially adversely affected.

As of June 30, 2022, we had 185 employees. Our success depends on our continued ability to attract, retain and motivate highly qualified management, business development, sales and marketing, product development and other personnel. We may have difficulty recruiting and retaining such qualified personnel due to current market conditions and the existence of many similar competitive job openings. There is intense competition in our industry particularly for senior sales and marketing and research and product development positions. The failure to attract and retain qualified personnel could have a significant negative impact on our future product sales and business results. Our success depends on the efforts and abilities of our President and Chief Executive Officer, Executive Vice President of Global Operations, Executive Vice President of Global Sales, and Executive Vice President of Research & Development, as well as other members of our senior management team and our scientific and technical personnel. We may not be able to retain the services of these individuals. In addition, we do not have "key person" insurance policies on any of our executive officers that would compensate us for the loss of their services. If we lose the services of one or more of these individuals, finding a replacement could be difficult, may take an extended period of time and could significantly impede the achievement of our business objectives. This may have a material adverse effect on our results of operations and financial condition.

# To grow, we will need to increase the size of the Obagi business, and we may encounter difficulties managing our growth, which could adversely affect our results of operations.

If we are able to successfully develop additional products and extend the use of our current products and/or expand our existing distribution channels, we may experience growth in the number of our employees and the scope of our operations. To the extent that we acquire and launch additional products, the resulting growth and expansion of our sales force will place a significant demand on our financial, managerial and operational resources. Since many of the new products or systems we are working on may involve new technologies or entering new markets, we may not be able to accurately forecast the number of employees required and the timing of their hire or the associated costs. The extent of any expansion we may experience will be driven largely by the success of our new products and systems and alternative distribution channels. As a result, management's ability to project the size of any such expansion and its cost to the company is limited by the following uncertainties: (a) we will not have previously sold any of the new products and technologies and the ultimate success of these new products and technologies is unknown; (b) we will be entering new markets and/or distribution channels; and (c) the costs associated with any expansion will be partially driven by factors that may not be fully in our control (e.g., timing of hire, market salary rates). Due to the uncertainty surrounding the timing of our strategic initiatives, new product lines or the stabilization of the global markets, our costs to hire significant numbers of new employees could be higher than anticipated. Our success will also depend on the ability of our executive officers and senior management team to continue to implement and improve our operational, information management and financial control systems, and to expand, train and manage our employee base. Our inability to manage growth effectively could cause our operating costs to grow even faster than we currently anticipate and adversely affect our results of operations.

#### **Risks Related to Our Milk Business**

Unless the context otherwise requires, all references in this subsection to "we," "us" or "our" refer to Milk and its subsidiaries, which following the consumption of the Business Combination, are indirectly owned by us.

### **Risks Related to Milk's Business and Industry**

#### The cosmetics industry is highly competitive, and if we are unable to compete effectively, our results will suffer.

We face vigorous competition from companies throughout the world, including large multinational consumer products companies that have many cosmetics brands under ownership and standalone beauty and cosmetics brands, including those that may target the latest trends or specific distribution channels. Competition in the cosmetics industry is based on the introduction of new products, pricing of products, quality of products, quality of packaging, brand awareness, perceived value and quality, innovation, distribution and in-store presence and visibility, promotional activities, advertising, editorials, e-commerce and mobile commerce initiatives and other activities. We must compete with a high volume of new product introductions and existing products by diverse companies across several different distribution channels.

Many multinational consumer companies have greater financial, technical or marketing resources, longer operating histories, greater brand recognition or larger customer bases than we do and may be able to respond more effectively to changing business and economic conditions than we can. Our competitors may attempt to gain market share by offering products at prices at or below the prices at which our products are typically offered, including through the use of large percentage discounts. Competitive pricing may require us to reduce our prices, which would decrease our profitability or result in lost sales. Our competitors, many of whom have greater resources than we do, may be better able to withstand these price reductions and lost sales. Our competitors may also leverage their scale for advantageous in-store support at retailers or for advantages in procuring raw materials or using up capacity at third-party manufacturers or warehouses that we cannot replicate given our size.

It is difficult for us to predict the timing and scale of our competitors' activities in these areas or whether new competitors will emerge in the cosmetics industry. In recent years, numerous online, "indie" and influencer-backed cosmetics companies have emerged and garnered significant followings. In addition, further technological breakthroughs, including new and enhanced technologies that increase competition in the online retail market, new product offerings by competitors and the strength and success of our competitors' marketing programs may impede our growth and the implementation of our business strategy.

Our ability to compete also depends on the continued strength of our brand and products, the success of our marketing, innovation and execution strategies, the continued diversity of our product offerings, the successful management of new product introductions and innovations, strong operational execution, including in order fulfillment, and our success in entering new markets and expanding our business in existing geographies. If we are unable to continue to compete effectively, it could have a material adverse effect on our business, financial condition and results of operations.

#### Our new product introductions may not be as successful as we anticipate.

The cosmetics industry is driven in part by beauty trends, which may shift quickly. Our continued success depends on our ability to anticipate, gauge and react in a timely and cost-effective manner to changes in consumer preferences for cosmetics products, consumer attitudes toward the cosmetics industry and brand and where and how consumers shop for and use these products. We must continually work to develop, produce and market new products, maintain and enhance the recognition of our brand, maintain a favorable mix of products and develop our approach as to how and where we market and sell our products.

We have an established process for the development of our new products. Nonetheless, each new product launch involves risks, as well as the possibility of unexpected consequences. For example, the acceptance of new product launches and sales to our retailers may not be as high as we anticipate due to factors such as lack of acceptance of the products themselves or their price, or limited effectiveness of our marketing strategies. In addition, our ability to launch new products may be limited by delays or difficulties affecting the ability of our suppliers or manufacturers to timely manufacture, distribute and ship new products. We may also experience a decrease in sales of certain existing products as a result of newly launched products. Any of these occurrences could delay or impede our ability to achieve our sales objectives, which could have a material adverse effect on our business, financial condition and results of operations.



# Any damage to our reputation or brand or dilution of our brand uniqueness may materially and adversely affect our business, financial condition and results of operations.

We believe that developing and maintaining our unique brand position and a strong reputation is critical and that our financial success is directly dependent on consumer perception of our brand. Furthermore, the importance of brand recognition and perceived uniqueness may become even greater as competitors offer more products similar to our products.

We have relatively low brand awareness among consumers when compared to other cosmetics brands and maintaining and enhancing the recognition and reputation of our brand is critical to our business and future growth. Many factors, some of which are beyond our control, are important to maintaining our reputation and brand. These factors include our ability to comply with ethical, social, product, labor and environmental standards. Any actual or perceived failure in compliance with such standards could damage our reputation and brand.

The growth of our brand depends largely on our ability to provide a high-quality consumer experience, which in turn depends on our ability to bring innovative products to the market at competitive prices that respond to consumer demands and preferences. Additional factors affecting our consumer experience include a reliable and user-friendly website interface and mobile applications for our consumers to browse and purchase products on our e-commerce website. If we are unable to preserve our reputation, enhance our brand recognition or increase positive awareness of our products and Internet platforms, it may be difficult for us to maintain and grow our consumer base, and our business, financial condition and results of operations may be materially and adversely affected.

The success of our brand may also suffer if our marketing plans or product initiatives do not have the desired impact on our brand's image or our ability to attract consumers. Further, our brand value could diminish significantly due to a number of factors, including consumer perception that we have acted in an irresponsible manner, adverse publicity about our products, our failure to maintain the quality of our products, product contamination, the failure of our products to deliver consistently positive consumer experiences, or our products becoming unavailable to consumers.

### Our success depends, in part, on the quality, efficacy and safety of our products.

Any loss of confidence on the part of consumers in the ingredients used in our products, whether related to product contamination or product safety or quality failures, actual or perceived, or inclusion of prohibited ingredients, could tarnish the image of our brand and could cause consumers to choose other products. Allegations of contamination or other adverse effects on product safety or suitability for use by a particular consumer, even if untrue, may require us to expend significant time and resources responding to such allegations and could, from time to time, result in a recall of a product from any or all of the markets in which the affected product was distributed. Any such issues or recalls could negatively affect our profitability and brand image.

If our products are found to be, or perceived to be, defective or unsafe, or if they otherwise fail to meet consumers' expectations, our relationships with consumers could suffer, the appeal of our brand could be diminished, we may need to recall some of our products and/or become subject to regulatory action and we could lose sales or market share or become subject to boycotts or liability claims. In addition, third parties may sell counterfeit versions of some of our products. These counterfeit products may pose safety risks, may fail to meet consumers' expectations, and may have a negative impact on our business. Any of these outcomes could result in a material adverse effect on our business, financial condition and results of operations.

#### Demand for our products may not increase as rapidly as we anticipate due to a variety of factors, including a weakness in general economic conditions.

Consumer spending habits are affected by, among other things, prevailing economic conditions, levels of employment, salaries and wage rates, consumer confidence and consumer perception of economic conditions. A general slowdown in the U.S. economy and certain international economies, continuing inflationary pressure on the price of consumer goods, or an uncertain economic outlook would adversely affect consumer spending habits, which may, among other things, result in reduced consumer spending, including on cosmetics products, which would have a material adverse effect on our sales and operating results.

#### We may experience declines in average selling prices of our products which may decrease our net sales.

We may experience a reduction in the average selling price of our products for a myriad of reasons, including, but not limited to, voluntary introduction of price reductions or consumer rebate programs, competition, customer demand and shifts in geographic, channel or product mix to lower priced products. Additionally, in response to the COVID-19 pandemic, we may find we need to discount the price for our products to facilitate sales in uncertain times. Were any of the foregoing to occur, our net sales, operating income and net income may be reduced.

# Due to the impact of COVID-19, or other external factors beyond our control, we may experience difficulty sourcing, manufacturing or supplying our products, which would in turn decrease our momentum and net sales and profit potential.

The impact of COVID-19 on the global supply chain has caused a number of challenges that are in many cases beyond our control. To name a few: availability of raw materials and components, production and transport delays, loss of productivity in warehousing and shipping, reduction in our customers' ability to ship from their warehouses to stores, and reductions in stores' ability to properly offer advice and service and to supply our products and service our gondolas in the same way that was done prior to COVID-19. This impact instore is particularly challenging for prestige cosmetics where consumers are paying a premium price in order to be able to access advice and samples among other things that justify paying more instead of purchasing a product in a self-serve environment.

### **Risks Related to Milk's Growth and Profitability**

### We may not be able to successfully implement our growth strategy.

Our future growth, profitability and cash flows depend upon our ability to successfully implement our business strategy, which, in turn, is dependent upon a number of key initiatives, including our ability to:

- grow awareness, relevance and trial of our brand and products;
- source, launch and execute our innovation plans with excellence;
- maintain a regular supply of our core existing products and execute effective go-to-market strategies to grow them;
- maintain and further strengthen our relationships with our retail partners in each market where we operate;
- maintain and enhance our reputation as a provider of high-quality products;
- secure new points of distribution in new markets and retailers;
- maintain the ability to sell our products within our retail partners and operate and ship from our own platforms without interruption;
- enhance the productivity of our brand within our points of distribution;
- maintain and enhance our digital platforms and capabilities;
- execute our go-to-market strategies effectively;
- protect our key talent from leaving;
- ensure that we are able to sell our products to our retailers with attractive margins that deliver profit;
- achieve our growth targets with the financial investments outlined in our plans; and
- predict our growth and manage our financial investments appropriately in order to deliver our targets.



There can be no assurance that we can successfully achieve any or all of the above initiatives in the manner or time period that we expect. Further, achieving these objectives will require investments that may result in short-term cost increases with net sales materializing on a longer-term horizon and therefore may be dilutive to our earnings. We cannot provide any assurance that we will realize, in full or in part, the anticipated benefits we expect our strategy will achieve. The failure to realize those benefits could have a material adverse effect on our business, financial condition and results of operations.

### Our growth and profitability is dependent on a number of factors, and our historical growth may not be indicative of our future growth.

Our historical growth should not be considered as indicative of our future performance. We may not be successful in executing our growth strategy, and even if we achieve our strategic plan, we may not be able to achieve or sustain profitability. In future periods, our revenue could decline, or grow more slowly than we expect. We also may incur significant losses in the future for a number of reasons, including the following risks and the other risks described in this prospectus, and we may encounter unforeseen expenses, difficulties, complications, delays and other unknown factors:

- we may lose one or more significant retailers, or sales of our products through these retailers may decrease;
- the ability of our third-party suppliers to produce our products and of our distributors to distribute our products could be disrupted;
- our products may be the subject of regulatory actions, including, but not limited to, actions by the FDA, the FTC and the Consumer Product Safety Commission ("CPSC") in the U.S.;
- we may be unable to introduce new products that appeal to consumers or otherwise successfully compete with our competitors in the cosmetics industry;
- we may be unsuccessful in enhancing the recognition and reputation of our brand, and our brand may be damaged as a result of, among other reasons, our failure, or alleged failure, to comply with applicable ethical, social, product, labor or environmental standards;
- we may experience service interruptions, data corruption, cyber-based attacks or network security breaches which result in the disruption of our operating
  systems or the loss of confidential information of our consumers;
- we may be unable to retain key members of our senior management team or attract and retain other qualified personnel; and
- we may be affected by any adverse economic conditions in the U.S. or internationally.

### We may be unable to grow our business effectively or efficiently, which would harm our business, financial condition and results of operations.

Growing our business will place a strain on our management team, financial and information systems, supply chain and distribution capacity and other resources. To manage growth effectively, we must continue to enhance our operational, financial and management systems, including our warehouse management and inventory control; maintain and improve our internal controls and disclosure controls and procedures, maintain and improve our information technology systems and procedures and expand, train and manage our employee base. We may not be able to effectively manage this expansion in any one or more of these areas, and any failure to do so could significantly harm our business, financial condition and results of operations. Growing our business may make it difficult for us to adequately predict the expenditures we will need to make in the future. If we do not make the necessary overhead expenditures to accommodate our future growth, we may not be successful in executing our growth strategy, and our results of operations would suffer.

#### Our operating results have fluctuated in the past and we expect our future quarterly and annual operating results to fluctuate for a variety of reasons.

Some of the factors that could cause our operating results to fluctuate include:

- limited visibility into, and difficulty predicting from quarter to quarter, the level of activity in our customers' practices;
- changes in the technology or advertising landscape that increase costs for consumer reach, engagement, acquisition or conversion;
- changes in geographic, channel, or product mix;
- weakness in consumer spending as a result of a slowdown in the global, U.S. or other economies;
- higher manufacturing costs;
- competition in general and competitive developments in the market;
- changes in relationships with our customers and distributors, including timing of orders;
- changes in the timing of when revenues are recognized, including as a result of the timing of receipt of product orders and shipments, the introduction of
  new products, product offerings or promotions, modifications to our terms and conditions or as a result of new accounting pronouncements or changes to
  critical accounting estimates;
- fluctuations in currency exchange rates against the U.S. dollar;
- our inability to scale, suspend or reduce production based on variations in product demand;
- seasonal fluctuations in demand;
- success of or changes to our marketing programs from quarter to quarter;
- increased advertising or marketing efforts or aggressive price competition from competitors;
- changes to our effective tax rate;
- unanticipated delays and disruptions in the manufacturing process caused by insufficient capacity or availability of raw materials, turnover in the labor force
  or the introduction of new production processes, power outages or natural or other disasters beyond our control;
- underutilization of manufacturing facilities;
- major changes in available technology or the preferences of customers may cause our current product offerings to become less competitive or obsolete;
- costs and expenditures in connection with litigation;
- costs and expenditures in connection with the establishment of treatment planning and fabrication facilities in international locations;
- costs and expenditures in connection with the hiring and deployment of direct sales force personnel;
- unanticipated delays in our receipt of customer records for any reason;
- disruptions to our business due to political, economic or other social instability or any governmental regulatory or similar actions, including the impact of a
  pandemic such as the COVID-19 pandemic, any of which results in changes in consumer spending habits or consumers being unable or unwilling to visit
  spas, as well as any impact on workforce absenteeism;
- inaccurate forecasting of net sales, production and other operating costs;
- · investments in research and development to develop new products and enhancements; and
- timing of industry tradeshows.

To respond to these and other factors, we may make business decisions that adversely affect our operating results such as modifications to our pricing policy, promotions, development efforts, product releases, business structure or operations. Most of our expenses, such as employee compensation, are relatively fixed in the short term. Moreover, our expense levels are based, in part, on our expectations regarding future revenue levels. As a result, if our net revenues for a particular period fall below expectations, we may be unable to adjust spending quickly enough to offset any shortfall in net revenues. Due to these and other factors, we believe that quarter-to-quarter comparisons of our operating results may not be meaningful. You should not rely on our results for any one quarter as an indication of our future performance.

#### We have a history of net losses and may experience future losses.

We have a history of net losses and may not be able to establish profitable operations. We reported net losses of \$7.8 million, \$12.9 million and \$11.0 million during the fiscal years ended December 31, 2021, 2020 and 2019, respectively, with the exception of the six months ended June 30, 2022 and 2021, during which we reported net income of \$5.0 million and \$2.0 million, respectively. We may incur additional operating losses in the future. Furthermore, our strategic plan will require a significant investment in product development, sales, marketing, personnel, technology and administrative programs, which may not result in the accelerated net sales growth that we anticipate. As a result, there can be no assurance that we will ever generate substantial net sales or achieve or sustain profitability.

#### **Risks Related to Milk's Business Operations**

#### A disruption in our operations could materially and adversely affect our business.

As a company engaged in distribution on a global scale, our operations, including those of our third-party suppliers, brokers and delivery service providers, are subject to the risks inherent in such activities, including industrial accidents, environmental events, strikes and other labor disputes, disruptions in information systems, product quality control, safety, licensing requirements and other regulatory issues, as well as natural disasters, pandemics (such as the COVID-19 pandemic), border disputes, acts of terrorism and other external factors over which we and our third-party suppliers, brokers and delivery service providers have no control. The loss of, or damage to, the manufacturing facilities or distribution centers of our third-party suppliers, brokers and delivery service providers could materially and adversely affect our business, financial condition and results of operations.

We depend heavily on contracted third-party delivery service providers to deliver our products to our distribution facilities and logistics retailers, and from there to our retailers. Interruptions to or failures in these delivery services could prevent the timely or successful delivery of our products.

These interruptions or failures may be due to unforeseen events that are beyond our control or the control of our third-party delivery service providers, such as inclement weather, natural disasters or labor unrest. If our products are not delivered on time or are delivered in a damaged state, retailers and customers may refuse to accept our products and have less confidence in our services.

Our ability to meet the needs of our customers depends on the proper operation of our third-party distribution facilities, where most of our inventory that is not in transit is housed. Our insurance coverage may not be sufficient to cover the full extent of any loss or damage to our inventory or distribution facilities, and any loss, damage or disruption of the facilities, or loss or damage of the inventory stored there, could materially and adversely affect our business, financial condition and results of operations.

### Our success depends, in part, on our retention of key members of our senior management team and ability to attract and retain qualified personnel.

Our success depends, in part, on our ability to retain our key employees, including our executive officers, senior management team and development, operations, finance, sales and marketing personnel. We are a small company that relies on a few key employees, any one of whom would be difficult to replace and, because we are a small company, we believe that the loss of key employees may be more disruptive to us than it would be to a larger company. Our success also depends, in part, on our continuing ability to identify, hire, train and retain other highly qualified personnel. In addition, we may be unable to effectively plan for the succession of senior management, including our chief executive officer. The loss of key personnel or the failure to attract and retain qualified personnel may have a material adverse effect on our business, financial condition and results of operations.



### We rely on a number of third-party suppliers, distributors and other vendors, and they may not continue to produce products or provide services that are consistent with our standards or applicable regulatory requirements, which could harm our brand, cause consumer dissatisfaction and require us to find alternative suppliers of our products.

We use multiple third-party suppliers based in the U.S. and overseas to source substantially all of our products. Certain of these third-party suppliers manufacture components and packaging while other third-party suppliers will fill and assemble the product. We engage our third-party suppliers on a purchase order basis and are not party to long-term contracts with any of them. The ability of these third parties to supply our products may be affected by competing orders placed by other persons and the demands of those persons. If we experience significant increases in demand or need to replace a significant number of existing suppliers, there can be no assurance that additional supply capacity will be available when required on terms that are acceptable to us, or at all, or that any supplier will allocate sufficient capacity to us in order to meet our requirements.

In addition, quality control problems or supply chain issues, such as the use of ingredients and delivery of products that do not meet our quality control standards and specifications or comply with applicable laws or regulations, including the Controlled Substances Act and the FDCA, could harm our business. These quality control or supply chain problems could result in regulatory action, such as restrictions on importation, legal prohibitions on the sale of products or other penalties, or result in products of inferior quality or product stock outages or shortages, harming our sales and creating inventory write-downs for unusable products.

Further, our third-party suppliers and distributors may:

- have economic or business interests or goals that are inconsistent with ours;
- take actions contrary to our instructions, requests, policies or objectives;
- be unable or unwilling to fulfill their obligations under relevant purchase orders, including obligations to meet our production deadlines, quality standards, pricing guidelines and product specifications, or to comply with applicable regulations, including those regarding the safety and quality of products and ingredients and good manufacturing practices;
- have financial difficulties;
- encounter raw material or labor shortages;
- encounter increases in raw material or labor costs which may affect our procurement costs;
- disclose our confidential information or intellectual property to competitors or third parties;
- engage in activities or employ practices that may harm our reputation; and
- work with, be acquired by, or come under control of our competitors.

The occurrence of any of these events, alone or together, could have a material adverse effect on our business, financial condition and results of operations. In addition, such problems may require us to find new third-party suppliers or distributors, and there can be no assurance that we would be successful in finding third-party suppliers or distributors meeting our standards of innovation and quality.

The management and oversight of the engagement and activities of our third-party suppliers and distributors requires substantial time, effort and expense of our employees, and we may be unable to successfully manage and oversee the activities of our third-party suppliers and distributors. If we experience any supply chain disruptions caused by our inability to locate suitable third-party suppliers, or if our raw material suppliers experience problems with product quality or disruptions or delivery of the raw materials or components used to make such products, our business, financial condition and results of operations could be materially and adversely affected.

# We maintain supply relationships for certain key components, and our business and operating results could be harmed if supply is restricted or ends, or the price of raw materials used in our manufacturing process increases.

We are dependent on a limited number of suppliers for certain components that are integral to our finished products. If these or other suppliers encounter financial, operating or other difficulties or if our relationship with them changes, we may be unable to quickly establish or qualify replacement sources of supply and we could face production interruptions, delays and inefficiencies. In addition, technology changes by our vendors could disrupt access to required manufacturing capacity or require expensive, time-consuming development efforts to adapt and integrate new equipment or processes. Our growth may exceed the capacity of one or more of these suppliers to produce the needed equipment and materials in sufficient quantities to support our growth. Any one of these factors could harm our business and growth prospects.

#### The loss of a significant reseller could materially and adversely affect our business, financial condition and results of operations.

We sell the majority of our products in the U.S. through Sephora. In North America, Sephora accounted for approximately 69%, 56% and 78% of our total net sales during the years ended December 31, 2021, 2020 and 2019, respectively, and 74% and 63% of our total net sales during the six months ended June 30, 2022 and 2021, respectively. We also sell products direct to consumers through our website, milkmakeup.com. The loss of our relationship with Sephora or any of our other distributors could have a material and adverse impact on our future operating results.

# The design, development, manufacture and sale of our products involve the risk of product liability and other claims by consumers and other third parties, and our insurance may be insufficient to cover any such claims.

The design, development, manufacture and sale of our products involves an inherent risk of product liability claims and the associated adverse publicity. We regularly monitor the use of our products for trends or increases in reports of adverse events or product complaints. In some, but not all, cases, an increase in adverse event reports may be an indication that there has been a change in a product's specifications or efficacy. Such changes could lead to a recall of the product in question or, in some cases, increases in product liability claims related to the product in question. Although we maintain general liability and product liability insurance, the scope and limits of such insurance may not be sufficient to cover the types or extent of liability claims or loss, including, without limitation, liability claims or loss relating to product liability that may be incurred or received. There also may be product liability loss that is not covered by our general liability or product liability insurance coverage may not cover or be adequate. If we incur any product liability loss that is not covered by our general liability or product liability insurance policies, or any net insurance recovery is less than our actual loss, then there may be a material adverse effect on our business, results of operations, financial condition and cash flows.

We could also be subject to a variety of other types of claims, proceedings, investigations and litigation initiated by government agencies or third parties. These include compliance matters, product regulation or safety, taxes, employee benefit plans, employment discrimination, health and safety, environmental, antitrust, customs, import/export, government contract compliance, financial controls or reporting, intellectual property, allegations of misrepresentation, false claims or false statements, commercial claims, claims regarding promotion of our products and services, shareholder derivative suits or other similar matters. Negative publicity, whether accurate or inaccurate, about the efficacy, safety or side effects of our products or product categories, whether involving us or a competitor, could materially reduce market acceptance of our products, cause consumers to seek alternatives to our products, result in product withdrawals and cause our stock price to decline. Negative publicity could also result in an increased number of product liability claims, whether or not these claims have a basis in scientific fact. Any such claims, proceedings, investigations or litigation, regardless of the merits, might result in substantial costs, restrictions on product use or sales, or otherwise injure our business.

### If we fail to manage our inventory effectively, our results of operations, financial condition and liquidity may be materially and adversely affected.

Our business requires us to manage a large volume of inventory effectively. We depend on our forecasts of demand for, and popularity of, various products to make purchase decisions and to manage our inventory of stock-keeping units. Demand for products, however, can change significantly between the time inventory or components are ordered and the date of sale. Demand may be affected by seasonality, new product launches, rapid changes in product cycles and pricing, product defects, promotions, changes in consumer spending patterns, changes in consumer tastes with respect to our products and other factors, and consumers may not purchase products in the quantities that we expect. It may be difficult to accurately forecast demand and determine appropriate levels of product or componentry. If we fail to manage our inventory effectively or negotiate favorable credit terms with third-party suppliers, we may be subject to a heightened risk of inventory obsolescence, a decline in inventory values, and significant inventory write-downs or write-offs. In addition, if we are required to lower sale prices in order to reduce inventory level or to pay higher prices to our suppliers, our profit margins might be negatively affected. Any of the above may materially and adversely affect our business, financial condition and results of operations.



# To grow, we will need to increase the size of our organization, and we may encounter difficulties managing our growth, which could adversely affect our results of operations.

If we are able to successfully develop additional products and extend the use of our current products and/or expand our existing distribution channels, we may experience growth in the number of our employees and the scope of our operations. To the extent that we acquire and launch additional products, the resulting growth and expansion of our sales force will place a significant demand on our financial, managerial and operational resources. Since many of the new products or systems we are working on may involve new technologies or entering new markets, we may not be able to accurately forecast the number of employees required and the timing of their hire or the associated costs. The extent of any expansion we may experience will be driven largely by the success of our new products and systems and alternative distribution channels. As a result, management's ability to project the size of any such expansion and its cost to the company is limited by the following uncertainties: (1) we will not have previously sold any of the new products and technologies and the ultimate success of these new products and technologies is unknown; (2) we will be entering new markets and/or distribution channels; and (3) the costs associated with any expansion will be partially driven by factors that may not be fully in our control (e.g., timing of hire, market salary rates). Subject to these uncertainties, we believe that our current business plan may require us to hire between 20-40 new employees within the next 12 months at an incremental cost of between \$2.0 million. Due to the uncertainty surrounding the timing of our strategic initiatives, new product lines or the stabilization of the global markets, our costs to hire significant numbers of new employees could be higher than anticipated. Our success will also depend on the ability of our executive officers and senior management team to continue to implement and improve our operational, information management and financial control systems, and to expand, train and manage our emp

### A disruption in the operations of any of our freight carriers or higher shipping costs could cause a decline in our net revenues or a reduction in our earnings.

We are dependent on commercial freight carriers to deliver our products both within the U.S. and internationally. If the operations of these carriers are disrupted for any reason, we may be unable to timely deliver our products to our customers. If we cannot deliver our products on time and cost effectively, our customers may choose competitive offerings causing our net revenues and gross margins to decline, possibly materially. In a rising fuel cost environment, our freight costs would increase. In addition, we earn an increasingly larger portion of our total revenues from international sales. International sales carry higher shipping costs which could negatively impact our gross margin and results of operations. If freight costs materially increase and we are unable to pass that increase along to our customers for any reason or otherwise offset such increases in our cost of net revenues, our gross margin and financial results could be adversely affected.

### A disruption in the operations of any of our retail partners could cause a decline in our net revenues or a reduction in our earnings.

We are dependent on our retail partnerships, especially with Sephora, to deliver our results. Any disruption to their ability to properly receive, deliver, service, promote or market our brand and products would negatively impact us.

#### A negative reputation event to any of our retail partners or our industry could cause a decline in our net revenues or a reduction in our earnings.

We are dependent on our retail partnerships, especially with Sephora, to deliver our results. Any negative impact to their reputation that could cause a reduction in consumer traffic would negatively impact us. Furthermore, we operate in a single category, or subset of categories, within beauty. Any event which causes the entire industry to be negatively perceived would also potentially negatively impact us.

# In order to deepen our market penetration and raise awareness of our brand and products, we have increased the amount we spend on marketing activities, which may not ultimately prove successful or an effective use of our resources.

To increase awareness of our products and services domestically and internationally, we have increased the amount we spend and anticipate spending in the future on marketing activities. Our marketing efforts and costs are significant and include national and regional campaigns involving outdoor media, social media, additional placements and alliances with strategic partners. We attempt to structure our advertising/marketing campaigns in ways we believe most likely to increase brand awareness and adoption; however, there is no assurance our campaigns will achieve the returns on advertising spend desired or successfully increase brand or product awareness sufficiently to sustain or increase our growth goals, which could have an adverse effect on our gross margin and business overall.

# We rely heavily on our third-party agency and direct sales forces to sell our products in the U.S. and internationally, and any failure to train and maintain our third-party agency and direct sales forces could harm our business.

Our ability to sell our products and generate revenues depends in part upon our third-party agency and direct sales forces within the U.S. and internationally. We do not have any long-term employment contracts with our third-party agency and direct sales forces and the loss of the services provided by these key personnel may harm our business. In order to provide more comprehensive sales and service coverage, we continue to increase the size of our sales force to pursue growth opportunities within and outside of our existing geographic markets. To adequately train new representatives to successfully market and sell our products and for them to establish strong customer relationships takes time. As a result, if we are unable to retain our third-party agency and direct sales personnel or quickly replace them with individuals of equivalent technical expertise and qualifications, if we are unable to successfully instill technical expertise in new and existing sales representatives, if we fail to establish and maintain strong relationships with our customers or if our efforts at specializing our selling techniques do not prove successful and cost-effective, our net revenues, our gross margin and ability to maintain market share could be materially harmed.

### Risks Related to Variability of Demand for Milk's Products

# Our retailers generally are not under any obligation to purchase our products, and business challenges at one or more of these retailers, could adversely affect our results of operations.

As is typical in our industry, our business with retailers is based primarily upon discrete sales orders, and we do not have contracts requiring retailers to make firm purchases from us. Accordingly, retailers could reduce their purchasing levels or cease buying products from us at any time and for any reason. If we lose a significant reseller or if sales of our products to a significant retailer materially decrease, it could have a material adverse effect on our business, financial condition and results of operations.

Because a high percentage of our sales are made through our retailers, our results are subject to risks relating to the general business performance of our retailers, with significant exposure to Sephora. Factors that adversely affect our retailers' businesses may also have a material adverse effect on our business, financial condition and results of operations. These factors may include:

- any reduction in consumer traffic and demand at our retailers as a result of economic downturns, pandemics or other health crises, changes in consumer preferences or reputational damage as a result of, among other developments, data privacy breaches, regulatory investigations or employee misconduct;
- any credit risks associated with the financial condition of our retailers; and
- the effect of consolidation or weakness in the retail industry or at certain retailers, including store closures and the resulting uncertainty.

#### **Risks Related to Milk's Financial Condition**

# If our cash from operations is not sufficient to meet our current or future operating needs, expenditures and debt service obligations, our business, financial condition and results of operations may be materially and adversely affected.

We may require additional cash resources due to changed business conditions or other future developments, including any marketing initiatives, investments or acquisitions we may decide to pursue. To the extent we are unable to generate sufficient cash flow, we may be forced to cancel, reduce or delay these activities. Alternatively, if our sources of funding are insufficient to satisfy our cash requirements, we may seek to refinance or expand our credit facility. The incurrence of additional indebtedness would result in increased debt service obligations and operating and financing covenants that could restrict our operations.

Our ability to generate cash to meet our operating needs, expenditures and debt service obligations will depend on our future performance and financial condition, which will be affected by financial, business, economic, legislative, regulatory and other factors, including potential changes in costs, pricing, the success of product innovation and marketing, competitive pressure and consumer preferences. If our cash flows and capital resources are insufficient to fund our debt service obligations and other cash needs, we could face substantial liquidity problems and could be forced to reduce or delay investments and capital expenditures or to dispose of material assets or operations, seek additional debt or equity capital or restructure or refinance our indebtedness. Our credit facilities may restrict our ability to take these actions, and we may not be able to affect any such alternative measures on commercially reasonable terms, or at all. Furthermore, it is uncertain whether financing will be available in amounts or on terms acceptable to us, if at all, which could materially and adversely affect our business, financial condition and results of operations.

#### Fluctuations in currency exchange rates may negatively affect our financial condition and results of operations.

Exchange rate fluctuations may affect the costs that we incur in our operations. The main currencies to which we are exposed are the British pound, the Canadian dollar, the Chinese yuan and the E.U. euro. The exchange rates between these currencies and the U.S. dollar in recent years have fluctuated significantly and may continue to do so in the future. A depreciation of these currencies against the U.S. dollar will decrease the U.S. dollar equivalent of the amounts derived from foreign operations reported in our consolidated financial statements, and an appreciation of these currencies will result in a corresponding increase in such amounts. The cost of certain items, such as raw materials, manufacturing, employee salaries and transportation and freight, required by our operations may be affected by changes in the value of the relevant currencies. To the extent that we are required to pay for goods or services in foreign currencies, the appreciation of such currencies against the U.S. dollar will tend to negatively affect our business. There can be no assurance that foreign currency fluctuations will not have a material adverse effect on our business, financial condition and results of operations.

#### If our goodwill or long-lived assets become impaired, we may be required to record a significant charge to earnings.

Under GAAP, we review our goodwill and long-lived asset group for impairment when events or changes in circumstances indicate the carrying value may not be recoverable. Additionally, goodwill is required to be tested for impairment at least annually. The qualitative and quantitative analysis used to test goodwill are dependent upon various assumptions and reflect management's best estimates. Changes in certain assumptions including revenue growth rates, discount rates, earnings multiples and future cash flows may cause a change in circumstances indicating that the carrying value of goodwill or the asset group may be impaired. We may be required to record a significant charge to earnings in the financial statements during the period in which any impairment of goodwill or asset group is determined.

#### **Risks Related to Information Technology and Cybersecurity**

# We are increasingly dependent on information technology, and if we are unable to protect against service interruptions, data corruption, cyber-based attacks or network security breaches, our operations could be disrupted.

We rely on information technology networks and systems to market and sell our products, to process electronic and financial information, to assist with sales tracking and reporting, to manage a variety of business processes and activities and to comply with regulatory, legal and tax requirements. We are increasingly dependent on a variety of information systems to effectively process consumer orders from our e-commerce business. We depend on our information technology infrastructure for digital marketing activities and for electronic communications among our personnel, retailers, customers, consumers, distributors and suppliers around the world. These information technology systems, some of which are managed by third parties, may be susceptible to damage, disruptions or shutdowns due to failures during the process of upgrading or replacing software, databases or components, power outages, hardware failures, computer viruses, attacks by computer hackers, telecommunication failures, user errors or catastrophic events. Any material disruption of our systems, or the systems of our third-party service providers, could disrupt our ability to track, record and analyze the products that we sell and could negatively impact our operations, shipment of goods, ability to process financial information and transactions and our ability to receive and process provider and e-commerce orders or engage in normal business activities. If our information technology systems suffer damage, disruption or shutdown, we may incur substantial cost in repairing or replacing these systems, and if we do not effectively resolve the issues in a timely manner, our business, financial condition and results of operations may be materially and adversely affected, and we could experience delays in reporting our financial results.

Our e-commerce operations are important to our business. Our e-commerce website serves as an effective extension of our marketing strategies by introducing potential new consumers to our brand, product offerings, retailers and enhanced content. Due to the importance of our e-commerce operations, we are vulnerable to website downtime and other technical failures. Our failure to successfully respond to these risks in a timely manner could reduce e-commerce sales and damage our brand's reputation.

# We must successfully maintain and upgrade our information technology systems, and our failure to do so could have a material adverse effect on our business, financial condition and results of operations.

We have identified the need to expand and improve our information technology systems and personnel to support expected future growth. These types of activities subject us to inherent costs and risks associated with replacing and changing these systems, including impairment of our ability to leverage our e-commerce channels, fulfill provider and customer orders, potential disruption of our internal control structure, substantial capital expenditures, additional administration and operating expenses, acquisition and retention of sufficiently skilled personnel to implement and operate the new systems, demands on management time and other risks and costs of delays or difficulties in transitioning to or integrating new systems into our current systems. These implementations, modifications and upgrades may not result in productivity improvements at a level that outweighs the costs of implementation, or at all. In addition, difficulties with implementing new technology systems, delays in our timeline for planned improvements, significant system failures, or our inability to successfully modify our information systems to respond to changes in our business needs may cause disruptions in our business operations and have a material adverse effect on our business, financial condition and results of operations.

# If we fail to adopt new technologies or adapt our e-commerce website and systems to changing consumer requirements or emerging industry standards, our business may be materially and adversely affected.

To remain competitive, we must continue to enhance and improve the responsiveness, functionality and features of our information technology networks and systems, including our e-commerce website. Our competitors are continually innovating and introducing new products to increase their consumer base and enhance user experience. As a result, in order to attract and retain consumers and compete against our competitors, we must continue to invest resources to enhance our information technology and improve our existing products and services for our consumers. The Internet and the online retail industry are characterized by rapid technological evolution, changes in consumer requirements and preferences, frequent introductions of new products and services embodying new technologies and the emergence of new industry standards and practices, any of which could render our existing technologies and systems obsolete. Our success will depend, in part, on our ability to identify, develop, acquire or license leading technologies useful in our business, and respond to technological advances and emerging industry standards and practices in a cost-effective and timely way. The development of our e-commerce website and other proprietary technology entails significant technical and business risks. There can be no assurance that we will be able to properly implement or use new technologies effectively or adapt our e-commerce website and systems to meet consumer requirements, whether for technical, legal, financial or other reasons, our business, financial condition and results of operations may be materially and adversely affected.

### Failure to protect sensitive information of our consumers and information technology systems against security breaches could damage our reputation and brand and substantially harm our business, financial condition and results of operations.

We collect, maintain, transmit and store data about our consumers, suppliers and others, including personal data and financial information, consumer payment information, as well as other confidential and proprietary information important to our business.

We have in place technical and organizational measures to maintain the security and safety of critical proprietary, personal, employee, provider and financial data that we continue to maintain and upgrade to industry standards. However, advances in technology, the pernicious ingenuity of criminals, new exposures via cryptography, acts or omissions by our employees, contractors or service providers or other events or developments could result in a compromise or breach in the security of confidential or personal data. We and our service providers may not be able to prevent third parties, including criminals, competitors or others, from breaking into or altering our systems, disrupting business operations or communications infrastructure through denial-of-service attacks, attempting to gain access to our systems, information or monetary funds through phishing or social engineering campaigns, installing viruses or malicious software (including ransomware) on our e-commerce website or devices used by our employees or contractors, or carrying out other activity intended to disrupt our systems or gain access to confidential or sensitive information in our or our service providers' systems. We are not aware of any breach or compromise of the personal data of consumers, but we have been subject to attacks in the past (phishing, denial of service, etc.), and we cannot guarantee that our security measures will be sufficient to prevent a material breach or compromise in the future.

Furthermore, such third parties may engage in various other illegal activities using such information, including credit card fraud or identity theft, which may cause additional harm to us, our consumers and our brand. We may also be vulnerable to error or malfeasance by our own employees or other insiders. Third parties may attempt to fraudulently induce our or our service providers' employees to misdirect funds or to disclose information in order to gain access to personal data we maintain about our consumers or website users. In addition, we have limited control or influence over the security policies or measures adopted by third-party retailers of online payment services through which some of our consumers may elect to make payment for purchases at our e-commerce website. Contracted third-party delivery service providers may also violate their confidentiality or data processing obligations and disclose or use information about our consumers inadvertently or illegally.

If a material security breach were to occur, our reputation and brand could be damaged, and we could be required to expend significant capital and other resources to alleviate problems caused by such breach, including exposure to litigation or regulatory action and a risk of loss and possible liability. Actual or anticipated attacks may cause us to incur increasing costs, including costs to deploy additional personnel and protection technologies, train employees and engage third-party experts and consultants. Any compromise or breach of our security measures, or those of our third-party service providers, may violate applicable privacy, data security, financial, cyber and other laws and cause significant legal and financial exposure, adverse publicity, and a loss of confidence in our security measures, all of which could have a material adverse effect on our business, financial condition and results of operations. We may be subject to post-breach review of the adequacy of our privacy and security controls by regulators and other third parties, which could result in post-breach regulatory investigation, fines and consumer litigation as well as regulatory oversight, at significant expense and risking reputational harm.

Furthermore, we are subject to diverse laws and regulations in the U.S., the E.U., and other international jurisdictions that require notification to affected individuals in the event of a breach involving personal information. These required notifications can be time-consuming and costly. The interpretation, standards and enforcement practices relating to these laws and regulations may change in the future. Furthermore, failure to comply with these laws and regulations could subject us to regulatory scrutiny and additional liability, including injunctions, fines and/or other proceedings. Although we maintain relevant insurance, we cannot be certain that our insurance coverage will be adequate for all breach-related liabilities or that insurance will continue to be available to us on economically reasonable terms, or at all. We may need to devote significant resources to protect against security breaches or to address problems caused by breaches, diverting resources from the growth and expansion of our business.

#### Payment methods used on our e-commerce website subject us to third-party payment processing-related risks.

We accept payments from our consumers using a variety of methods, including online payments with credit cards and debit cards issued by major banks, payments made with gift cards processed by third-party retailers and payments through third-party online payment platforms such as PayPal, Afterpay and Apple Pay. We also rely on third parties to provide payment processing services. For certain payment methods, including credit and debit cards, we pay interchange and other fees, which may increase over time and raise our operating costs and lower our profit margins. We may also be subject to fraud and other illegal activities in connection with the various payment methods we offer, including online payment options and gift cards. Transactions on our e-commerce website are card-not-present transactions, so they present a greater risk of fraud. Criminals are using increasingly sophisticated methods to engage in illegal activities such as unauthorized use of credit or debit cards and bank account information. Requirements relating to consumer authentication and fraud detection with respect to online sales are complex. We may ultimately be held liable for the unauthorized use of a cardholder's card number in an illegal activity and be required by card issuers to pay charge-back fees. Charge-backs result not only in our loss of fees earned with respect to the payment, but also leave us liable for the underlying money transfer amount. If our charge-backs rate becomes excessive, card associations also may require us to pay fines or refuse to process our transactions. In addition, we may be subject to additional fraud risk if third-party service providers or our employees fraudulently use consumer information for their own gain or facilitate the fraudulent use of such information. Overall, we may have little recourse if we process a criminally fraudulent transaction.

We are subject to payment card association operating rules, certification requirements and various rules, regulations and requirements governing electronic funds transfers, which could change or be reinterpreted to make it difficult or impossible for us to comply. As our business changes, we may also be subject to different rules under existing standards, which may require new assessments that involve costs above what we currently pay for compliance. If we fail to comply with the rules or requirements of any provider of a payment method we accept, or if the volume of fraud in our transactions limits or terminates our rights to use payment methods we currently accept, or if a data breach occurs relating to our payment systems, among other things, we may be subject to fines and higher transaction fees and lose our ability to accept credit and debit card payments from our consumers, process electronic funds transfers or facilitate other types of online payments, and our reputation and our business, financial condition and results of operations could be materially and adversely affected.

### **Risks Related to Conducting Business Internationally**

# International sales and operations comprise an increasingly significant portion of our business, which exposes us to foreign operational, political and other risks that may harm our business.

We generate an increasing share of our revenue from international sales and maintain international operations, including supply and distribution chains that are, and will continue to be, an increasingly significant part of our business. Since our growth strategy depends in part on our ability to penetrate international markets and increase the localization of our products and services, we expect to continue to increase our sales and presence outside the U.S., particularly in markets we believe to have high-growth potential. The substantial up-front investment required, the lack of consumer awareness of our products in certain jurisdictions outside of the U.S., differences in consumer preferences and trends between the U.S. and other jurisdictions, the risk of inadequate intellectual property protections and differences in packaging, labeling and related laws, rules and regulations are all substantial matters that need to be evaluated prior to doing business in new jurisdictions, and which make the success of our international efforts uncertain.

Moreover, our international operations expose us to other risks and uncertainties that are customarily encountered in non-U.S. operations and that may have a material effect on our results of operations and business as a whole, including:

- local political and economic instability;
- increased expense of developing, testing and making localized versions of our products;
- difficulties in hiring and retaining employees;
- differing employment practices and laws and labor disruptions;
- pandemics, such as the COVID-19 pandemic, and natural disasters;
- difficulties in managing international operations, including any travel restrictions imposed on us or our customers, such as those imposed in response to the COVID-19 pandemic;
- fluctuations in currency exchange rates;
- foreign exchange controls that could make it difficult to repatriate earnings and cash;
- import and export controls, license requirements and restrictions;
- controlling production volume and quality of the manufacturing process;
- acts of terrorism and acts of war;
- general geopolitical instability and the responses to it, such as the possibility of economic sanctions, trade restrictions and changes in tariffs (e.g., recent economic sanctions implemented by the U.S. against China and Russia and tariffs imposed by the U.S. and China);
- interruptions and limitations in telecommunication services;
- product or material transportation delays or disruption, including as a result of customs clearance, violence, protests, police and military actions, or natural disasters;
- risks of noncompliance by our employees, contractors, or partners or agents with, and burdens of complying with, a wide variety of extraterritorial, regional
  and local laws, including competition laws and anti-bribery laws such as the FCPA and the UK Bribery Act 2010, despite our compliance efforts and
  activities;



- the impact of government-led initiatives to encourage the purchase or support of domestic vendors, which can affect the willingness of customers to
  purchase products from, or collaborate to promote interoperability of products with, companies whose headquarters or primary operations are not domestic;
- an inability to obtain or maintain adequate intellectual property protection for our brand and products;
- longer payment cycles and greater difficulty in accounts receivable collection;
- a legal system subject to undue influence or corruption;
- a business culture in which illegal sales practices may be prevalent; and
- potential adverse tax consequences.

If any of the risks outlined above materialize in the future, we could experience production delays and lost or delayed revenues, among other potential negative consequences that could materially impact our international operations and adversely affect our business as a whole.

# Adverse economic conditions in the U.S., Europe or any of the other countries in which we may conduct business could negatively affect our business, financial condition and results of operations.

Consumer spending on cosmetics products is influenced by general economic conditions and the availability of discretionary income. Adverse economic conditions in the U.S., Europe or any of the other jurisdictions in which we do significant business, or periods of inflation or high energy prices, may contribute to higher unemployment levels, decreased consumer spending, reduced credit availability and declining consumer confidence and demand, each of which poses a risk to our business. A decrease in consumer spending or in consumer confidence and demand for our products could have a significant negative impact on our net sales and profitability, including our operating margins and return on invested capital. These economic conditions could cause some of our retailers or suppliers to experience cash flow or credit problems and impair their financial condition, which could disrupt our business and adversely affect product orders, payment patterns and default rates and increase our bad debt expense.

### Legal, political and economic conditions surrounding the exit of the United Kingdom from the E.U. are a source of instability and uncertainty.

On January 31, 2020, the United Kingdom formally withdrew from the E.U. Uncertainties regarding trade arrangements between the United Kingdom and the E.U resulting from Brexit could result in increased costs or otherwise adversely impact our operations in the E.U. and the United Kingdom. We distribute our products to our E.U. and United Kingdom based retailers. Depending on tariffs and trade regulation negotiations, we may be forced to acquire duplicate arrangements in the E.U. either temporarily or permanently, which may increase our costs in the E.U. and the United Kingdom.

Further, following Brexit, the United Kingdom's data protection framework has become separate and independent from the E.U. In particular, the United Kingdom has transposed the E.U.'s GDPR into UK domestic law, which imposes separate and additional fines for noncompliance (i.e., ranging from £8.7 million to £17.5 million or 2% to 4% of total worldwide annual revenue, whichever is higher). Thus, if a regulatory issue arose in both the E.U. and the United Kingdom (*e.g.*, a personal data breach that affected both E.U. and United Kingdom data subjects ), then we would be at risk of receiving administrative fines for any noncompliance from supervisory authorities in the E.U., as well as the UK Information Commissioner's Office.

In addition, the longer term economic, legal, political, regulatory and social framework to be put in place between the United Kingdom and the E.U. following Brexit remains unclear and may continue to have a material and adverse effect on global economic conditions and the stability of global financial markets and may significantly reduce global market liquidity and restrict the ability of key market participants to operate in certain financial markets. Any of these factors could depress economic activity and restrict our access to capital, which could materially and adversely affect our business, financial condition and results of operations.

#### We have growing operations in China, which exposes us to risks inherent in doing business in that country.

We currently source components in China and do not have substantial alternatives to those suppliers. We also utilize warehouse services provided by our thirdparty distributors. With the rapid development of the Chinese economy, the cost of labor has increased and may continue to increase in the future. Our results of operations will be materially and adversely affected if our labor costs, or the labor costs of our suppliers, increase significantly. In addition, we and our suppliers may not be able to find a sufficient number of qualified workers due to the intensely competitive and fluid market for skilled labor in China. Furthermore, pursuant to Chinese labor laws, employers in China are subject to various requirements when signing labor contracts, paying remuneration, determining the term of employees' probation and unilaterally terminating labor contracts. These labor laws and related regulations impose liabilities on employers and may significantly increase the costs of workforce reductions. If we decide to change or reduce our workforce, these labor laws could limit or restrict our ability to make such changes in a timely, favorable and effective manner. Additionally, the Chinese government may impose additional regulations regarding ingredients and composition of cosmetics and these regulations may affect our products. Any of these events may materially and adversely affect our business, financial condition and results of operations.

Operating in China exposes us to political, legal and economic risks. In particular, the political, legal and economic climate in China, both nationally and regionally, is fluid and unpredictable. Our ability to operate in China may be adversely affected by changes in U.S. and Chinese laws and regulations such as those related to, among other things, taxation, import and export tariffs, environmental regulations, land use rights, intellectual property, currency controls, network security, employee benefits, hygiene supervision and other matters. In addition, we or our suppliers may not obtain or retain the requisite legal permits to continue to operate in China, and costs or operational limitations may be imposed in connection with obtaining and complying with such permits. In addition, Chinese trade regulations are in a state of flux, and we may become subject to other forms of taxation, tariffs and duties in China. Furthermore, the third parties we rely on in China may disclose our confidential information or intellectual property to competitors or third parties, which could result in the illegal distribution and sale of counterfeit versions of our products. If any of these events occur, our business, financial condition and results of operations could be materially and adversely affected. See the section entitled "- *Risks Related to Milk - Risks Related to Conducting Business Internationally - Recent and potential additional tariffs imposed by the U.S. government or a global trade war could increase the cost of our products, which could materially and adversely affect our business, financial condition and results of operations"* for further discussion of risks related to tariffs between the U.S. and China.

# Recent and potential additional tariffs imposed by the U.S. government or a global trade war could increase the cost of our products, which could materially and adversely affect our business, financial condition and results of operations.

The U.S. government has imposed increased tariffs on certain imports from China, some of which cover products that we import from that country. We currently source important components for our products from third-party suppliers in China, and, as such, current tariffs may increase our cost of goods, which may result in lower gross margin on certain of our products. In any case, increased tariffs on imports from China could materially and adversely affect our business, financial condition and results of operations. In retaliation for the current U.S. tariffs, China has implemented tariffs on a wide range of American products. There is also a concern that the imposition of additional tariffs by the U.S. could result in the adoption of tariffs by other countries as well, leading to a global trade war. Trade restrictions implemented by the U.S. or other countries in connection with a global trade war could materially and adversely affect our business, financial condition and results of operations.

#### Risks Related to Evolving Laws and Regulations and Compliance with Laws and Regulations

# New laws, regulations, enforcement trends or changes in existing regulations governing the introduction, marketing and sale of our products to consumers could harm our business.

There has been an increase in regulatory activity and activism in the U.S. and abroad, and the regulatory landscape is becoming more complex with increasingly strict requirements. If this trend continues, we may find it necessary to alter some of the ways we have traditionally manufactured and marketed our products in order to stay in compliance with a changing regulatory landscape, and this could add to the costs of our operations and have an adverse impact on our business. To the extent federal, state, local or foreign regulatory changes regarding consumer protection, or the ingredients, claims or safety of our products, occurs in the future, they could require us to reformulate or discontinue certain of our products, revise the product packaging or labeling, or adjust operations and systems, any of which could result in, among other things, increased costs, delays in product launches, product returns or recalls and lower net sales, and therefore could have a material adverse effect on our business, financial condition and results of operations. Noncompliance with applicable regulations could result in enforcement action by regulatory authorities within or outside the U.S., including, but not limited to, product seizures, injunctions, product recalls and criminal or civil monetary penalties, all of which could have a material adverse effect on our business, financial condition and results of operations.

In the U.S., with the exception of color additives, the FDA does not currently require pre-market approval for products intended to be sold as cosmetics. However, the FDA may in the future require pre-market approval, clearance or registration/notification of cosmetic products, establishments or manufacturing facilities. Moreover, such products could also be regulated as both drugs and cosmetics simultaneously, as the categories are not mutually exclusive. The statutory and regulatory requirements applicable to drugs are extensive and require significant resources and time to ensure compliance. For example, if any of our products intended to be sold as cosmetics were to be regulated as drugs, we might be required to conduct, among other things, clinical trials to demonstrate the safety and efficacy of these products. We may not have sufficient resources to conduct any required clinical trials or to ensure compliance with the manufacturing requirements applicable to drugs. If the FDA determines that any of our products intended to be sold as cosmetics should be classified and regulated as drug products and we are unable to comply with applicable drug requirements, we may be unable to continue to market those products. Any inquiry into the regulatory status of our cosmetics and any related interruption in the marketing and sale of these products could damage our reputation and image in the marketplace.

In recent years, the FDA has issued warning letters to several cosmetic companies alleging improper claims regarding their cosmetic products. If the FDA determines that we have made inappropriate drug claims regarding our products intended to be sold as cosmetics, we could receive a warning or untitled letter, be required to modify our product claims or take other actions to satisfy the FDA. In addition, plaintiffs' lawyers have filed class action lawsuits against cosmetic companies after receipt of these types of FDA warning letters. There can be no assurance that we will not be subject to state and federal government actions or class action lawsuits, which could harm our business, financial condition and results of operations.

Additional state and federal requirements may be imposed on consumer products as well as cosmetics, cosmetic ingredients or the labeling and packaging of products intended for use as cosmetics. For example, several lawmakers are currently focused on giving the FDA additional authority to regulate cosmetics and their ingredients. This increased authority could require the FDA to impose increased testing and manufacturing requirements on cosmetic manufacturers or cosmetics or their ingredients before they may be marketed. We are unable to ascertain what, if any, impact any increased statutory or regulatory requirements may have on our business.

Our products are also subject to regulation by the CPSC in the U.S. under the provisions of the Consumer Product Safety Act, as amended by the Consumer Product Safety Improvement Act of 2008. These statutes and the related regulations ban from the market consumer products that fail to comply with applicable product safety laws, regulations and standards. The CPSC has the authority to require the recall, repair, replacement or refund of any such banned products or products that otherwise create a substantial risk of injury, and may seek penalties for regulatory noncompliance under certain circumstances. The CPSC also requires manufacturers of consumer products to report certain types of information to the CPSC regarding products that fail to comply with applicable regulatory. Certain state laws also address the safety of consumer products, and mandate reporting requirements, and noncompliance may result in penalties or other regulatory action.

#### Our facilities are subject to regulation under the Federal Food, Drug and Cosmetic Act and FDA implementing regulations.

Our facilities and those of our third-party manufacturers are subject to regulation under the FDCA and FDA implementing regulations. The FDA may inspect all of our or our third-party manufacturers' facilities periodically to determine if such facilities comply with the FDCA and FDA regulations. In addition, our facilities for manufacturing OTC drug products must comply with the FDA's cGMP that require our third-party manufacturers to maintain, among other things, good manufacturing processes, including stringent vendor qualifications, ingredient identification, manufacturing controls and record keeping.

Our operations could be harmed if regulatory authorities make determinations that we, or our vendors, are not in compliance with these regulations. If the FDA finds a violation of cGMPs, it may enjoin the operations of our third-party manufacturers, seize product, restrict the importation of goods, and impose administrative, civil or criminal penalties. If we or our third-party manufacturers fail to comply with applicable regulatory requirements, we could be required to take costly corrective actions, including suspending manufacturing operations, changing product formulations, suspending sales, or initiating product recalls. In addition, compliance with these regulations has increased and may further increase the cost of manufacturing certain of our products to ensure and maintain compliance. Any of these outcomes could have a material adverse effect on our business, financial condition and results of operations.

# Government regulations and private party actions relating to the marketing and advertising of our products and services may restrict, inhibit or delay our ability to sell our products and harm our business, financial condition and results of operations.

Governmental Authorities regulate advertising and product claims regarding the performance and benefits of our products. These regulatory authorities typically require a reasonable basis to support any marketing claims. What constitutes a reasonable basis for substantiation can vary widely from market to market, and there is no assurance that the efforts that we undertake to support our claims will be deemed adequate for any particular product or claim. A significant area of risk for such activities relates to improper or unsubstantiated claims about our products and their use or safety. If we are unable to show adequate substantiation for our product claims, or our promotional materials make claims that exceed the scope of allowed claims for the classification of the specific product, the FDA, the FTC or other regulatory authorities could take enforcement action or impose penalties, such as monetary consumer redress, requiring us to revise our marketing materials, amend our claims or stop selling certain products, all of which could harm our business, financial condition and results of operations, which could harm our business, financial condition and results of operations, which could harm our business, financial condition and results of operations, which could harm our business, financial condition and results of operations.

# Our business is subject to complex and evolving U.S. and foreign laws and regulations regarding privacy and data protection. Many of these laws and regulations are subject to change and uncertain interpretation, and could result in claims, changes to our business practices, monetary penalties and increased costs of operations, or otherwise could harm our business, financial condition and results of operations.

We are subject to a variety of laws and regulations in the U.S. and abroad regarding privacy and data protection, some of which can be enforced by private parties or government entities and some of which provide for significant penalties for noncompliance. For example, the GDPR allows for a private right of action and imposes stringent data protection requirements on organizations established in the EEA or that offer goods or services to, or monitor the behavior of, individuals in the EEA. The GDPR establishes a robust framework of data subjects' rights and imposes onerous accountability obligations on organizations, with administrative fines for noncompliance ranging from  $\in 10.0$  million to  $\epsilon 20.0$  million or 2% to 4% of annual global revenue, whichever is higher. Such fines are in addition to any civil litigation claims potentially brought by data subjects, including, for example, data subject-led class action claims and injunctions. Furthermore, the CCPA requires new disclosures to California consumers, imposes new rules for collecting or using information about minors, affords California consumers new abilities to opt out of certain disclosures of personal information and also establishes significant penalties for noncompliance. In response to the GDPR and CCPA, we have reviewed and amended our information practices involving EEA data subjects and California-resident consumers, as well as our use of service providers or interactions with other parties to whom we disclose personal information. We cannot yet predict the full impact of the CCPA and its respective implementing regulations on our business or operations, but these laws may require us to further modify our information practices and policies, and to incur substantial costs and expenses in an effort to comply. It also remains unclear what, if any, further modifications will be made to the CCPA and our implementing regulations, or how the statute or rules will be interpreted.

We are also subject to E.U. and UK rules with respect to cross-border transfers of personal data out of the EEA and the UK to "third countries." Recent legal developments in the E.U. have also created complexity and uncertainty regarding transfers of personal data from the EEA to third countries, especially the U.S. In July 2020, the CJEU in *Schrems II* invalidated the E.U.-U.S. Privacy Shield Framework, a mechanism for the transfer of personal data from the EEA to the U.S., and made clear that reliance on standard contractual clauses, an alternative mechanism for the transfer of personal information outside of the EEA, may not be sufficient in all circumstances in which organizations may be required to take supplementary measures. Furthermore, on June 4, 2021, the European Commission published a new set of modular standard contractual clauses which are designed to take into account the CJEU's judgement in *Schrems II* and must be used for all new contracts entered into, and new processing operations undertaken, as of September 2021. The new standard contractual clauses only apply to the transfer of personal data from the EEA to the United Kingdom. Although the European Commission adopted an adequacy decision with respect to the United Kingdom in June 2021, allowing the flow of personal data from the EEA to the United Kingdom to continue, this decision will be regularly reviewed and may be revoked if the United Kingdom diverges from its current adequate data protection laws following Brexit. The UK Information Commissioner's Office has consulted on, and is developing, its own international data transfer requirements, but we may, in addition to other impacts, experience additional costs associated with increased compliance burdens and be required to engage in new contract negotiations with third parties that aid in processing personal data on our behalf or localize certain data.



Data privacy continues to remain a matter of interest to lawmakers and regulators. A number of proposals are pending before federal, state and foreign legislative and regulatory bodies, and additional laws and regulations have been passed but are not yet effective, all of which could materially affect our business. For example, some U.S. states are considering enacting stricter data privacy laws, some modeled on the GDPR, some modeled on the CCPA, and other states are considering potentially imposing completely distinct requirements. The U.S. is considering comprehensive federal privacy legislation, such as the Consumer Online Privacy Rights Act, which would significantly expand elements of the data protection rights and obligations existing within the GDPR and the CCPA to all U.S. consumers. In addition, regulators in the EEA and the United Kingdom are increasingly focusing on compliance with requirements in the online behavioral advertising ecosystem. For example, the EU's institutions are debating the ePrivacy Regulation, which would repeal and replace the current ePrivacy Directive that regulates electronic marketing and use of cookies and tracking technologies, although it will not have effect in the United Kingdom as a result of Brexit. This again introduces the possibility that we will be subject to separate and additional legal regimes with respect to eprivacy, which may result in further costs and may necessitate changes to our business practices. The new guidance and the ePrivacy Regulation would together require extensive disclosure and consent, regulate web beacons and similar technology affecting our ability to use a users' location and other data for personalized advertising, and alter the ability of advertisers to place ads across social media and the web. The current E.U. member states' local guidance in line with GDPR has significantly increased the risk of penalties for breach of the GDPR and law implementing the ePrivacy Directive. Increased regulation of privacy and data protection may lead

Several countries in Europe have also recently issued guidance on the use of cookies and similar tracking technologies that require an additional layer of consent from, and disclosure to, website users for third-party advertising, social media advertising and analytics. In particular, the GDPR and the UK GDPR require opt-in, informed consent for the placement of cookies on a consumer's device, and impose conditions on obtaining valid consent (e.g., a prohibition on pre-checked consents). Regulation of cookies and similar technologies may lead to broader restrictions on our marketing and personalization activities and may negatively impact our efforts to understand users' Internet usage, online shopping and other relevant online behaviors, as well as the effectiveness of our marketing and our business generally. Such regulations, including uncertainties about how well the advertising technology ecosystem can adapt to legal changes around the use of tracking technologies, may have a negative effect on businesses, including ours, that collect and use online usage information for consumer acquisition and marketing. The decline of cookies or other online tracking technologies as a means to identify and target potential purchasers may increase the cost of operating our business and lead to a decline in revenues. In addition, legal uncertainties about the legality of cookies and other tracking technologies may increase regulatory scrutiny and increase potential civil liability under data protection or consumer protection laws. In particular, there has been a notable rise in enforcement activity from supervisory authorities across the EEA in relation to cookies-related violations.

Compliance with existing, not yet effective, and proposed privacy and data protection laws and regulations can be costly and can delay or impede our ability to market and sell our products, impede our ability to conduct business through websites we and our partners may operate, change and limit the way we use consumer information in operating our business, cause us to have difficulty maintaining a single operating model, result in negative publicity, increase our operating costs, require significant management time and attention or subject us to inquiries or investigations, claims or other remedies, including significant fines and penalties or demands that we modify or cease existing business practices. In addition, if our privacy or data security measures fail to comply with applicable current or future laws and regulations, we may be subject to litigation, regulatory investigations and/or enforcement notices requiring us to change the way we use personal data or our marketing practices, fines or other liabilities, as well as negative publicity and a potential loss of business.

# We are subject to the U.S. Foreign Corrupt Practices Act and other anti-corruption laws and anti-money laundering laws. Failure to comply with these laws could subject us to penalties and other adverse consequences.

We are subject to anti-corruption laws, including the U.S. FCPA, the U.S. domestic bribery statute contained in 18 U.S.C. § 201, the U.S. Travel Act and other anti-corruption and anti-money laundering laws that apply in countries where we conduct activities. The FCPA and these anti-corruption laws generally prohibit us and our employees, agents, representatives, business partners and third-party intermediaries from authorizing, promising, offering or providing, directly or indirectly, improper or prohibited payments, or anything else of value, to recipients in the public or private sector in order to obtain or retain business or gain some other business advantage. These laws have been enforced aggressively in recent years and are interpreted broadly. We are also required to comply with all applicable economic and financial sanctions and trade embargoes, and export/import control laws.

We sell our products in several countries outside of the U.S., primarily through distributors. As we increase our international sales, we may engage with additional distributors and third-party intermediaries to sell our products and conduct our business abroad. In addition, we or our third-party intermediaries may have direct or indirect interactions with officials and employees of government agencies or state-owned or -affiliated entities. We can be held liable for the corrupt or other illegal activities of these third-party intermediaries, our employees, representatives, contractors, partners and agents, even if we do not explicitly authorize such activities. While we have mechanisms to identify high-risk individuals and entities before contracting with them, we will be operating in a number of jurisdictions that pose a high risk of potential FCPA violations. We cannot assure you that all of our employees, agents, representatives, business partners or third-party intermediaries will not take actions that violate applicable law, for which we may be ultimately held responsible. As we increase our international sales and business, our risks under these laws may increase.

Some of these anti-corruption laws also require that we keep accurate books and records and maintain internal controls and compliance procedures reasonably designed to prevent any corrupt conduct. While we have policies and procedures to address compliance with those laws, we cannot assure you that none of our employees, agents, representatives, business partners or third-party intermediaries will take actions that violate our policies and applicable law, for which we may be ultimately held responsible. In addition, we cannot predict the nature, scope or effect of future regulatory requirements to which our international operations might be subject or the manner in which existing laws might be administered or interpreted.

Any violations of these anti-corruption laws, or even allegations of such violations, can lead to an investigation and/or enforcement action, which could disrupt our operations, involve significant management distraction and lead to significant costs and expenses, including legal fees. If we, or our employees or agents acting on our behalf, are found to have engaged in practices that violate these laws and regulations, we could suffer severe fines and penalties, profit disgorgement, injunctions on future conduct, securities litigation, bans on transacting government business, delisting from securities exchanges and other consequences that may have a material adverse effect on our business, financial condition and results of operations. In addition, our brand and reputation, our sales activities and/or our stock price could be adversely affected if we become the subject of any negative publicity related to actual or potential violations of anti-corruption, anti-bribery or trade control laws and regulations.

# Government regulation of the Internet and e-commerce is evolving, and unfavorable changes or failure by us to comply with these regulations could substantially harm our business, financial condition and results of operations.

We are subject to general business regulations and laws as well as regulations and laws specifically governing the Internet and e-commerce. Existing and future regulations and laws could impede the growth of the Internet, e-commerce or mobile commerce. These regulations and laws may involve taxes, tariffs, privacy and data security, anti-spam, content protection, electronic contracts and communications, consumer protection, social media marketing, third-party cookies, web beacons and similar technology for online behavioral advertising and gift cards. It is not clear how existing laws governing issues such as property ownership, sales and other taxes and consumer privacy apply to the Internet, as the vast majority of these laws were adopted prior to the advent of the Internet and do not contemplate or address the unique issues raised by the Internet or e-commerce. It is possible that general business regulations and laws, or those specifically governing the Internet or ecommerce, may be interpreted and applied in a manner that is inconsistent from one jurisdiction to another and may conflict with other rules or our practices. We cannot be sure that our practices have complied, comply or will comply fully with all such laws and regulations. Any failure, or perceived failure, by us to comply with any of these laws or regulations could result in damage to our reputation, a loss in business and proceedings or actions against us by governmental entities or others. Any such proceeding or action could hurt our reputation, force us to spend significant amounts in defense of these proceedings, distract our management, increase our costs of doing business, decrease the use of our website by consumers and suppliers and may result in the imposition of monetary liability. We may also be contractually liable to indemnify and hold harmless third parties from the costs or consequences of noncompliance with any such laws or regulations. In addition, it is possible that governments of one or more countries may seek to censor content available on our website or may even attempt to completely block access to our website. Adverse legal or regulatory developments could substantially harm our business. In particular, in the event that we are restricted, in whole or in part, from operating in one or more countries, our ability to retain or increase our consumer base may be adversely affected, and we may not be able to maintain or grow our net sales and expand our business as anticipated.



### **Risks Related to Legal and Regulatory Proceedings**

### We are involved, and may become involved in the future, in disputes and other legal or regulatory proceedings, including an ongoing legal proceeding involving our founders, that, if adversely decided or settled, could materially and adversely affect our business, financial condition and results of operations.

We are, and may in the future become, party to litigation, regulatory proceedings or other disputes. In general, claims made by or against us in disputes and other legal or regulatory proceedings can be expensive and time-consuming to bring or defend against, requiring us to expend significant resources and divert the efforts and attention of our management and other personnel from our business operations. These potential claims include, but are not limited to, personal injury claims, class action lawsuits, intellectual property claims, employment litigation and regulatory investigations and causes of action relating to the advertising and promotional claims about our products. Any adverse determination against us in these proceedings, or even the allegations contained in the claims, regardless of whether they are ultimately found to be without merit, may also result in settlements, injunctions or damages that could have a material adverse effect on our business, financial condition and results of operations.

As an example, a lawsuit was commenced in New York state court on June 27, 2016, captioned Joseph v. Rassi, et al., Case No. 510914/2016 (N.Y. Sup. Ct. Oct. 6, 2016) in which the plaintiff has asserted claims against founders Mazdack Rassi, Erez Shternlicht and Moishe Mana, as well as against Legs Media LLC, Milk Agency, LLC, Milk Makeup Holdings, LLC, Milk Makeup Management, LLC, Milk Studios, LLC, Milk and Scott Sassa. Plaintiff alleges that Rassi, Shternlicht, and Mana breached the duty they owed to Legs Media by misappropriating its "corporate opportunity" related to the Milk Makeup concept for their own benefit. There is a parallel proceeding in Delaware Court of Chancery, captioned Mana v. Joseph, Civil Action No. 12715 (Del. Ch. Sept. 2, 2016) in which Rassi, Mana, Shternlicht, Legs Media, LLC, Milk Studios, LLC, Milk Agency, LLC have asserted various claims against Joseph and, among other things, are seeking declaratory judgment that Joseph has no ownership interest in Milk Studios, LLC or Milk. The Delaware litigation is currently stayed pending developments in the New York litigation. On April 13, 2022, Joseph filed a Motion for Injunctive Relief and to Compel Emergency Discovery seeking an order directing the defendants to produce certain documents related to the Milk Transaction and enjoining the parties to the Milk Transaction from completing the Milk Transaction until twenty-one (21) days after the defendants produce requested documents, allegedly to provide Joseph with sufficient time to determine whether to seek additional relief, including potentially a permanent injunction. Plaintiff's application for an order to show cause was rejected, for failure to pay the requisite fee to the court, before the motion was heard. It was never refiled, and has now been obviated by the consummation of the Business Combination.

Although Milk's management believes these allegations are without merit and the possibility of a material impact on its financial conditions or results of operation is remote, and Milk intends to defend vigorously against such allegations, any adverse determination against the founders, Milk or its affiliates in these proceedings, or even the allegations contained in the claims, regardless of whether they are ultimately found to be without merit, may result in distractions to management, reputational harm, injunctive relief, settlement costs, damages and/or defense costs that could adversely affect our business operations and financial condition.

#### We may be required to recall products and may face product liability claims, either of which could result in unexpected costs and damage our reputation.

We sell products for human use. Our products intended for use as cosmetics are not generally subject to pre-market approval or registration processes, so we cannot rely upon a government safety panel to qualify or approve our products for use. A product may be safe for the general population when used as directed but could cause an adverse reaction for a person who has a health condition or allergies, or who is taking a prescription medication. If we discover that any of our products are causing adverse reactions, we could suffer adverse publicity or regulatory/government sanctions.

Potential product liability risks may arise from the testing, manufacture and sale of our products, including that the products fail to meet quality or manufacturing specifications, contain contaminants, include inadequate instructions as to their proper use, include inadequate warnings concerning side effects and interactions with other substances or for persons with health conditions or allergies, or cause adverse reactions or side effects. Product liability claims could increase our costs, and adversely affect our business, financial condition and results of operations. As we continue to offer an increasing number of new products, our product liability risk may increase. It may be necessary for us to recall products that do not meet approved specifications or because of the side effects resulting from the use of our products, which would result in adverse publicity, potentially significant costs in connection with the recall and could have a material adverse effect on our business, financial condition and results of operations.

In addition, plaintiffs in the past have received substantial damage awards from other cosmetic and drug companies based upon claims for injuries allegedly caused by the use of their products. Although we currently maintain general liability and product liability insurance, any claims brought against us may exceed our existing or future insurance policy coverage or limits. In addition, there may be liability risks, including, without limitation, product liability risks, for which we do not maintain or procure insurance coverage or for which the insurance coverage may not cover or be adequate. To the extent that any judgment against us that is in excess of our policy limits or is not covered by our insurance policies, the judgment would have to be paid from our cash reserves, which would reduce our capital resources. In addition, we may be required to pay higher premiums and accept higher deductibles in order to secure adequate insurance coverage in the future. Further, we may not have sufficient capital resources to pay a judgment, in which case our creditors could levy against our assets. Any product liability claim or series of claims brought against us could harm our business significantly, particularly if a claim were to result in adverse publicity or damage awards that are in excess of our insurance policy limits or not covered, in whole or in part, by our insurance policies.

### **Risks Related to Milk's Intellectual Property**

# If we are unable to protect our intellectual property, the value of our brand and other intangible assets may be diminished, and our business may be adversely affected.

We rely on a combination of trademark, copyright, trade secret, trade dress, patent and other laws protecting proprietary rights, nondisclosure and confidentiality agreements and other practices to protect our brand and proprietary information, formulas, technologies and processes. Our trademarks are valuable assets that support our brand and consumers' perception of our products. Although we have certain existing and pending trademark registrations for our brand in the U.S. and in some of the foreign countries in which we operate, we may not be successful in asserting trademark or trade name protection in all jurisdictions. We also have not applied for trademark protection for all of our marks or in all relevant foreign jurisdictions and cannot be certain whether our pending trademark applications will be approved in full, modifications or at all. We rely on common law trademark protection, oppose our trademark applications domestically or abroad, or otherwise challenge our use of the trademarks. In the event that our trademarks are successfully challenged, we could be forced to rebrand our products in some parts of the world, which could result in the loss of brand recognition and could require us to devote resources to advertising and marketing new brands.

Additionally, we may not be able to protect our intellectual property rights throughout the world. Filing, prosecuting and defending intellectual property in all countries throughout the world would be prohibitively expensive, and our intellectual property rights in some countries outside the U.S. can be less extensive than those in the U.S. In addition, the laws of some foreign countries do not protect intellectual property rights to the same extent as federal or state laws in the U.S. Consequently, we may not be able to prevent third parties from utilizing our intellectual property in all countries outside the U.S., or from selling or importing products similar to ours in and into the U.S. or other jurisdictions. Competitors may use our intellectual property in jurisdictions where we have not obtained protection to develop their own products and, further, may export otherwise infringing products to territories where we have protection, but enforcement is not as strong as that in the U.S. These products may compete with our products, and our intellectual property rights may not be effective or sufficient to prevent them from competing.

In addition, while it is our policy to require our employees who may be involved in the conception or development of intellectual property to execute agreements assigning such intellectual property to us, we may be unsuccessful in executing such an agreement with each party who in fact conceives or develops intellectual property that we regard as our own. Our assignment agreements may not be self-executing or may be breached, and we may be forced to bring claims against third parties, or defend claims third parties may bring against us, to determine the ownership of what we regard as our intellectual property. We may be subject to claims challenging the inventorship or ownership of our intellectual property. We also may be subject to claims that former employees, contractors or other third parties have an ownership interest in our intellectual property. Litigation may be necessary to defend against these and other claims challenging inventorship or ownership. If we fail in defending any such claims, in addition to paying monetary damages, we may lose valuable intellectual property rights. Such an outcome could have a material adverse effect on our business. Even if we are successful in defending against such claims, litigation could result in substantial costs and distraction to management and other employees.

We also rely upon unpatented trade secrets and know-how and continuing technological innovation to develop and maintain our competitive position, which we seek to protect, in part, through confidentiality agreements with our employees and our collaborators and consultants. It is possible that technology relevant to our business will be developed independently by a person that is not a party to such an agreement, and that person could be an employee of or otherwise associated with one of our competitors. Furthermore, if the employees and consultants who are parties to these agreements breach or violate the terms of these agreements, we may not have adequate remedies for or sufficient resources to litigate any such breach or violation, and we could lose our trade secrets through such breaches or violations. Further, our trade secrets could otherwise become known or independently discovered by our competitors. If we are unable to obtain, maintain and enforce intellectual property protection directed to our technology and any future technologies that we develop, others may be able to make, use, import or sell products that are the same or substantially the same as ours, which could adversely affect our ability to compete in the market.

We may not be able to correctly estimate or control our future operating expenses in relation to obtaining intellectual property, enforcing intellectual property and/or defending intellectual property, which could affect operating expenses. Our operating expenses may fluctuate significantly in the future as a result of a variety of factors, including the costs of preparing, filing, prosecuting, defending, and enforcing intellectual property claims and other intellectual property-related costs, including adverse proceedings (such as litigation) costs.

If we fail to protect our intellectual property or other proprietary rights, our business, financial condition and results of operations may be materially and adversely affected.

# Our success depends on our ability to operate our business without infringing, misappropriating or otherwise violating the trademarks, patents, copyrights and other proprietary rights of third parties.

Our commercial success depends in part on our ability to operate without infringing, misappropriating or otherwise violating the trademarks, patents, copyrights, trade secrets and other proprietary rights of others. We cannot be certain that the conduct of our business does not and will not infringe, misappropriate or otherwise violate such rights. From time to time, we receive allegations of trademark or patent infringement, and third parties have filed claims against us with allegations of intellectual property infringement. In addition, third parties may involve us in intellectual property disputes as part of a business model or strategy to gain competitive advantage.

To the extent we gain greater visibility and market exposure as a public company or otherwise, we may also face a greater risk of being the subject of such claims and litigation. For these and other reasons, third parties may allege that our products or activities infringe, misappropriate or otherwise violate their trademark, patent, copyright or other proprietary rights. Defending against allegations and litigation could be expensive, occupy significant amounts of time, divert management's attention from other business concerns and have an adverse impact on our ability to bring products to market. In addition, if we are found to infringe, misappropriate or otherwise violate third-party trademark, patent, copyright or other proprietary rights, our ability to use our brands to the fullest extent may be limited, we may need to obtain a license, which may not be available on commercially reasonable terms, or at all, or we may need to redesign or rebrand our marketing strategies or products, which may not be possible.



We may also be required to pay substantial damages or be subject to an order prohibiting us and our retailers from importing or selling certain products or engaging in certain activities. Our inability to operate our business without infringing, misappropriating or otherwise violating the trademarks, patents, copyrights and proprietary rights of others could have a material adverse effect on our business, financial condition and results of operations.

# If we are involved in intellectual property claims and litigation, the proceedings may divert our resources and subject us to significant liability for damages, substantial litigation expense and the loss of our proprietary rights.

In order to protect or enforce our intellectual property rights, we may initiate litigation. In addition, others may initiate litigation related to intellectual property against us. Companies against whom we might initiate litigation or who might initiate litigation against us may be better able to sustain the costs of litigation because they have substantially greater resources. We may become subject to interference or opposition proceedings conducted in patent and trademark offices to determine the priority of inventions or trademarks.

Litigation may be necessary for us to assert or defend against infringement claims or to enforce our intellectual property rights. Our involvement in intellectual property claims and litigation could:

- divert existing management, scientific and financial resources;
- subject us to significant liabilities;
- result in a ruling that allows our competitors to market competitive products without obtaining a license from us;
- require us to enter into royalty or licensing agreements, which may not be available on terms acceptable to us, if at all; or
- force us to discontinue selling or modify our products, or to develop new products or to rebrand our products.

If any of these events occurs, our business will be materially and adversely affected.

### **Risks Related to Marketing Activities**

#### Use of social media may materially and adversely affect our reputation or subject us to fines or other penalties.

We rely to a large extent on our online presence to reach consumers, and we, along with our retailers, offer consumers the opportunity to rate and comment on our products on e-commerce websites. Negative commentary or false statements regarding us or our products may be posted on these e-commerce websites or social media platforms and may harm our reputation or business. Our target consumers often value readily available information and often act on such information without further investigation and without regard to its accuracy. The harm may be immediate without affording us an opportunity for redress or correction. In addition, we may face claims relating to information that is published or made available through the interactive features of our e-commerce website. For example, we may receive third-party complaints that the comments or other content posted by users on our platforms infringe third-party intellectual property rights or otherwise infringe the legal rights of others. While the Communications Decency Act and Digital Millennium Copyright Act generally protect online service providers from claims of copyright infringement or other legal liability for the self-directed activities of its users, if it were determined that we did not meet the relevant safe harbor requirements under either law, we could be exposed to claims related to advertising practices, defamation, intellectual property rights, rights of publicity and privacy, and personal injury torts. We could incur significant costs investigating and defending such claims and, if we are found liable, significant damages. If any of these events occur, our business, financial condition and results of operations could be materially and adversely affected.

We also use third-party social media platforms as marketing tools. For example, we maintain Snapchat, Facebook, TikTok, Instagram and YouTube accounts. As e-commerce and social media platforms continue to rapidly evolve, we must continue to maintain a presence on these platforms and establish a presence on new or emerging popular social media platforms. If we are unable to cost-effectively use social media platforms as marketing tools, our ability to acquire new consumers and our financial condition may suffer. Furthermore, as laws and regulations rapidly evolve to govern the use of these platforms and devices, the failure by us, our employees or third parties acting at our direction to abide by applicable laws and regulations in the use of these platforms and devices could subject us to regulatory investigations, class action lawsuits, liability, fines or other penalties and could have a material adverse effect on our business, financial condition and results of operations.

In addition, an increase in the use of social media for product promotion and marketing may cause an increase in the burden on us to monitor compliance of such materials and increase the risk that such materials could contain problematic product or marketing claims in violation of applicable regulations.

#### Our business could be negatively impacted by corporate citizenship and sustainability matters.

There is an increased focus from certain investors, retailers, consumers, employees and other stakeholders concerning corporate citizenship and sustainability matters. From time to time, we may announce certain initiatives, including goals, regarding our focus areas, which include environmental matters, packaging, responsible sourcing and social investments. We could fail, or be perceived to fail, in our achievement of such initiatives or goals, or we could fail in accurately reporting our progress on such initiatives and goals. In addition, we could be criticized for the scope of such initiatives or goals or perceived as not acting responsibly in connection with these matters. Any such matters, or related corporate citizenship and sustainability matters, could have a material adverse effect on our business, financial condition and results of operations.

### Our business could be negatively impacted by reputational attacks on our brand, founders or employees, whether founded or unfounded.

Some of our co-founders and employees maintain public profiles and could be subject to attacks in the media or on social media, whether founded or unfounded, which could negatively impact our brand reputation and potentially negatively impact our sales.

### **Risks Related to Waldencast**

Unless the context otherwise requires, all references in this subsection to the "Company," "we," "us" or "our" refer to Waldencast plc.

#### **Risks Related to the Company**

### We may make investments into or acquire other companies, which could divert our management's attention, result in dilution to our shareholders and otherwise disrupt our operations, and we may have difficulty integrating any such acquisitions successfully or realizing the anticipated benefits therefrom, any of which could have an adverse effect on our business, financial condition and results of operations.

As part of our business strategy, we may seek to acquire or invest in businesses that we believe could complement or expand our existing and future offerings or otherwise offer growth opportunities. The success of any attempts to grow our business through acquisitions to complement our business depends in part on the availability of, our ability to identify and our ability to engage and pursue suitable acquisition candidates. We may not be able to find suitable acquisition candidates, and we may not be able to complete acquisitions on favorable terms, if at all. If we do complete future acquisitions, we cannot assure you that they will ultimately strengthen our competitive position or that they will be viewed positively by customers, financial markets or investors.

The pursuit of potential acquisitions may divert the attention of management and cause us to incur various expenses in identifying, investigating and pursuing suitable acquisitions, whether or not they are consummated, and the costs incurred likely would not be recoverable. In addition, we have limited experience in acquiring other businesses and may have difficulty integrating acquired businesses or assets, or otherwise realizing any of the anticipated benefits of acquisitions. If we acquire additional businesses, we may not be able to integrate the acquired operations and technologies successfully, or effectively manage the combined business following the acquisition. Integration may prove to be difficult due to the necessity of integrating personnel with disparate business backgrounds, different geographical locations and who may be accustomed to different corporate cultures. Additionally, with multiple business combinations, we could face additional risks, including additional burdens and costs with respect to possible multiple negotiations and due diligence investigations (if there are multiple sellers) and the additional risks associated with the subsequent assimilation of the operations and services or products of multiple acquired companies with different businesses in a single operating business.



We also may not achieve the anticipated benefits from any acquired business due to a number of factors, including:

- inability to integrate or benefit from acquired technologies or services in a profitable manner;
- unanticipated costs or liabilities, including legal liabilities, associated with any such acquisition;
- difficulty converting the customers of an acquired business into our current and future offerings;
- diversion of management's attention or resources from other business concerns;
- adverse effects on our existing business relationships with customers, members or strategic partners as a result of the acquisition;
- complexities associated with managing the geographic separation of acquired businesses and consolidating multiple physical locations;
- coordination of product development and sales and marketing functions;
- the potential loss of key employees;
- acquisition targets not having as robust internal controls over financial reporting as would be expected of a public company;
- becoming subject to new regulations as a result of an acquisition, including if we acquire a business serving customers in a regulated industry or acquire a
  business with customers or operations in a country in which we do not already operate;
- possible cash flow interruption or loss of revenue as a result of transitional matters; and
- use of substantial portions of our available cash to consummate an acquisition.

We may issue equity securities or incur indebtedness to pay for any such acquisition or investment, which could adversely affect our business, financial condition or results of operations. Any such issuances of additional capital stock may cause shareholders to experience significant dilution of their ownership interests and the per share value of our ordinary shares to decline.

### We may face risks related to companies in the beauty and skincare industries.

We may be subject to, and possibly adversely affected by, the following risks:

- an inability to compete effectively in a highly competitive environment with many incumbents having substantially greater resources, which may therefore
  have the ability to spend more aggressively than us on advertising, promotions and/or marketing activities and have more flexibility than us to respond to
  changing business and economic conditions;
- an inability to manage rapid change, increasing consumer expectations and growth;

- an inability to build strong brand identity and improve subscriber or customer satisfaction and loyalty;
- decreases in consumer spending or in retailer and consumer confidence and demand for skincare and beauty products on our platform;
- a reliance on proprietary technology to provide services and to manage our operations, and the failure of this technology to operate effectively, or our failure
  to use such technology effectively;
- an inability to deal with our subscribers' or customers' privacy concerns;
- an inability to attract and retain subscribers or customers;
- an inability to license or enforce intellectual property rights on which our business may depend;
- any significant disruption in our computer systems or those of third parties that we would utilize in our operations;
- an inability by us, or a refusal by third parties, to license content to us upon acceptable terms;
- potential liability for negligence, copyright, trademark infringement or state consumer fraud or other claims based on the nature and content of materials that we may distribute;
- competition for advertising revenue;
- competition for the leisure and entertainment time and discretionary spending of subscribers or customers, which may intensify in part due to advances in technology and changes in consumer expectations and behavior;
- competition for consumer recognition and market share with products that have achieved significant national and international brand name recognition and consumer loyalty;
- disruption or failure of our networks, systems or technology as a result of computer viruses, "cyber-attacks," misappropriation of data or other malfeasance, as well as outages, natural disasters, terrorist attacks, accidental releases of information or similar events;
- an inability to obtain necessary hardware, software and operational support;
- reliance on third-party manufacturers, distributors, vendors or other service providers;
- changes in consumer preferences, volatility in the prices of raw materials and competition in the retail market;
- increased and evolving oversight by federal, state, local and/or foreign regulatory authorities, which may require us to reformulate or discontinue certain
  products or revise product packaging, labeling or promotional claims; and
- an inability to obtain or retain licenses on which our business may depend.

Any of the foregoing could have an adverse impact on our operations. See the sections entitled "—*Risks Related to Obagi*" and "—*Risks Related to Milk*" for a discussion of the risks Obagi and Milk, respectively, face related to companies in their respective industries.

# We are subject to risks related to our dependency on our directors and officers and on key personnel, employees and independent contractors of Obagi and Milk, including highly skilled technical experts, as well as risks related to attracting, retaining and developing human capital in a highly competitive market.

Our operations are dependent upon a relatively small group of individuals and in particular, Michel Brousset and Hind Sebti. We believe that our success depends on the continued service of our directors and officers, at least until we have completed our initial business combination. The unexpected loss of the services of one or more of our directors or officers could have a detrimental effect on us.

Additionally, our success and future growth depend upon the continued services of Obagi's and Milk's management teams and other key employees and independent contractors, including highly skilled technical experts. From time to time, there may be changes in our management team resulting from the hiring or departure of executives, key employees and independent contractors, which could disrupt our business. The loss of one or more members of our, Obagi's or Milk's management teams, key employees or independent contractors could harm our business, and we may not be able to find adequate replacements. We may not be able to retain the services of any members of our, Obagi's or Milk's senior management teams, key employees or independent contractors, including highly skilled experts. See the sections entitled "*—Risks Related to Obagi—General Risk Factors Related to Obagi —If we lose key personnel or are unable to attract and retain other qualified personnel, we may be unable to execute our business plan and our business would be materially adversely affected" and "<i>—Risks Related to Milk — Risks Related to Milk & Business and Industry—Our success depends, in part, on the quality, efficacy and safety of our products*" for a further discussion of risks related to Obagi's and Milk's, respectively, ability to attract and retain qualified personnel.

In addition, prospective and existing employees and independent contractors often consider the value of the equity awards they receive in connection with their employment. If the perceived value of our equity awards declines, experiences significant volatility or increases such that prospective employees or independent contractors believe there is limited or less upside to the value of such equity awards, it may adversely affect our ability to recruit and retain key employees and independent contractors. If we fail to attract new personnel or fail to retain and motivate our current personnel, our business and future growth prospects would be harmed.

Although we currently maintain directors' and officers' liability insurance coverage, such coverage may not be sufficient to cover the types or extent of claims or loss that may be incurred or received. Our insurance coverage may not be sufficient to protect us from any loss now or in the future and we may not be able to successfully claim our losses under our current insurance policy on a timely basis, or at all. Our inability to obtain and maintain appropriate insurance coverage could cause a substantial business disruption, adverse reputational impact and regulatory scrutiny.

If we incur any loss that is not covered by our directors' and officers' liability insurance policy, or the compensated amount is significantly less than our actual loss, our business, financial condition and results of operations could be materially and adversely affected.

See the section entitled "—Risks Related to Obagi—Risks Related to Legal and Regulatory Matters—Product liability lawsuits could divert our resources, result in substantial liabilities and reduce the commercial potential of our products" for a discussion of Obagi's liability insurance and the sections entitled "—Risks Related to Milk—Risks Related to Milk's Business Operations—The design, development, manufacture and sale of our products involve the risk of product liability and other claims by consumers and other third parties, and our insurance may be insufficient to cover any such claims" and "—Risks Related to Milk—Risks Related to Legal and Regulatory Proceedings—We may be required to recall products and may face product liability claims, either of which could result in unexpected costs and damage our reputation" for a discussion of Milk's liability insurance.

### We may be exposed to unknown or contingent liabilities and may be required to subsequently take write-downs or write-offs, restructuring and impairment or other charges that could have a significant negative effect on our financial condition, results of operations and the price of our securities, which could cause you to lose some or all of your investment.

We cannot assure you that the due diligence conducted in relation to Obagi and Milk has identified all material issues or risks associated with Obagi and Milk, their businesses or the industries in which they compete.

Furthermore, we cannot assure you that factors outside of Obagi's, Milk's and our control will not later arise. As a result of these factors, we may be exposed to liabilities and incur additional costs and expenses and we may be forced to later write down or write off assets, restructure our operations, or incur impairment or other charges that could result in our reporting losses. Even if our due diligence has identified certain risks, unexpected risks may arise and previously known risks may materialize in a manner not consistent with our preliminary risk analysis. If any of these risks materialize, this could have a material adverse effect on our financial condition and results of operations and could contribute to negative market perceptions about our securities. Additionally, we have no indemnification rights against Obagi or Obagi Shareholders under the Obagi Merger Agreement or against Milk or the Milk Members under the Milk Equity Purchase Agreement.

Accordingly, our shareholders or warrant holders could suffer a reduction in the value of their securities. Such shareholders and warrant holders are unlikely to have a remedy for such reduction in value unless they are able to successfully claim that the reduction was due to the breach by our directors or officers of a duty of care or other fiduciary duty owed to them, or if they are able to successfully bring a private claim under securities laws that the registration statement or proxy statement/prospectus relating to the Business Combination contained an actionable material misstatement or material omission.

# The historical financial results of Obagi and Milk and unaudited pro forma financial information included elsewhere in this prospectus may not be indicative of our actual financial position or results of operations would have been.

The historical financial results of Obagi and Milk included in this prospectus do not reflect the financial condition, results of operations or cash flows each would have achieved as a standalone company during the periods presented or those we will achieve in the future. This is primarily the result of the following factors: (i) we have incurred and will incur additional ongoing costs as a result of the Business Combination, including costs related to public company reporting, investor relations and compliance with the Sarbanes-Oxley Act; and (ii) our capital structure is different from that reflected in Obagi's and Milk's historical financial statements. Our financial condition and future results of operations could be materially different from amounts reflected in its historical financial statements included elsewhere in this prospectus, so it may be difficult for investors to compare our future results to historical results or to evaluate its relative performance or trends in its business.

Similarly, the unaudited pro forma financial information is presented for illustrative purposes only and has been prepared based on a number of assumptions and does not reflect the costs of any integration activities or cost savings or synergies that may be achieved as a result of the Business Combination. The unaudited pro forma financial statements are not necessarily indicative of what the combined company's balance sheet or statement of operations actually would have been had the Business Combination been completed as of the dates indicated, nor do they purport to project the future financial position or operating results of the combined company. The actual financial position and results of operations may differ significantly from the pro forma amounts reflected herein due to a variety of factors. See the section entitled "Unaudited Pro Forma Condensed Combined Financial Information."

### Our operations may be materially adversely affected by the COVID-19 pandemic and other events.

The COVID-19 pandemic has resulted, and other infectious diseases could result, in a widespread health crisis that has, and could continue to, adversely affect the economies and financial markets worldwide, business operations and the conduct of commerce generally, which could be materially and adversely affect the business of us, Obagi or Milk. The extent of such impact will depend on future developments, which are highly uncertain and cannot be predicted, including new information that may emerge concerning the severity of COVID-19, the development of a more infectious or lethal mutation of the COVID-19 virus, and the actions to contain COVID-19 or treat its impact, among others.

The disruptions posed by COVID-19 have continued, and other matters of global concern may continue, for an extensive period of time, and if Obagi or Milk is unable to recover from business disruptions due to COVID-19 or other matters of global concern on a timely basis, our financial condition and results of operations may be materially adversely affected. Although the impact of COVID-19 on Obagi's manufacturing and supply chain to date has not been material, temporary or permanent closures of Obagi's direct and indirect suppliers could result in adverse effects to its supply chain and has resulted in and could continue to result in adverse effects to Milk's supply chain, and other supply chain disruptions could occur, which might adversely affect the ability of Obagi and Milk to procure sufficient inventory to support customer orders. Each of us, Obagi and Milk may also incur additional costs due to delays caused by COVID-19, which could adversely affect our financial condition and results of operations. See the section entitled "*—Risks Related to Obagi —Risks Related to Obagi's Business and Industry —Public health emergencies, epidemics or pandemics, such as COVID-19, have had, and could in the future have, an adverse impact on our operations and financial condition*" for a further discussion of the risks of COVID-19 with respect to Obagi and the section entitled "*—Risks Related to Milk-Risks Related to Milk-Risks Related to Milk's Business and Industry*—Due to the impact of COVID-19, or other external factors beyond our control, we may experience difficulty sourcing, manufacturing or supplying our products which would in turn decrease our momentum and net sales and profit potential" for a further discussion of the risks of COVID-19 with respect to Milk.



#### Global or regional conditions may adversely affect our business.

Adverse changes in global or regional economic conditions periodically occur, including recession or slowing growth, changes, or uncertainty in fiscal, monetary or trade policy, higher interest rates, tighter credit, inflation, lower capital expenditures by businesses, increases in unemployment and lower consumer confidence and spending. Adverse changes in economic conditions can harm global business and adversely affect our business. Such adverse changes could result from geopolitical and security issues, such as armed conflict and civil or military unrest, political instability, human rights concerns and terrorist activity, catastrophic events such as natural disasters and public health issues (including the COVID-19 pandemic), supply chain interruptions, new or revised export, import or doing-business regulations, including trade sanctions and tariffs or other global or regional occurrences.

In particular, in response to Russia's invasion of Ukraine, the North Atlantic Treaty Organization deployed additional military forces to eastern Europe, and the United States, the European Union, and several other countries are imposing far-reaching sanctions and export control restrictions on Russian entities and individuals, including the removal of certain financial institutions from the Society for Worldwide Interbank Financial Telecommunication payment system. Although the length and impact of the ongoing military conflict in Ukraine is highly unpredictable, the conflict could lead to market disruptions, including significant volatility in commodity prices, credit and capital markets, as well as supply chain interruptions. Additionally, Russian military actions and the resulting sanctions could adversely affect the global economy and financial markets and lead to instability and lack of liquidity in capital markets, particularly if current or new sanctions continue for an extended period of time or if geopolitical tensions result in expanded military operations on a global scale. In addition, the invasion of Ukraine by Russia, and the impact of sanctions against Russia and the potential for retaliatory acts from Russia, could result in increased cyberattacks against U.S. companies.

Additionally, tensions between the United States and China have led to increased tariffs and trade restrictions. The United States has imposed economic sanctions on certain Chinese individuals and entities and restrictions on the export of U.S.-regulated products and technology to certain Chinese technology companies. These and other global and regional conditions may adversely impact our business.

Any of the foregoing factors may have the effect of heightening many of the other risks described in the "Risk Factors" section of this prospectus.

## Changes in laws or regulations, or how such laws or regulations are interpreted or applied, or a failure to comply with any laws and regulations, may adversely affect our business and results of operations.

We are subject to laws and regulations enacted by national, regional and local governments. In particular, we are required to comply with certain SEC and other legal requirements. Compliance with, and monitoring of, applicable laws and regulations may be difficult, time consuming and costly. A failure to comply with applicable laws or regulations, as interpreted and applied, could have a material adverse effect on our business and results of operations. In addition, those laws and regulations and their interpretation and application may change from time to time, including as a result of changes in economic, political, social and government policies, and those changes could have a material adverse effect on our business and results of operations.

# We have identified a material weakness in our internal control over financial reporting. If we are unable to develop and maintain an effective system of internal control over financial reporting, we may not be able to accurately report its financial results in a timely manner, which may adversely affect investor confidence in us and materially and adversely affect our business and operating results.

In connection with the preparation of our financial statements as of September 30, 2021, we reevaluated the classification of our Class A ordinary shares subject to possible redemption. After consultation with our advisors and discussion with our independent registered public accounting firm, our management and our audit committee concluded that the previously issued financial statements as of March 18, 2021, March 31, 2021 and June 30, 2021 and for the periods from January 1, 2021 through March 31, 2021, and the three months and six months ended June 30, 2021 should be restated to report all Class A ordinary shares subject to possible redemption as temporary equity. In addition, we identified a deficiency in our accounting for warrants, which resulted in the restatement of our audited opening balance sheet as of March 18, 2021. We determined that these deficiencies constituted a material weakness in accounting for complex financial instruments.



A material weakness is a deficiency, or a combination of deficiencies, in internal control over financial reporting such that there is a reasonable possibility that a material misstatement of our annual or interim financial statements will not be prevented, or detected and corrected on a timely basis. Based on the material weakness as described above, our management has concluded that our internal control over financial reporting was not effective as of June 30, 2022.

Effective internal controls are necessary for us to provide reliable financial reports and prevent fraud. We have taken a number of measures to remediate the material weaknesses, and continue to evaluate steps to remediate the material weakness. However, these remediation measures may be time consuming and costly and there is no assurance that these initiatives will ultimately have the intended effects. If we are unable to remediate our material weakness in a timely manner or we identify additional material weaknesses, we may be unable to provide required financial information in a timely and reliable manner and we may incorrectly report financial information. If our financial statements are not filed on a timely basis, we could be subject to sanctions or investigations by Nasdaq, the SEC or other regulatory authorities. Failure to timely file would cause us to be ineligible to utilize short form registration statements on Form F-3 or Form F-4, which may impair our ability to obtain capital in a timely fashion, to execute our business strategies or issue shares to effect an acquisition. If any of these events were to occur, it could have a material adverse effect on our business.

In addition, the existence of material weaknesses or a significant deficiency in internal control over financial reporting could adversely affect our reputation or investor perceptions of us, which could have a negative effect on the trading price of our securities.

We can provide no assurance that the measures we have taken and plans to take in the future will remediate the material weakness identified or that any additional material weaknesses or restatements of financial results will not arise in the future due to a failure to implement and maintain adequate internal control over financial reporting. In addition, even if we are successful in strengthening its controls and procedures, in the future those controls and procedures may not be adequate to prevent or identify irregularities or errors or to facilitate the fair presentation of its financial statements.

#### We may face litigation and other risks as a result of the material weakness in our internal control over financial reporting.

As a result of such material weakness describe above, and other matters raised or that may in the future be raised by the SEC, we face potential litigation or other disputes which may include, among others, claims invoking the federal and state securities laws, contractual claims or other claims arising from the material weakness in our internal control over financial reporting and the preparation of our financial statements. As of the date of this prospectus, we have no knowledge of any such litigation or dispute. However, we can provide no assurance that such litigation or dispute will not arise in the future. Any such litigation or dispute, whether successful or not, could have a material adverse effect on our business, results of operations and financial condition.

#### Our warrants are accounted for as liabilities and the changes in value of our warrants could have a material effect on our financial results.

On April 12, 2021, the Acting Director of the Division of Corporation Finance and Acting Chief Accountant of the SEC together issued a statement regarding the accounting and reporting considerations for warrants issued by SPACs entitled "*Staff Statement on Accounting and Reporting Considerations for Warrants Issued by Special Purpose Acquisition Companies ("SPACs")*" (the "SEC Statement"). Specifically, the SEC Statement focused on certain settlement terms and provisions related to certain tender offers following a Business Combination, which terms are similar to those contained in the warrant agreement governing our warrants. As a result of the SEC Statement, we reevaluated the accounting treatment of our 11,500,000 public warrants and 5,933,333 private placement warrants and determined to classify the warrants as derivative liabilities measured at fair value, with changes in fair value each period reported in earnings.

As a result, included on our balance sheet as of June 30, 2022 contained elsewhere in this prospectus are derivative liabilities related to embedded features contained within our warrants. ASC Topic 815, *Derivatives and Hedging* ("ASC 815"), provides for the remeasurement of the fair value of such derivatives at each balance sheet date, with a resulting non-cash gain or loss related to the change in the fair value being recognized in earnings in the statement of operations. As a result of the recurring fair value measurement, our financial statements and results of operations may fluctuate quarterly based on factors which are outside of our control. Due to the recurring fair value measurement, we expect that we will recognize non-cash gains or losses on our warrants each reporting period and that the amount of such gains or losses could be material.

## Foreign currency exchange rate fluctuations and restrictions on the repatriation of cash could adversely affect our results of operations, financial position and cash flows.

Our business is exposed to fluctuations in exchange rates. Although our reporting currency is the U.S. dollar, we operate in different geographical areas and transact in a range of currencies in addition to the U.S. dollar, such as the British pound, the Canadian dollar, the Chinese yuan and the E.U. euro. As a result, movements in exchange rates may cause our revenue and expenses to fluctuate, impacting our profitability, financial position and cash flows. Future business operations and opportunities, including any continued expansion of our business outside the U.S., may further increase the risk that cash flows resulting from these activities may be adversely affected by changes in currency exchange rates. In the event we are unable to offset these risks, there may be a material adverse impact on our business and operations. In appropriate circumstances where we are unable to naturally offset our exposure to these currency risks, we may enter into derivative transactions to reduce such exposures. Even where we implement hedging strategies to mitigate foreign currency risk, these strategies might not eliminate our exposure to foreign exchange rate fluctuations. Nevertheless, exchange rate fluctuations may either increase or decrease our revenues and expenses as reported in U.S. dollars. Moreover, foreign governments may restrict transfers of cash out of the country and control exchange rates. There can be no assurance that we will be able to repatriate earnings generated, or cash held, by us and our subsidiaries due to exchange control restrictions or the requirements to hold cash locally to meet regulatory solvency requirements. This could have a material adverse effect on our business, financial condition and results of operations? For a discussion of risks related to Milk's *Financial Condition—Fluctuations in currency exchange rates may negatively affect our financial condition and results of operations*?

## We are subject to the U.K. Bribery Act, the U.S. Foreign Corrupt Practices Act and other anti-corruption laws and anti-money laundering laws. Failure to comply with these laws could subject us to penalties and other adverse consequence.

Our operations are subject to anti-corruption laws, including the Bribery Act, the FCPA, the U.S. domestic bribery statute contained in 18 U.S.C. § 201, the U.S. Travel Act, and other anti-corruption laws and anti-money laundering laws that apply in countries where we conduct activities. The Bribery Act, the FCPA and these other anti-corruption laws generally prohibit us and our employees, agents, representatives, business partners, and third-party intermediaries from authorizing, promising, offering, or providing, directly or indirectly, improper or prohibited payments, or anything else of value, to recipients in the public or private sector in order to obtain or retain business or gain some other business advantage. These laws have been enforced aggressively in recent years and are interpreted broadly. Under the Bribery Act, we may also be liable for failing to prevent a person associated with us from committing a bribery offense. Additionally, we are required to comply with all applicable economic and financial sanctions and trade embargoes, and export/import control laws.

We have international activities and sometimes leverage third parties to sell our products and conduct our business abroad. We, our employees, agents, representatives, business partners or third-party intermediaries may have direct or indirect interactions with officials and employees of government agencies or stateowned or affiliated entities. We can be held liable for the corrupt or other illegal activities of these third-party intermediaries, our employees, representatives, contractors, partners, and agents, even if we do not explicitly authorize such activities. While we have mechanisms to identify high-risk individuals and entities before contracting with them, we will be operating in a number of jurisdictions that pose a high risk of potential Bribery Act or FCPA violations. We cannot assure you that all of our employees, agents, representatives, business partners or third-party intermediaries will not take actions that violate applicable law, for which we may be ultimately held responsible. As we increase our international sales and business, our risks under these laws may increase.



Some of these anti-corruption laws also require that we keep accurate books and records and maintain internal controls and compliance procedures reasonably designed to prevent any corrupt conduct. While we will have policies and procedures to address compliance with those laws, we cannot assure you that none of our employees, agents, representatives, business partners or third-party intermediaries will take actions that violate our policies and applicable law, for which we may be ultimately held responsible. In addition, we cannot predict the nature, scope or effect of future regulatory requirements to which our international operations might be subject or the manner in which existing laws might be administered or interpreted.

Any violations of these anti-corruption laws, or even allegations of such violations, can lead to an investigation and/or enforcement action, which could disrupt our operations, involve significant management distraction and lead to significant costs and expenses, including legal fees. If we, or our employees or agents acting on our behalf, are found to have engaged in practices that violate these laws and regulations, we could suffer severe fines and penalties, profit disgorgement, injunctions on future conduct, securities litigation, bans on transacting government business, delisting from securities exchanges and other consequences that may have a material adverse effect on our business, financial condition and results of operations. In addition, our brand and reputation, our sales activities or our stock price could be adversely affected if we become the subject of any negative publicity related to actual or potential violations of anti-corruption, anti-bribery or trade control laws and regulations.

# Your rights and responsibilities as a shareholder are governed by Jersey law, which differs in some material respects with respect to the rights and responsibilities of shareholders of U.S. companies.

We are organized under the laws of the Bailiwick of Jersey, Channel Islands, a British crown dependency that is an island located off the coast of Normandy, France. Jersey is not a member of the EU. Jersey legislation regarding companies is largely based on English corporate law principles. The rights and responsibilities of the holders of our Class A ordinary shares are governed by the Constitutional Document and by Jersey law, including the provisions of the Jersey Companies Law. These rights and responsibilities differ in some material respects from the rights and responsibilities of shareholders in U.S. corporations.

In particular, Jersey law significantly limits the circumstances under which shareholders of companies may bring derivative actions and, in most cases, only the corporation may be the proper claimant or plaintiff for the purposes of maintaining proceedings in respect of any wrongful act committed against it. Neither an individual nor any group of shareholders has any right of action in such circumstances. Jersey law also does not afford appraisal rights to dissenting shareholders in the form typically available to shareholders of a U.S. corporation. However, there can be no assurance that Jersey law will not change in the future or that it will serve to protect the investors in a similar fashion afforded under corporate law principles in the U.S., which could adversely affect the rights of investors.

#### It may be difficult to enforce a U.S. judgment against us or our directors and officers outside the U.S., or to assert U.S. securities law claims outside the U.S.

Investors may have difficulties pursuing an original action brought in a court in a jurisdiction outside the U.S., including Jersey, for liabilities under the securities laws of the U.S. The U.S. and Jersey currently do not have a treaty providing for the reciprocal recognition and enforcement of judgments (as opposed to arbitration awards) in civil and commercial matters. Consequently, a final judgment for payment rendered by any federal or state court in the U.S. based on civil liability, whether or not predicated solely upon U.S. federal securities laws, would not automatically be recognized and is not directly enforceable in Jersey. Rather, a judgment of a U.S. court constitutes a cause of action which may be enforced by Jersey courts provided that:

- the applicable U.S. courts had jurisdiction over the case, as recognized under Jersey law;
- the judgment is given on the merits and is final, conclusive and non-appealable;



- the judgment relates to the payment of a sum of money, not being taxes, fines or similar governmental penalties;
- the defendant is not immune under the principles of public international law;
- the same matters at issue in the case were not previously the subject of a judgment or disposition in a separate court;
- the judgment was not obtained by fraud; and
- the recognition and enforcement of the judgment is not contrary to public policy in Jersey.

Subject to the foregoing, investors may be able to enforce in Jersey judgments in civil and commercial matters that have been obtained from U.S. federal or state courts. However, it is doubtful that an original action based on U.S. federal or state securities laws could be brought before Jersey courts. In addition, a plaintiff who is not resident in Jersey may be required to provide a security bond in advance to cover the potential of the expected costs of any case initiated in Jersey.

### Our only material asset is our indirect interest in Waldencast LP, and we are accordingly dependent upon distributions from Waldencast LP to pay dividends, taxes and other expenses.

We are a holding company with no material assets other than indirect equity interests in Waldencast LP. As such, we do not have any independent means of generating revenue or cash flow, and our ability to pay taxes and operating expenses or declare and pay dividends in the future, if any, will be dependent upon the results of operations and cash flows of Waldencast LP and its subsidiaries. We intend to cause Waldencast LP to make distributions to its members, including Holdco 1, in an amount at least sufficient to allow for the payment of all applicable taxes, and to pay the corporate and other overhead expenses of us and Holdco 1. There can be no assurance, however, that Waldencast LP and its subsidiaries will generate sufficient cash flow to distribute funds to Holdco 1, or that applicable legal and contractual restrictions, including negative covenants in Waldencast LP's debt instruments, will permit such distributions. It could materially and adversely affect our liquidity and financial condition if Waldencast LP is restricted from, or otherwise unable to, distribute sufficient cash to us.

# Any legal proceedings, investigations or claims against us could be costly and time-consuming to defend and could harm our reputation regardless of the outcome. In addition, our business and operations could be negatively affected if they become subject to any securities litigation or shareholder activism, which could cause us to incur significant expense, hinder execution of business and growth strategy and impact our share price.

We are and may in the future become subject to legal proceedings, investigations and claims, including claims that arise in the ordinary course of business, such as claims by customers, claims or investigations brought by regulators or employment claims made by our current or former employees and independent contractors.

We are not currently a party to any pending or, to our knowledge, threatened litigation that will have a significant effect on our financial position or profitability. Any litigation, investigation or claim, whether meritorious or not, could harm our reputation, will increase our costs and may divert management's attention, time and resources, which may in turn harm our business, financial condition and results of operations. Insurance might not cover such claims, might not provide sufficient payments to cover all the costs to resolve one or more such claims and might not continue to be available on terms acceptable to us. A claim brought against us for which we are uninsured or underinsured could result in unanticipated costs, potentially harming our business, financial position and results of operations.

In the past, following periods of volatility in the market price of a company's securities, securities class action litigation has often been brought against that company. Shareholder activism, which could take many forms or arise in a variety of situations, as well as the frequency of lawsuits against Special Purpose Acquisition Company ("SPAC") sponsors, has been increasing recently, especially in the context of SPAC business combinations. Volatility in the share price of our Class A ordinary shares or other reasons may in the future cause us to become the target of securities litigation or shareholder activism. Securities litigation and shareholder activism, including potential proxy contests, could result in substantial costs and divert management's and our Board's attention and resources from our business. Additionally, such securities litigation and shareholder activism could give rise to perceived uncertainties as to our future, adversely affect its relationships with suppliers and service providers and make it more difficult to attract and retain qualified personnel. Also, we may be required to incur significant legal fees and other expenses related to any securities litigation and activist shareholder matters. Further, our share price could be subject to significant fluctuation or otherwise be adversely affected by the events, risks and uncertainties of any securities litigation and shareholder activism.

# The obligations associated with being the publicly traded entity in the "Up-C" structure involve significant expenses and will require significant resources and management attention, which may divert from our business operations.

As the publicly traded entity in the Up-C structure, we are subject to the reporting requirements of the Exchange Act and the Sarbanes-Oxley Act. The Exchange Act requires the filing of annual, quarterly and current reports with respect to a public company's business and financial condition. The Sarbanes-Oxley Act requires, among other things, that a public company establish and maintain effective internal control over financial reporting. As a result, we will incur significant legal, accounting and other expenses that Obagi and Milk did not previously incur. Our entire management team and many of our other employees will need to devote substantial time to compliance, and may not effectively or efficiently manage our transition into a public company. We will bear all of the internal and external costs of preparing and distributing periodic public reports in compliance with our obligations under the securities laws.

In addition, regulations and standards relating to corporate governance and public disclosure, including the Sarbanes-Oxley Act, and the related rules and regulations implemented by the SEC and Nasdaq, have increased legal and financial compliance costs and will make some compliance activities more timeconsuming. If our efforts to comply with new laws, regulations and standards differ from the activities intended by regulatory or governing bodies due to ambiguities related to practice, regulatory authorities may initiate legal proceedings against us, and our business may be harmed. In the future, it may be more expensive or more difficult for us to obtain director and officer liability insurance, and we may be required to accept reduced coverage or incur substantially higher costs to obtain coverage. These factors could also make it more difficult for us to attract and retain qualified people to serve on our Board, our Board committees or as executive officers.

#### Risks Related to Ownership of our Class A ordinary shares and warrants

#### The price of our Class A ordinary shares and warrants may be volatile.

The price of our Class A ordinary shares, as well as our warrants, may fluctuate due to a variety of factors, including:

- changes in the industries in which we and our customers operate;
- developments involving our competitors;
- changes in laws and regulations affecting its business;
- variations in its operating performance and the performance of its competitors in general;
- actual or anticipated fluctuations in our quarterly or annual operating results;
- publication of research reports by securities analysts about us or our competitors or our industry;
- the public's reaction to our press releases, our other public announcements and our filings with the SEC;
- actions by stockholders, including the sale by Beauty Ventures of any of their shares of our common stock;
- additions and departures of key personnel;
- commencement of, or involvement in, litigation involving the combined company;
- changes in its capital structure, such as future issuances of securities or the incurrence of additional debt;

- the volume of our ordinary shares available for public sale; and
- general economic and political conditions, such as the effects of the COVID-19 outbreak, recessions, interest rates, local and national elections, fuel prices, international currency fluctuations, corruption, political instability and acts of war or terrorism.

These market and industry factors may materially reduce the market price of our Class A ordinary shares and warrants regardless of our operating performance.

#### We may issue additional Class A ordinary shares or other equity securities without your approval, which would dilute your ownership interests and may depress the market price of our Class A ordinary shares and warrants.

Our directors, employees and consultants and our subsidiaries may be granted equity awards under the Waldencast 2022 Incentive Award Plan. You will experience additional dilution when those equity awards and purchase rights become vested and settled or exercisable, as applicable, for our Class A ordinary shares.

Further, we may issue Class A ordinary shares or other equity securities of equal or senior rank in the future in connection with, among other things, future acquisitions or repayment of outstanding indebtedness, without shareholder approval, in a number of circumstances.

The issuance of additional Class A ordinary shares or other equity securities will significantly dilute the equity interests of existing holders of our securities and may adversely affect prevailing market prices for our Class A ordinary shares or warrants.

## Warrants will be exercisable for our Class A ordinary shares, which would increase the number of shares eligible for future resale in the public market and result in dilution to our shareholders, including our non-redeeming shareholders.

Outstanding warrants to purchase an aggregate of 29,533,282 Class A ordinary shares will become exercisable in accordance with the terms of the Warrant Agreement governing those securities. These warrants will become exercisable at any time commencing on the later of 30 days after the completion of the Business Combination and 12 months from the closing of our public offering. The exercise price of these warrants will be \$11.50 per share. To the extent such warrants are exercised, additional Class A ordinary shares will be issued, which will result in dilution to our existing Class A ordinary shareholders and increase the number of shares eligible for resale in the public market. Sales of substantial numbers of such shares in the public market or the fact that such warrants may be exercised could adversely affect the market price of our Class A ordinary shares. However, there is no guarantee that the public warrants will ever be in the money prior to their expiration, and as such, the warrants may expire worthless.

In addition, our shareholders who exercise redemption rights with respect to their public shares will retain their public warrants, which may be exercised by such redeeming shareholders for our Class A ordinary shares. Such exercises of our warrants held by redeeming shareholders will result in dilution to our non-redeeming shareholders.

# We may amend the terms of the warrants in a manner that may be adverse to holders with the approval by the holders of at least 65% of the then outstanding public warrants.

The warrants were issued in registered form under the Warrant Agreement between the Warrant Agent and Waldencast. The Warrant Agreement provides that (a) the terms of the warrants may be amended without the consent of any holder for the purpose of (i) curing any ambiguity or correct any mistake, including to conform the provisions of the warrant agreement to the description of the terms of the warrants and the warrant agreement set forth in this prospectus, or defective provision or (ii) adding or changing any provisions with respect to matters or questions arising under the Warrant Agreement as the parties to the warrant agreement may deem necessary or desirable and that the parties deem to not adversely affect the rights of the registered holders of the warrants under the warrant agreement and (b) all other modifications or amendments require the vote or written consent of at least 65% of the then outstanding public warrants; provided that any amendment that solely affects the terms of the private placement warrants or any provision of the warrant agreement solely with respect to the private placement warrants will also require at least 65% of the then outstanding private placement warrants.

Accordingly, we may amend the terms of the public warrants in a manner adverse to a holder if holders of at least 65% of the then outstanding public warrants approve of such amendment. Although our ability to amend the terms of the public warrants with the consent of at least 65% of the then outstanding public warrants is unlimited, examples of such amendments could be amendments to, among other things, increase the exercise price of the warrants, shorten the exercise period or decrease the number of our Class A ordinary shares purchasable upon exercise of a warrant.

#### We may redeem your unexpired warrants prior to their exercise at a time that is disadvantageous to you, thereby making your warrants worthless.

We have the ability to redeem the outstanding warrants at any time after they become exercisable and prior to their expiration, at a price of \$0.01 per warrant if, among other things, the last reported sale price of our Class A ordinary shares for any 20 trading days within a 30-trading day period ending on the third trading day prior to the date on which we send the notice of redemption to the warrant holders equals or exceeds \$18.00 per share (as adjusted for share splits, share dividends, rights issuances, subdivisions, reorganizations, recapitalizations and the like). Redemption of the outstanding warrants as described above could force you to: (1) exercise your warrants and pay the exercise price therefor at a time when it may be disadvantageous for you to do so; (2) sell your warrants at the then current market price when you might otherwise wish to hold your warrants; or (3) accept the nominal redemption price which, at the time the outstanding warrants are called for redemption, we expect would be substantially less than the market value of your warrants. None of the private placement warrants will be redeemable by us (subject to limited exceptions) so long as they are held by the Sponsor or its permitted transferees.

In addition, we have the ability to redeem the outstanding warrants at any time after they become exercisable and prior to their expiration, at a price of \$0.10 per warrant if, among other things, the last reported sale price of our Class A ordinary shares for any 20 trading days within a 30-trading day period ending on the third trading day prior to the date on which we send the notice of redemption to the warrant holders equals or exceeds \$10.00 per share (as adjusted for share splits, share dividends, rights issuances, subdivisions, reorganizations, recapitalizations and the like). In such a case, the holders will be able to exercise their warrants prior to redemption for a number of our Class A ordinary shares determined based on the redemption date and the fair market value of our Class A ordinary shares. The value received upon exercise of the warrants (1) may be less than the value the holders would have received if they had exercised their warrants at a later time where the underlying share price is higher and (2) may not compensate the holders for the value of the warrants, including because the number of ordinary shares received is capped at 0.361 Class A ordinary shares per warrant (subject to adjustment) irrespective of the remaining life of the warrants.

We currently intend to retain our future earnings, if any, to finance the further development and expansion of its business and do not intend to pay cash dividends in the foreseeable future. Any future determination to pay dividends will be at the discretion of our Board and will depend on our financial condition, results of operations, capital requirements and future agreements and financing instruments, business prospects and such other factors as our Board deems relevant.

#### There is no guarantee that the warrants will ever be in the money, and they may expire worthless.

The exercise price for the warrants is \$11.50 per Class A ordinary share. Trading prices of the Class A ordinary shares during the past month have not exceeded the \$11.50 threshold for the warrants to be in-the-money. There is no guarantee that the warrants will ever be in the money prior to their expiration, and as such, the warrants may expire worthless.

#### We do not intend to pay cash dividends for the foreseeable future.

We currently intend to retain our future earnings, if any, to finance the further development and expansion of our business and do not intend to pay cash dividends in the foreseeable future. Any future determination to pay dividends will be at the discretion of our Board and will depend on our financial condition, results of operations, capital requirements, restrictions contained in any future agreements and financing instruments, business prospects and such other factors as our Board deems relevant.

#### If analysts do not publish research about our business or if they publish inaccurate or unfavorable research, our stock price and trading volume could decline.

The trading market for our Class A ordinary shares and warrants will depend in part on the research and reports that analysts publish about our business. We do not have any control over these analysts. If one or more of the analysts who cover us downgrade our securities or publish inaccurate or unfavorable research about our business, the price of our Class A ordinary shares and/or warrants could decline. If few analysts cover us, the demand for our securities could decrease and our stock price and trading volume may decline. Similar results may occur if one or more of these analysts stop covering us in the future or fail to publish reports on us regularly.

#### A market for our securities may not develop or be sustained, which would adversely affect the liquidity and price of our securities.

An active trading market for our securities may never develop or, if developed, may not be sustained, which would have an adverse effect on the price and trading volume of our securities. You may be unable to sell your securities unless a market can be established and sustained.

#### Members of the Sponsor, their affiliates and Cedarwalk will continue to have significant ownership of us after the Business Combination.

Immediately following the consummation of the Business Transaction, (a) members of the Sponsor and their affiliates owned a combined ownership interest of 40.8%, comprised of the following: (i) Burwell held an ownership interest of 8.1% of the fully diluted Class A ordinary shares, (ii) Dynamo Master Fund held an ownership interest of 13.5% of the fully diluted Class A ordinary shares, (iii) Waldencast Ventures held an ownership interest of 3.5% of the fully diluted Class A ordinary shares, and (iv) Beauty FPA Investor held an ownership interest of 15.7% of the fully diluted Class A ordinary shares; and (b) Cedarwalk held an ownership interest of 24.5% of the fully diluted Class A ordinary shares.

As a result of such ownership, members of the Sponsor, their affiliates and Cedarwalk exercise significant influence over all matters requiring shareholder approval, including the election and removal of directors, appointment and removal of officers, any amendment of our Constitutional Document, and any approval of significant corporate transactions. Additionally, the Sponsor, their affiliates and Cedarwalk's interests may differ from those of other shareholders. As a result, the concentration of voting power with members of the Sponsor, their affiliates and Cedarwalk may have an adverse effect on the price of our securities.

#### Future resales of our Class A ordinary shares may cause the market price of our securities to drop significantly, even if our business is doing well.

Subject to certain exceptions, (i) the initial shareholders, subject to the Letter Agreement and (ii) Burwell and Dynamo Master Fund, subject to the Sponsor Forward Purchase Agreement, agreed not to transfer, assign or sell any of their founder shares and forward purchase agreement securities, as applicable, until the earlier to occur of: (A) one year after the completion of our initial business combination; and (B) subsequent to our initial business combination (x) if the last reported sale price of our Class A ordinary shares equals or exceeds \$12.00 per share (as adjusted for share sub-divisions, share dividends, rights issuances, consolidations, reorganizations, recapitalizations and other similar transactions) for any 20 trading days within any 30-trading day period commencing at least 150 days after our initial business combination or (y) the date on which we complete a liquidation, merger, share exchange, reorganization or other similar transaction that results in all of our public shareholders having the right to exchange their ordinary shares for cash, securities or other property (except with respect to permitted transferees).

Further, certain of the Obagi Shareholders and certain of the Milk Members entered into Lock-Up Agreements pursuant to which they are contractually restricted from selling or transferring any of their shares of our securities during the respective Lock-Up Period (as defined below), (I) in the case of any Class A ordinary shares and the Waldencast LP Common Units, as applicable, received as consideration in connection with the Business Combination, until the earlier of (A) one year after the Closing Date and (B) (x) if the last reported sale price of our Class A ordinary shares equals or exceeds \$12.00 per share (as adjusted for share sub-divisions, share dividends, rights issuances, reorganizations, recapitalizations and the like) for any 20 trading days within any 30-trading day period commencing at least 150 days after the date of the Closing Date or (y) the date on which we complete a liquidation, merger, share exchange, reorganization or other similar transaction that results in all of our shareholders having the right to exchange their Class A ordinary shares for cash, securities or other property and (II) that certain portion of the Obagi Cash Consideration (as defined in the Obagi Merger Agreement) or the Milk Cash Consideration (as defined in the Milk Equity Purchase Agreement) paid in equity of Waldencast as a result of the occurrence of certain events set forth in the Obagi Merger Agreement and the Milk Equity Purchase Agreement, as applicable, such equity of Waldencast received by Obagi or Milk for the same period as set forth in clause (I) above, provided that solely for the purpose of this clause (II), the term "one-year" in clause (I)(A) shall be replaced with the term "six months."

However, following the expiration of each Lock-Up Period, the applicable shareholders will not be restricted from selling our Class A ordinary shares held by them, other than by applicable securities laws. Additionally, the PIPE Investors are not restricted from selling any of their Class A ordinary shares, other than by applicable securities laws. As such, sales of a substantial number of our Class A ordinary shares in the public market could occur at any time. These sales, or the perception in the market that the holders of a large number of shares intend to sell shares, could reduce the market price of our Class A ordinary shares.

As restrictions on resale end and registration statements are available for use, the sale or possibility of sale of these shares could have the effect of increasing the volatility in our share price or the market price of our Class A ordinary shares could decline if the holders of currently restricted shares sell them or are perceived by the market as intending to sell them.

# We are currently an emerging growth company within the meaning of the Securities Act, and to the extent we have taken advantage of certain exemptions from disclosure requirements available to emerging growth companies, this could make our securities less attractive to investors and may make it more difficult to compare our performance with other public companies.

We are currently an "emerging growth company" within the meaning of the Securities Act, as modified by the JOBS Act, and we may take advantage of certain exemptions from various reporting requirements that are applicable to other public companies that are not emerging growth companies, including, but not limited to, not being required to comply with the auditor attestation requirements of Section 404 of the Sarbanes-Oxley Act, reduced disclosure obligations regarding executive compensation in our periodic reports and proxy statements, and exemptions from the requirements of holding a nonbinding advisory vote on executive compensation and shareholder approval of any golden parachute payments not previously approved. As a result, our shareholders may not have access to certain information they may deem important. We cannot predict whether investors will find our securities less attractive because we will rely on these exemptions. If some investors find our securities less attractive as a result of our reliance on these exemptions, the trading prices of our securities may be lower than they otherwise would be, there may be a less active trading market for our securities and the trading prices of our securities may be more volatile.

Further, Section 102(b)(1) of the JOBS Act exempts emerging growth companies from being required to comply with new or revised financial accounting standards until private companies (that is, those that have not had a Securities Act registration statement declared effective or do not have a class of securities registered under the Exchange Act) are required to comply with the new or revised financial accounting standards. The JOBS Act provides that a company can elect to opt out of the extended transition period and comply with the requirements that apply to non-emerging growth companies but any such election to opt out is irrevocable. We have elected not to opt out of such extended transition period, which means that when a standard is issued or revised and it has different application dates for public or private companies, we, as an emerging growth company, can adopt the new or revised standard at the time private companies adopt the new or revised standard. This may make comparison of our financial statements with another public company, which is neither an emerging growth company nor an emerging growth company which has opted out of using the extended transition period difficult or impossible because of the potential differences in accounting standards used.

If we cease to be an emerging growth company, we will no longer be able to take advantage of certain exemptions from reporting, and, absent other exemptions or relief available from the SEC, we will also be required to comply with the auditor attestation requirements of Section 404 of the Sarbanes-Oxley Act. We will incur additional expenses in connection with such compliance and our management will need to devote additional time and effort to implement and comply with such requirements.

# As a foreign private issuer, we are exempt from a number of rules under the U.S. securities laws and are permitted to file less information with the SEC than a U.S. company. This may limit the information available to holders of the ordinary shares.

We are a foreign private issuer, as such term is defined in Rule 405 under the Securities Act, however, under Rule 405, the determination of foreign private issuer status is made annually on the last business day of an issuer's most recently completed second fiscal quarter and, accordingly, the next determination will be made with respect to us on June 30, 2023.

As a foreign private issuer, we are not subject to all of the disclosure requirements applicable to public companies organized within the U.S. For example, we are exempt from certain rules under the Exchange Act that regulate disclosure obligations and procedural requirements related to the solicitation of proxies, consents or authorizations applicable to a security registered under the Exchange Act, including the U.S. proxy rules under Section 14 of the Exchange Act (including the requirement applicable to emerging growth companies to disclose the compensation of our Chief Executive Officer and the other two most highly compensated executive officers on an individual, rather than an aggregate, basis). In addition, our officers and directors are exempt from the reporting and "short-swing" profit recovery provisions of Section 16 of the Exchange Act and related rules with respect to their purchases and sales of our securities. Moreover, while we submit quarterly interim consolidated financial data to the SEC under cover of the SEC's Form 6-K, we are not required to file periodic reports and financial statements with the SEC as frequently or as promptly as U.S. public companies and are not required to file quarterly reports on Form 10-Q or current reports on Form 6-K under the Exchange Act. We also are exempt from the requirements to obtain shareholder approval for certain issuances of securities, including shareholder approval of share option plans.

In addition, as a foreign private issuer, we are exempt from the provisions of Regulation FD, which prohibits issuers from making selective disclosure of material nonpublic information.

Furthermore, our ordinary shares are not listed and we do not currently intend to list our ordinary shares on any market in the Bailiwick of Jersey, our home country. As a result, we are not subject to the reporting and other requirements of companies listed in the Bailiwick of Jersey. For instance, we are not required to publish quarterly or semi-annual financial statements. Accordingly, there may be less publicly available information concerning our business than there would be if we were a U.S. public company and you may not be afforded the same protections or information that would be made available to you were you investing in a U.S. domestic issuer.

#### As a foreign private issuer, we are permitted to rely on exemptions from certain stock exchange corporate governance standards. As a result, our shareholders may be afforded less protection than shareholders of companies that are subject to all corporate governance requirements of the Exchange Act and U.S. stock exchanges.

As a foreign private issuer, we have the option to follow certain home country corporate governance practices rather than those of the U.S. stock exchanges, provided that we disclose the requirements we are not following and describe the home country practices we are following.

Any foreign private issuer exemptions we avail ourselves of in the future may reduce the scope of information and protection to which you are otherwise entitled as an investor. As a result, there may be less publicly available information concerning our business than there would be if we were a U.S. public company and you may not be afforded the same protections or information that would be made available to you were you investing in a U.S. domestic issuer.

#### We may lose our foreign private issuer status in the future, which could result in significant additional cost and expense.

In order to maintain our current status as a foreign private issuer, either (a) more than 50% of our outstanding voting securities must be either directly or indirectly owned of record by non-residents of the U.S. or (b)(i) a majority of our executive officers or directors may not be U.S. citizens or residents, (ii) more than 50% of our assets cannot be located in the U.S. and (iii) our business must be administered principally outside the U.S. Although we have elected to comply with certain U.S. regulatory provisions, our loss of foreign private issuer status would make such provisions mandatory. The regulatory and compliance costs to us under U.S. securities laws as a U.S. domestic issuer may be significantly higher. If we are not a foreign private issuer, we will be required to file periodic reports and registration statements on U.S. domestic issuer forms with the SEC, which are more detailed and extensive than the forms available to a foreign private issuer. For example, the annual report on Form 10-K requires domestic issuers to disclose executive compensation information on an individual basis with specific disclosure regarding the domestic compensation philosophy, objectives, annual total compensation (base salary, bonus, and equity compensation) and potential payments in connection with change in control, retirement, death or disability, while the annual report on Form 20-F permits foreign private issuers to disclosure and recovery provisions of Section 16 of the Exchange Act. We may also be required to modify certain of our policies to comply with good governance practices associated with U.S. domestic issuers and principal private issuers. In additional legal, accounting and other expenses. In addition, we may lose our ability to rely upon exemptions from certain corporate governance requirements on U.S. stock exchanges that are available to foreign private issuers.



## Jersey law and our Constitutional Document contain certain provisions, including anti-takeover provisions that limit the ability of stockholders to take certain actions and could delay or discourage takeover attempts that stockholders may consider favorable.

The Constitutional Document and Jersey law contain provisions that could have the effect of rendering more difficult, delaying, or preventing an acquisition that shareholders may consider favorable, including transactions in which shareholders might otherwise receive a premium for their shares. These provisions could also limit the price that investors might be willing to pay in the future for our ordinary shares, and therefore depress the trading price of our Class A ordinary shares. These provisions could also make it difficult for shareholders to take certain actions, including electing directors who are not nominated by the current members of our Board or taking other corporate actions, including effecting changes in our management. Among other things, the Constitutional Document includes provisions regarding:

- providing for a classified board of directors with staggered, three-year terms;
- the ability of our Board to issue shares of preferred stock, and to determine the price and other terms of those shares, including preferences and voting rights, without stockholder approval, which could be used to significantly dilute the ownership of a hostile acquirer;
- our Board will have the exclusive right to elect directors to fill a vacancy created by the expansion of our Board or the resignation, death or removal of a
  director, which will prevent shareholders from being able to fill vacancies on our Board; and
- the limitation of the liability of, and the indemnification of, our directors and officers.

These provisions, alone or together, could delay or prevent hostile takeovers and changes in control or changes in our Board or management.

## Our Constitutional Document limits liability of our non-employee directors, Cedarwalk and the Sponsor and their respective affiliates and representatives' liability to us for breach of fiduciary duty and could also prevent us from benefiting from corporate opportunities that might otherwise have been available to us.

Our Constitutional Document provides that, to the fullest extent permitted by law, and other than corporate opportunities that are expressly presented to one of our directors or officers in his or her capacity as such, our non-employee directors, Cedarwalk and the Sponsor and their respective affiliates and representatives:

will not have any fiduciary duty to refrain from (i) engaging in and possessing interests in other business ventures of every type and description, including
those engaged in the same or similar business activities or lines of business in which we or any of our subsidiaries now engages or proposes to engage or (ii)
competing with us or any of our affiliates, subsidiaries or representatives, on its own account, or in partnership with, or as an employee, officer, director or
shareholder of any other Person (other than us or any of our subsidiaries);

- will have no duty to communicate or present such transaction or matter to us or any of our subsidiaries, as the case may be; and
- will not be liable to us or our shareholders or to any of our subsidiaries for breach of any duty (fiduciary, contractual or otherwise) as a shareholder or director of us by reason of the fact that such Person, directly or indirectly, pursues or acquires such opportunity for itself, herself or himself, directs such opportunity to another Person or does not present such opportunity to us or any of our subsidiaries, affiliates or representatives.

#### **Risks Related to Taxation**

# Any disparity between the U.S. corporate tax rate and the U.S. tax rate applicable to non-corporate Members of Waldencast LP may complicate our ability to maintain its intended capital structure, which could impose transaction costs on it and require management attention.

Waldencast LP is treated as a partnership for U.S. federal income tax purposes and, as such, generally is not subject to U.S. federal income tax. Instead, its taxable income is generally allocated to its members, including Holdco 1. If and when Waldencast LP generates taxable income, it will generally make cash distributions, or tax distributions, to each of its members, including Holdco 1, based on each member's allocable share of net taxable income (calculated under certain assumptions) multiplied by an assumed tax rate. The assumed tax rate for this purpose will be the highest effective marginal combined federal, state, and local income tax rate applicable to an individual or corporate member (whichever is higher). In the event of any disparity between the tax rates applicable to corporate and non-corporate taxpayers, Holdco 1 could receive tax distributions from Waldencast LP in excess of its actual tax liability, which could result in it accumulating cash in excess of its tax liability. This would complicate our ability to maintain certain aspects of our capital structure. Such cash, if retained, could cause the value of a Waldencast LP Common Unit to deviate from the value of a Class A ordinary share. In addition, such cash, if used to purchase additional Waldencast LP Common Units, could result in deviation from the one-to-one relationship between our Class A ordinary shares outstanding and Waldencast LP Common Units unless a corresponding number of additional Class A ordinary shares are distributed as a stock dividend. We may, if permitted under our debt agreements, choose to pay dividends to all holders of our Class A ordinary shares with any excess cash. These considerations could have unintended impacts on the pricing of our Class A ordinary shares and may impose transaction costs and require management efforts to address on a recurring basis. To the extent that we do not distribute such excess cash as dividends on our Class A ordinary shares and instead, for example, hold such cash balances or lend them to Waldencast LP, holders of Waldencast LP Common Units during a period in which we hold such cash balances could benefit from the value attributable to such cash balances as a result of redeeming or exchanging their Waldencast LP Common Units and obtaining ownership of our Class A ordinary shares (or a cash payment based on the value of our Class A ordinary shares). In such case, these holders of Waldencast LP Common Units could receive disproportionate value for their Waldencast LP Common Units exchanged during this time frame.

#### Failure to comply with applicable transfer pricing and similar regulations could harm our business and financial results.

In many countries, including the US., we are subject to transfer pricing and other tax regulations designed to ensure that appropriate levels of income are reported as earned in each jurisdiction and are taxed accordingly. Although we believe that we are in substantial compliance with all applicable regulations and restrictions, we are subject to the risk that Governmental Authorities could audit our transfer pricing and related practices and assert that additional taxes are owed. In the event that the audits or assessments are concluded adversely to us, we may or may not be able to offset or mitigate the consolidated effect.

#### We may be a passive foreign investment company ("PFIC"), which could result in adverse U.S. federal income tax consequences to U.S. Holders.

If we are a PFIC for any taxable year, or portion thereof, that is included in the holding period of a U.S. Holder (as defined herein), such U.S. Holder may be subject to certain adverse U.S. federal income tax consequences and may be subject to additional reporting requirements. We are not expected to be treated as a PFIC for the taxable year ending on December 31, 2022, or the foreseeable future. However, the facts on which any determination of PFIC status are based may not be known until the close of each taxable year in question, and, in the case of our prior taxable year ended December 31, 2021, until as late as the close of the taxable year ending on December 31, 2023.



Please see the section entitled "U.S. Federal Income Tax Considerations—PFIC Considerations" for a more detailed discussion with respect to our PFIC status. U.S. Holders are urged to consult their tax advisors regarding the possible application of the PFIC rules to holders of our Class A ordinary shares.

#### We may be treated as a corporation resident in the U.S. for U.S. federal income tax purposes.

A corporation is generally considered a tax resident in the jurisdiction of its organization or incorporation. Thus, as a corporation incorporated under the laws of Jersey, we should generally be classified as a non-U.S. corporation (and therefore as a non-U.S. tax resident) for U.S. federal income tax purposes. In certain circumstances, however, under Section 7874 of the U.S. Internal Revenue Code of 1986, as amended (the "Code"), a corporation organized outside the U.S. will be treated as a U.S. corporation (and, therefore, as a U.S. tax resident).

Based on the rules in effect currently, we do not expect to be treated as a U.S. corporation for U.S. federal income tax purposes by virtue of Section 7874. Nevertheless, because the Section 7874 rules and exceptions are complex, subject to factual and legal uncertainties, and may change in the future (possibly with retroactive effect), there can be no assurance that we will not be treated as a U.S. corporation for U.S. federal income tax purposes. In addition, it is possible that a future acquisition of the stock or assets of a U.S. corporation could result in our being treated as a U.S. corporation.

### We continue to operate so as to be treated exclusively as a resident of Jersey for tax purposes, but the tax authorities of other jurisdictions may treat us as also being a resident of, or as having a taxable presence in, another jurisdiction for tax purposes.

Our residence for tax purposes (including, for the avoidance of doubt, withholding tax and tax treaty eligibility purposes) is exclusively in Jersey and we have no taxable presence in the form of a fixed place of business or permanent establishment in any other jurisdiction.

Because we are incorporated under Jersey law and have our registered office in Jersey, we are considered to be resident in Jersey for Jersey tax purposes. In addition, we maintain our management, organizational and operational structures in such a manner that we should not be regarded as a tax resident of any other jurisdiction either for domestic law purposes or for the purposes of any applicable tax treaty (notably any applicable tax treaty with Jersey) and should be deemed resident only in Jersey and that we should not have a fixed place of business or permanent establishment outside Jersey.

However, the determination of our tax residence, which primarily depends upon our place of effective management, as well as the characterization of fixed places of business or permanent establishments outside our jurisdiction of incorporation, are questions of fact based on all circumstances. Because such determinations are highly fact-sensitive, no assurance can be given regarding their outcome.

A failure to maintain exclusive tax residence in Jersey or not to maintain a fixed place of business or permanent establishment or other taxable presence outside Jersey could result in significant adverse tax consequences to us (including but not limited to tax consequences relating to corporate taxes, taxes on the supplies of goods and services (for example, value added taxes) and payroll and employment taxes). A failure to maintain exclusive tax residence in Jersey could also result in significant adverse tax consequences for shareholders. The impact of this risk would differ based on the views taken by each relevant tax authority and, in respect of the taxation of shareholders, on their specific situation.

We may in the future amend our management, organizational and operational structures in such a manner that we may be regarded as a tax resident of another jurisdiction either for domestic law purposes or for the purposes of any applicable tax treaty. A change in tax residence could result in significant adverse tax consequences to us and our shareholders, and we may opt to make such changes without consideration of the tax consequences for shareholders.

#### **USE OF PROCEEDS**

All of the securities offered by the Selling Holders pursuant to this prospectus will be sold by the Selling Holders for their respective accounts. We will not receive any of the proceeds from these sales. We could receive up to an aggregate of approximately \$339.6 million from the exercise of all warrants assuming the exercise in full of all such warrants for cash. Unless we inform you otherwise in a prospectus supplement or free writing prospectus, to the extent we elect the exercise of such warrants for cash, we intend to use the net proceeds from such exercise for general corporate purposes. However, as of the date of this prospectus, our warrants are "out-of-the money," which means that the trading price of the Class A ordinary shares underlying our warrants is below the \$11.50 exercise price of the warrants. For so long as the warrants remain "out-of-the money," we do not expect warrantholders to exercise their warrants and, therefore, we do not expect to receive cash proceeds from any such exercise. See the risk factor entitled "*There is no guarantee that the warrants will ever be in the money, and they may expire worthless*" for more information.

The Selling Holders will pay any underwriting commissions and discounts, and expenses incurred by the Selling Holders for brokerage, marketing costs, or legal services (other than those detailed below). We will bear the costs, fees and expenses incurred in effecting the registration of the securities covered by this prospectus, including all registration and filing fees, securities or blue sky law compliance fees, Nasdaq listing fees and expenses of our counsel and our independent registered public accounting firm, and fees and expenses of one legal counsel.

### **DIVIDEND POLICY**

We have not paid any cash dividends on our Class A ordinary shares to date and do not intend to pay cash dividends in the foreseeable future. The payment of cash dividends in the future will be dependent upon our revenues and earnings, if any, capital requirements and general financial condition. The payment of any cash dividends is within the discretion of our Board. Further, our ability to declare dividends may be limited by the terms of financing or other agreements we or our subsidiaries enter into from time to time.

#### UNAUDITED PRO FORMA CONDENSED COMBINED FINANCIAL INFORMATION

Defined terms included below have the same meaning as terms defined and included elsewhere in this prospectus.

#### Introduction:

The unaudited pro forma condensed combined financial information is prepared in accordance with Article 11 of Regulation S-X as amended by the final rule, Release No. 33-10786 "Amendments to Financial Disclosures about Acquired and Disposed Businesses." The unaudited pro forma condensed combined financial information presents the pro forma effects of the acquisition of Milk and Obagi by Waldencast resulting in reorganization into an umbrella partnership C corporation structure (or "Up-C" structure), and other agreements entered into as part of the Transaction Agreements.

Waldencast was a blank check company incorporated in the Cayman Islands on December 8, 2020 formed for the purpose of effecting a merger, share exchange, asset acquisition, share purchase, reorganization or similar business combination. On March 18, 2021, Waldencast consummated the initial public offering of 34,500,000 units, inclusive of the partial exercise by the underwriters of the over-allotment option, at \$10.00 per unit, generating gross proceeds of \$345.0 million. Each unit consisted of one Class A ordinary share and one-third of one public warrant. Each public warrant is exercisable for one Class A ordinary share at a price of \$11.50 per share. Simultaneously with the closing of the initial public offering, Waldencast consummated the private sale of 5,933,333 private placement warrants at a price of \$1.50 per private placement warrant to the Sponsor, generating gross proceeds to Waldencast of \$8.9 million. The private placement warrants are identical to the warrants sold as part of the units in Waldencast's initial public offering except that, so long as they are held by the Sponsor or its permitted transferees: (1) they will not be redeemable by Waldencast; (2) they (including the shares issuable upon exercise of these warrants) may not, subject to certain limited exceptions, be transferred, assigned or sold by the Sponsor until 30 days after the completion of Waldencast's initial business combination; (3) they may be exercised by the holders on a cashless basis; and (4) they (including the shares issuable upon exercise of these warrants) are entitled to registration rights. Upon the closing of the initial public offering and a portion of the proceeds from the sale of the private placement warrants (inclusive of the partial exercise by the underwriters of the over-allotment option), \$345.0 million (\$10.00 per unit) of the net proceeds of the initial public offering and a portion of the proceeds from the sale of the private placement warrants was placed in the trust account established for the benefit

Milk is a clean prestige makeup brand that develops and sells cruelty-free, paraben-free, and 100% vegan cosmetics, skincare and other beauty products. It generates revenue from the sale of products to retailers, as well as sales direct to consumer via its online website. Its three most popular products are the Hydro Grip Primer, Kush Mascara and the Mini Hydro Grip.

Obagi is a global skincare products company that develops, markets and sells innovative skin health products in more than 60 countries around the world. Every product Obagi develops stems from a deep understanding of the skin and how healthy skin functions. Its product portfolio is designed to prevent or improve common, visible skin concerns such as fine lines and wrinkles, elasticity, photodamage, hyperpigmentation, acne, oxidative stress, environmental damage and hydration.

Waldencast is a Jersey corporation that will be subject to U.S. taxation on its share of the U.S. effectively connected income earned from its partnership investment, which owns both Obagi and Milk. The organizational structure following the completion of the Business Combination is commonly referred to as an Up-C structure. This organizational structure will allow the Milk Members to retain an equity ownership in the form of Common Units in Waldencast LP, which owns Obagi and Milk. The Milk Members may exchange Waldencast LP Common Units (together with the cancellation of an equal number of shares of voting, Class B ordinary shares) into Class A ordinary shares. There is no tax receivable agreement in place for such exchange of Common Units. The Waldencast public shareholders will continue to hold Class A ordinary shares in the company, which, upon consummation of the Business Combination, was renamed Waldencast ple. The parties agreed to structure the Business Combination in this manner for tax and other business purposes, and we do not believe that our Up-C organizational structure will give rise to any significant business or strategic benefit or detriment. See the section entitled "*Risk Factors—Risks Related to the Company*" for additional information on our organizational structure.



The unaudited pro forma condensed combined balance sheet combines the Milk unaudited historical condensed balance sheet as of June 30, 2022, the Obagi unaudited historical condensed consolidated balance sheet as of June 30, 2022, and the Waldencast unaudited historical condensed balance sheet as of June 30, 2022, giving effect to the Business Combination as if it had been consummated on June 30, 2022. The unaudited pro forma condensed combined statement of operations for the six months ended June 30, 2022 and the year ended December 31, 2021 presents the pro forma effect of the Business Combination as if completed on January 1, 2021.

We refer to the unaudited pro forma condensed combined balance sheet and the unaudited pro forma condensed combined statement of operations as the "pro forma financial statements."

The pro forma financial statements are not necessarily indicative of what the combined company's balance sheet or statement of operations actually would have been had the Business Combination been completed as of the dates indicated, nor do they purport to project the future financial position or operating results of the combined company. The actual financial position and results of operations may differ significantly from the pro forma amounts reflected herein due to a variety of factors. The pro forma financial information is presented for illustrative purposes only and does not reflect the costs of any integration activities or cost savings or synergies that may be achieved as a result of the Business Combination.

The unaudited pro forma condensed combined financial statements were prepared using the acquisition method of accounting under the provisions of ASC Topic 805, *Business Combinations* ("ASC 805") on the basis of Waldencast as the accounting acquirer and Obagi and Milk as the accounting acquirees. Waldencast has been determined to be the accounting acquirer based on evaluation of the following factors (prior to the Closing Date):

- The owners of Waldencast have the largest voting interest in the combined company;
- The Sponsor and its affiliates nominated the majority of the initial members who will serve on the board of directors of Waldencast (Obagi nominated 1 director, and Milk nominated 0 directors); and
- Waldencast's existing management holds executive management roles for the post-combination company whilst Obagi and Milk management team members
  reported into the current Waldencast executive team.

The factors discussed above support the conclusion that Waldencast acquired control of Obagi and Milk and is the accounting acquirer. Therefore, the Business Combination constitutes a change in control and was accounted for using the acquisition method. Under the acquisition method of accounting, the purchase price was allocated to the tangible and identifiable intangible assets acquired and liabilities assumed of Obagi and Milk, based on their estimated acquisition-date fair values. These estimates were determined through established and generally accepted valuation techniques.

The following tables represent the pro forma ownership of the combined company which reflects the cumulative effect of actual redemptions, the consummation of the Business Combination and the consummation of the related transactions.

The following summarizes the pro forma ownership of Class A ordinary shares, excluding potential Class A ordinary shares from dilutive securities, following the Business Combination:

	Shares	Ownership % <sup>(10)</sup>
Waldencast Public Shareholders <sup>(1)</sup>	4,478,054	4.2%
Burwell <sup>(2)</sup>	7,848,333	7.3%
Dynamo Master Fund <sup>(3)</sup>	13,848,333	12.9%
Waldencast Ventures <sup>(4)</sup>	2,848,334	2.6%
Beauty FPA Investor <sup>(5)</sup>	17,300,000	16.1%
Investor Directors <sup>(6)</sup>	100,000	0.1%
PIPE Investors <sup>(7)</sup>	11,800,000	11.0%
Cumulative Waldencast shareholders	58,223,054	54.1%
Former Obagi Owners interest in Waldencast <sup>(8)</sup>	28,237,506	26.3%
Former Milk Owners interest in Waldencast <sup>(9)</sup>	21,104,225	19.6%
Total	107,564,785	100.0%

- 1) 30,021,946 Class A ordinary shares were redeemed in connection with the Business Combination.
- 2) Includes 5,000,000 Class A ordinary shares acquired pursuant to the Sponsor Forward Purchase Agreement for an investment of \$50.0 million by Burwell, in exchange for a portion of the Forward Purchase Amount and 2,848,333 Class A ordinary shares issued upon conversion of the Class B ordinary shares. Class A ordinary shares were issued upon the automatic conversion of the Class B ordinary shares concurrently with the consummation of the Business Combination.
- 3) Includes 11,000,000 Class A ordinary shares acquired pursuant to the Sponsor Forward Purchase Agreement for an investment of \$110.0 million by Dynamo Master Fund (a member of our Sponsor), in exchange for a portion of the Forward Purchase Amount and 2,848,333 Class A ordinary shares issued upon conversion of the existing Class B ordinary shares. Class A ordinary shares were issued upon the automatic conversion of the Class B ordinary shares concurrently with the consummation of the Business Combination.
- 4) Class A ordinary shares issued upon conversion of the Class B ordinary shares. Class A ordinary shares were issued upon the automatic conversion of the Class B ordinary shares concurrently with the consummation of the Business Combination.
- 5) 17,300,000 Class A ordinary shares acquired pursuant to the Third-Party Forward Purchase Agreement for an investment of \$173.0 million by Beauty Ventures in exchange for a portion of the Forward Purchase Amount.
- 6) 100,000 Class A ordinary shares held by the Investor Directors, issued upon conversion of the Class B ordinary shares. Class A ordinary shares were issued upon the automatic conversion of the Class B ordinary shares concurrently with the consummation of the Business Combination.
- 7) Represents the private placement pursuant to which Waldencast entered into Subscription Agreements with certain PIPE Investors whereby such investors have agreed to subscribe for Class A ordinary shares at a purchase price of \$10.00 per share. The PIPE Investors participating in the PIPE Investment, purchased an aggregate of 11,800,000 Class A ordinary shares.
- 8) Represents Obagi owners' interest in 28,237,506 Class A ordinary shares.
- 9) Represents the Milk Members' noncontrolling economic interest in Waldencast LP Common Units, which are redeemable at the option of the holder of such units, and if such option is exercised, are exchangeable, at the option of Waldencast, for Class A ordinary shares on a 1 for 1 basis or cash (together with the cancellation of an equal number of shares of voting, Class B ordinary shares).
- 10) Percentage totals may not foot due to rounding.

The following summarizes the pro forma ownership of Class A ordinary shares, on a fully dilutive basis, following the Business Combination:

	Shares	Ownership % <sup>(8)</sup>
Waldencast Public Shareholders <sup>(1)</sup>	15,978,004	10.9%
Burwell Mountain Trust <sup>(2)</sup>	11,826,110	8.1%
Dynamo Master Fund <sup>(3)</sup>	19,826,109	13.5%
Waldencast Ventures <sup>(4)</sup>	5,159,447	3.5%
Beauty FPA Investor <sup>(5)</sup>	23,066,666	15.7%
Investor Directors	100,000	0.2%
PIPE Investors	11,800,000	8.0%
Cumulative Waldencast shareholders	87,756,336	59.8%
Former Obagi Owners interest in Waldencast <sup>(6)</sup>	35,934,428	24.5%
Former Milk Owners interest in Waldencast <sup>(7)</sup>	23,142,337	15.8%
Total	146,833,101	100.0%

1) Includes the impact of the exercise of 11,499,950 of public warrants.

- 2) Includes the exercise of (i) 1,977,777 private placement warrants and the exercise of 333,333 Working Capital Loan warrants, which are indirectly owned by Burwell Mountain PTC LLC, as the trustee of Burwell Mountain Trust (a member of the Sponsor), and (ii) 1,666,667 Sponsor FPA Warrants.
- 3) Includes the exercise of (i) 1,977,777 private placement warrants and the exercise of 333,333 Working Capital Loan warrants, which are indirectly owned by Dynamo Master Fund as a member of the Sponsor, and (ii) 3,666,666 Sponsor FPA Warrants.
- 4) Includes the exercise of 1,977,779 private placement warrants and the exercise of 333,334 Working Capital Loan warrants, which are indirectly owned by Waldencast Ventures as a member of the Sponsor.
- 5) Includes the exercise of 5,766,666 Beauty FPA Warrants.
- 6) Includes the exercise of rollover equity awards, consisting of 5,906,630 stock options, and 1,790,292 restricted stock units.
- 7) Includes the exercise of rollover equity awards, consisting of 1,887,264 stock appreciation rights and 150,848 options.
- 8) Percentage totals may not foot due to rounding.

The following unaudited pro forma condensed combined balance sheet as of June 30, 2022 and the unaudited pro forma condensed combined statements of operations for the six months ended June 30, 2022 and year ended December 31, 2021 are based on the historical financial statements of Waldencast, Obagi, and Milk. The unaudited pro forma adjustments are based on information currently available, and assumptions and estimates underlying the unaudited pro forma adjustments are described in the accompanying notes. Actual results may differ materially from the assumptions used to present the accompanying unaudited pro forma condensed combined financial information.

The assumptions and estimates underlying the unaudited adjustments to the unaudited pro forma condensed combined financial information is described in the accompanying notes, which should be read in conjunction with, the following:

- Waldencast's unaudited interim condensed financial statements and related notes as of June 30, 2022 and for the six months ended June 30, 2022 and 2021, included elsewhere in this prospectus.
- Waldencast's audited financial statements and related notes as of and for the year ended December 31, 2021 included elsewhere in this prospectus.
- Milk's and Obagi's unaudited consolidated financial statements and related notes as of June 30, 2022 and for the six months ended June 30, 2022 and 2021 included elsewhere in this prospectus.
- Milk's and Obagi's audited financial statements and related notes as of and for the year ended December 31, 2021 included elsewhere in this prospectus.
- "Waldencast's Management's Discussion and Analysis of Financial Condition and Results of Operations" included elsewhere in this prospectus.
- "Milk's Management's Discussion and Analysis of Financial Condition and Results of Operations" included elsewhere in this prospectus.
- "Obagi's Management Discussion and Analysis of Financial Condition and Results of Operations" included elsewhere in this prospectus.

### Unaudited Pro Forma Condensed Combined Balance Sheet As of June 30, 2022 (in thousands, except per share data)

	А	s of June 30, 202	22			on Accounting ustments		As of June 30, 2022
ASSETS	Waldencast (Historical)	Obagi Global Holdings Limited (Adjusted, Note 2)	Milk Makeup LLC (Historical)	Reclassification Adjustments	Debt Refinance	Business Combination adjustments		Pro Forma Combined
Current assets:								
Cash and cash equivalents	\$ 100	\$ 6,242	\$ 2,666	\$ -	45,944	(76,199 118,000 333,000 (429,975 103	) B C D ) E J	
						(300,905) (117		
Restricted cash Accounts and note receivable, net Inventories Prepaid expenses	- 282	650 75,165 20,789 8,086	6,390 24,835				E	650 81,555 64,574
Other current assets Prepaid expenses and other current assets Prepaid supplier	-	373	- 453 387	-		L -		651
Total current assets, net Investment held in Trust Account	<b>382</b> 345,313	111,305	34,731	-	46,222	<b>7,88</b> 7 (345,313		
Property, plant equipment, net Intangible assets, net Goodwill Other assets		3,640 70,096 44,489 1,274	5,938 - -	-	832	533,404 321,206		9,578 603,500 365,695 2,106
Due from officers			780			(780	) J	
Total assets	\$ 345,695	\$ 230,804	\$ 41,449	\$	\$ 47,054	\$ 516,404	•	\$ 1,181,406
LIABILITIES AND SHAREHOLDERS' EQUITY (DEFICIT)								
Current liabilities: Accounts payable Current portion of long-term debt, net	\$ 1,039	22,603		_	(14,824)	\$ (5,077 L	) <b>B</b>	\$ 20,875 7,779
Tenant allowance liability - current Accrued expenses and other current liabilities Line of credit	-	-	161 6,328 1,500			- - L		-
Due to related party Other current liabilities	155	14,417	-	- ,				155 20,906
<b>Total current liabilities</b> Warrant liabilities	<b>1,194</b> 12,552	55,343	<b>14,579</b> 148		(16,324)	(5,077 1,500 (148	K	
Deferred rent - non-current Tenant allowance liability - non-current Long-term debt, net	-	- - 100,764	1,172 978			- - L		- - 174,453
Deferred income tax liabilities Other liabilities Deferred legal fees	- - 13,801	548 619	-	16,099	(2,423)			
Forward purchase agreement liabilities Working Capital Promissory Note – related party	7,992 2,100	-	-	-		(7,992		- 600
Deferred underwriters' discount Total liabilities	12,075 49,714	157,274			54,942	(12,075 33,162	) B	
COMMITMENTS AND CONTINGENCIES								
Class A ordinary shares subject to possible redemption Redeemable Series A preferred units	345,313	-	- 44,319	-		(345,313 (44,319		-
Redeemable Series B preferred units Redeemable Series C preferred units	-	-	26,227 46,373	-		(26,227 (46,373	) F ) F	-
Redeemable Series D preferred units SHAREHOLDERS' EQUITY	-	-	30,237	-		(30,237	) F	-
Common units	-	-	-	-				-
Common stock Preference shares	-	4,000	-	-		(4,000	) H	-
Class A ordinary shares	-	-	-	-		1	С	

							5	D	
							3	Е	
							-	F	
							(3)	М	
								0	
Class B ordinary shares	1	-	-	-			(1)	Н	-
Class B non-economic voting shares	-	-	-	-			1	Е	1
Additional paid-in capital	-	72,822	-	-			117,999	С	802,629
							340,987	D	
							371,325	Е	
							/	F	
							(125,159)		
							4,001		
							(170,410)		
							(677)		
							(300,902)		
								0	
Accumulated deficit	(49,333)	(2,575)	(122,584)	-	(7,888)	L	(45,528)		(102,892
							/	G	
							31	N	
							(174)	0	
Accumulated other comprehensive income (loss)	-	(717)	-	-			-		(717
Total shareholders' equity	(49,332)	73,530	(122,584)	-	(7,888)		805,301		699,027
Noncontrolling interest	-	-	-	-	-		170,410	Ι	170,410
Total Equity	(49,332)	73,530	(122,584)	-	(7,888)		975,711		869,437
Total liabilities and shareholders' equity	\$ 345,695 \$	230,804 \$	41,449 \$	_	47,054	\$	516,404		\$ 1,181,406

### Unaudited Pro Forma Condensed Combined Statement of Operations For the six months ended June 30, 2022 (in thousands, except per share data)

For the

		e Six Months I June 30, 2022			Transacti Adj	on Accou ustment	0		Six Months Ended June 30, 2022
	Waldencast (Historical)	Obagi Global Holdings Limited (Adjusted, Note 2)	Milk Makeup LLC (Historical)	Reclassification Adjustments	Debt Refinance	Con	usiness nbination ustments		Pro Forma Combined
Net revenue	\$ -	\$ 99,654	\$ 38,548	\$ -		\$	-		\$ 138,202
Cost of goods sold (exclusive of depreciation									
and amortization shown separately below)	-	22,781	13,365	-			-		36,146
Formation and operating costs	8,401	-	-	-			(8,401)		-
Selling, general and administrative	-	54,520	18,815	-			(6,139)	BB	69,913
							2,717	FF	
Research and development	-	3,262	-	-			-		3,262
Depreciation and amortization	-	7,076	1,169	-			6,357	GG	14,602
Income/(loss) from operations	(8,401)	12,015	5,199	-	-		5,466		14,279
Interest income on operating account	(1)	-	-	-			-		(1)
Interest income on marketable securities held									
in Trust Account	(261)	-	-	-			261	AA	-
Change in fair value of forward purchase									
agreement liabilities	(5,328)		-	-			5,328	HH	-
Change in fair value of warrant liabilities	(8,602)		-	-			-		(8,602)
Interest expense, net	-	5,719	21	-	177	П			5,917
Other (income)/expense, net	-	(74)		-			(314)	EE	(171)
Total other (income)/expense, net	(14,192)	5,645	238		177		5,275		(2,857)
Income/(loss) before income taxes	5,791	6,370	4,961	-	(177)		191		17,136
Income tax expense (benefit)	-	(43)		-	1,344	Π	(1,069)	CC	232
Net income (loss)	\$ 5,791	\$ 6,413	\$ 4,961	\$ -	(1,521)	\$	1,260		\$ 16,904
Net income attributable to noncontrolling interest							3,313	DD	3,313
Net income attributable to controlling interest							-		13,591
Earnings per share (Note 6)									10,091
Net income per common share - Basic									\$ 0.16
Weighted average common shares outstanding - Basic									86,460,560
Net income per common share - Diluted									0.15
Weighted average common shares outstanding									0.10
- Diluted									111,475,855

### Unaudited Pro Forma Condensed Combined Statement of Operations For the year ended December 31, 2021 (in thousands, except per share data)

		r the Year En ecember 31, 2			Transact Adj	ion Acc justmen		For the Year Ended December 31, 2021	
	Waldencast Acquisition Corp. (Historical)	Obagi Global Holdings Limited (Adjusted, Note 2)	Milk Makeup LLC (Historical)	Reclassification Adjustments	Debt Refinance	Co	Business ombination ljustments		Pro Forma Combined
Net revenue	s -	\$ 178,681	\$ 47,076	s -		\$	_		\$ 225,757
Cost of goods sold (exclusive of depreciation and amortization shown	Ψ			Ŷ		Ψ	18.050	66	
separately below) Formation and operating costs	9,133	42,310	21,781	-			18,950	GG	83,041 9,133
Selling, general and administrative	9,133	- 94,457	30,764	-			60,742	BB	191,813
Sennig, general and administrative	-	94,437	50,704	-			5,676	FF	191,015
							174	JJ	
Research and development	-	6,991	-	-			-		6,991
Depreciation and amortization	-	13,580	1,975	-			12,744	GG	28,299
Income/(loss) from operations	(9,133)	21,343	(7,444)				(98,286)		(93,520)
Interest income on operating account	(1)		-	-			-		(1)
Interest income on marketable securities									
held in Trust Account	(52)	-	-	-			52	AA	-
Offering expenses related to warrant									
issuance	719	-	-	-			-		719
Change in fair value of forward purchase									
agreement liabilities	1,665	-	-	-			(1,665)	нн	-
Change in fair value of warrant liabilities	2,964	-	-	-	10.011		-		2,964
Loss on Extinguishment of Debt	-	2,317	-	-	10,311	11	-		12,628
Gain on PPP Loan forgiveness	-	(6,824)		-	002	TT	-		(6,824)
Interest expense, net Other (income)/expense, net	-	11,158 194	18 385	-	993	II	- (1,421)	FF	12,169 (842)
Total other (income)/expense, net	5,295	<b>6,845</b>	403	-	11,304		(3,034)	ЕĽ	20,813
Income/(loss) before income taxes	(14,428)	14,498	(7,847)		(11,304)		(95,252)		(114,333)
Income tax expense (benefit)	(14,420)	11,131	(7,047)		199	II	(18,329)	CC	(6,999)
1 ( )	\$ (14,428)		\$ (7,847)		(11,503)	\$	(76,923)	cc	(0,999) \$ (107,334)
Net (loss) income Net loss attributable to noncontrolling interest	5 (14,420)	\$ 3,307	5 (7,047)	ъ –	(11,505)	3	(19,107)	nn	(19,107)
Net loss attributable to controlling interest							(19,107)	עע	(19,107) (88,227)
Earnings per share (Note 6)									(00,227)
Net loss per common share - Basic and									
Diluted									\$ (1.02)
Weighted average common shares									. ()
outstanding - Basic and Diluted									86,460,560

#### NOTES TO UNAUDITED PRO FORMA CONDENSED COMBINED FINANCIAL INFORMATION

#### Note 1. Basis of pro forma presentation

The unaudited pro forma condensed combined financial statements have been prepared assuming the Business Combination is accounted for using the acquisition method of accounting with Waldencast as the acquiring entity. Under the acquisition method of accounting, Waldencast's assets and liabilities will retain their carrying values and the assets and liabilities associated with Milk and Obagi will be recorded at their fair values measured as of the acquisition date. The excess of the purchase price over the estimated fair values of the net assets acquired, if applicable, will be recorded as goodwill. The acquisition method of accounting is based on ASC 805 and uses the fair value concepts defined in ASC Topic 820, *Fair Value Measurements* ("ASC 820"). In general, ASC 805 requires, among other things, that assets acquired, and liabilities assumed be recognized at their fair values as of the acquisition date by Waldencast, who was determined to be the accounting acquirer.

ASC 820 defines fair value, establishes a framework for measuring fair value, and sets forth a fair value hierarchy that prioritizes and ranks the level of observability of inputs used to develop the fair value measurements. Fair value is defined in ASC 820 as "the price that would be received to sell an asset or paid to transfer a liability in an orderly transaction between market participants at the measurement date." This is an exit price concept for the valuation of the asset or liability. In addition, market participants are assumed to be buyers and sellers in the principal (or the most advantageous) market for the asset or liability. Fair value measurements for a non-financial asset assume the highest and best use by these market participants. Many of these fair value measurements can be highly subjective, and it is possible that other professionals applying reasonable judgment to the same facts and circumstances, could develop and support a range of alternative estimated amounts.

The transaction accounting adjustments represent management's estimates based on information available as of the date of the filing of the condensed combined financial information and do not reflect possible adjustments related to restructuring or integration activities that have to be determined.

The accompanying unaudited pro forma condensed combined financial information was prepared using the acquisition method of accounting in accordance with ASC 805 and are based on certain currently available information and certain assumptions and methodologies that Waldencast believes are reasonable under the circumstances. The unaudited condensed transaction accounting adjustments, which are described in the accompanying notes, may be revised as additional information becomes available. Therefore, it is likely that the actual adjustments will differ from the transaction accounting adjustments and it is possible the differences may be material. Waldencast believes that its assumptions and methodologies provide a reasonable basis for presenting all of the significant effects of the Business Combination based on information available to management at this time and that the transaction accounting adjustments give appropriate effect to those assumptions and are properly applied in the unaudited pro forma condensed combined financial information.

The historical financial statements have been adjusted in the unaudited pro forma condensed combined financial information to reflect transaction accounting adjustments in connection with the Business Combination as well as the distribution by Obagi to Cedarwalk of all of the issued and outstanding shares of capital stock of Obagi Hong Kong and certain related assets prior to the Closing of the Business Combination (the "Obagi China Distribution").

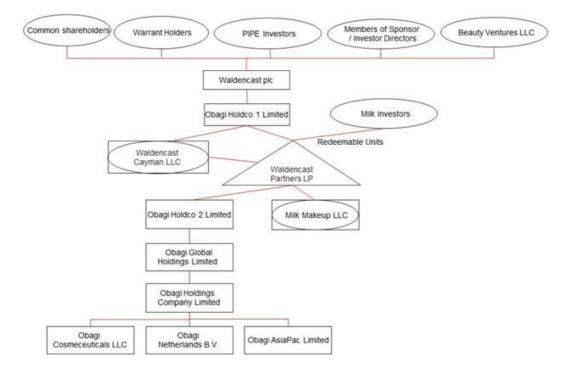
The unaudited pro forma condensed combined balance sheet as of June 30, 2022, assumes that the Business Combination occurred on June 30, 2022. The unaudited pro forma condensed combined statements of operations for the period for the six months ended June 30, 2022 and year ended December 31, 2021, present pro forma effect to the Business Combination as if it had been completed on January 1, 2021. These periods are presented on the basis of Waldencast being the accounting acquirer. The pro forma basic and diluted loss per share amounts presented in the unaudited pro forma condensed combined statement of operations are based upon the number of Class A ordinary shares outstanding, assuming the Business Combination and related transactions occurred on January 1, 2021.

#### Note 2. Description of the Business Combination

Pursuant to the Transaction Agreements, Obagi owners received a combination of cash and Class A ordinary shares in Waldencast and Milk owners received a combination of cash, partnership interest of Waldencast LP and Class B ordinary shares. The Business Combination was structured as an Up-C transaction, whereby the Milk shareholders as the Milk Members retained common units in Waldencast LP, which hold the net assets of Milk and Obagi. The Milk Members received approximately 19.6% of the economic interests in Waldencast LP.

The transaction occurred as follows: Obagi merged into Holdco 1 and became an indirect subsidiary of Waldencast, Milk was acquired by Waldencast through Waldencast LP and Holdco 1 acquiring the Milk Membership Units (organized as an "Up-C") through a subsidiary, and the Obagi assets was contributed to the Milk Up-C structure.

Below is a diagram of the final structure of the transaction:



#### Obagi China Distribution

In connection with the Obagi Merger, Obagi carved out its businesses located in China—Obagi Shanghai Cosmeceuticals Co. Ltd., Obagi Xi'an Pharmaceuticals Technology Co., Ltd., and Obagi Hong Kong Limited (the "Obagi China Business")—through the Obagi China Distribution. The adjusted Obagi results include adjustments to eliminate the assets, liabilities and operations of the Obagi China Business that was distributed to Cedarwalk.

Below is a summary of the carve-out adjustments recorded against the historical financial statements of Obagi to eliminate the assets, liabilities and operations of the Obagi China Businesses:

### Condensed Consolidated Balance Sheet as of June 30, 2022

(\$ in thousands, except share data)		Obagi Global Holdings Limited (Historical)		China Carve-Out Adjustments		Obagi Global Holdings Limited (Adjusted)	
ASSETS	(П	istorical)	Au	justiments	(A	ujusteu)	
ASSETS Current assets:							
Cash and cash equivalents	\$	6,742	\$	(500)	\$	6,242	
Restricted cash	ψ	650	ψ	(500)	ψ	650	
Accounts and note receivable, net		77,665		(2,500)		75,165	
Inventories		27,586		(6,797)		20,789	
Prepaid expenses		8,086		-		8,086	
Other current assets		374		-		374	
Total current assets	-	121,103		(9,797)		111,306	
Property, plant equipment, net		3,777		(138)		3,639	
Intangible assets, net		73,069		(2,973)		70,096	
Goodwill		44,489		(2,973)		44,489	
Other assets		1,274				1,274	
Total assets	0	,	Φ.	(12 000)	¢.	,	
	3	243,712	\$	(12,908)	\$	230,804	
LIABILITIES AND SHAREHOLDERS' EQUITY (DEFICIT)							
Current liabilities:							
Accounts payable	\$	18,323	\$	-	\$	18,323	
Current portion of long-term debt, net		22,603		-		22,603	
Other current liabilities		14,417		-		14,417	
Total current liabilities		55,343		-		55,343	
Long-term debt, net		100,764		-		100,764	
Deferred income tax liabilities		548		-		548	
Other liabilities		619		-		619	
Total liabilities		157,274		_		157,274	
Shareholder's equity							
Common stock, 25,000,000 shares authorized; \$0.50 par value; 8,000,002 shares issued and outstanding							
as of June 30, 2022 and December 31, 2021		4,000		-		4,000	
Additional paid-in capital		100,113		(27,291)		72,822	
Accumulated deficit		(17,713)		15,138		(2,575)	
Accumulated other comprehensive income (loss)		38		(755)		(717)	
Total shareholders' equity (deficit)		86,438	-	(12,908)		73,530	
TOTAL LIABILITIES AND SHAREHOLDER'S EQUITY (DEFICIT)	\$	243,712	\$	(12,908)	\$	230,804	
	*	,. 12	¥	(12,200)	-	200,00	

### Condensed Consolidated Statements of Operations for the six months ended June 30, 2022

(\$ in thousands)	H L	gi Global oldings imited storical)	China Carve-Out Adjustments	Obagi Global Holdings Limited (Adjusted)
Net revenue	\$	106,440	\$ (6,786)	\$ 99,654
Cost of goods sold (exclusive of depreciation and amortization shown separately below)		24,701	(1,920)	22,781
Selling, general and administrative		68,418	(13,898)	54,520
Research and development		3,262	-	3,262
Depreciation and amortization		7,369	(293)	7,076
Total operating expenses		103,750	(16,111)	87,639
Operating (loss) income		2,690	9,325	12,015
Interest expense		5,719	-	5,719
Other expense, net		(74)	-	(74)
(Loss)/Income before income taxes		(2,955)	9,325	6,370
Income tax expense (benefit)		(40)	(3)	(43)
Net (loss)/income	\$	(2,915)	\$ 9,328	\$ 6,413

Condensed Consolidated Statements of Operations for the year ended December 31, 2021

<u>(</u> \$ in thousands)	Obagi Global Holdings Limited (Historical)			China Carve-Out Adjustments		Carve-Out		lings China ited Carve-Out orical) Adjustments		Holdings China Limited Carve-Out		agi Global Ioldings Limited Adjusted)
Net revenue	\$	206,069	\$	(27,388)	\$	178,681						
Cost of goods sold (exclusive of depreciation and amortization shown separately below)		48,708		(6,398)		42,310						
Selling, general and administrative		118,243		(23,786)		94,457						
Research and development		6,991		-		6,991						
Depreciation and amortization		14,053		(473)		13,580						
Total operating expenses		187,995		(30,657)		157,338						
Operating income		18,074		3,269		21,343						
Interest expense		11,156		2		11,158						
Loss on Extinguishment of Debt		2,317		-		2,317						
Gain on PPP Loan forgiveness		(6,824)		-		(6,824)						
Other expense, net		194		-		194						
Income before income taxes		11,231		3,267		14,498						
Income tax expense (benefit)		11,301		(170)		11,131						
Net (loss) income	\$	(70)	\$	3,437	\$	3,367						

#### 2022 Credit Agreement

On June 24, 2022, Waldencast entered into the 2022 Credit Agreement with a syndicate of lenders led by JPMorgan Chase Bank, N.A., as administrative agent. The 2022 Credit Agreement provided the combined company with a term loan of \$175.0 million (the "Term Loan") and a revolving credit facility of \$11.1 million with a borrowing capacity up to \$50.0 million (the "Revolver"), for a total outstanding balance of \$186.1 million at the Closing Date.

The Term Loan and the Revolver will mature on July 26, 2026. Borrowings under the Term Loan were used to, among other things, repay outstanding amounts under, and terminate, the existing credit facilities of Obagi and Milk.

Waldencast is currently evaluating the accounting for the debt refinancing but has assumed that debt extinguishment accounting is applied for pro forma purposes. Depending on the completion of such analysis, there may be changes in the amount of estimated debt extinguishment gains or losses. However, such changes are not expected to be material. Refer to adjustments (L) and (II) for the impact of the 2022 Credit Agreement on the Unaudited Pro Forma Condensed Combined Balance Sheet as of June 30, 2022 and Unaudited Pro Forma Condensed Combined Statement of Operations for the six months ended June 30, 2022 and year ended December 31, 2021.

#### **Note 3. Accounting Policies**

Management has performed an initial review of the accounting policies of each entity to conform the accounting policies to those of Waldencast, the accounting acquirer. In doing so, management identified presentation differences that would have an impact on the unaudited pro forma condensed combined financial information and recorded necessary adjustments. In addition, adjustments were made to the historical presentation of the statement of operations and balance sheets of Obagi and Milk to conform to the financial statement presentation Waldencast.

Management will perform a comprehensive review of accounting policies for each entity and conform them to the accounting policies of Waldencast as the accounting acquirer. As a result of the review, management may identify differences between the accounting policies of the entities which, when conformed, could have a material impact on the financial statements of the post-combination company.

#### Note 4. Adjustments to Pro Forma Condensed Combined Balance Sheet

Explanations of the adjustments to the pro forma balance sheet are as follows:

- (A) Reflects the reclassification of \$345.3 million of cash and cash equivalents and investments held in the trust account that became available for transaction consideration, transaction expenses, underwriting commission, redemption of Waldencast public shares, and the operating activities of Waldencast following the Business Combination.
- (B) Reflects the payment of \$76.2 million in estimated transaction costs, net of the relief of prepaid transaction costs of \$0.3 million, out of the total estimated transaction costs of approximately \$88.5 million, comprised of advisory, banking, printing, legal, and accounting fees and equity issuance costs that are expensed as a part of the Business Combination. Of the \$76.2 million of payment in estimated transactions costs, \$18.9 million was previously accrued, \$12.1 million was recorded as deferred underwriting and the remaining balance of \$45.5 million was expensed through Accumulated Deficit, all of which were partially offset by the relief of prepaid transaction costs of \$0.3 million.
- (C) Reflects the gross cash proceeds of \$118.0 million generated from the PIPE Financing through the issuance of 11,800,000 shares of Class A ordinary shares to the PIPE Investors and allocated to Class A ordinary shares and Additional paid-in-capital using a par value of \$0.0001 per share and a purchase price of \$10.00 per share, respectively.
- (D) Reflects the gross proceeds from the Sponsor and Beauty Ventures in the amount of \$160.0 million and \$173.0 million, respectively and allocated to Class A ordinary shares and Additional paid-in capital using a par value of \$0.0001 per shares and a purchase of \$10.00 and the settlement of Waldencast's related Forward Purchase Agreements liability of \$13.3 million through the issuance of Class A shares.
- (E) Represents the purchase price allocation adjustments resulting from the Business Combination. The calculation of the purchase price and allocation to assets acquired and liabilities assumed is preliminary. The preliminary allocation to assets and liabilities is based on estimates, assumptions, valuations, and other studies that have not progressed to a stage where there is sufficient information to make a definitive calculation. Accordingly, the purchase price allocation reflected in the unaudited transaction accounting adjustments will remain preliminary until Waldencast determines the final purchase price and the fair values of assets acquired and liabilities assumed. The final determination of the purchase price and related allocation is anticipated to be completed as soon as practicable after the completion of the Business Combination. Potential differences may include, but are not limited to, changes in allocation to intangible assets and change in fair value of financing receivable, deferred tax liability, and property and equipment. Equity consideration was calculated using a \$8.72 share price as of the Closing Date.



The following summarizes the purchase price accounting pro forma adjustments made to the unaudited pro forma condensed combined balance sheet as of June 30, 2022, net of reversals of any historical amounts:

(\$ in thousands)	Milk	 Obagi	 Total
Cash consideration	\$ 112,500	\$ 317,475	\$ 429,975
Inventory fair value	9,263	9,687	18,950
Intangibles	141,500	391,904	533,404
Deferred Tax Liability	-	72,255	72,255
Goodwill	136,382	184,824	321,206
Additional paid-in-capital	174,644	196,681	371,325

#### **Obagi Purchase Price Allocation**

- - -

The following is a preliminary estimate of the fair value of consideration for Obagi and a preliminary purchase price allocation in connection with the Business Combination.

(\$ in thousands)	
Equity consideration	\$ 246,231
Cash consideration to Sellers	327,500
Cash consideration reduction related to Conditional Consent, Waiver & Acknowledgment	(10,025)
Fair value of vested roll-over equity awards	26,544
Repayment of debt	123,367
Total purchase consideration	\$ 713,617
Cash and cash equivalents	 6,242
Restricted cash	650
Accounts and notes receivable, net	75,165
Inventories	30,475
Prepaid expenses	8,086
Other current assets	374
Property, plant and equipment, net	3,777
Intangible assets, net	462,000
Goodwill	229,313
Deferred income taxes	-
Other assets	1,274
Accounts payable	(18,323)
Other current liabilities	(14,417)
Current portion of long-term debt, net	-
Long-term debt, net	-
Deferred tax liability	(70,380)
Other liabilities	 (619)
Fair value of net assets acquired from Obagi	\$ 713,617

Purchase Consideration: The estimated value of the Obagi rollover equity awards attributable to pre-combination service as of the Closing Date of \$26.5 million was included in the total purchase consideration. As part of the Obagi China Distribution, Waldencast and Cedarwalk entered into the Conditional Consent, Waiver and Acknowledgment Agreement whereby the parties agreed that any inventory on hand purchased by Obagi on behalf of the Obagi China Businesses would be settled at close via a reduction in the cash consideration paid to the Obagi sellers by Waldencast. The reduction in the cash consideration amounted to \$10.0 million as of the Closing Date.

*Inventories:* Obagi's inventory is mainly comprised of finished goods, as Obagi leverages contract manufacturers to source, manufacture and package its products. Obagi carries minimal work-in-progress inventory as (i) an assortment of finished goods that are grouped together by third-party packagers and sold as kits, and (ii) certain raw materials are purchased on behalf of some of its contract manufacturers. The fair value of the finished goods was determined using the comparative sales method, which utilizes the actual or expected selling prices of finished goods to customers as a basis for determining fair market values of those finished goods.

Intangible Assets: The following describes intangible assets that may be identified that met either the separability criterion or the contractual-legal criterion described in ASC 805, and the anticipated valuation approach. The trademarks represent the over-arching name of all Obagi's products and is valued using a relief from royalty method. Formulations developed by Obagi differentiate them from others in the market and are valued using the relief from royalty method. The customer lists represent the relationships that Obagi has with partners, resulting in distribution covering over 60 countries around the world, also valued using a relief from royalty method. The licensing agreements give Obagi the right to use certain IP assets of Rohto, as well as allowing Rohto to use the Obagi name for products they manufacture and distribute in Japan for which Obagi receives a royalty. The licensing agreements are valued using the discounted cash flow method.

(\$ in thousands, except for weighted average useful life)	Weighted average useful life (years)	I	Fair value	si	for the six months ended		ortization xpense for the ur ended ember 31, 2021
Trade name/trademark	Indefinite	\$	297,000	\$	-	\$	-
Licensing agreements	10		132,000		6,600		13,200
Formulations	10		10,000		500		1,000
Customer / distributor relationships	10		23,000		1,150		2,300
Reversal of historical balance and amortization	N/A		(70,096)		(6,756)		(13,469)
Total Adjustment		\$	391,904	\$	1,494	\$	3,031

Deferred Tax Liability: This adjustment reflects the establishment of deferred tax liabilities on the Obagi fair value purchase accounting adjustments, resulting in an ending deferred tax liability balance of \$70.4 million. Note that this deferred tax liability is a sufficient source of income to realize the historical Obagi deferred tax assets and these adjustments include the release of the historical Obagi valuation allowance of \$14.3 million. The unaudited pro forma condensed combined financial information does not reflect the income tax effects of the Milk pro forma adjustments as any change in the deferred tax balance would be offset by an increase in the valuation allowance given that Milk has incurred cumulative losses in recent years.

*Goodwill:* Goodwill represents Obagi's assembled workforce, as well as the future economic benefits arising from the results of the Business Combination that will enhance Obagi products available to both new and existing customers, and increase its competitive position. The pro forma adjustment of \$184.8 million reflects the goodwill generated from the Obagi Merger of \$229.3 million, net of the elimination of historical Obagi goodwill of \$44.5 million.

### Milk Purchase Price Allocation

The following is a preliminary estimate of the fair value of consideration for Milk transferred and a preliminary purchase price allocation in connection with the Business Combination.

(\$ in thousands)	
Equity consideration	\$ 184,029
Cash consideration to Sellers	112,500
Fair value of vested roll-over equity awards	5,912
Equity based compensation treated as consideration (Acceleration of Awards)	8,599
Repayment of debt	1,500
Total purchase consideration	\$ 312,540
Cash	2,769
Accounts receivable, net	6,390
Inventories	34,098
Prepaid expenses and other current assets	453
Prepaid supplier	387
Property, plant equipment, net	5,938
Intangible assets, net	141,500
Goodwill	136,382
Accounts payable	(6,590)
Tenant allowance liability - current	(161)
Accrued expenses and other current liabilities	(6,328)
Line of credit	-
Warrant liabilities	(148)
Deferred rent - non-current	(1,172)
Tenant allowance liability - non-current	 (978)
Fair value of net assets acquired from Milk	\$ 312,540

*Purchase Consideration*: The equity consideration of \$184.0 million reflects the fair value of the Milk Members' noncontrolling economic interest in Waldencast LP Common Units, which will be redeemable at the option of the holder of such units, and if such option is exercised, will be exchangeable, at the option of Waldencast, for an equal number of Class A ordinary shares or cash (together with the cancellation of an equal number of shares of voting, Class B ordinary shares) into Class A ordinary shares on a 1-for-1 basis. \$8.6 million of the total purchase consideration relates to the acceleration of equity awards for certain Milk executives. Of that amount, \$1.7 million relates to equity awards with a performance component based on Milk's value at the Closing Date. The \$1.7 million was based on the achievement of performance objectives that resulted in 33% of the objective achieved. As such, 33% of the awards were accelerated. The remaining 67% of the performance awards were forfeited.

*Inventories:* Milk utilizes contract manufacturers to source, manufacture, and package its products. Thus, Milk primarily holds finished goods inventory. The fair value of the finished goods was determined using the comparative sales method, which utilizes the actual or expected selling prices of finished goods to customers as a basis for determining fair market values of those finished goods.

Intangible Assets: The following describes intangible assets that may be identified that met either the separability criterion or the contractual-legal criterion described in ASC 805, and the anticipated valuation approach. The trademarks represent Milk's increasing brand presence in the cosmetics and skincare market and is valued using a relief from royalty method. Formulations developed by Milk represent their proprietary formulas in their products, and they are upgraded every 3-5 years. The formulations are valued using the relief from royalty method. The customer/distributor relationships mainly consisted of Milk's relationship with Sephora, its key distributor. Sales directly to Sephora accounted for approximately 74% of gross revenue and sales indirectly to Sephora through major retailer distribution arrangements accounted for approximately 17% of gross revenue for the six months ended June 30, 2022. The customer/distributor relationships are valued using the distributor method.

The unaudited pro forma condensed combined financial information does not reflect the income tax effects of the Milk pro forma adjustments as any change in the deferred tax balance would be offset by an increase in the valuation allowance given that Milk has incurred cumulative losses in recent years.

(\$ in thousands, except for weighted average useful life)	Weighted average useful life (years)	F	iir value	Amortization expense for the six months ended June 30, 2022		expense Amortization for the expense x months for the ended year ended	
Trade name/trademark	15	\$	126,000	\$	4,200	\$	8,400
Formulations	6		1,500		125		250
Customer / distributor relationships	13		14,000		538		1,077
Reversal of historical balance and amortization	N/A		-		-		(14)
Total		\$	141,500	\$	4,863	\$	9,713

*Goodwill:* Goodwill of \$136.4 million represents Milk's assembled workforce, as well as the future economic benefits arising from the results of the business combination that will enhance Milk's products available to both new and existing customers, and increase Milk's competitive position.

- (F) Reflects the reclassification of \$345.3 million of Class A ordinary shares subject to possible redemption from temporary equity to permanent equity and \$147.2 million related to the settlement of Milk Preferred Units into additional paid in capital of the combined company.
- (G) Represents the elimination of the historical accumulated deficit of Obagi and Milk of \$2.6 million and \$122.6 million, respectively, into additional paid in capital of the combined company as part of the purchase accounting adjustments.
- (H) Reflects the settlement of Obagi's historical equity into additional paid in capital of \$4.0 million.
- (I) Represents the transaction accounting adjustments to record the noncontrolling interest in Milk of \$170.4 million, which was calculated based on the noncontrolling interest percentage of 19.6% multiplied by the pro forma net assets of the combined company.
- (J) Represents the stock settlement of amounts due from an officer of \$0.7 million, which reduced the equity consideration to Milk by 67,778 Class A ordinary shares, and cash settlement of amounts due from other officers of \$0.1 million.
- (K) Represents the conversion of the Working Capital Loan into warrants.



(L) Represents the proceeds from the 2022 Credit Agreement, net of unamortized debt issuance costs, repayment of historical Obagi and Milk debts, elimination of historical Obagi debt issuance costs and payment of payment of exit fees from the extinguishment of historical Obagi debt as further shown below:

(\$ in thousands)	Total
New debt	186,117
New debt issuance costs (contra-liability)	(3,884)
New debt issuance costs (asset) <sup>(1)</sup>	(1,110)
Repayment of historical Obagi debt <sup>(2)</sup>	(127,351)
Obagi debt exit fee <sup>(2)</sup>	(6,327)
Repayment of historical Milk Debt	(1,500)
Impact to Cash and Cash Equivalents	45,944
Elimination of historical Obagi debt issuance costs <sup>(3)</sup>	(3,984)
Obagi debt exit fee <sup>(2)</sup>	(6,327)
Deferred tax liability	2,423
Total Impact to Accumulated Deficit	(7,888)

	Current	Long-term	Total
New debt issuance costs (asset) <sup>(1)</sup>	278	832	1,110
Total impact to Assets	278	832	1,110
	Current	Long-term	Total
Repayment of historical Obagi debt	(25,125)	(102,226)	(127,351)
Elimination of historical Obagi debt issuance costs <sup>(3)</sup>	2,522	1,462	3,984
Deferred tax liability	-	(2,423)	(2,423)
Repayment of historical Milk debt	(1,500)	-	(1,500)
New debt	8,750	177,367	186,117
New debt issuance costs (contra-liability)	(971)	(2,913)	(3,884)
Total impact to liabilities	(16,324)	71,266	54,942

(1) The new debt issuance costs related to the Revolver of approximately \$1.1 million are classified as a deferred asset.

- (2) As of the Closing Date, the proceeds from the new debt of were used to 1) repay Obagi's historical debt, which had an outstanding balance of \$128.8 million 2) pay accrued interest expense of \$0.8 million, and 3) pay an exit fee of \$6.3 million, which is reflected as part of Loss on Extinguishment of Debt on the Unaudited Pro Forma Condensed Combined Statement of Operations for the year ended December 31, 2021, represented by adjustment (II).
- (3) The elimination of historical Obagi debt issuance costs is reflected as part of Loss on Extinguishment of Debt on the Unaudited Pro Forma Condensed Combined Statement of Operations for the year ended December 31, 2021, represented by adjustment (II).
- (M) Reflects the redemption of 30,021,946 public shares for aggregate redemption payments of \$300.9 million allocated to Class A ordinary shares and Additional Paid-In Capital using a par value \$0.0001 per share and a redemption price of \$10.02 per share, respectively.
- (N) Reflects the cash settlement of Milk's warrants.
- (O) Reflects the issuance of additional 20,000 Class A ordinary shares to investor directors at the Closing Date.

#### Note 5. Adjustments to Pro Forma Condensed Combined Statements of Operations

Explanations of the adjustments to the pro forma statement of operations are as follows:

- (AA) Represents the elimination of investment income related to the marketable securities held in the trust account.
- (BB) Reflects the total estimated transaction costs expensed as a part of the Business Combination in the statement of operations for the year ended December 31, 2021. Transaction costs are reflected as if incurred on January 1, 2021, the date the Business Combination is deemed to have occurred for the purposes of the unaudited pro forma condensed statement of operations.
- (CC) For the six month period ended June 30, 2022, this adjustment reflects the estimated income tax effect of the pro forma adjustments. The tax effect of the pro forma adjustments was calculated using the historical statutory rates in effect for the periods presented. The tax effect does not reflect the income tax effects of the Milk pro forma adjustments as any deferred tax effect would be offset by an increase in the valuation allowance given that Milk has incurred cumulative losses in recent years. Transaction costs expected to be incurred in connection with the Business Combination have not been assessed for deductibility for income tax purposes and accordingly are assumed to be nondeductible for pro forma purposes. For the year ended December 31, 2021, this adjustment reflects (1) the removal of the 2021 Obagi valuation allowance of \$14.3 million that was recorded in 2021 and will be removed as a proforma adjustment due to the company being able realize its deferred tax assets after including purchase accounting deferred tax liabilities, and (2) the estimated income tax effect of the pro forma adjustments. The tax effect of the pro-forma adjustments was calculated using the historical statutory rates in effect for the periods presented. The tax effect does not reflect the income tax effects of the Milk pro forma adjustments as any deferred tax effect would be offset by an increase in the valuation allowance given that Milk has incurred cumulative losses in recent years. Transaction costs incurred in connection with the Business Combination have not been assessed for deductibility for income tax purposes and accordingly are assumed to be nondeductible for pro forma adjustments as any deferred tax effect would be offset by an increase in the valuation allowance given that Milk has incurred cumulative losses in recent years. Transaction costs incurred in connection with the Business Combination have not been assessed for deductibility for income tax purposes and accordingly are assumed to be nondeductibl
- (DD) Reflects noncontrolling interest in Milk. For the six months ended June 30, 2022, net income attributable to noncontrolling interest was \$3.3 million. For the year ended December 31, 2021, net loss attributable to noncontrolling interest was \$19.1 million.
- (EE) Obagi Worldwide entered into the IP License Agreement with Obagi Hong Kong, which requires Obagi Hong Kong to pay Obagi a royalty of 5.5% on gross sales of licensed products and services, less taxes and refunded returns. This adjustment reflects royalty income of \$0.3 million and \$1.4 million that would have been received for the six months ended June 30, 2022 and year ended December 31, 2021, respectively.
- (FF) Reflects the incremental fair value of unvested equity awards that will roll over into equity awards of Waldencast. The fair value was measured and recorded using the Black-Scholes model using the assumed stock price of Waldencast shares at Closing of \$8.72 and the exercise price of the original awards converted based on the contractual exchange ratios for the rollover.
- (GG) Reflects the incremental amortization expense and cost of goods sold related to the fair value adjustments for intangible assets and inventory for both Milk and Obagi. Refer to the tables below show the breakout of each of these adjustments:

	Intangible Ass	Intangible Assets Adjustments		
(\$ in thousands)	Amortization expense for the six months ended June 30, 2022	Amortization expense for the year ended December 31, 2021		
Obagi				
Trade name/trademark	\$ -	\$ -		
Licensing agreements	6,600	13,200		
Formulations	500	1,000		
Customer / distributor relationships	1,150	2,300		
Reversal of historical amortization of intangible assets	(6,756)	(13,469)		
Milk				
Trade name/trademark	4,200	8,400		
Formulations	125	250		
Customer / distributor relationships	538	1,077		
Reversal of historical amortization of intangible assets		(14)		
Total	\$ 6,357	\$ 12,744		



	Inventory Adjustments		
(\$ in thousands)	six months sold for ended year en June 30, Decemb		ost of goods old for the ear ended ccember 31, 2021
Milk	\$	\$	9,263
Obagi	\$	- \$	9,687
Total	\$	\$	18,950

(HH) Represents the elimination of the fair value adjustment as Waldencast's Forward Purchase Agreements liability will be settled in connection with the Business Combination.

(II) Represents differences in interest expense and amortization of debt issuance costs and a one-time charge to Loss on Extinguishment of Debt on the Unaudited Pro Forma Condensed Combined Statement of Operations for the year ended December 31, 2021, as a result of incurring new debt under the 2022 Credit Agreement and extinguishing historical Obagi debt under the 2021 Credit Agreement. The interest rate of the new debt is 5.9%, which is the sum of the Term SOFR rate of 2.3%, plus 0.1% ("Adjusted Term SOFR Rate") and the Applicable Rate of 3.5%, as defined in the 2022 Credit Agreement.

(\$ in thousands)	e f six J	nterest xpense for the months ended une 30, 2022	e i ye:	Interest expense for the ar ended ember 31, 2021
Elimination of historical Obagi interest expense and amortization of debt issuance costs	\$	(5,719)	\$	(11,158)
Interest expense and amortization of debt issuance costs on new debt		5,896		12,151
Income tax expense attributed to the elimination of historical Obagi interest expense and amortization of debt issuance costs		1,344		2,622
Transaction Accounting Adjustment	\$	1,521	\$	3,615

A 0.125% change in the floating rate would result in the following additional expense by period:

				Interest
			Interest	expense
	Total		expense	for the
	outstanding		for the	six months
	principal	Change in	year ended	ended
	as of	floating	December 31,	June 30,
Borrowing Type	Closing	rate	2021	2022
Term Loan	175,000	0.125%	219	55
Revolver	11,117	0.125%	14	3

(JJ) Reflects the compensation cost associated with the issuance of additional 20,000 Class A ordinary shares to investor directors at the Closing Date.

# Note 6. Pro Forma Earnings Per Share Information

As a result of the Business Combination, for the six months ended June 30, 2022, the pro forma basic number of shares is reflective of 86,460,560 Class A ordinary shares outstanding. The diluted number of shares is reflective of 111,475,855 Class A ordinary shares after giving effect to the conversion of Class B ordinary shares (and exchange of the related noncontrolling interests) and certain dilutive stock compensation awards. For the year ended December 31, 2021, both the pro forma basic and diluted number of shares are reflective of 86,460,560 Class A ordinary shares outstanding because all potentially dilutive securities are antidilutive due to the pro forma net loss.

(in thousands, except share data)		ix Months Ended June 30, 2022	-	ear Ended cember 31, 2021
Pro forma net income/(loss) attributable to Waldencast	\$	13,591	\$	(88,227)
Weighted average shares of Class A ordinary shares outstanding - basic		86,460,560		86,460,560
Net income/(loss) per share - basic	\$	0.16	\$	(1.02)
(in thousands, except share data)	S	ix Months Ended June 30, 2022		ear Ended cember 31, 2021
Pro forma net income/(loss) attributable to Waldencast	\$	13,591	\$	(88,227)
Plus: additional income, net of estimated taxes, upon conversion of noncontrolling interests and Class B non-economic voting shares		3,313		-
Pro forma net income/(loss) for dilutive purposes	\$	16,904	\$	(88,227)
Weighted average pro forma shares of Class A ordinary shares outstanding	_	86,460,560		86,460,560
Plus: additional shares upon conversion of noncontrolling interests and Class B non-economic voting shares		21,104,225		-
Plus: dilutive effect of stock compensation awards		3,911,070		-
Weighted average pro forma shares of Class A ordinary shares outstanding - diluted		111,475,855		86,460,560
Net income/(loss) per share - diluted	\$	0.15	\$	(1.02)

Earnings per share ("EPS") exclude warrants that would be anti-dilutive to pro forma EPS. Below is a summary of anti-dilutive instruments that were excluded from the pro forma EPS for the six months ended June 30, 2022 and year ended December 31, 2021:

	Six Months Ended June 30, 2022	Year Ended December 31, 2021
Public Warrants (IPO)	11,499,950	11,499,950
Private Placement Warrants (Founder)	5,933,333	5,933,333
Warrants (Sponsor Forward Purchase Agreement)	5,333,333	5,333,333
Warrants (3rd Party Forward Purchase Agreement)	5,766,666	5,766,666
Warrants (Working Capital Loan) <sup>(1)</sup>	1,000,000	1,000,000

(1) During the year ended December 31, 2021, certain Waldencast officers and directors loaned Waldencast funds in the form of promissory notes for working capital needs. At the Closing Date, the notes were converted into warrants at a price of \$1.50 per warrant. Such warrants will be identical to the Private Placement Warrants. The warrants have been reflected in the pro forma financial statements (See adjustment K above). The warrants are anti-dilutive at Closing and do not impact dilutive EPS.

# SELECTED UNAUDITED PRO FORMA CONDENSED COMBINED FINANCIAL INFORMATION

The following summary unaudited pro forma condensed combined financial data (the "summary pro forma data") gives effect to the Business Combination contemplated by the Business Combination Agreement described in the section entitled "Unaudited Pro Forma Condensed Combined Financial Information."

The summary unaudited pro forma condensed combined balance sheet data as of June 30, 2022 gives pro forma effect to the Business Combination as if it had occurred on June 30, 2022. The summary unaudited pro forma condensed combined statement of operations data for the six months ended June 30, 2022 and for the year ended December 31, 2021 gives pro forma effect to the Business Combination as if it had occurred on January 1, 2021.

The summary pro forma data have been derived from, and should be read in conjunction with, the unaudited pro forma condensed combined financial information of the combined company appearing elsewhere in this Form F-1 and in our definitive proxy statement/final prospectus dated July 7, 2022, and filed by us with the SEC on July 7, 2022 (including the accompanying notes). The unaudited pro forma condensed combined financial information is based upon, and should be read in conjunction with, the historical financial statements of Waldencast, Obagi and Milk and related notes included in this Form F-1 and in our definitive proxy statement/final prospectus dated July 7, 2022, and filed by us with the SEC on July 7, 2022, and filed by us with the SEC on July 7, 2022. The summary pro forma data have been presented for informational purposes only and are not necessarily indicative of what the combined company's financial position or results of operations actually would have been had the Business Combination been completed as of the dates indicated. In addition, the summary pro forma data do not purport to project the future financial position or operating results of the combined company.

The following table presents summary pro forma data after giving effect to the Business Combination:

(in thousands, except share and per share data)	Pro Forma Combined
Summary Unaudited Pro Forma Condensed Combined Statement of Operations Six Months June 30, 2022	
Revenue	138,202
Net income	16,904
Pro forma adjusted EBITDA	32,448
Net income per share - basic	0.16
Weighted-average common shares outstanding - basic	86,460,560
Net income per share - diluted	0.15
Weighted-average common shares outstanding - diluted	111,475,855
Summary Unaudited Pro Forma Condensed Combined Statement of Operations Year Ended December 31, 2021	
Revenue	225,757
Net loss	(107,334)
Pro forma adjusted EBITDA	38,772
Net loss per share - basic and diluted	(1.02)
Weighted-average common shares outstanding - basic and diluted	86,460,560
Summary Unaudited Pro Forma Condensed Combined Balance Sheet as of June 30, 2022	
Total assets	1,181,406
Total liabilities	311,969
Total equity	869,437

We believe that pro forma adjusted EBITDA is useful to investors as a means of evaluating operating performance and reflects the EBITDA of Waldencast, Obagi, and Milk on a combined basis. Pro forma adjusted EBITDA is a non-GAAP measure, which is an addition to, and not a substitute for or superior to, measures of financial performance prepared in accordance with GAAP and should not be considered as alternatives to performance measures derived in accordance with GAAP. Non-GAAP financial measures as used by us may not be comparable to similarly titled amounts used by other companies.

We believe these non-GAAP financial measures:

- reflect the ongoing business of the combined company in a manner that allows for meaningful period-to-period comparison and analysis of trends in its business, as they exclude certain non-recurring income and expense that do not occur regularly as part of the normal activities;
- provide useful information in understanding and evaluating the underlying sustainable performance of the combined business across periods; and
- provide a normalized view of the operating performance of the combined business by excluding items that are either noncash or infrequently occurring in nature.

Pro forma adjusted EBITDA is one of the primary measures management of the combined company will use for planning and budgeting processes, and to monitor and evaluate financial and operating results.

Pro forma adjusted EBITDA gives effect to the Business Combination (including the Obagi China Distribution) as if it had been consummated on January 1, 2021.

The table below presents our pro forma adjusted EBITDA reconciled to our net Income/(loss), the closest GAAP measure for the period indicated:

(in thousands)	Six months ended June 30, 2022	Year ended December 31, 2021	
Pro Forma Net Income (Loss)	\$ 16,904	\$ (107,334)	
Adjusted For:			
Interest expense, net	5,916	12,168	
Income tax benefit	232	(6,999)	
Depreciation and amortization	14,602	28,299	
Transaction costs <sup>(1)</sup>	-	76,434	
Loss on extinguishment of debt	-	12,628	
Gain on PPP loan forgiveness	-	(6,824)	
Stock-based compensation expense	2,848	5,927	
Inventory fair value adjustment <sup>(2)</sup>	-	18,950	
Change in fair value of warrant liabilities	(8,602)	2,964	
Restructuring costs <sup>(3)</sup>	289	1,972	
Loss on disposal of assets	24	166	
Foreign currency transaction loss	235	421	
Pro Forma Adjusted EBITDA	\$ 32,448	\$ 38,772	

(1) Includes mainly professional service fees in connection with the Business Combination.

(2) Reflects non-cash, non-recurring fair value inventory step-up adjustment as part of the purchase accounting in connection with the Business Combination.

(3) Reflects one-time expenses in connection with realignment of Obagi's organizational structure to support new strategies and relocate corporate headquarters.

# WALDENCAST'S MANAGEMENT'S DISCUSSION AND ANALYSIS OF FINANCIAL CONDITION AND RESULTS OF OPERATIONS

References in this prospectus to "we," "us" or the "Company" refer to Waldencast plc. References to our "management" or our "management team" refer to our officers and directors, and references to the "Sponsor" refer to Waldencast Long-Term Capital LLC. The following discussion and analysis of our financial condition and results of operations should be read in conjunction with the financial statements and the notes thereto contained elsewhere in this prospectus. Certain information contained in the discussion and analysis set forth below includes forward-looking statements that involve risks and uncertainties.

#### Overview

We were a blank check company incorporated in the Cayman Islands on December 8, 2020 formed for the purpose of effecting a merger, share exchange, asset acquisition, share purchase, reorganization or similar business combination. We effectuated the Business Combination using cash derived from the proceeds of the initial public offering and the sale of the private placement warrants, our shares, debt or a combination of cash, shares and debt.

We completed our initial public offering on March 18, 2021 and completed the Business Combination on July 27, 2022 as described below.

### **Recent Developments**

On July 27, 2022, subsequent to the fiscal quarter ended June 30, 2022, the fiscal quarter to which the accompanying financial statements relate, we consummated the Business Combination with (i) Obagi and Merger Sub pursuant to the Obagi Merger Agreement, by and among us, Obagi and Merger Sub; and (ii), Milk, Holdco 1, Waldencast LP, the Milk Members, and the Equityholder Representative, pursuant to the Milk Equity Purchase Agreement by and among us, Holdco 1, Waldencast LP, Milk, the Milk Members and the Equityholder Representative.

Upon the consummation of the Business Combination: (i) Merger Sub merged with and into Obagi and the separate corporate existence of Merger Sub ceased, with Obagi surviving as our indirect subsidiary; (ii) in connection with the Obagi Merger, among other things, each outstanding ordinary share of Obagi as of immediately prior to the effective time of the Obagi Merger (other than in respect of Excluded Shares (as defined in the Obagi Merger Agreement)) was cancelled and converted into the right to receive (a) an amount in cash equal to the quotient obtained by dividing (1) the Obagi Merger Agreement) by (2) the number of Aggregate Fully Diluted Company Common Shares (as defined in the Obagi Merger Agreement), and (b) a number of Class A ordinary shares equal to the quotient obtained by dividing (1) the Obagi Stock Consideration (as defined in the Obagi Merger Agreement) by (2) the number of Aggregate Fully Diluted Company Common Shares (as defined in the Obagi Merger Agreement) by (2) the number of Aggregate Fully Diluted Company Common Shares (as defined in the Obagi Merger Agreement) by (2) the number of Aggregate Fully Diluted Company Common Shares (as defined in the Obagi Merger Agreement) by (2) the number of Aggregate Fully Diluted Company Common Shares; (iii) the Milk Purchasers acquired from the Milk Members and the Milk Members sold to the Milk Purchasers the Milk Membership Units in exchange for the Milk Cash Consideration (as defined in the Milk Equity Purchase Agreement), which consist of Waldencast LP Common Units exchangeable for our Class A ordinary shares, and our Class B ordinary shares; and (iv) in connection with the Milk Transaction, among other things, (a) Holdco 1 purchased from the Milk Members a percentage of the Milk Membership Units in exchange for (1) the Milk Cash Consideration and (2) a number of our Class B ordinary shares equal to the Milk Equity Consideration and (b) Waldencast LP purchased from the Milk Equity Consideration and (b) Waldencast LP purchased from the Milk Equity Con

Immediately following consummation of the Business Combination, (i) Holdco 1 contributed its equity interest in (a) Milk to Waldencast LP in exchange for limited partnership units in Waldencast LP and (b) Holdco 2 in exchange for limited partnership units in Waldencast LP. The combined company is organized in an "Up-C" structure, in which the equity interests of Obagi and Milk are held by Waldencast LP. We, in turn, hold our interests in Obagi and Milk through Waldencast LP and Holdco 1.

Prior to the consummation of the Business Combination, following the approval of our shareholders, and in accordance with the Cayman Act, the Jersey Companies Law and our Constitutional Document, we effected a deregistration under the Cayman Act and a domestication under Part 18C of the Jersey Companies Law (by means of filing a memorandum and articles of association with the Registrar of Companies in Jersey), pursuant to which our jurisdiction of incorporation was changed from the Cayman Islands to Jersey. Upon the effective time of the Domestication, we were renamed "Waldencast plc."

In connection with the Domestication, (i) each of the then issued and outstanding Waldencast Acquisition Corp. Class A ordinary shares, par value \$0.0001 per share, was converted automatically, on a one-for-one basis, into a Class A ordinary share, (ii) each of the then issued and outstanding Waldencast Acquisition Corp. Class B ordinary shares, par value \$0.0001 per share, was converted automatically, on a one-for-one basis, into a Class A ordinary shares, par value \$0.0001 per share, was converted automatically, on a one-for-one basis, into a Class A ordinary share, (iii) each then issued and outstanding Waldencast Acquisition Corp. Warrant was converted automatically into a warrant, pursuant to the Warrant Agreement, dated March 15, 2021, between us and Continental Stock Transfer & Trust Company, as warrant agent, and (iv) each then issued and outstanding Waldencast Acquisition Corp. unit was cancelled and the holders thereof were entitled to one Class A ordinary share and one-third of one warrant.

As previously disclosed, in connection with our initial public offering; (i) on February 22, 2021, we, the Sponsor and Dynamo Master Fund (a member of the Sponsor) entered into the Sponsor Forward Purchase Agreement, which was subsequently amended by the assignment and assumption agreement entered into by and between the Sponsor and Burwell on December 20, 2021, under which the Sponsor assigned, and Burwell assumed, all of the Sponsor's rights and benefits under the Sponsor Forward Purchase Agreement, pursuant to which, Burwell and Dynamo Master Fund committed to subscribe for and purchase 16,000,000 Class A ordinary shares and 5,333,333 warrants for an aggregate commitment amount of the Sponsor FPA Investment; and (ii) the Company and Beauty Ventures LLC entered into the Third-Party Forward Purchase Agreement, pursuant to which Beauty Ventures committed to subscribe for and purchase 17,300,000 Class A ordinary shares and up to 5,766,666 warrants for an aggregate commitment amount of \$173,000,000 (together with the Sponsor FPA Investment, the "FPA Investments"). The FPA Investments were consummated substantially concurrently with the consummation of the Business Combination.

As previously disclosed, on November 14, 2021, concurrently with the execution of the Transaction Agreements, we entered into the Initial Subscription Agreements, executed on or prior to November 14, 2021, pursuant to which the Initial PIPE Investors agreed to purchase, in the aggregate, the Initial PIPE Investment, consisting of 10,500,000 Class A ordinary shares at \$10.00 per share for an aggregate commitment amount of \$105.0 million. The Transaction Agreements provided that we could enter into additional subscription agreements with investors to participate in the purchase of our shares after November 15, 2021 but prior to the Closing Date. On June 14, 2022, we entered into the June Subsequent Subscription Agreements with the June Subsequent PIPE Investors on the same terms as the Initial PIPE Investors, pursuant to which the June Subsequent PIPE Investors collectively subscribed for the June Subsequent PIPE Investment, consisting of 800,000 shares of Class A ordinary shares for an aggregate purchase price equal to \$8.0 million. On July 15, 2022, we entered into the July Subsequent Subscription Agreements, and subject to the conditions of the applicable July Subsequent Subscription Agreement, the July Subsequent PIPE Investors. Pursuant to, and on the terms and subject to the conditions of the applicable July Subsequent Subscription Agreement, the July Subsequent PIPE Investors collectively subscribed for 500,000 Class A ordinary shares for an aggregate purchase price equal to \$5,000,000.

# **Results of Operations**

As of June 30, 2022, we had neither engaged in any operations nor generated any operating revenues. Our only activities through June 30, 2022 were organizational activities and those necessary to prepare for the initial public offering, the search for a prospective initial business combination, and the negotiation and execution of the Business Combination. We did not generate any operating revenues until after the completion of the Business Combination. Following the consummation of the initial public offering, we generated non-operating income in the form of interest income on cash and cash equivalents from the net proceeds derived from the initial public offering and the sale of the private placement warrants. We expect that we will incur increased expenses as a result of being a public company (for legal, financial reporting, accounting and auditing compliance).

For the three months ended June 30, 2022, we had a net income of \$2,767,058, which consisted of a non-cash change in fair value of warrant derivative liabilities and Forward Purchase Agreement liabilities of \$4,243,333 and \$2,664,000, respectively, and interest income from operating bank account of \$126, and interest income on marketable securities held in the trust account established at the consummation of our initial public offering at J.P. Morgan Chase Bank, N.A. and maintained by Continental, acting as trustee (the "Trust Account") of \$257,125, offset by operating costs of \$4,397,526.

For the six months ended June 30, 2022, we had a net income of \$5,789,973, which consisted of a non-cash change in fair value of warrant derivative liabilities and Forward Purchase Agreement liabilities of \$8,601,666 and \$5,328,000, respectively, and interest income from operating bank account of 565, and interest income on marketable securities held in the Trust Account of \$260,745, offset by operating costs of \$8,401,003.

For the three months ended June 30, 2021, we had a net loss of \$1,551,508, which included a loss from operations of \$201,567, a loss from the change in fair value of warrant liabilities and Forward Purchase Agreement liabilities of \$697,334 and 666,000, respectively, offset by interest income from operating bank account of \$311 and interest income on marketable securities held in the Trust Account of \$13,082.

For the six months ended June 30, 2021, we had a net loss of \$2,735,465, which included a loss from operations of \$319,082, offering cost expense allocated to warrants of \$719,201, a loss from the change in fair value of warrant liabilities and Forward Purchase Agreement liabilities of \$1,046,000 and \$666,000, respectively, offset by interest income from operating bank account of \$442 and interest income on marketable securities held in the Trust Account of \$14,376.

# Liquidity and Capital Resources

On March 18, 2021, we consummated the initial public offering of 34,500,000 Legacy Units at \$10.00 per Legacy Unit, generating gross proceeds of \$345,000,000, which is discussed in Note 3 to the unaudited condensed financial statements. Simultaneously with the closing of our initial public offering, we consummated the sale of 5,933,333 private placement warrants, at a price of \$1.50 per private placement warrant, which is discussed in Note 4 to the unaudited condensed financial statements.

Following the initial public offering and the sale of the private placement warrants, a total of \$345,000,000 was placed in the Trust Account. We incurred \$20,169,599 in transaction costs, including \$6,900,000 of underwriting fees, \$12,075,000 of deferred underwriting fees and \$1,194,599 of other costs.

As of June 30, 2022, cash used in operating activities was \$2,004,041. Net income of \$5,265,534 was affected by non-cash changes in the deferred legal fees of \$6,139,534, offset by the fair value of warrant derivative liabilities, and Forward Purchase Agreement liabilities of \$8,601,666 and \$5,328,000, respectively, and interest earned on marketable securities held in the Trust Account of \$260,745. Changes in current assets and liabilities provided \$781,302 of cash for operating activities.

As of June 30, 2022, we had marketable securities held in the Trust Account of \$345,312,792. We used substantially all of the funds held in the Trust Account, including any amounts representing interest earned on the Trust Account, which interest shall be net of taxes payable and excluding deferred underwriting commissions, to complete our Business Combination. We may withdraw interest from the Trust Account to pay taxes, if any. Through June 30, 2022, we did not withdraw any interest earned on the Trust Account to pay our taxes. To the extent that our share capital or debt is used, in whole or in part, as consideration to complete a business combination (including the Business Combination), the remaining proceeds held in the Trust Account will be used as working capital to finance the operations of the target business or businesses, make other acquisitions and pursue our growth strategies.

As of June 30, 2022, we had cash in an operating bank account, outside of the Trust Account, with \$99,727 available for working capital needs. As of June 30, 2022, we had a working capital deficit of \$811,657. All remaining funds held in the Trust Account were generally unavailable for our use, prior to an initial business combination, and were restricted for use either in a business combination, to redeem Class A ordinary shares or with respect to the interest earned, to be withdrawn for the payment of taxes. As of June 30, 2022, none of the amount in the Trust Account was withdrawn as described above.

On October 28, 2021, we drew down the entire balance of the Working Capital Promissory Note (as defined below) initially available, and the Sponsor deposited \$1,500,000 in our operating bank account. In addition, we issued working capital promissory notes to the Sponsor on (i) May 20, 2022, for up to \$600,000 ("May Working Capital Note") and (ii) July 15, 2022, for up to \$450,000 ("July Working Capital Note" and, together with May Working Capital Note, the "Non-Convertible Working Capital Notes"), in each case, for working capital purposes. As of July 27, 2022, we had a total aggregate principal amount of \$1,050,000 in outstanding borrowings under the Non-Convertible Working Capital Notes. In connection with the closing of Business Combination, the aggregate outstanding balance under the Non-Convertible Working Capital Notes of \$1,050,000 was repaid to the Sponsor. Borrowings under the Non-Convertible Working Capital Notes are no longer available.

As of July 27, 2022, substantial doubt about our ability to continue as going concern was alleviated due to closing of the Business Combination.



### **Off-Balance Sheet Arrangements**

We have no obligations, assets or liabilities, which would be considered off-balance sheet arrangements as of June 30, 2022 and December 31, 2021. We do not participate in transactions that create relationships with unconsolidated entities or financial partnerships, often referred to as variable interest entities, which would have been established for the purpose of facilitating off-balance sheet arrangements. We have not entered into any off-balance sheet financing arrangements, established any special purpose entities, guaranteed any debt or commitments of other entities, or purchased any non-financial assets.

## **Contractual Obligations**

We do not have any long-term debt, capital lease obligations, operating lease obligations or long-term liabilities, other than an agreement to pay the Sponsor a monthly fee of \$10,000 for office space administrative and support services provided to us. We began incurring these fees on March 15, 2021, but ceased to incur these fees following the completion of the Business Combination.

# **Critical Accounting Policies**

This management's discussion and analysis of our financial condition and results of operations is based on our unaudited condensed financial statements, which have been prepared in accordance with GAAP. The preparation of our unaudited condensed financial statements requires us to make estimates and judgments that affect the reported amounts of assets, liabilities, revenues and expenses and the disclosure of contingent assets and liabilities in our unaudited condensed financial statements. On an ongoing basis, we evaluate our estimates and judgments, including those related to fair value of financial instruments and accrued expenses. We base our estimates on historical experience, known trends and events and various other factors that we believe to be reasonable under the circumstances, the results of which form the basis for making judgments about the carrying values of assets and liabilities that are not readily apparent from other sources. Actual results may differ from these estimates under different assumptions or conditions. We have identified the following as our critical accounting policies:

## Class A Ordinary Shares Subject to Possible Redemption

Prior to the consummation of the Business Combination, we accounted for our ordinary shares subject to possible redemption in accordance with the guidance in ASC Topic 480, *Distinguishing Liabilities from Equity*. Ordinary shares subject to mandatory redemption are classified as a liability instrument and are measured at fair value. Conditionally redeemable ordinary shares (including ordinary shares that features redemption rights that are either within the control of the holder or subject to redemption upon the occurrence of uncertain events not solely within our control) are classified as temporary equity. At all other times, ordinary shares are classified as a component of shareholders' deficit. Our ordinary shares feature certain redemption rights that are considered to be outside of our control and subject to occurrence of uncertain future events. As of June 30, 2022 and December 31, 2021, 34,500,000 shares of Class A ordinary shares subject to possible redemption are presented at redemption value as temporary equity, outside of the shareholders' deficit section of our balance sheets.

## Warrant Liabilities and Forward Purchase Agreements

We account for the warrants issued in connection with our initial public offering in accordance with ASC 815, under which the warrants do not meet the criteria for equity classification and must be recorded as liabilities. The warrants meet the definition of a derivative as contemplated in ASC 815, and therefore the warrants are measured at fair value at inception and at each reporting date in accordance with ASC 820 with changes in fair value recognized in the unaudited condensed statements of operations in the period of change.

We account for the Forward Purchase Agreements in accordance with ASC 815-40 as a derivative liability. These liabilities are subject to re-measurement at each balance sheet date, with changes in fair value recognized in the unaudited condensed statements of operations.

## **Conversion Feature of Working Capital Promissory Note**

On August 18, 2021, we issued the Working Capital Promissory Note (as defined below) to the Sponsor. The Working Capital Promissory Note was issued in order to finance certain transaction costs in connection with the Business Combination. At the lender's discretion, it may elect to convert up to \$1,500,000 of the unpaid principal balance of the Working Capital Promissory Note into warrants, at a price of \$1.50 per warrant, with each whole warrant exercisable for one of our Class A ordinary shares upon the consummation of an initial business combination. This embedded conversion feature is subject to remeasurement at each balance sheet date until exercised, and any change in fair value is recognized in our unaudited condensed statements of operations. The value of the conversion features was considered de minimis both as of June 30, 2022, and December 31, 2021.

### Net Income (Loss) Per Ordinary Shares

Net income (loss) per share is computed by dividing net income (loss) by the weighted-average number of shares of ordinary shares outstanding during the period.

Our unaudited condensed statements of operations include a presentation of net income (loss) per share for ordinary shares subject to possible redemption and apply the two-class method in calculating net loss per share. Basic and diluted net income (loss) per ordinary share for Class A redeemable ordinary shares is calculated by dividing the allocable interest income earned on the Trust Account, net of applicable franchise and income taxes, by the weighted average number of Class A ordinary shares subject to possible redemption outstanding since original issuance. Basic and diluted net income (loss) per share for Class A and Class B non-redeemable ordinary shares is calculated by dividing the net income (loss), adjusted for income (loss) attributable to Class A redeemable ordinary shares, by the weighted average number of Class A and Class B non-redeemable ordinary shares outstanding for the period. Class B non-redeemable ordinary shares include the founder shares as these shares do not have any redemption features and do not participate in the income earned on the Trust Account.

### **Recent Accounting Pronouncements**

In August 2020, the FASB issued Accounting Standard Update No. 2020-06, *Debt-Debt with Conversion and Other Options (Subtopic 470-20)* and *Derivatives and Hedging-Contracts in an Entity's Own Equity (Subtopic 815-40): Accounting for Convertible Instruments and Contracts in an Entity's Own Equity (*"ASU 2020-06"), which simplifies accounting for convertible instruments by removing major separation models required under current GAAP. ASU 2020-06 also removes certain settlement conditions that are required for equity-linked contracts to qualify for scope exception, and it simplifies the diluted earnings per share calculation in certain areas. We adopted ASU 2020-06 on January 1, 2021. Adoption of the ASU did not impact our financial position, results of operations or cash flows.

We do not believe that any other recently issued, but not yet effective, accounting pronouncements, which, if currently adopted, would have a material impact on our unaudited condensed financial statements.

# JOBS Act

On April 5, 2012, the JOBS Act was signed into law. The JOBS Act contains provisions that, among other things, relax certain reporting requirements for qualifying public companies. We qualify as an "emerging growth company" under the JOBS Act and are allowed to comply with new or revised accounting pronouncements based on the effective date for private (not publicly traded) companies. We elected to delay the adoption of new or revised accounting standards, and as a result, we may not comply with new or revised accounting standards on the relevant dates on which adoption of such standards is required for non-emerging growth companies. As a result, our unaudited condensed financial statements may not be comparable to companies that comply with new or revised accounting pronouncements as of public company effective dates.

As an "emerging growth company", we are not required to, among other things, (i) provide an auditor's attestation report on our system of internal controls over financial reporting pursuant to Section 404, (ii) provide all of the compensation disclosure that may be required of non-emerging growth public companies under the Dodd-Frank Wall Street Reform and Consumer Protection Act, (iii) comply with any requirement that may be adopted by the PCAOB regarding mandatory audit firm rotation or a supplement to the auditor's report providing additional information about the audit and the financial statements (auditor discussion and analysis), and (iv) disclose certain executive compensation related items such as the correlation between executive compensation and performance and comparisons of the CEO's compensation to median employee compensation. These exemptions will apply for a period of five years following the completion of our initial public offering or until we are no longer an "emerging growth company," whichever is earlier.

# OBAGI'S MANAGEMENT'S DISCUSSION AND ANALYSIS OF FINANCIAL CONDITION AND RESULTS OF OPERATIONS

The following discussion and analysis of the financial condition and results of operations of Obagi should be read together with its respective audited financial statements as of December 31, 2021 and 2020, and for the years ended December 31, 2021, 2020 and 2019, as well as unaudited condensed interim consolidated financial statements as of June 30, 2022, and December 31, 2021 and for the six months ended June 30, 2022 and 2021, in each case together with related notes thereto, included elsewhere in this prospectus. The discussion and analysis should also be read together with the sections entitled "Our Business—Information About Obagi" and "Unaudited Pro Forma Condensed Combined Financial Information." Except where the context otherwise requires, the terms "we," "us" and "our" in this discussion and analysis refer to Obagi prior to the Business Combination and to Obagi following the consummation of the Business Combination. The following discussion contains forward-looking statements that reflect future plans, estimates, beliefs and expected performance. The forward-looking statements are dependent upon events, risks and uncertainties that may be outside of Obagi's control. Our actual results may differ significantly from those projected in the forward-looking statements include, but are not limited to, those discussed in the sections entitled "Risk Factors" and "Cautionary Note Regarding Forward-Looking Statements" included elsewhere in this prospectus. Certain amounts may not foot due to rounding.

#### Overview

We are a global skincare company that develops, markets, and sells innovative skin health products in more than 60 countries around the world. With a 33-year legacy, today we exist to create the future of skin health so that every face is cared for everywhere. With our unique position rooted in the aesthetic physician community, we offer transformative solutions at various stages of the skincare journey to help consumers greet the future with confidence. Our product portfolio is designed to prevent or improve common, visible skin concerns such as fine lines and wrinkles, elasticity, photodamage, hyperpigmentation, acne, oxidative stress, environmental damage, and hydration.

Our product portfolio today includes more than 200 cosmetic, OTC and prescription products sold through three distinct brands—Obagi Medical, Obagi Clinical and Obagi Professional—as well as the Skintrinsiq device.

In the United States, we sell our Obagi Medical systems and related products through our direct sales force to dermatologists, plastic surgeons and other physicians who are focused on aesthetic and therapeutic skincare, including physicians on site at medical spas. The medical professionals we sell to then dispense our products in-office directly to their patients, a distribution method commonly referred to as the "physician-dispensed" channel. We sell our Obagi Clinical products through retail channels, our Obagi Professional line will be sold to licensed aestheticians and spas, and the Skintrinsiq device is sold through the physician-dispensed channel as well as to aestheticians and spas.

Internationally we sell our products through distribution partners across Central America, Europe, the Middle East, and Asia. We also advance our development objectives through product and license agreements with third parties. These agreements may include patent and technology licenses, product licenses and new product collaboration agreements. We compete in Japan through a strategic licensing agreement with a Japanese pharmaceutical manufacturer and distributor that sells a series of OTC and cosmetic products under the Obagi brand name in the Japanese skincare retail channels.

# **Recent Events**

# Impact of COVID-19 Pandemic

In March 2020, the World Health Organization declared the novel strain of COVID-19, a global pandemic and recommended containment and mitigation measures worldwide. COVID-19 has disrupted everyday life and markets worldwide, leading to significant business and supply-chain disruption, as well as broad-based changes in supply and demand. While the quarantine, social distancing and other regulatory measures instituted or recommended in response to COVID-19 are expected to be temporary, the duration of the business disruptions, and related financial impact, cannot be estimated at this time.

The direct impact of COVID-19 on our business, beyond disruptions to normal business operations, resulted from the closure of physician customers' practices for several weeks, which greatly diminished demand for our products. Although some of these customers have now established websites to be able to provide products to their patients through online sales, any re-implementation of similar restrictions could have a material impact on our future net revenue.

In addition, the COVID-19 pandemic caused us to modify our business practices, including accelerating the launch of a redesigned website to enable us to sell our own products online, creating an e-commerce platform to enable our physician customers to sell Obagi products online to their patients, designing a "Door-Step Delivery Program" for our customers' patients, and investing in our "Helping Hands" program to provide free hand sanitizer to healthcare professionals. To help ensure the health and safety of our employees, we also created COVID-19 response teams to provide support to employees to address new challenges as a result of COVID-19 and transitioned to a hybrid work environment where employees are in the office on a part-time basis. We may take further actions as may be required by Governmental Authorities or as we determine is in the best interests of our employees, customers and their patients, any of which may require unanticipated investments in management time and money.

While the impact of COVID-19 on our manufacturing and supply chains, sales and marketing, and commercial and clinical trial operations has not been material to date, the impact of COVID-19 over the long-term is uncertain and cannot be predicted with confidence.

The extent of the continued impact of the COVID-19 pandemic on our operational and financial performance will depend on various future developments, including the duration and spread of outbreaks, the timing and nature of actions taken to respond to COVID-19, and the resulting economic consequences and the impact on our customers, consumers and employees, all of which is uncertain at this time.

#### Indebtedness

In December 2018, we entered into a credit agreement (the "2018 Credit Agreement") with a syndicate of lenders including Wells Fargo Bank, National Association as administrative agent for the lenders. The 2018 Credit Agreement included a term loan of \$90.0 million (the "2018 Term Loan") and a revolving credit facility with borrowing capacity of up to \$35.0 million (the "2018 Revolving Credit Facility"). In March 2020, we increased the 2018 Revolving Credit Facility by an additional \$10.0 million, to \$45.0 million, to help us manage our capital needs in response to COVID-19.

In March 2021, we replaced the 2018 Credit Agreement for a new financing agreement with a syndicate of lenders, including TCW Asset Management Company LLC as administrative agent for the lenders (the "2021 Credit Agreement"). The 2021 Credit Agreement included a term loan of \$110.0 million (the "2021 Term Loan") and a revolving credit facility with borrowing capacity of up to \$40.0 million (the "2021 Revolving Credit Facility").

We also received the PPP Loan in May 2020 in the amount of \$6.8 million. The PPP was established as part of the CARES Act and provided for loans to qualifying businesses for amounts up to 2.5 times the average monthly payroll expenses of the qualifying business. We were able to utilize the full amount to protect our employees as part of our initiatives to respond to COVID-19. We used the proceeds for purposes consistent with the PPP, and in June 2021, the full amount of the PPP Loan was forgiven, inclusive of accrued interest of \$0.1 million. We recognized a gain on forgiveness of the PPP Loan of \$6.8 million in the second quarter of 2021.

#### **Business Combination**

In accounting for the Business Combination, Waldencast was deemed to be the accounting acquirer and will continue as the SEC registrant. We were the accounting acquiree, however we were considered the predecessor entity for purposes of financial reporting. Accordingly, our financial statements for previous periods will be disclosed in Waldencast's future periodic reports filed with the SEC. Under the acquisition method of accounting, Waldencast's assets and liabilities retained their carrying values and the assets and liabilities associated with us and Milk was recorded at their fair values measured as of the acquisition date, which created a new basis of accounting. The excess of the purchase price over the estimated fair values of the net assets acquired was recorded as goodwill. The fair value measurement period will remain open upon the consummation of the Business Combination while Waldencast awaits further information and analysis to determine the acquisition date fair values of certain acquired assets and assumed liabilities. Consequently, our basis of accounting, including our assets and liabilities and results of operations for periods after the consummation of the Business Combination will not be comparable to those reflected in the audited consolidated financial statements included elsewhere in this prospectus, under the section "Unaudited Pro Forma Condensed Combined Financial Information."

Immediately prior to the closing of the Business Combination, we carved out and distributed 100% of the Obagi China Business to our shareholder, Cedarwalk, pursuant to the Obagi China Distribution. Following the Obagi China Distribution, the Obagi China Business will continue to be held by Cedarwalk, which also owns approximately 24.5% of the fully diluted Class A ordinary shares as of the closing of the Business Combination. In connection with the Obagi China Distribution, Obagi Hong Kong Limited entered into the Supply Agreement (as defined below) and the Intellectual Property License Agreement (as defined below) with us, under which it will pay us royalties based on its sales of Obagi branded products in the China Region. Following the close of the Business. Please refer to "Unaudited Pro Forma Condensed Combined Financial Information" for the depiction of the impact on our historical financial statements of disposing of the Obagi China Business and combining with Waldencast and Milk.



### **Non-GAAP Financial Measures**

In addition to our results of operations and measures of performance determined in accordance with GAAP, we believe that certain non-GAAP financial measures are useful in evaluating and comparing our financial and operational performance over multiple periods, identifying trends affecting our business, formulating business plans, and making strategic decisions.

Adjusted gross profit and Adjusted EBITDA are key performance measures that our management uses to assess our financial performance and for internal planning and forecasting purposes. We believe these non-GAAP measures are also useful to investors and other interested parties in evaluating our operating performance, as they are similar to measures reported by our public competitors.

Adjusted gross profit and Adjusted EBITDA are not intended to be substitutes for any GAAP financial measures and, as calculated, may not be comparable to other similarly titled measures of performance of other companies in other industries or within the same industry.

Adjusted gross profit reflects GAAP net revenue less cost of goods sold (exclusive of depreciation and amortization expense). Adjusted gross profit is reconciled to GAAP gross profit, which is not presented on the consolidated statements of operations and comprehensive (loss) income but represents the most comparable GAAP metric. GAAP gross profit reflects GAAP net revenue less cost of goods sold (exclusive of depreciation and amortization expense) and less certain intangible asset amortization expense pertaining to cost of goods sold.

We define and calculate Adjusted EBITDA as GAAP net income (loss) before interest income or expense, income tax expense, depreciation and amortization, and further adjusted for the following items: one-time restructuring and transaction-related costs as described in the reconciliation below.

Adjusted gross profit and Adjusted EBITDA exclude certain expenses that are required in accordance with GAAP because they are non-core to our regular business, such as transaction-related costs; non-cash expenses, such as depreciation and amortization; or other expenses that are not related to our underlying business performance, such as interest expense. There are limitations to non-GAAP financial measures because they exclude charges and credits that are required to be included in GAAP financial presentation. The items excluded from GAAP financial measures such as net income/loss to arrive at non-GAAP financial measures are significant components for understanding and assessing our financial performance. Non-GAAP financial measures should be considered together with, and not alternatives to, financial measures prepared in accordance with GAAP.

### Adjusted Gross Profit

The table below presents our Adjusted gross profit reconciled to GAAP gross profit, as explained above.

	Six Months Ended June 30,					
(in thousands)	2022		2021			
Net revenue	\$ 106,440	\$	94,204			
Cost of goods sold (exclusive of depreciation and amortization expense)	24,701		23,463			
Amortization expense <sup>(1)</sup>	2,446		2,446			
Gross profit	\$ 79,293	\$	68,295			
Add: Amortization expense <sup>(1)</sup>	 2,446		2,446			
Adjusted gross profit	\$ 81,739	\$	70,741			

				Year Ended December 31,				
(in thousands)		2021		2020	_	2019		
Net revenue	\$	206,069	\$	84,145	\$	117,085		
Cost of goods sold (exclusive of depreciation and amortization expense)		48,708		19,969		26,687		
Amortization expense <sup>(1)</sup>		4,889		4,890		4,871		
Gross profit	\$	152,472	\$	59,286	\$	85,527		
Add: Amortization expense <sup>(1)</sup>		4,889		4,890		4,871		
Adjusted gross profit	\$	157,361	\$	64,176	\$	90,398		

(1) Includes supply agreement and developed technology intangible asset amortization expense that pertains to cost of goods sold.



# Adjusted EBITDA

The table below presents our Adjusted EBITDA reconciled to our net (loss) income, the closest GAAP measure for the periods indicated:

		Six Months Ended June 30,					
(in thousands)	2022	2021					
Net (loss) income	\$ (2,915	) \$ 12,946					
Adjusted for:							
Interest expense	5,719	5,041					
Income tax (benefit) expense	(40	) 1,948					
Depreciation and amortization	7,369	6,936					
Restructuring $cost^{(1)(2)}$	289	-					
Transaction related $costs^{(1)}(3)$	4,555	-					
Loss on extinguishment of debt	-	2,317					
Adjusted EBITDA	\$ 14,977	\$ 29,188					

	Yea	r ended December	aber 31,		
(in thousands)	2021	2020	2019		
Net (loss) income	\$ (70)	\$ (9,171)	\$ 5,820		
Adjusted for:					
Interest expense	11,156	6,281	6,834		
Income tax expense (benefit)	11,301	(5,094)	(1,589)		
Depreciation and amortization	14,053	13,426	12,940		
Restructuring cost <sup>(1)(2)</sup>	1,972	-	-		
Transaction related $costs^{(1)}(3)$	5,244	-	-		
Loss on extinguishment of debt	2,317	-	-		
Gain on PPP Loan forgiveness	(6,824)				
Adjusted EBITDA	\$ 39,149	\$ 5,442	\$ 24,005		

(1) We did not incur any non-core restructuring or transaction costs; therefore, no adjustments were made for these amounts for the six months ended June 30, 2021 or the years ended December 31, 2020 and 2019.

(2) Includes certain one-time costs incurred to realign the company's organizational structure to support new strategies and relocate corporate headquarters.

(3) Includes mainly advisory, consulting, accounting and legal expenses in connection with the Business Combination (see "Business Combination" section within).

# **Components of Results of Operations**

### Net Revenue

Net revenue is generated primarily from two sources: (1) product sales and (2) royalties.

# Net Product Sales

We generate product sales revenue from sales of our products to distributors and directly to retailers. We recognize revenue for product sales at a point in time, when transfer of control has passed to the customer, based on the terms of the sale. In the United States, we sell the majority our products to healthcare professionals through an authorized wholesale distributor, Boxout Health. Under this model, we sell the products to Boxout Health, which then sells the products through to our physician customers when they order them. We recognize revenue for product sales to our U.S. physician customers upon transfer of control to Boxout. As a result, Boxout Health accounted for approximately 34.8%, 54.1%, and 61.0% of our net revenue during the years ended December 31, 2021, 2020, and 2019, respectively. For the six months ended June 30, 2022 and 2021, sales to Boxout accounted for 32.7% and 41.0% of our net revenue, respectively. Product sales revenue is recognized net of provisions for estimated discounts and allowances, chargebacks, distribution fees, returns, and rebates. Chargebacks are a result of promotional product discounts that we provide to physicians on sales from Boxout. When Boxout reports the chargebacks to us, we reimburse Boxout for the discounts taken. Product sales revenue primarily includes revenue from our two sales channels: Obagi Medical and Obagi Clinical. In addition, in July 2021 we launched our Skintrinsiq device.



### Royalties

We also generate royalty revenue from the sale of products in Japan through a strategic licensing agreement with a Japanese pharmaceutical manufacturer and distributor that sells a series of OTC and cosmetic products under the Obagi brand name in the Japanese retail skincare channels. Revenue for royalty income is recognized in the period that corresponds to the related Rohto net sales and is presented within the Obagi Medical sales channel. Our royalty revenue from skin health systems and products in Japan was approximately \$5.7 million, or 2.8% of our net revenue, \$5.9 million, or 7.0% of our net revenue, and \$6.3 million, or 5.4% of our net revenue, for the years ended December 31, 2021, 2020, and 2019, respectively. For the six months ended June 30, 2022 and 2021, our royalty revenue from skin health systems and products in Japan was approximately \$2.5 million, or 2.3% of our net revenue, and \$3.2 million, or 3.4% of our net revenue, respectively.

### Cost of Goods Sold (exclusive of depreciation and amortization shown separately below)

Cost of goods sold consists primarily of expenses related to inventory, including when inventory is sold or written down. We expect that cost of revenue will increase in absolute dollars as our revenue grows and will vary from period-to-period as a percentage of revenue.

## Selling, General, and Administrative

Selling, general and administrative costs include expenses we incur in our normal course of business relating to salaries, bonuses and benefits, marketing, office supplies, computer and technology, rent and utilities, insurance, legal and professional fees, city, state and property taxes, and advertising expenses. We expect that selling, general and administrative expenses will increase in absolute dollars as we continue to invest in building and maintaining our customer base, growing our business, enhancing our brand awareness, hiring additional personnel and upgrading and expanding our systems, processes, and controls to support the growth in our business, as well as due to the increased compliance and reporting requirements we will have as a public company.

In connection with the Business Combination, we expect to incur incremental ongoing and one-time expenses. Our incremental ongoing costs include additional selling, general and administrative expenses including legal, consulting, regulatory, accounting, insurance, investor relations and other expenses. The Sarbanes-Oxley Act, as well as rules adopted by the SEC and national securities exchanges, require public companies to implement specified corporate governance practices that are not currently applicable to us as a private company. These additional rules and regulations will increase our legal, regulatory, financial and insurance compliance costs. We expect any one-time expenses incurred in connection with the Business Combination to include professional fees, consulting fees and certain filing and listing fees.

#### **Research and Development**

Substantially all research and development expenses are related to new product development and design improvements in current products.

Research and development costs primarily consist of employee-related costs, including salaries, bonuses, and benefits. We plan to continue to invest in personnel to support our research and development efforts. As a result, we expect that research and development expenses will increase in absolute dollars for the foreseeable future as we continue to invest to support these activities.

## **Depreciation and Amortization**

Depreciation and amortization expenses are related to our equipment and intangible assets. Cost of goods sold is presented on the consolidated statements of operations and comprehensive (loss) income exclusive of depreciation and amortization expense.



# **Results of Operations**

# Comparison of Six Months Ended June 30, 2022 to Six Months Ended June 30, 2021

The following tables summarize our consolidated statements of operations data, in dollars and as a percentage of total revenue, for the six months ended June 30, 2022 and 2021.

		Six Months June 3		Six Months Ended June 30, 2022 vs 2021			
(in thousands, except percentages)	2022		2021	\$ Change	% Change		
Net revenue	\$	106,440	94,204	12,236	13.0%		
Cost of goods sold (exclusive of depreciation and amortization expense)		24,701	23,463	1,238	5.3%		
Selling, general and administrative		68,418	45,698	22,720	49.7%		
Research and development		3,262	2,534	728	28.7%		
Depreciation and amortization		7,369	6,936	433	6.2%		
Total operating expenses		103,750	78,631	25,119	31.9%		
Operating income		2,690	15,573	(12,883)	(82.7)%		
Interest expense		5,719	5,041	678	13.4%		
Loss on extinguishment of debt		-	2,317	(2,317)	(100.0)%		
Gain on PPP loan forgiveness		-	(6,824)	6,824	(100.0)%		
Other (income) expense, net		(74)	145	(220)	(150.7)%		
(Loss) Income before income taxes		(2,955)	14,894	(17,849)	(119.8)%		
Income tax (benefit) expense		(40)	1,948	(1,988)	(102.1)%		
Net (loss) income		(2,915)	12,946	(15,861)	(122.5)%		

# Net Revenue

The following tables provide our revenue by sales channel, as well as by revenue source and geographic region (based on the location of the end customer), for the periods presented.

(in thousands, except percentages)		Six Months Ended June 30,					s Ended 2 vs 2021
		2022		2021		\$ Change	% Change
Sales Channel							
Medical	\$	85,354	\$	91,186	\$	(5,832)	(6.4)%
as a percentage of total revenue		80.2%		96.8%			
Clinical	\$	20,477	\$	2,330	\$	18,147	778.8%
as a percentage of total revenue		19.2%		2.5%			
Other	\$	609	\$	688	\$	(79)	(11.5)%
as a percentage of total revenue		0.6%		0.7%			
Total	\$	106,440	\$	94,204	\$	12,236	13.0%

	Six Months Ended June 30,					Six Months Ended June 30, 2022 vs 2021		
(in thousands, except percentages)	sands, except percentages) 2022			2021		\$ Change	% Change	
Source and Region								
North America	\$	46,615	\$	46,008	\$	607	1.3%	
as a percentage of total revenue		43.8%	ó	48.8%				
Asia Pacific	\$	50,275	\$	36,041	\$	14,234	39.5%	
as a percentage of total revenue		47.2%	ó	38.3%				
Rest of the World	\$	7,086	\$	8,926	\$	(1,840)	(20.6)%	
as a percentage of total revenue		6.7%	ó	9.5%				
Net Product Sales	\$	103,976	\$	90,975	\$	13,001	14.3%	
as a percentage of total revenue		97.7%	ó	96.6%				
Asia Pacific Royalties	\$	2,464	\$	3,229	\$	(765)	(23.7)%	
as a percentage of total revenue		2.3%	<u>ó</u>	3.4%				
Total	\$	106,440	\$	94,204	\$	12,236	13.0%	

Net revenue increased by \$12.2 million, or 13.0%, for the six months ended June 30, 2022, compared to the same period in 2021, primarily related to an increase in net product sales of \$13.0 million.

The increase in net product sales was primarily attributable to a \$14.2 million increase in our Asia Pacific region resulting from the addition of new customer accounts, expansion into new territories and increased international distributor sales online, in-store and through physicians' offices in existing territories, including increases of \$18.1 million in the Clinical channel, partially offset by a \$5.8 million decrease in the Medical channel due to product mix.

The increase in product sales in our Asia Pacific region are partially offset by a \$1.8 million decrease in product sales in our Rest of the World region, driven by: (1) a \$0.7 million decrease in sales in the United Kingdom during the six months ended June 30, 2022 compared to the same period in 2021 as a result of increased sales in 2021 from increased business coming out of COVID-19 restrictions that were in place throughout 2020; (2) a \$0.6 million decrease in sales as a result of international sanctions on Russia and the war in Ukraine; and (3) a \$0.5 million decrease in sales in Guatemala and Costa Rica as a result of COVID-19 business closures.

Royalty revenue decreased by \$0.8 million, or 23.7%, for the six months ended June 30, 2022 compared to the same period in 2021 due to a general decrease in consumer spending in Japan during the first half of 2022, resulting from the impacts of a COVID-19 outbreak in Japan during the same period.

# Cost of Goods Sold (exclusive of depreciation and amortization)

	Six Months Ended June 30,			Six Months Ended June 30, 2022 vs 2021		
(in thousands, except percentages)	 2022		2021		Change	% Change
Cost of goods sold (exclusive of depreciation and amortization)	\$ 24,701	\$	23,463	\$	1,238	5.3%
as a percentage of total revenue	23.2%	ò	24.9%	)		

Cost of goods sold (exclusive of depreciation and amortization) for the six months ended June 30, 2022 increased by \$1.2 million, or 5.3%, compared to same period in 2021. The increase was primarily driven by increased sales associated with the partial economic recovery from COVID-19 that increased the cost of goods sold by \$0.8 million and increased freight costs by \$0.4 million. The increase in costs of goods sold was partially offset by favorable lower cost product mixes for the six months ended June 30, 2022, \$0.6 million cost saving measures within specific product mixes, an increase of \$0.3 million in product returns, and overall favorable exchange rate fluctuations.

### Selling, General and Administrative

	Six Months Ended June 30,				Six Months Ended June 30, 2022 vs 2021			
(in thousands, except percentages)		2022		2021		Change	% Change	
Selling, general and administrative	\$	68,418	\$	45,698	\$	22,720	49.7%	
as a percentage of total revenue		64.3%	,	48.5%	,			

Selling, general and administrative expenses increased by \$22.7 million, or 49.7%, for the six months ended June 30, 2022 compared to the same period in 2021, which was attributable to an increase of \$16.3 million in selling expenses and \$6.4 million in general and administrative expense.

The increase in selling expenses was primarily driven by (a) a \$6.6 million increase in additional fees paid and promotional products provided to distributors; (b) a \$3.6 million increase in marketing, advertising, and promotions primarily related to increased marketing in China, new product launches, and website development; and (c) a \$2.1 million increase in travel and entertainment expenses from resumed sales meetings and conferences following a partial economic recovery from COVID-19.

The increase in general and administrative expenses was primarily driven by a \$4.5 million increase in fees resulting from the Business Combination and a \$0.7 million increase in wages and salaries and employee benefits due to general increases in salaries and wages as the economy partially recovered.

## **Research and Development**

		Six Months Ended June 30,					s Ended 22 vs 2021
(in thousands, except percentages)		2022		2021		Change	% Change
Research and development	\$	3,262	\$	2,534	\$	728	28.7%
as a percentage of total revenue		3.1%	)	2.7%	)		

Research and development expenses increased by \$0.7 million, or 28.8%, for the six months ended June 30, 2022 compared to the same period in 2021, primarily due to an increase in regulatory compliance spending and product development costs.

### **Depreciation and Amortization**

	Six Months Ended June 30,			Six Months Ended June 30, 2022 vs 2021			
(in thousands, except percentages)		2022		2021	\$	Change	% Change
Depreciation and amortization	\$	7,369	\$	6,936	\$	433	6.2%
as a percentage of total revenue		6.9%	, )	7.4%	)		

Depreciation and amortization expenses remained relatively consistent for the six months ended June 30, 2022 when compared to the same period in 2021.

# Interest Expense

		Six Montl June			s Ended 22 vs 2021		
(in thousands, except percentages)	2022		2021		\$ Change		% Change
Interest expense	\$	5,719	\$	5,041	\$	678	13.4%
as a percentage of total revenue		5.4%	)	5.4%	)		

Interest expense increased by \$0.7 million, or 13.5%, for the six months ended June 30, 2022 compared to the same period in 2021. The increase was primarily due to refinancing of our debt in March 2021 at higher interest rates.

# Loss on Extinguishment of Debt

	S	ix Mont Jun	ths En e 30,	Six Months Ended June 30, 2022 vs 2021			
(in thousands, except percentages)	202	2		2021		\$ Change	% Change
Loss on extinguishment of debt	\$	-	\$	2,317	\$	(2,317)	(100.0)%
as a percentage of total revenue		-		2.5%	)		

The loss on extinguishment of debt for the six months ended June 30, 2021 is primarily related to the write-off of previously deferred financing costs due to the refinancing of our debt in March 2021.



# Gain on PPP Loan Forgiveness

	Six Months Ended June 30,					ns Ended 22 vs. 2021
(in thousands, except percentages)	2022		2021	\$	Change	% Change
Gain on PPP Loan forgiveness	\$	- \$	(6,824)	\$	6,824	(100.0)%
as a percentage of total revenue		-	(7.2)%			

For the six months ended June 30, 2021, we recognized a gain of \$6.8 million associated with the forgiveness of the PPP Loan borrowed in 2020.

# Income Tax (Benefit) Expense

		Six Months June 3		Six Months Ended June 30, 2022 vs 2021		
(in thousands, except percentages)	20	22	2021	\$ Change	% Change	
Income tax (benefit) expense	\$	(40) \$	5 1,948	\$ (1,988)	(102.1)%	
Effective tax rate						

For the six months ended June 30, 2022, an income tax benefit of \$0.04 million was recognized, with a corresponding effective tax rate of 1.4%, compared to an income tax expenses of \$1.9 million, with a corresponding effective tax rate of 13.1% recognized for the six months ended June 30, 2021. The decrease in the effective tax rate for the six months ended June 30, 2022 when compared to the six months ended June 30, 2021 is primarily attributable to the change in valuation allowance and the change in pre-tax earnings during the comparable periods.

# Comparison of the Years Ended December 31, 2021 and 2020

The following tables summarize our consolidated statements of operations data, in dollars and as a percentage of total revenue, for the fiscal year ended December 31, 2021 and 2020.

		Year l Decem		2021 vs. 2020				
(in thousands, except percentages)	2021			2020	\$	Change	% Change	
Net revenue	\$	206,069	\$	84,145	\$	121,924	144.9%	
Cost of goods sold (exclusive of depreciation and amortization expense)		48,708		19,969		28,739	143.9%	
Selling, general and administrative		118,243		54,794		63,449	115.8%	
Research and development		6,991		3,929		3,062	77.9%	
Depreciation and amortization		14,053		13,426		627	4.7%	
Total operating expenses		187,995		92,118		95,877	104.3%	
Operating income (loss)		18,074		(7,973)		26,047	(326.7)%	
Interest expense		11,156		6,281		4,875	77.6%	
Loss on extinguishment of debt		2,317		-		2,317	100%	
Gain on PPP Loan forgiveness (Note 8)		(6,824)		-		(6,824)	(100)%	
Other expense – net		194		11		183	n.m.	
Income (loss) before income taxes		11,231		(14,265)		25,496	(178.7)%	
Income tax expense (benefit)		11,301		(5,094)		16,395	(321.8)%	
Net (loss) income		(70)		(9,171)		9,101	(99.2)%	

n.m. = not meaningful

# Net Revenue

The following tables provide our revenue by sales channel, as well as by revenue source and geographic region (based on the location of the end customer), for the periods presented.

		Year E Decemt		2021 vs 2020			
(in thousands, except percentages)		2021			\$ Change		% Change
Sales Channel							
Medical	\$	198,592	\$	82,532	\$	116,060	140.6%
as a percentage of total revenue		96.4%		98.1%			
Clinical	\$	6,268	\$	1,613	\$	4,655	288.6%
as a percentage of total revenue		3.0%		1.9%			
Other	\$	1,209	\$	-	\$	1,209	100.0%
as a percentage of total revenue		0.6%		-			
Total	\$	206,069	\$	84,145	\$	121,924	144.9%

		Year I Decem		2021 vs 2020				
(in thousands, except percentages)		2021		2020		<b>\$</b> Change	% Change	
Source and Region								
North America	\$	92,771	\$	55,389	\$	37,382	67.5%	
as a percentage of total revenue		45.1%	<u>ó</u>	65.8%	5			
Asia Pacific	\$	91,908	\$	16,696	\$	75,212	450.5%	
as a percentage of total revenue		44.6%	ó	19.8%	ó			
Rest of the World	\$	15,678	\$	6,156	\$	9,522	154.7%	
as a percentage of total revenue		7.6%	ó	7.3%	ó			
Net Product Sales	\$	200,357	\$	78,241	\$	122,116	156.1%	
as a percentage of total revenue		97.2%	ó	93.0%	ó			
Asia Pacific Royalties	\$	5,712	\$	5,904	\$	(192)	(3.3)%	
as a percentage of total revenue		2.8%	ó	7.0%	ó			
Total	\$	206,069	\$	84,145	\$	121,924	144.9%	

Net revenue increased by \$121.9 million, or 144.9%, for the year ended December 31, 2021, compared to the same period in 2020, primarily due to increased product sales of \$122.1 million. The increase in product sales was primarily attributable to a \$131.0 million increase resulting from the impact of partial economic recovery from COVID-19, sales of a newly launched skincare device, and increased wholesale and international distributor revenue, primarily in our North America and Asia Pacific regions, including \$125.0 million, \$4.6 million, and \$1.4 million increases to our Medical, Clinical, and Other sales channels, respectively. A further increase of \$3.6 million was a result of increased online sales as we continued to develop our website capabilities, and which primarily impacted our Medical sales channel. These increases were partially offset by \$12.8 million in additional sales discounts and allowances, distribution service fees, and sales returns impacting the Medical sales channel due to the increase in sales volumes resulting from the economic recovery from COVID-19.

Royalty revenue remained relatively consistent for the year ended December 31, 2021 compared to the same period in 2020.

# Cost of Goods Sold (exclusive of depreciation and amortization)

		Year E	Inded				
		Decem		2021 vs. 2020			
(in thousands, except percentages)	2021		2020		\$ Change		% Change
Cost of goods sold (exclusive of depreciation and amortization)	\$	48,708	\$	19,969	\$	28,739	143.9%
as a percentage of total revenue		23.6%		23.7%			

Cost of goods sold (exclusive of depreciation and amortization) for the year ended December 31, 2021 increased by \$28.7 million, or 143.9%, compared to same period in 2020, which was primarily driven by increased sales associated with the partial economic recovery from COVID-19 that increased the cost of goods sold by \$29.3 million and increased freight costs by \$0.9 million. The increase in costs of goods sold was partially offset by a decrease of \$1.5 million for a favorable product pricing arrangement for a specific product with one of our vendors and an increase of \$0.6 million in product returns.

# Selling, General and Administrative

	Year I Decem		2021 vs. 2020			
(in thousands, except percentages)	 2021		2020		S Change	% Change
Selling, general and administrative	\$ 118,243	\$	54,794	\$	63,449	115.8%
as a percentage of total revenue	57.4%	6	65.1%	, ,		

Selling, general and administrative expenses increased by \$63.4 million or 115.8% for the year ended December 31, 2021 compared to the same period in 2020, which was attributable to an increase of \$55.2 million in selling expenses and \$8.2 million in general and administrative expense.

The increase in selling expenses was primarily driven by (a) a \$35.6 million increase in additional fees paid to distributors; (b) a \$0.7 million increase in credit card fees from increased sales volume; (c) an \$11.0 million increase in marketing, advertising, and promotions primarily related to increased marketing in China, new product launches, and website development, partially offset by a \$1.3 million decrease in celebrity endorsements; (d) a \$4.7 million increase in salaries and wages due to increased headcount for new product marketing initiatives, increased commissions as sales increased, and providing more employee rewards; and (e) a \$1.4 million increase due to additional border taxes resulting from increased sales in China.

The increase in general and administrative expenses was primarily driven by a \$5.2 million increase in fees resulting from the Business Combination, a \$2.3 million increase in wages and salaries and employees benefits due to general increases in salaries and wages as the economy partially recovered, and a \$0.5 million increase in consulting fees.

## **Research and Development**

		Year I	Ended					
	December 31,					2021 vs. 2020		
(in thousands, except percentages)	2	2021		2020	\$	Change	% Change	
Research and development	\$	6,991	\$	3,929	\$	3,062	77.9%	
as a percentage of total revenue		3.4%	, ,	4.7%	ó			

Research and development expenses increased by \$3.1 million or 77.9% for the year ended December 31, 2021 compared to the same period in 2020 primarily due to a \$2.1 million increase in regulatory compliance spending in fiscal year 2021 and a \$0.5 million increase related to product development.



# **Depreciation and Amortization**

	Year Ended									
	December 31,				2021 vs. 2020					
(in thousands, except percentages)		2021		2020	\$ (	Change	% Change			
Depreciation and amortization	\$	14,053	\$	13,426	\$	627	4.7%			
as a percentage of total revenue		6.8%		16.0%						

Depreciation and amortization expenses remained relatively consistent for the year ended December 31, 2021 when compared to the same period in 2020.

### Interest Expense

	Year I	Ended	l			
	December 31,					. 2020
(in thousands, except percentages)	 2021		2020	\$	S Change	% Change
Interest expense	\$ 11,156	\$	6,281	\$	4,875	77.6%
as a percentage of total revenue	5.4%	Ś	7.5%	ó		

Interest expense increased by \$4.9 million or 77.6% for the year ended December 31, 2021 compared to 2020. The increase was primarily due to refinancing of our debt in March 2021 at higher interest rates as well as additional borrowings incurred from the bank in the latter half of the 2020 fiscal year.

## Loss on Extinguishment of Debt

			2021 vs. 2020			
(in thousands, except percentages)		2021	2020	\$	Change	% Change
Loss on extinguishment of debt	\$	2,317	\$	- \$	2,317	100.0%
as a percentage of total revenue		1.1%		-		

The loss on extinguishment of debt for the year ended December 31, 2021 is primarily related to the write-off of previously deferred financing costs due to the refinancing of our debt in March 2021.

# Gain on PPP Loan Forgiveness

	Year Ended								
			2021 vs. 2020						
(in thousands, except percentages)		2021	2020	\$	Change	% Change			
Gain on PPP Loan forgiveness	\$	(6,824)	\$	- \$	(6,824)	(100.0)%			
as a percentage of total revenue		3.3%		-					

For the year ended December 31, 2021, we recognized a gain of \$6.8 million associated with the forgiveness of the PPP Loan borrowed in 2020.

# Income Tax Expense (Benefit)

	Year H	Ende	d			
	 December 31,				. 2020	
(in thousands, except percentages)	 2021		2020		\$ Change	% Change
Income tax expense (benefit)	\$ 11,301	\$	(5,094)	\$	16,395	(321.8)%
Effective tax rate	100.6%	ó	35.6%			

For the year ended December 31, 2021, income tax expense of \$11.3 million was recognized, with a corresponding effective tax rate of 100.6%, compared to an income tax benefit of \$5.1 million recognized for the year ended December 31, 2020, with a corresponding effective tax rate of 35.6%. The increase in the effective tax rate for the year ended December 31, 2021 when compared to the year ended December 31, 2020 was primarily attributable to the valuation allowance of \$14.3 million recognized to account for the portion of the deferred tax asset that is more likely than not to be realized due to a cumulative loss incurred in our U.S. subsidiary over the three-year period ended December 31, 2021 (see Note 13 to our consolidated financial statements included in Waldencast's definitive proxy statement/final prospectus dated July 7, 2022, and filed with the SEC on July 7, 2022 for more information). This was partially offset by the change in the mix of pre-tax earnings in tax jurisdictions with different statutory tax rates during the comparable periods as well as the nontaxable gain on the PPP Loan forgiveness.



# Comparison of the Years Ended December 31, 2020 and 2019

The following tables summarize our consolidated statements of operations data, in dollars and as a percentage of total revenue, for the fiscal year ended December 31, 2020 and 2019.

		Year I Decem			2020 vs. 2019			
(in thousands, except percentages)		2020	2019		\$ Change	% Change		
Net revenue	\$	84,145	\$ 117,08	35	\$ (32,940)	(28.1)%		
Cost of goods sold (exclusive of depreciation and amortization expense)		19,969	26,68	37	(6,718)	(25.2)%		
Selling, general and administrative		54,794	62,76	52	(7,968)	(12.7)%		
Research and development		3,929	3,48	34	445	12.8%		
Depreciation and amortization		13,426	12,94	0	486	3.8%		
Total operating expenses		92,118	105,87	73	(13,755)	(13.0)%		
Operating income (loss)		(7,973)	11,21	2	(19,185)	(171.1)%		
Interest expense		6,281	6,83	34	(553)	(8.1)%		
Other expense – net		11	14	17	(136)	<u>n.m.</u>		
(Loss) income before income taxes		(14,265)	4,23	31	(18,496)	(437.2)%		
Income tax benefit		(5,094)	(1,58	39)	(3,505)	220.6%		
Net (loss) income		(9,171)	5,82	20	(14,991)	(257.6)%		

### n.m. = not meaningful

# Net Revenue

The following tables provide our revenue by sales channel, as well as by revenue source and geographic region (based on the location of the end customer), for the periods presented.

	Year I Decem		2020 vs 2019				
(in thousands, except percentages)	2020			\$ Change		% Change	
Sales Channel				_			
Medical	\$ 82,532	\$	114,585	\$	(32,053)	(28.0)%	
as a percentage of total revenue	98.1%	ò	97.9%				
Clinical	\$ 1,613	\$	2,500	\$	(887)	(35.5)%	
as a percentage of total revenue	1.9%	í	2.1%	,			
Total	\$ 84,145	\$	117,085	\$	(32,940)	(28.1)%	

		Year E Decemb	2020 vs 2019				
(in thousands, except percentages)	2020		2019		\$ Change	% Change	
Source and Region							
North America	\$	55,389	\$ 85,025	\$	(29,636)	(34.9)%	
as a percentage of total revenue		65.8%	72.6%				
Asia Pacific	\$	16,696	\$ 20,496	\$	(3,800)	(18.5)%	
as a percentage of total revenue		19.8%	17.5%				
Rest of the World	\$	6,156	\$ 5,225	\$	931	17.8%	
as a percentage of total revenue		7.3%	4.5%				
Net Product Sales	\$	78,241	\$ 110,746	\$	(32,505)	(29.4)%	
as a percentage of total revenue		93.0%	94.6%				
Asia Pacific Royalties	\$	5,904	\$ 6,339	\$	(435)	(6.9)%	
as a percentage of total revenue		7.0%	5.4%				
Total	\$	84,145	\$ 117,085	\$	(32,940)	(28.1)%	

Net revenue decreased by \$32.9 million, or 28.1%, for the year ended December 31, 2020, compared to the same period in 2019, due primarily to a decrease of \$40.5 million in product sales, including \$38.3 million and \$2.2 million decreases in the Medical and Clinical sales channels, respectively. The decrease in product sales was primarily attributable to the effects of COVID-19 in our North America and Asia Pacific geographic regions, which impacted all product categories as a result of the closure of physician offices as well as lower demand for skincare products. The decrease in product sales also reduced the number of physician chargebacks by \$5.3 million, impacting the Medical sales channel. This decrease was partially offset by (a) \$3.0 million in the Medical sales channel from the discontinuance of prompt pay discounts for certain customers and rebates for international distributors; (b) an increase in net revenue of \$0.9 million in the Medical sales channel primarily due to increased market share in Europe, which was slightly offset by decreased market share in Africa and South America; and (c) by an increase of \$0.7 million in the Medical sales channel for a favorable product pricing arrangement as a result of dual sourced products.

Royalty revenue remained relatively consistent for the year ended December 31, 2020 when compared to the same period in 2019.

## Cost of Goods Sold (exclusive of depreciation and amortization)

	Year Ended									
	December 31,					2020 vs. 2019				
(in thousands, except percentages)	2020			2019		Change	% Change			
Cost of goods sold (exclusive of depreciation and amortization)	\$	19,969	\$	26,687	\$	(6,718)	(25.2)%			
as a percentage of total revenue		23.7%		22.8%						

Cost of goods sold for the year ended December 31, 2020 decreased by \$6.7 million, or 25.2%, compared to same period in 2019 due to the decline in sales caused primarily by the impact of COVID-19. Additionally, freight and storage costs decreased by \$1.0 million and \$0.2 million, respectively, as a result of bringing in less inventory and reduced warehouse activity resulting from the decline in sales activity caused by COVID-19.

#### Selling, General and Administrative

		2020 vs.	020 vs. 2019				
(in thousands, except percentages)	2020			2019		6 Change	% Change
Selling, general and administrative	\$	54,794	\$	62,762	\$	(7,968)	(12.7)%
as a percentage of total revenue		65.1%	ó	53.6%	ó		

Selling, general and administrative expenses decreased by \$8.0 million or 12.7% for the year ended December 31, 2020 compared to the same period in 2019, which was attributable to a decrease of \$5.9 million in selling expenses and a decrease of \$2.2 million in general and administrative expenses.

The decrease in selling expenses was primarily driven by (a) a \$2.6 million decrease in other professional fees and expenses primarily from decreased distribution service fees resulting from reduced sales; (b) a \$2.5 million decrease in travel and entertainment expenses from suspended travel and events because of COVID-19; (c) a \$0.9 million decrease in salaries and wages due to reduced sales commissions as a result of the reduction in sales and a decrease in severance payouts; and (d) a \$0.3 million decrease in employee benefits primarily due to decreased hiring costs because hiring was put on hold during COVID-19.

The decrease in general and administrative expenses was primarily due to (a) a \$2.7 million decrease in legal services following the completion in 2019 of arbitration in connection with our claims that a company and its previous owners had violated the terms of a settlement agreement; (b) a \$0.4 million decrease in travel and entertainment expenses due to suspended travel because of COVID-19, partially offset by a \$1.1 million increase in salaries and wages resulting from promotions and increases in employee bonuses; a \$0.3 million increase in employee benefits related to relocation and housing costs; (c) a \$0.2 million increase in audit services for initial public offering readiness and tax advisory services; and (d) a \$0.1 million increase in insurance premiums.

## **Research and Development**

	Year E	Indec	1			
	 Decem		. 2019			
(in thousands, except percentages)	 2020		2019	\$	Change	% Change
Research and development	\$ 3,929	\$	3,484	\$	445	12.8%
as a percentage of total revenue	4.7%		3.0%			

Research and development expenses remained relatively consistent for the year ended December 31, 2020 when compared to the same period in 2019.

# **Depreciation and Amortization**

	Year Ended								
	December 31,				2020 vs. 2019				
(in thousands, except percentages)		2020		2019	\$	Change	% Change		
Depreciation and amortization	\$	13,426	\$	12,940	\$	486	3.8%		
as a percentage of total revenue		16.0%		11.1%					

Depreciation and amortization expenses remained relatively consistent for the year ended December 31, 2020 when compared to the same period in 2019.

# Interest Expense

	Year Decem			2020 vs. 2019		
(in thousands, except percentages)	 2020		2019		\$ Change	% Change
Interest expense	\$ 6,281	\$	6,834	\$	(553)	(8.1)%
as a percentage of total revenue	7.5%	6	5.8%	ó		

Interest expense remained relatively consistent for the year ended December 31, 2020 when compared to the same period in 2019.

# Income Tax Benefit

	 Year E Deceml			2020 vs. 2019		
(in thousands, except percentages)	 2020	2019	5	\$ Change	% Change	
Income tax benefit	\$ (5,094)	\$ (1,589)	\$	(3,505)	220.6%	
Effective tax rate	35.6%	(37.6)%				

For the year ended December 31, 2020, an income tax benefit of \$5.1 million was recognized, with a corresponding effective tax rate of 35.6%, compared to an income tax benefit of \$1.6 million recognized for the year ended December 31, 2019, with a corresponding effective tax rate of 37.6%. The change was primarily due to a larger loss position in the U.S.-based operations in the year ended December 31, 2020.

## Liquidity and Capital Resources

We measure liquidity in terms of our ability to fund the cash requirements of our business operations, including working capital needs, capital expenditures, contractual obligations, debt service, acquisitions, and other commitments with cash flows from operations and other sources of funding. Our principal sources of capital and liquidity are our borrowings from banks and cash flows from operations. In response to the loss in demand for our products and drop in revenue early on in the pandemic, we drew on our 2018 Revolving Credit Facility, and increased our borrowing capacity by \$10.0 million. We also secured a \$6.8 million PPP Loan, which was used in accordance with the program and for which forgiveness was obtained in the second quarter of 2021. Overall, these financing activities resulted in net cash inflow of approximately \$16.3 million in 2020 (excluding \$2.0 million of dividends to our shareholder). In March 2021, we were able to access additional credit by replacing the 2018 Credit Agreement with the 2021 Credit Agreement from a new syndicate of lenders. The 2021 Credit Agreement included a term loan of \$110.0 million to loss on extinguishment of debt in the accompanying condensed consolidated statement of operations and comprehensive (loss) income during the six months ended June 30, 2021, which consisted of expensing unamortized debt issuance costs. We do not anticipate the need for additional credit and are current with all scheduled payments on the term loan under the 2021 Credit Agreement.

We expect capital and operating expenditures to increase over the next several years as we expand our infrastructure, distribution channels and our commercialization, clinical trial, research and development and manufacturing activities. We believe that net cash provided by our operating activities and existing cash and cash equivalents, including access to credit facilities, will be sufficient to fund our operations for the foreseeable future. The outstanding balance under the 2021 Credit Agreement was settled upon the completion of the Business Combination, which occurred on July 27, 2022.

If our net cash provided by operating activities and existing cash and cash equivalents are not sufficient to fund our operations in the future, we may need to seek additional credit or raise additional funds, and we cannot be certain that such funds will be available to us on acceptable terms when needed, if at all. If we are required to seek additional credit, our ability to in-license new technologies, develop future products or expand our pipeline of products could all be negatively impacted, which would have an adverse effect on our ability to grow our business and remain competitive in our marketplace. Further, we may decide to raise additional proceeds by issuing equity securities or securities that are convertible into our equity. If we sell such securities, investors may be materially diluted as a result of such offerings. In addition, if we raise additional funds through collaboration, licensing or other similar arrangements, we may be required to relinquish potentially valuable rights to our future products or proprietary technologies, or grant licenses on terms that are not favorable to us. If we cannot raise funds on acceptable terms, we may not be able to expand our operations, develop new products, take advantage of future opportunities or respond to competitive pressures or unanticipated customer requirements.

As of June 30, 2022, we had cash and cash equivalents of \$6.7 million.

### 2021 Credit Agreement

In March 2021, we replaced the 2018 Credit Agreement with the 2021 Credit Agreement with a new syndicate of lenders, including TCW Asset Management Company LLC as administrative agent for the lenders. The 2021 Credit Agreement includes the 2021 Term Loan of \$110.0 million and the 2021 Revolving Credit Facility with borrowing capacity of up to \$40.0 million.

Both the 2021 Term Loan and the 2021 Revolving Credit Facility mature in March 2026. The 2021 Credit Agreement interest rate is calculated based on London Inter-Bank Offered Rate ("LIBOR") plus applicable margin, as determined by our leverage ratios, and are subject to LIBOR succession provisions. If LIBOR becomes unavailable, the parties will establish an alternate index rate that gives due consideration to the then prevailing market convention for determining a rate of interest for leveraged syndicated loans in the United States. In connection with the issuance of the 2021 Credit Agreement, we incurred \$6.4 million of debt issuance costs.

Obagi is a holding company with no material operations of its own that conducts substantially all of its activities through its wholly owned subsidiaries. Obagi has no cash and, as a result, all expenditures and obligations of Obagi are allocated to and paid by its subsidiaries. Obagi Cosmeceuticals, LLC is the borrower under the 2021 Credit Agreement and the since extinguished 2018 Credit Agreement. The 2021 Credit Agreement limits Obagi and its wholly owned subsidiaries' ability to declare dividends or make other distributions. Due to these restrictions, substantially all of the net assets of Obagi's subsidiaries are restricted. These restrictions have not and are not reasonably likely to have an impact on the ability of Obagi to meet its cash obligations. See Note 18 to our audited consolidated financial statements included in our definitive proxy statement/final prospectus dated July 7, 2022, and filed with the SEC on July 7, 2022 for additional information.

As of June 30, 2022 and December 31, 2021, we had an unpaid principal amount of \$107.8 million and 109.2 million, respectively, and unamortized debt issuance costs of \$4.0 million and \$3.9 million, respectively on the 2021 Term Loan. The interest rate on the 2021 Term Loan was 8.50% and there is no accrued interest as of June 30, 2022 or December 31, 2021. The outstanding balance under the 2021 Credit Agreement was settled upon the completion of the Business Combination, which occurred on July 27, 2022.

As of June 30, 2022, the current portion of the 2021 Term Loan and 2021 Revolving Credit Facility was \$4.1 million and \$21.0 million, respectively. The current portion of the unamortized debt issuance costs on the 2021 Term Loan and 2021 Revolving Credit Facility was \$1.1 million and \$1.4 million, respectively. The interest rate on the outstanding balance is 8.50%.

As of December 31, 2021, the current portion of the 2021 Term Loan and 2021 Revolving Credit Facility was \$2.8 million and \$15.0 million, respectively. The current portion of the unamortized debt issuance costs on the 2021 Term Loan and 2021 Revolving Credit Facility was \$0.9 million and \$1.4 million, respectively. The interest rate on the outstanding balance was 8.50%.

The entire balance was settled upon the close of the business combination on July 27, 2022.

### 2018 Credit Agreement

In December 2018, we entered into the 2018 Credit Agreement with a syndicate of lenders, including Wells Fargo Bank, National Association as administrative agent for the lenders (the "Syndicate of Banks"). The 2018 Credit Agreement included the 2018 Term Loan of \$90.0 million and the 2018 Revolving Credit Facility with borrowing capacity of up to \$35.0 million. Both the 2018 Term Loan and the 2018 Revolving Credit Facility were due to mature in December 2023. In connection with the issuance of the 2018 Credit Agreement, we incurred \$2.9 million of debt issuance costs. The 2018 Credit Agreement was secured by the assets of Obagi. Both the 2018 Revolving Credit Facility carried an interest rate comprised of LIBOR plus applicable margin, as determined by the Company's leverage ratios, and are subject to LIBOR succession provisions.

In December 2019, the 2018 Credit Agreement was amended to revise the definition of consolidated earnings before interest, taxes, depreciation, and amortization ("Consolidated EBITDA") to allow for certain additional adjustments, in relation to the debt covenants.

In March 2020, an increase in the commitment on the 2018 Revolving Credit Facility was approved by the Syndicate of Banks for an additional \$10.0 million, to \$45.0 million.

In November 2020, the 2018 Credit Agreement was amended to waive the event of default, adjust the "Applicable Margin Rates", and revise the maximum percentages allowed for the consolidated total leverage ratio (as defined in the 2018 Credit Agreement) as well as the minimum percentages allowed for the consolidated fixed charge coverage ratio (as defined in the 2018 Credit Agreement). In addition, the amendment revised the 2018 Credit Agreement to include minimum Consolidated EBITDA levels and minimum liquidity levels through the end of fiscal year 2021. Prior to this amendment, we had not satisfied our debt covenants, which would have represented a default under our 2018 Credit Agreement. However, subsequent to the amendment and as of the date of the financial statements, we were in compliance with all financial and non-financial debt and other contractual covenants.

As of December 31, 2020 and 2019, we had an unpaid principal amount of \$71.6 million and \$81.0 million, respectively, and unamortized debt issuance costs of \$2.5 million and \$2.3 million, respectively, on the 2018 Term Loan. The interest rate on the 2018 Term Loan was 5.50% and 5.30% as of December 31, 2020 and 2019, respectively.

As of December 31, 2020 and 2019, we had an outstanding balance of \$39.0 million and \$19.0 million on our 2018 Revolving Credit Facility, respectively. The 2018 Revolving Credit Facility had an interest rate of 5.50%.

# **PPP** Loan

In May 2020, we received loan proceeds in the amount of \$6.8 million under the PPP from MUFG Union Bank. The PPP Loan accrued interest at a rate of 1.00%. The loan and accrued interest were forgivable after eight or twenty-four weeks as long as the borrower used the loan proceeds for eligible purposes, including payroll, benefits, rent and utilities and maintained its payroll levels. We used the proceeds for purposes consistent with the PPP. In June 2021, we received approval from the Small Business Administration and MUFG Union Bank for forgiveness of the full amount of the PPP Loan, inclusive of accrued interest of \$0.1 million. We recognized a gain on forgiveness of the PPP Loan of \$6.8 million in the second quarter of 2021.

# Consolidated Cash Flow Data

Comparison of Six Months Ended June 30, 2022 to Six Months Ended June 30, 2021

	Six Months Ended June 30,				s Ended 2 vs 2021			
(in thousands, except percentages)	2022			2021 \$ Chang		\$ Change	% Change	
Net cash (used in) provided by operating activities	\$	(8,754)	\$	10,528	\$	(19,282)	(183.1)%	
Net cash used in investing activities		(1,181)		(870)		(311)	(35.7)%	
Net cash provided by financing activities		3,883		6,962		(3,079)	44.2%	

### Cash Flows from Operating Activities

Net cash used in and provided by operating activities decreased by \$19.3 million, or 183.1%, for the six months ended June 30, 2022 compared to the same period in 2021, primarily due to the following:

- Lower net income of \$15.9 million, primarily resulting from the impact of higher selling, general and administrative expenses due to increased marketing activities following the COVID-19 recovery in existing territories and expansion into new territories, as well as transaction costs related to the Business Combination;
- An increase in inventory of \$12.1 million to meet the higher forecasted sales in the Asia Pacific region for the remainder of fiscal year 2022; and
- Decrease in operating activities was partially offset by a \$6.8 million PPP loan forgiveness which occurred in the six months ended June 30, 2021.

## Cash Flows from Investing Activities

Net cash used in investing activities increased by \$0.3 million, or 35.7%, for the six months ended June 30, 2022 compared to the same period in 2021, which was attributable primarily to investments in computer software and website development costs.

# Cash Flows from Financing Activities

Net cash provided by financing activities decreased \$3.1 million, or 44.2%, for the six months ended June 30, 2022 compared to the same period in 2021, primarily due to a \$124.0 million decrease in cash borrowed related to the 2021 Credit Agreement, which consists of the 2021 Term Loan and the 2021 Revolving Credit Facility. This decrease was partially offset by \$120.2 million of reduced principal payments as a result of the repayment of the 2018 Term Loan and 2018 Revolving Credit Facility and payments of debt issuance costs related to the 2021 Credit Agreement and dividend of 0.8 million paid in 2021.

# Comparison of the Years Ended December 31, 2021 and 2020

Year Ended December 31, 2021 vs. 2020								
	2021	_	2020		\$ Change	% Change		
\$	5,070	\$	(7,251)	\$	12,321	(169.9)%		
	(5,360)		(1,887)		(3,473)	184.0%		
	5,162		14,319		(9,157)	(63.9)%		
	\$	\$ 5,070 (5,360)	<b>2021</b> \$ 5,070 (5,360)	December 31,           2021         2020           \$ 5,070         \$ (7,251)           (5,360)         (1,887)	December 31, 202           2021         2020           \$         5,070         \$         (7,251)         \$           (5,360)         (1,887)         \$         (1,887)	December 31, 2021 vs. 2020           2021         2020         \$ Change           \$ 5,070         \$ (7,251)         \$ 12,321           (5,360)         (1,887)         (3,473)		



# Cash Flows from Operating Activities

Net cash provided by and used in operating activities increased by \$12.3 million, or 169.9%, for the year ended December 31, 2021 compared to the same period in 2020, primarily due to the following:

- Higher net income of \$9.1 million resulting from the impact of higher revenues for the year ended December 31, 2021 due to the impact of partial economic recovery from COVID-19, sales of a newly launch skincare device, increased wholesale and international distributor revenue, and increased online sales;
- Higher cash flows from changes in accounts payable, deferred income taxes, and other liabilities of \$33.6 million as a result of the timing of payments; and these higher cash flows are partially offset by an:
  - o Increase in inventory of \$6.9 million to meet the higher forecasted sales for the fiscal year 2021; and
  - o Increase in accounts receivable of \$22.8 million due to new customers in China, increased sales, and timing of the payments received from customers.

### Cash Flows from Investing Activities

Net cash used in investing activities increased by \$3.5 million, or 184.0%, for the year ended December 31, 2021 compared to the same period in 2020, which was attributable primarily to our non-recourse, uncollateralized short-term promissory note of \$2.5 million issued to us by a third party (see Note 4 to our consolidated financial statements included in Waldencast's definitive proxy statement/final prospectus dated July 7, 2022, and filed with the SEC on July 7, 2022 for more information) as well as increases in capital expenditures to build out our online sales capabilities to increase sales and reduce the impact caused by the closure of businesses due to COVID-19.

# Cash Flows from Financing Activities

Net cash provided by financing activities decreased by \$9.2 million, or 63.9%, for the year ended December 31, 2021 compared to the same period in 2020, primarily due to (a) the increases in repayments of our 2018 Revolving Credit Facility of \$35.0 million; (b) repayment of the 2018 Term Loan of \$63.1 million; (c) payment of debt issuance costs of \$5.4 million for the 2021 Credit Agreement; and (d) decreased borrowings from the 2018 Revolving Credit Facility of \$9.0 million and the PPP Loan of \$6.8 million as a result of partial recovery from COVID-19 as discussed above. We are able to generate significant cash from our operating activities. This was partially offset by the 2021 Credit Agreement, which includes term loan proceeds of \$110.0 million.

#### Comparison of the Years Ended December 31, 2020 and 2019

	Year Ended December 31,					2020 vs. 2019			
(in thousands, except percentages)	2020			2019	\$ Change		% Change		
Net cash (used in) provided by operating activities	\$	(7,251)	\$	3,776	\$	(11,027)	(292.0)%		
Net cash used in investing activities		(1,887)		(788)		(1,099)	(139.5)%		
Net cash provided by (used in) financing activities		14,319		(6,814)		21,133	310.1%		

## Cash Flows from Operating Activities

Net cash used in and provided by operating activities increased by \$11.0 million, or 292.0%, for the year ended December 31, 2020 compared to the same period in 2019, primarily due to significantly lower cash related operating results of \$15.0 million resulting from the impact of lower net revenues during the first three quarters of fiscal 2020 due to COVID-19 as our customers' businesses were closed during the first half of 2020, and lower cash flows from changes in accounts payable, accrued expenses, and other liabilities of \$11.7 million as a result of the timing of payments. This was partially offset by a decrease in inventory of \$10.5 million resulting from lower sales because of the impact of COVID-19 on our business and decrease in accounts receivable due to the timing of payments received from the customers.

# Cash Flows from Investing Activities

Net cash used in investing activities increased by \$1.1 million, or 139.5%, for the year ended December 31, 2020 compared to the same period in 2019, which was attributable primarily to investments in our website to reduce the impact of COVID-19 by introducing online sales capabilities as well as investments in other equipment related to leasehold improvements and machinery.



# Cash Flows from Financing Activities

Net cash provided by and used in financing activities increased \$21.1 million, or 310.1%, for the year ended December 31, 2020 compared to the same period in 2019, primarily due to proceeds from the PPP Loan of \$6.8 million and a decrease in payments to the 2018 Revolving Credit Facility of \$34.0 million to meet our operational needs as a result of the impact of COVID-19. This was partially offset by the decrease in the borrowing from the 2018 Revolving Credit Facility of \$18.0 million.

## Critical accounting policies, significant judgments and use of estimates

The preparation of our audited annual and unaudited condensed interim consolidated financial statements and related notes requires us to make judgments, estimates and assumptions that affect the reported amounts of assets, liabilities, revenues and expenses, and related disclosure of contingent assets and liabilities. We based our estimates on historical experience and on various other assumptions that we believe to be reasonable under the circumstances. We periodically review our estimates and make adjustments when facts and circumstances dictate. To the extent that there are material differences between these estimates and actual results, our financial condition or results of operations will be affected.

An accounting policy is considered to be critical if it requires an accounting estimate to be made based on assumptions about matters that are highly uncertain at the time the estimate is made, and if different estimates that reasonably could have been used, or changes in the accounting estimates that are reasonably likely to occur periodically, could materially impact our audited consolidated financial statements. We believe that our critical accounting policies reflect the more significant estimates and assumptions used in the preparation of our audited consolidated financial statements. The critical accounting policies, judgments and estimates should be read in conjunction with our audited consolidated financial statements and the notes thereto and other disclosures, included in Waldencast's definitive proxy statement/final prospectus dated July 7, 2022, and filed with the SEC on July 7, 2022. For further information, see Note 2 to our audited consolidated financial statements included in Waldencast's definitive proxy statement/final prospectus dated July 7, 2022.

We believe the following critical accounting policies, estimates and assumptions may have a material impact on reported financial condition and operating performance and may involve significant levels of judgment to account for highly uncertain matters or are susceptible to significant change:

#### **Revenue Recognition**

We recognize revenue upon transfer of control of promised products to customers in an amount that reflects the consideration we expect to receive in exchange for those products. Revenue is recognized net of any taxes collected from customers, which are subsequently remitted to Governmental Authorities. We primarily recognize revenue from net product sales and royalty income. For the majority of sales, we transfer control, invoice the customer, and recognize revenue either once the delivery of the product has occurred or once the product has been picked up from the warehouse by the buyer's shipping agent. We account for shipping and handling activities as a fulfillment activity instead of a performance obligation. As such, costs related to shipping and handling are included in selling, general and administrative expenses in the statements of operations and comprehensive loss (income). We recognize royalty revenue in connection with the Rohto licensing agreement at a point in time. Based on the licensing agreement, a customer contract with Rohto exists when Rohto sells licensed product to its customer.

# Discounts, Allowances, Rebates, and Chargebacks

We offer discounts and other incentive allowances to customers. The transaction price of product sales includes estimates of these discounts and incentives as variable consideration. Product sales revenue is recognized net of provisions for estimated discounts and allowances, distribution fees, returns, and rebates. Provisions for discounts and allowances are estimated based on the most likely amount using contractual sales terms with customers and historical experience. Accruals for customer rebates are estimated based on the contractual terms and our current evaluation of our experience.

## Services Provided by the Customer

Consideration payable to a customer for a distinct good or service is treated as a purchase for an amount up to the fair value of such distinct good or service. When consideration payable for distinct goods or services exceeds the fair value of services provided by the customer, we record those excess amounts as a reduction of the transaction price in the arrangement. Consideration payable to a customer for non-distinct services, such as distribution services including packing and shipping, customer service, returns processing and reporting, customer credit, invoicing, collection and chargeback services, is recorded as a reduction to the transaction price.



### Goodwill

Goodwill is calculated as the excess of the cost of purchased businesses over the fair value of their underlying net assets. We assess goodwill at least annually as of September 30<sup>th</sup> for impairment, or more frequently, if certain events or circumstances warrant. We have only one goodwill reporting unit which we test for impairment at the reporting unit level. We identified our reporting unit by assessing whether the component of our reporting segment constitutes a business for which discrete financial information is available and management of the reporting unit regularly reviews the operating results of that component.

When quantitative impairment testing for goodwill is necessary, it is based upon the fair value of a reporting unit as compared to its carrying value. We make certain judgments and assumptions in allocating assets and liabilities to determine carrying values for our reporting units. The impairment loss recognized would be the difference between a reporting unit's carrying value and fair value in an amount not to exceed the carrying value of the reporting unit's goodwill.

Testing goodwill for impairment requires us to estimate fair values of reporting units using significant estimates and assumptions. The assumptions made will impact the outcome and ultimate results of the testing. We use industry accepted valuation models and set criteria that are reviewed and approved by various levels of management and, in certain instances, we engage independent third-party valuation specialists. To determine fair value of the reporting unit, we used a combination of the income and market approaches, when applicable. We believe the blended use of both models, when applicable, compensates for the inherent risk associated with either model if used on a stand-alone basis, and this combination is indicative of the factors a market participant would consider when performing a similar valuation.

Under the income approach, we determine fair value using a discounted cash flow method, projecting future cash flows of each reporting unit, as well as a terminal value, and discounting such cash flows at a rate of return that reflects the relative risk of the cash flows. Under the market approach, when applicable, we utilize information from comparable publicly traded companies with similar operating and investment characteristics as the reporting units, which creates valuation multiples that are applied to the operating performance of the reporting units being tested, to value the reporting unit.

The key estimates and factors used in these approaches include revenue growth rates and profit margins based on our internal forecasts, our specific weightedaverage cost of capital used to discount future cash flows, and comparable market multiples for the industry segment, when applicable, as well as our historical operating trends. Certain future events and circumstances, including deterioration of market conditions, higher cost of capital, a decline in actual and expected consumer consumption and demands, could result in changes to these assumptions and judgments. A revision of these assumptions could cause the fair values of the reporting units to fall below their respective carrying values, resulting in a non-cash impairment charge. Such charge could have a material effect on the Consolidated Statements of Operations and Balance Sheets.

There were no impairment charges recorded on goodwill during the years ended December 31, 2021, 2020, and 2019 or during the six months ended June 30, 2022 and 2021. As of June 30, 2022, we did not consider reporting units to be at risk for impairment as we have determined the fair value of our reporting units significantly exceeds the carrying value.

#### Stock-based compensation

Stock-based compensation cost is measured at grant date, based on the fair value of the award, and is generally recognized on a straight-line basis over the requisite service period for all awards that vest. We estimate the fair value of employee stock-based payment awards subject to service and qualifying transaction conditions on the date of grant using the Black-Scholes valuation model. The Black-Scholes model requires the use of highly subjective and complex assumptions, including the option's expected term and the price volatility of the underlying stock.

We recognize compensation expense for awards with service and qualifying transaction conditions on a straight-line basis over the requisite service period, which is generally the award's vesting period. Compensation expense for employee stock-based awards whose vesting is subject to the fulfillment of both a service condition and the occurrence of a performance condition is recognized on a graded-vesting basis at the time the achievement of the performance condition becomes probable. Immediately prior to the consummation of the Business Combination, the qualifying transaction event became "probable" and previously unrecognized stock-based compensation expense was recognized at the time of close based on the requisite service period through that date.

Higher volatility and longer expected terms result in an increase to stock-based compensation determined at the date of grant. Future stock-based compensation cost and unrecognized stock-based compensation will increase to the extent that we grant additional equity awards to employees, or we assume unvested equity awards in connection with acquisitions. If there are any modifications or cancellations of the underlying unvested securities, we may be required to accelerate any remaining unearned stock-based compensation cost or incur incremental cost.

The expected stock price volatility for common stock was estimated by taking the average historic price volatility for industry peers based on daily price observations over a period equivalent to the expected term of the stock option grants. Industry peers consist of several public companies in our industry which are of similar size, complexity and stage of development. The risk-free interest rate for the expected term of the option is based on the U.S. Treasury implied yield at the date of grant. The weighted-average expected term is determined based on the simplified method, which results in an expected term based on the midpoint between the vesting date and contractual term of an option. The simplified method was chosen because we have limited historical option exercise experience.

If factors change and we employ different assumptions, stock-based compensation cost on future awards may differ significantly. No stock-based compensation expense as been realized in current or prior periods.

## Deferred Tax Assets (and Related Valuation Allowance)

We recognize net deferred tax assets to the extent that we believe these assets are more likely than not to be realized. In making such a determination, management considers all available positive and negative evidence, including future reversals of existing taxable temporary differences, projected future taxable income, tax-planning strategies, and results of recent operations. If we determine that deferred tax assets may be able to be recognized in the future in excess of their net recorded amount, the deferred tax asset valuation allowance would be adjusted, which would reduce the provision for income taxes. We record uncertain tax positions on the basis of a two-step process whereby (i) management determines whether it is more likely than not that the tax positions will be sustained on the basis of the technical merits of the position and (ii) for those tax positions that meet the more-likely-than-not recognition threshold, management recognizes the largest amount of tax benefit that is more than 50% likely to be realized upon ultimate settlement with the related tax authority.

This requires management to make judgments and estimates regarding: (i) the timing and amount of the reversal of taxable temporary differences; (ii) expected future taxable income; and (iii) the impact of tax planning strategies. Future changes to tax rates would also impact the amounts of deferred tax assets and liabilities and could adversely affect our financial statements. A valuation allowance of \$14.8 million and \$14.3 million has been recorded as of June 30, 2022 and December 31, 2021, respectively. No valuation allowance has been recorded as of December 31, 2020 and 2019.

The valuation allowance will be reduced at such time as management believes it is more-likely-than-not that the deferred tax assets will be realized. The exact timing and amount of a valuation allowance release are subject to change on the basis of the future level of profitability and changes in tax law. Release of the valuation allowance would result in the recognition of certain deferred tax assets and a decrease to income tax expense for the period the release is recorded.

#### **Emerging Growth Company Accounting Election**

Section 102(b)(1) of the JOBS Act exempts emerging growth companies from being required to comply with new or revised financial accounting standards until private companies are required to comply with the new or revised financial accounting standards. The JOBS Act provides that a company can choose not to take advantage of the extended transition period and comply with the requirements that apply to non-emerging growth companies, and any such election to not take advantage of the extended transition period is irrevocable. We are an "emerging growth company" as defined in Section 2(a) of the Securities Act, and have irrevocably elected to take advantage of the benefits of this extended transition period, which means that when a standard is issued or revised and has different application dates for public or private companies, we, for so long as we remain an emerging growth company, may adopt the new or revised standard at the time private companies are required to adopt the new or revised standard.

Following the consummation of the Business Combination, we expect to remain an emerging growth company until the earlier of: (1) the last day of the fiscal year (a) following the fifth anniversary of the Closing of the Waldencast initial public offering, (b) in which we have total annual revenue of at least \$1,070.0 million, or (c) in which we are deemed to be a large accelerated filter, which means the market value of our common equity that is held by non-affiliates is equal to or exceeds \$700.0 million as of the end of the prior fiscal year's second fiscal quarter and our net sales for the year exceed \$100.0 million; and (2) the date on which we have issued more than \$1,000.0 million in non-convertible debt securities during the preceding, rolling three year period.

#### **Recent Accounting Pronouncements**

See Note 2 to our audited consolidated financial statements and our interim unaudited condensed consolidated financial statements included elsewhere in this filing and Waldencast's definitive proxy statement/final prospectus dated July 7, 2022, and filed with the SEC on July 7, 2022 for more information regarding recent accounting pronouncements.

#### **Quantitative and Qualitative Disclosures About Market Risk**

We are exposed to market risks in the ordinary course of our business, which primarily relate to fluctuations in interest rates, foreign exchange and inflation.

### Interest Rates

We have interest rate risk with respect to our indebtedness. As of June 30, 2022, we had an aggregate face value of \$128.8 million of outstanding indebtedness all of which has variable interest rates. A one percent increase or decrease in the annual interest rate on our variable rate borrowings of \$128.8 million would increase or decrease our annual cash interest expense by approximately \$1.3 million.

#### Foreign Exchange Fluctuations

We transact business in multiple currencies worldwide, of which the most significant currency for the years ended December 31, 2021, 2020 and 2019, and for the six months ended June 30, 2022 and 2021 was the U.S. dollar. Our international revenue, as well as costs and expenses dominated in foreign currencies, expose us to the risk of fluctuations in foreign currency exchange rates against the U.S. dollar. As of June 30, 2022, the effect of a hypothetical 10% change in foreign currency exchange rates would not be material to our financial condition or results of operations. To date, we have not entered into any hedging arrangements with respect to foreign currency risk. As our international operations grow, we will continue to reassess our approach to manage our risk relating to fluctuations in currency rates.

#### Inflation

We do not believe that inflation has had a material effect on our business, financial condition, or results of operations; however, we continue to monitor the effects of the global macroeconomic environment, including increasing inflationary pressures. Generally, we have been able to introduce new products at higher prices, increase prices on select products and implement other operating efficiencies to sufficiently offset cost increases.

# MILK'S MANAGEMENT'S DISCUSSION AND ANALYSIS OF FINANCIAL CONDITION AND RESULTS OF OPERATIONS

The following discussion and analysis of the financial condition and results of operations of Milk should be read together with Milk's audited financial statements as of December 31, 2021 and 2020 and for the years ended December 31, 2021, December 31, 2020, and December 31, 2019 along with our unaudited financial statements as of and for the six months ended June 30, 2022 and 2021, in each case, together with related notes thereto, included elsewhere in this filing and in Waldencast's definitive proxy statement/final prospectus dated July 7, 2022, and filed with the SEC on July 7, 2022. The following discussion contains forward-looking statements that reflect future plans, estimates, beliefs and expected performance. The forward-looking statements are dependent upon events, risks and uncertainties that may be outside of our control. Our actual results may differ significantly from those projected in the forward-looking statements. Factors that might cause future results to differ materially from those projected in the forward-looking statements include, but are not limited to, those discussed in the sections entitled "Risk Factors" and "Cautionary Note Regarding Forward-Looking Statements" included elsewhere in this filing and in Waldencast's definitive proxy statement/final prospectus dated July 7, 2022. Certain amounts may not foot due to rounding. Unless the context otherwise requires, all references in this section to "Milk", "we", "us", and "our" refer to Milk Makeup LLC and its subsidiaries prior to the consummation of the Business Combination, which will be the business of Milk Makeup LLC, a wholly owned subsidiary of Waldencast LP, and its subsidiaries following the consummation of the Business Combination.

#### Overview

We are a clean prestige makeup brand that develops and sells cruelty-free, paraben-free, and 100% vegan cosmetics, skincare and other beauty products. We generate revenue from the sale of cosmetics to retailers, including Sephora in North America, Europe, the Middle East and Australia and Cult Beauty and Selfridges in the UK, as well as direct to consumer sales via the Milk website.

### **Business Combination**

On November 15, 2021, Waldencast entered into the Obagi Merger Agreement with Obagi and the Milk Equity Purchase Agreement with Milk in transactions contemplated by such agreements, pursuant to which each of Obagi and Milk will become a subsidiary of the combined company. On July 27, 2022, the Company completed the transaction with Waldencast and Obagi.

#### **COVID-19 Pandemic**

In the six months ended June 30, 2022, the business is recovering from the COVID-19 pandemic. Store traffic rebounded in the six months ended June 30, 2022 as COVID-19 restrictions were lifted. However, the business was impacted in the six months ended June 30, 2021 and years ended December 31, 2021 and 2020 by the COVID-19 pandemic primarily through a decline in retail traffic. Domestic Sephora stores had the largest reduction in sales due to Sephora closing its U.S. stores during the rapid spread of the virus beginning in March 2020. As a result, Sephora did not replenish stores in April 2020 and maintained many closures through July 2020. The reduction of sales in Sephora's U.S. stores continued after reopening mainly due to COVID-19 protocols, which contributed to reduced traffic in stores and demand for several product lines.

#### Key Components of Results of Operations

# Net Sales

We derive product revenue from the sale of cosmetics to retailers, including off-price retailers, and DTC sales via our website. Product revenue is recognized point in time upon transfer of control, including passage of title to the customer and transfer of risk of loss related to the products.

Sales directly to Sephora accounted for approximately 74% and 63% of gross revenue and sales indirectly to Sephora through major retailer distribution arrangements (i.e., Kohl's and Sephora inside JCPenney) accounted for approximately 17% and 16% of gross revenue during the six months ended June 30, 2022 and 2021, respectively. Sales directly to Sephora accounted for approximately 69%, 56% and 78% of gross revenue and sales indirectly to Sephora through major retailer distribution arrangements accounted for approximately 14%, 7% and 10% of gross revenue during the year ended December 31, 2021, 2020, and 2019, respectively. We deduct customer credits for damages and returns, promotional discounts, and expected credits to be issued in the future from gross revenue. Expected credits for damages and returns are based on prior history, known events, and projections on sales in the current period.

#### Cost of Goods Sold (exclusive of depreciation and amortization)

Cost of goods sold includes the aggregate costs to manufacture our products, including the amounts invoiced by our third-party contract manufacturers for finished goods, as well as costs related to inbound freight to our distribution center and overhead. Costs of goods sold also includes the effect of changes in the balance of reserves for excess and obsolete inventory.

#### Selling, general, and administrative expenses

Selling, general, and administrative expenses consist primarily of employee-related costs, including salaries, bonuses, fringe benefits, travel and entertainment expenses, and other related costs associated with administrative services such as legal, accounting, creative, regulatory, and transaction costs related to the anticipated Business Combination. Selling, general, and administrative expenses also include outbound shipping and handling costs, product processing costs, facility costs, marketing and digital expenses, costs related to merchandising, and research and development.

### Depreciation and amortization

Depreciation and amortization primarily consist of depreciation of retailer makeup gondolas. During fiscal year 2019, a determination was made to replace a majority of gondolas at U.S. Sephora stores, and as a result, depreciation was accelerated to reflect the new useful life of the gondolas. Upon being replaced in 2020, these gondolas were fully depreciated and written off.

#### Interest expense, net

Interest expense primarily consists of (i) the \$1.3 million discount on the beneficial conversion feature of a secured convertible promissory note to Milk Series C Preferred Units in 2019; (ii) interest on advances from our line of credit and (iii) interest charged by Sephora on advances related to the 2020 birthday gift program, offset by interest income from interest on notes issued to employees. For more information, see Note 6 within our annual financial statements contained elsewhere in this prospectus.

### Other expense, net

Other expense includes foreign currency transaction gains/losses, state income taxes, and other miscellaneous expenses.

## **Results of Operations**

The following tables set forth our results of operations for the periods presented within our financial statements included elsewhere in this prospectus. The period-to-period comparison of financial results is not necessarily indicative of future results.

## Comparison of the six months ended June 30, 2022 and 2021

The following table summarizes our statements of operations data:

	Six mont Jun	ths end e 30.	Change			
(In thousands)	 2022		2021		\$	%
Net sales	\$ 38,548	\$	26,580	\$	11,968	45%
Cost of goods sold (exclusive of depreciation and amortization)	13,365		11,297		2,068	18%
Selling, general, and administrative expenses	18,815		12,415		6,400	52%
Depreciation and amortization	1,169		937		232	25%
Operating income	5,199		1,931		3,268	169%
Interest expense, net	21		(25)		46	184%
Other expense, net	217		(64)		281	439%
Income before provision for income taxes	 4,961	-	2,020	_	2,941	146%
Income tax provision	-		-		-	0%
Net income	\$ 4,961	\$	2,020	\$	2,941	146 <mark>%</mark>
Comprehensive income	\$ 4,961	\$	2,020	\$	2,941	146%

# Net sales

Net sales increased \$12.0 million, or 45%, to \$38.5 million in the six months ended June 30, 2022, from \$26.6 million in the six months ended June 30, 2021. The increase was driven by volume of approximately \$11.5 million and favorable average price impact of \$1.7 million, partially offset by an increase in returns and damages of approximately \$1.3 million attributed to expanded distribution from new retailers, such as Kohl's.

## Cost of goods sold (exclusive of depreciation and amortization)

Cost of goods sold increased \$2.1 million, or 18%, to \$13.4 million in the six months ended June 30, 2022, from \$11.3 million in the six months ended June 30, 2021. The increase was primarily driven by volume impact of \$3.7 million, however, partially offset of by lower average cost impact of \$1.6 million.

# Selling, general and administrative expense

SG&A expenses increased \$6.4 million, or 52%, to \$18.8 million in the six months ended June 30, 2022, from \$12.4 million in the six months ended June 30, 2021. The increase was primarily related to increases in marketing, payroll, and facility costs of \$4.8 million, which were driven by the overall increase in consumer activities impacted by the loosening of COVID-19 pandemic restrictions during the six months ended June 30, 2022. The increase was further driven by transaction costs of \$1.6 million related to the Business Combination during the six months ended June 30, 2022.

#### Depreciation and amortization

Depreciation and amortization increased \$0. 2 million, or 25%, to \$1.2 million in the six months ended June 30, 2022 from \$0.9 million in the six months ended June 30, 2021. The increase was concurrent with additions of new gondolas attributed to the opening of new Kohl's stores during the six months ended June 30, 2022.

# Interest expense, net

Interest expense increased \$46 thousand, or 184%, to \$21 thousand in interest expense for the six months ended June 30, 2022 from \$25 thousand in interest income for the six months ended June 30, 2021. The increase was attributed to the increase in fair value of warrant liabilities during the six months ended June 30, 2022.

# Other expense, net

Other expense increased \$0.3 million, or 439%, to \$0.2 million in the six months ended June 30, 2022 from \$0.1 million in other income in the six months ended June 30, 2021. The increase was primarily due to foreign currency transactions.



## Comparison of the years ended December 31, 2021 and 2020

The following table summarizes our statements of operations data:

		Year Decem	 -	Change			
(In thousands)	2021		2020	\$		%	
Net sales	\$	47,076	\$ 39,515	\$	7,561	19%	
Cost of goods sold (exclusive of depreciation and amortization)		21,781	23,450		(1,669)	(7)%	
Selling, general, and administrative expenses		30,764	26,559		4,205	16%	
Depreciation and amortization		1,975	1,746		229	13%	
Operating loss		(7,444)	(12,240)		4,796	(39)%	
Interest expense, net		18	301		(283)	(94)%	
Other expense, net		385	393		(8)	(2)%	
Income before provision for income taxes		(7,847)	(12,934)		5,087	(39)%	
Income tax provision		-	-		-	0%	
Net loss	\$	(7,847)	\$ (12,934)	\$	5,087	(39)%	
Comprehensive loss	\$	(7,847)	\$ (12,934)	\$	5,087	(39)%	

## Net sales

Net sales increased \$7.6 million, or 19%, to \$47.1 million in the year ended December 31, 2021, from \$39.5 million in the year ended December 31, 2020. The increase was primarily driven by an increase of approximately \$13.2 million due to favorable average price, partially offset by a decrease of approximately \$2.2 million due to decrease in volume and an increase in returns and damages of approximately \$3.4 million attributed to discontinued products and the Company's expected exit from Sephora inside JCPenney during the year ended December 31, 2021.

#### Cost of goods sold (exclusive of depreciation and amortization)

Cost of goods sold decreased \$1.7 million, or 7%, to \$21.8 million in the year ended December 31, 2021, from \$23.5 million in the year ended December 31, 2020. The decrease was primarily driven by a decrease of approximately \$1.5 million in inventory write-offs and a decrease of approximately \$0.9 million attributed to decrease in volume, partially offset by an increase of approximately \$0.7 million due to an increase in average cost per unit.

# Selling, general and administrative expenses

Selling, general and administrative expenses increased \$4.2 million, or 16%, to \$30.8 million in the year ended December 31, 2021, from \$26.6 million in the year ended December 31, 2020. The increase in SG&A was primarily related to increases in marketing and payroll costs for a total of \$2.7 million. The increase was further driven by increases in transaction costs of \$1.9 million related to the anticipated Business Combination. The increase in SG&A was partially offset by decreases in fulfilment and logistics costs of \$0.4 million attributed to lower e-commerce sales resulting from the reopening of physical stores.

# Depreciation and amortization

Depreciation and amortization increased \$0.2 million, or 13%, to \$1.9 million in the year ended December 31, 2021 from \$1.7 million in the year ended December 31, 2020. The increase was primarily driven by an increase of approximately \$0.5 million in depreciation expense attributed to the additions of new gondolas due to opening of new stores during the year ended December 31, 2021, partially offset by a decrease in amortization expense of \$0.3 million as the intangible assets were fully amortized during the year ended December 31, 2021.

### Interest expense, net

Interest expense decreased \$0.28 million, or 94%, to \$0.02 million in the year ended December 31, 2021 from \$0.3 million in the year ended December 31, 2020. The decrease was attributed to the customer deposits made by Sephora to the Company in 2020 to fund the production of inventory to be used in a promotional program, for which the Company incurred interest expense during the year ended December 31, 2020 and not during 2021 for the same period, as they were fully settled as of December 31, 2020. The decrease was further attributed to the interest expense incurred on the line of credit during the year ended December 31, 2020 and not during 2021 for the same period, as the Company did not draw on the line of credit during the year ended December 31, 2021.

### Other expense, net

Other expense decreased \$8 thousand, or 2%, to \$385 thousand in the year ended December 31, 2021 from \$393 thousand in the year ended December 31, 2020. The decrease was primarily due to foreign currency transactions.



#### Comparison of Fiscal years ended December 31, 2020 and 2019

The following table summarizes our statements of operations data:

1	Year ended I	Decem	Change			
	2020		2019		\$	%
\$	39,515	\$	50,811	\$	(11,296)	(22)%
	23,450		23,379		71	0%
	26,559		33,567		(7,008)	(21)%
	1,746		2,536		(790)	(31)%
	(12,240)		(8,671)		(3,569)	41%
	301		1,369		(1,068)	(78)%
	393		918		(525)	(57)%
	(12,934)		(10,958)		(1,976)	18%
	—					0%
\$	(12,934)	\$	(10,958)	\$	(1,976)	18 <mark>%</mark>
\$	(12,934)	\$	(10,958)	\$	(1,976)	18%
	\$ \$ \$ \$	2020 \$ 39,515 23,450 26,559 1,746 (12,240) 301 393 (12,934) \$ (12,934)	2020           \$ 39,515         \$           23,450         26,559           1,746         (12,240)           301         393           (12,934)            \$ (12,934)         \$	\$ 39,515       \$ 50,811         23,450       23,379         26,559       33,567         1,746       2,536         (12,240)       (8,671)         301       1,369         393       918         (12,934)       (10,958)	2020         2019           \$ 39,515         \$ 50,811           23,450         23,379           26,559         33,567           1,746         2,536           (12,240)         (8,671)           301         1,369           393         918           (12,934)         (10,958)	2020         2019         \$           \$ 39,515         \$ 50,811         \$ (11,296)           23,450         23,379         71           26,559         33,567         (7,008)           1,746         2,536         (790)           (12,240)         (8,671)         (3,569)           301         1,369         (1,068)           393         918         (525)           (12,934)         (10,958)         (1,976)

# Net sales

Net sales decreased \$11.3 million, or 22%, to \$39.5 million in the year ended December 31, 2020 from \$50.8 million in the year ended December 31, 2019. The decrease in net sales was mainly driven by the COVID-19 pandemic, with domestic Sephora stores experiencing the largest reduction in sales with respect to our products due to the closure of its United States stores as a result of the rapid spread of COVID-19 in March 2020. As a result, Sephora did not replenish stores in April 2020 and maintained many store closures through July 2020. The reduction of sales in Sephora's United States stores continued after reopening mainly due to COVID-19 protocols, which contributed to reduced traffic in stores and demand for several product lines.

#### Cost of goods sold (exclusive of depreciation and amortization)

Costs of goods sold increased \$0.1 million, to \$23.5 million in the year ended December 31, 2020 from \$23.4 million in the year ended December 31, 2019. The increase was primarily driven by the increase in cost of goods sold attributed to sales to off-price retailers of \$7.5 million, partially offset by the decrease in cost of goods sold attributed to a decline in sales to other retailers of \$7.5 million. The increase was also driven by inventory write-offs of \$2.0 million that were incurred during the year ended December 31, 2020, which were partially offset by inventory reserve provision of \$1.9 million for the year ended December 31, 2019.

# Selling, general and administrative expenses

SG&A expenses decreased \$7.0 million, or 21%, to \$26.6 million in the year ended December 31, 2020 from \$33.6 million in the year ended December 31, 2019. The decrease was primarily due to reduction in operating expenses as a result of the pandemic. Marketing expenses decreased by \$5.9 million, principally due to the reduction in the number of marketing events and reduced influencer gifting. In addition, payroll expenses decreased by \$1.2 million, as we laid off 30% of our staff in April 2020 due to the COVID-19 pandemic.

#### Depreciation and amortization

Depreciation and amortization decreased \$0.8 million, or 31%, to \$1.7 million in the year ended December 31, 2020 from \$2.5 million in the year ended December 31, 2019. The decrease was primarily driven by \$1.1 million in accelerated depreciation related to retailer makeup gondolas booked in 2019, partially offset by the depreciation expense attributed to the gondolas that were newly installed in 2020.

#### Interest expense, net

Interest expense decreased \$1.1 million, or 78%, to \$0.3 million in the year ended December 31, 2020 from \$1.4 million in the year ended December 31, 2019. The decrease was primarily due to the \$1.3 million discount on the beneficial conversion feature of a secured convertible promissory note to Milk Series C Preferred Units given in 2019, which we did not incur in 2020. The decrease was partially offset by interest expense of \$0.2 million primarily attributed to Milk's line of credit and customer deposits made by Sephora to Milk in 2020 to fund the production of inventory to be used in a promotional program.



# Other expense, net

Other expense decreased \$0.5 million, or 57%, to \$0.4 million in the year ended December 31, 2020, from \$0.9 million in the year ended December 31, 2019. The decrease was primarily due to one-time legal and professional fees incurred in 2019 and foreign currency transactions.

# Liquidity and Capital Resources

Our liquidity requirements arise from our working capital needs, our obligations to make scheduled payments of interest on our indebtedness and our need to fund capital expenditures to support our current operations, including inventories, marketing, and payroll, and to facilitate growth and expansion. We have financed our operations and expansion by extending our line of credit through April 2023. As of June 30, 2022, we had an accumulated deficit of \$122.6 million. COVID-19, which was declared a global pandemic, had a direct impact on our operations and financial performance in 2020 and 2021. Management took immediate action to secure financing and increased our cash position in response to these events.

Our primary sources of liquidity consist of cash totaling \$2.7 million, our line of credit financing arrangement with an aggregate outstanding principal limit of \$15.0 million and an outstanding balance of \$1.5 million as of June 30, 2022, and additional equity financing in 2020, which is available for use for working capital and general business purposes, which we believe will be sufficient to provide working capital, make interest payments and make capital expenditures to support operations and facilitate growth and expansion for the next twelve months. Our principal uses of cash for the periods presented within our financial statements included elsewhere in this prospectus have been funding our operations.

The following tables summarize our cash flows for the six months ended June 30, 2022 and 2021 and for the year ended December 31, 2021, 2020, and 2019:

Simmonths and ad Imps 20

		Six months er	iaea	June 30,	
(In thousands)	 2022	 2021		\$ Change	% Change
Net cash (used in) provided by operating activities	\$ (1,603)	\$ 1,270	\$	(2,873)	(226)%
Net cash used in investing activities	(148)	(38)		(110)	289%
Net cash provided by financing activities	-	-		-	-

	Year ended December 31,						
(In thousands)		2021		2020	1	\$ Change	% Change
Net cash (used in) provided by operating activities	\$	(1,740)	\$	(4,694)	\$	2,954	(63)%
Net cash used in investing activities		(1,050)		(6,001)		4,951	(83)%
Net cash provided (used in) by financing activities		-		10,000		(10,000)	(100)%

	Year ended December 31,					
(In thousands)		2020		2019	 \$ Change	% Change
Net cash provided by (used in) operating activities	\$	(4,694)	\$	(20,124)	\$ 15,430	(77)%
Net cash used in investing activities		(6,001)		(1,106)	(4,895)	443%
Net cash provided by financing activities		10,000		25,000	(15,000)	(60)%

Milk is party to a Loan and Security Agreement, dated as of October 10, 2019 (as amended, restated, amended and restated, supplemented or otherwise modified from time to time, the "Credit Agreement") with Pacific Western Bank, which provides us with a line of credit maturing in April 2023. The Milk Equity Purchase Agreement requires that, in connection with the closing of the transactions contemplated thereby, all amounts outstanding under the Credit Agreement be paid off, the Credit Agreement be terminated and all related liens be released in connection with the closing of the transactions contemplated by the Milk Equity Purchase Agreement.

#### **Operating activities**

Cash provided by operating activities is primarily driven by earnings from operations and changes in net working capital, defined as current assets minus current liabilities and other liabilities. Changes in net working capital are largely related to changes in account receivable, inventory and inventory reserves, prepaid and other current assets, accounts payable, and other assets and liabilities.

The decrease in cash used in operating activities for the six months ended June 30, 2022 as compared to the cash provided by operating activities in the same period during the previous year was primarily a result of the decrease in changes in net working capital of \$6.3 million, partially offset by changes in net income of \$3.0 million and changes in non-cash items of \$0.4 million.

The decrease in cash used in operating activities for the year ended December 31, 2021 as compared to the year ended December 31, 2020 was primarily a result of the decrease in net loss of \$5.1 million and increase in changes in non-cash items of \$0.6 million, partially offset by the decrease in changes in net working capital of \$2.7 million.

The decrease in cash used in operating activities for the year ended December 31, 2020 as compared to the year ended December 31, 2019 was primarily a result of the increase in changes of net working capital of \$20.0 million, partially offset by the increase in net loss of \$2.0 million and decrease in changes in non-cash items of \$2.6 million.

# **Investing activities**

Cash used in investing activities for all periods presented is primarily related to capital expenditures. Capital expenditures are largely related to purchases of gondolas attributed to opening of new stores during the six months ended June 30, 2022 and year ended December 31, 2021 and those that were newly installed during the year ended December 31, 2020.

#### **Financing Activities**

No cash was provided by or used in financing activities during the six months ended June 30, 2022 and year ended December 31, 2021. Cash provided by our financing activities in 2020 was \$10.0 million due to proceeds received from contributions from members for the purchase of 982,318 authorized Milk Series D Preferred Units during the year ended December 31, 2020.

#### **Off-Balance Sheet Arrangements**

We did not have during the periods presented, and we do not currently have, any off-balance sheet financing arrangements or any relationships with unconsolidated entities or financial partnerships, including entities sometimes referred to as structured finance or special purpose entities, that were established for the purpose of facilitating off-balance sheet arrangements or other contractually narrow or limited purposes.

#### **Critical Accounting Policies and Estimates**

Our management's discussion and analysis of financial condition and results of operations is based on our financial statements, which have been prepared in accordance with U.S. GAAP. The preparation of financial statements in accordance with U.S. GAAP requires us to make estimates and assumptions that affect the reported amounts of assets and liabilities and the disclosure of contingent assets and liabilities at the date of the financial statements, as well as the reported revenues and expenses during the reported periods. We employ judgment in making our estimates, but they are based on historical experience, currently available information and various other assumptions that we believe to be reasonable under the circumstances. These estimates form the basis for making judgments about the carrying values of assets and liabilities that are not readily available from other sources. Actual results may differ from these estimates, and material changes in these estimates could occur in the future.

We believe that the following accounting policies are critical and involve a high degree of judgment. See Note 2 to our annual financial statements appearing elsewhere in this prospectus for a description of our other significant accounting policies.

#### **Revenue Recognition**

We adopted the new revenue accounting standard, ASC 606, Revenue from Contracts with Customers, under the modified retrospective method to all contracts as of January 1, 2019. There was no significant impact on Milk's results of operations or financial condition upon adoption of the new standard.

We generate revenue from the sale of cosmetics to retailers, including off-price retailers, and DTC sales via our website. Our revenue contracts represent a single performance obligation to sell products to our customers. We recognize revenue at a point in time upon transfer of control, including passage of title to the customer and transfer of risk of loss related to the products, in an amount that reflects the consideration we expect to be entitled to.

For sales to retailers, transfer of control generally passes upon the pickup of goods by the retailer from our distribution center, unless we are responsible for shipping the goods, in which case transfer of control passes upon delivery to the retailer. For DTC sales, we charge credit cards in advance of shipment. Transfer of control passes upon delivery to the customer.

For sales to retailers, we collect cash generally in 15 to 45 days depending on the retailer. We have not to date experienced material issues with collectability. For DTC sales, we collect cash in advance of shipment. Sales taxes imposed on DTC sales are recorded as a sales tax liability on the balance sheet and do not impact net sales.

In measuring revenue and determining the consideration we are entitled to as part of a contract with a customer, we take into account the related elements of variable consideration. Such elements of variable consideration include product returns and sales incentives, such as volume rebates and discounts, markdowns, margin adjustments and early-payment discounts. For the sale of goods with a right of return, we only recognize revenue for the consideration we expect to be entitled to and record a sales return reserve based on prior history, known events, and projections on sales in the current period. We estimate sales incentives and other variable consideration using the most likely amount method and record a reserve when control of the related product is transferred to the customer. Under this method, certain forms of variable consideration are based on expected sell-through results, which requires subjective estimates. These estimates are supported by historical results as well as specific facts and circumstances related to the current period. A reserve for expected returns or sales incentives reduces accounts receivable on the balance sheet. The reserve is trued up for actual results on an ongoing basis.

Our contract assets consist of receivables. Our contractual liabilities consist of cash collections from our customers prior to the delivery of products purchased for DTC sales. These contractual liabilities have not been material to our financial statements.

#### Equity Based Compensation

The Milk Appreciation Rights Plan, the Milk Incentive Rights Plan, and the Milk Enterprise Management Incentive options for our employees and officers provide for granting of appreciation rights awards, incentive awards, and options at the discretion of the board of directors. Appreciation rights awards, incentive awards, and options have no voting rights. We measure all awards using fair values as determined by the Black-Scholes model.

Under the Milk Appreciation Rights Plan, the total number of units that may be awarded is 2,371,856 common units. Awards granted during 2021 and 2020 totaled 99,000 and 1,385,206 units, respectively. Award terms are 1 years. Awards granted in 2021 vest 25% on vesting commencement date and the remaining units vest in equal monthly installments over the following thirty-six months, contingent upon continued employment or service. Awards granted in 2020 vest in four equal 25% installments on the anniversary date of the vesting commencement date, contingent upon continued employment or service.

Under the Milk Enterprise Management Incentive, the total number of units that may be awarded is 161,607 common units. Awards granted during 2021 totaled 161,607 units. Award terms are 10 years. Awards granted in 2021 vest 25% on the first anniversary of the vesting commencement date and the remaining vest in equal monthly installments over the following three years, contingent upon continued employment or service.

The appreciation right and option awards granted to employees and non-employees were accounted for as equity-classified awards. The awards are issued as equity appreciation rights or options in accordance with the respective award letter and may be settled in cash or units at the sole option of the Company.

Our use of the Black-Scholes option-pricing model requires the input of highly subjective assumptions. If factors change and different assumptions are used, our stock-based compensation expense could be materially different in the future. Key assumptions and estimates associated with Black-Scholes inputs are as follows:

- Fair Value of Common Stock: As our common units are not publicly traded, the fair value was determined by our management, with input from valuation reports prepared by third-party valuation specialists. Stock-based compensation for financial reporting purposes is measured based on updated estimates of fair value when appropriate, such as when additional relevant information related to the estimate becomes available in a valuation report issued as of a subsequent date.
- Expected Dividend Yield: We have not historically declared or paid dividends and do not anticipate that distributions will be made in the near future. As a result, an expected dividend yield of zero percent was used.
- Expected Volatility: The volatility factor for our unit-based options was estimated using publicly available trading data, which was used to estimate our volatility, had we been public.
- Expected Term: Our expected term represents the period that the awards are expected to be outstanding and was determined as a function of contractual terms of the unit-based awards and vesting schedules. We use the simplified method of calculation for estimating expected term.
- *Risk-Free Interest Rate:* We base the risk-free interest rate used in the Black-Scholes model on implied yield currently available on U.S. Treasury zerocoupon issues with an equivalent remaining term.

# **Common Unit Valuations**

Given the absence of a public trading market for our common units, and in accordance with the AICPA Accounting and Valuation Guide, Valuation of Privately-Held Company Equity Securities Issued as Compensation, our board of directors exercised reasonable judgment and considered numerous and subjective factors to determine the best estimate of fair value of our common units, including:

- Independent third-party valuations of our common units;
- The prices at which we sold our common units to outside investors in arms-length transactions;
- Our results of operations, financial position, and capital resources;



- Industry outlook;
- The lack of marketability of our common units;
- The fact that the option grants involve illiquid securities in a private company;
- The likelihood of achieving a liquidity event, such as an initial public offering or a sale of our company, given prevailing market conditions;
- The history and nature of our business, industry trends, and competitive environment; and
- General economic outlook including economic growth, inflation and unemployment, interest rate environment, and global economic trends.

In valuing our common units, the fair value of our business, or enterprise value, was determined using the market approach. The market approach estimates value based on a comparison of the subject company to comparable public companies in a similar line of business, the subject company transaction method, the backsolve method, and secondary transactions of our equity interests. From the comparable companies method, a representative market value multiple is determined and then applied to the subject company's financial results to estimate the value of the subject company. From the subject company transaction method, in this particular instance, an estimate of our market value was determined based on an offer to purchase the company and the likelihood of said transaction being consummated. The Backsolve Method "backsolves" to a value of a company based on its shares sold in a recent, arm's length priced equity round of financing. The market approach also includes consideration of the transaction price of secondary sales of our equity interests by investors.

Application of these approaches involves the use of estimates, judgment, and assumptions that may be highly complex and subjective, such as those regarding our expected future revenue, expenses, and future cash flows, discount rates, market multiples, the selection of comparable companies and the probability of possible future events. Changes in any or all of these estimates and assumptions or the relationships between those assumptions impact our valuations as of each valuation date and may have a material impact on the valuation of our common units.

#### **Recently Adopted Accounting Pronouncements**

See Note 2 to our annual financial statements included elsewhere in this prospectus for more information regarding recently issued accounting pronouncements.

# Qualitative and Quantitative Disclosures about Market Risk

We have in the past and may in the future be exposed to certain market risks, including interest rate, foreign currency exchange and financial instrument risks, in the ordinary course of our business. Currently, these risks are not material to our financial condition or results of operations, but they may be in the future. In particular, upon the consummation of the Business Combination, we expect our exposure to foreign currency translation and transaction risk to increase. See the section of this filing entitled "Obagi's Management's Discussion and Analysis of Financial Condition and Results of Operations—Quantitative and Qualitative Disclosures About Market Risk."

# INFORMATION ABOUT OBAGI

Unless the context otherwise requires, all references in this section to "Obagi," "we," "us," "our" and the "company" refer to the business of Obagi, a wholly owned subsidiary of Holdco 2, and its subsidiaries.

#### **Obagi Purpose & Ambition**

Obagi exists to create the future of skincare so every face is cared for, everywhere. We offer transformative solutions at every stage of the skincare journey to help you greet the future with confidence.

Our ambition is to be the top dermo credentialed brand in the world, driving strong growth through channel and geographic diversification, and to continue to progress the industry that we pioneered with devices, new indications, and new product categories.

#### **Corporate Information**

Obagi launched in 1988 under the name Worldwide Product Distribution, Inc. and subsequently changed its name to Obagi Medical Products, Inc. in December 1997. In October 2007, the company completed an initial public offering of its common stock and was traded on Nasdaq under the trading symbol "OMPI." In April 2013, the company merged with and into Odysseus Acquisition Corp., with the company as the surviving corporation in the merger, becoming a wholly owned subsidiary of Bausch Health. In November 2017, Bausch Health sold substantially all of the assets of Obagi Medical Products, Inc. and its subsidiaries to Obagi Holdco, a wholly owned subsidiary of Obagi, and Obagi Cosmeceuticals, a wholly owned subsidiary of Obagi Holdco.

#### Overview

Obagi is a global skincare products company that is rooted in research and skin biology. We develop, market and sell innovative skin health products in more than 60 countries around the world. Every product we develop stems from a deep understanding of the skin and how healthy skin functions. We believe the result is an unmatched product portfolio designed to prevent or improve the most common, visible skin concerns such as fine lines and wrinkles, elasticity, photodamage, hyperpigmentation (spots or patches of skin that are darker than surrounding areas of skin), acne, oxidative stress, environmental damage and hydration.

Centered on our rich history in selling products to medical professionals who then dispense the products in-office directly to their patients, a distribution model referred to as the physician-dispensed channel, our portfolio today includes the following three distinct brands, with more than 200 cosmetic, OTC and prescription products and a device sold throughout the medical, spa and retail channels:

- Obagi Medical<sup>®</sup>—Products within our flagship brand are designed for professional recommendation in a clinical setting. This line of professional systems
  and products is targeted to consumers looking for the most advanced product formulations in a customized skincare regimen. None of our products,
  including our prescription products, have been approved by the FDA or other similar regulatory authorities.
- Obagi Clinical<sup>®</sup>—Developed to prevent and reduce the early signs of aging. We built this line for the 'skin-tellectual' consumer who knows high-quality ingredients and is increasingly focused on product efficacy and quality.
- Obagi Professional<sup>TM</sup>—A new, curated portfolio of products for use in spas, we designed this line for the aesthetician and the consumer who understands the connection between wellness and skin health.
- Skintrinsiq<sup>™</sup> device—Used in facial treatments offered by physicians' offices, spas and aestheticians.

In the U.S., we sell our Obagi Medical systems and products to dermatologists, plastic surgeons and other physicians who are focused on aesthetic and therapeutic skincare, including physicians on site at medical spas, through our direct sales force. The medical professionals we sell to then dispense our products inoffice directly to their patients. As of December 2021, we had over 6,000 active medical provider accounts, which we define as an account that has purchased our products in the last 12 months, and estimate that there are approximately 5,100 licensed physicians in total practicing under these active accounts. In addition to providing our physician practices and medical spas with products, we also offer turn-key practice building programs and patient events to help these physicians grow their practices, as well as in-office materials on our products for their patients. We sell our Obagi Clinical products through retail channels, the Obagi Professional line to aestheticians and spas, and the Skintrinsiq device through the physician-dispensed channel as well as to aestheticians and spas.



Internationally we sell our products through distribution partners across Latin America, Europe, the Middle East and Asia. We also seek to advance our development objectives through product and license agreements with third parties. These agreements may include patent and technology licenses, product licenses and new product collaboration agreements. We compete in the Japanese retail skin care markets through a strategic licensing agreement with a Japanese pharmaceutical manufacturer and distributor that sells a series of OTC and cosmetic products under the Obagi® brand name in the Japanese retail channels.

# The Skincare Market

According to the American Society of Plastic Surgeons, there were almost 15,600,000 cosmetic procedures performed in the U.S. in 2020, despite the fact many medical facilities and clinics were shut down or banned elective procedures for lengthy periods due to the COVID-19 pandemic. We believe this reflects a growing desire and acceptance among the population to seek assistance from physicians to improve their appearance, including the appearance of their skin. One key driver of this trend is the aging of the "baby boomer" segment of the U.S. population, as well as the "millennial" segment, whose oldest members are now nearing 40. As a result, the average age of the country's population has increased over the last decade. With the older population's strong desire to reduce the signs of premature aging, we expect the market opportunity for skincare products to continue to grow. In particular, women tend to demonstrate a higher motivation than men to improve their personal appearances. The U.S. Census Bureau estimated that the number of women between the ages of 35 and 69, the primary users of our products, grew 21.7% between 2000 and 2018. In addition, during the recent COVID-19 pandemic, as in person meetings shifted to video calls and virtual meetings, we believe adult consumers of all ages were progressively seeing themselves more on screen and began focusing more on their appearances. We believe that these trends will continue to drive an increased market demand for skincare products.

According to industry sources, in 2019, there were approximately 11,080 physicians practicing dermatology and 6,900 practicing plastic surgeons in the U.S. Based on physicians who have opened accounts with us, we believe multi-specialty physicians are also dedicating resources in their practices to skin care in response to the rapid increase in consumer demand for non-invasive skincare treatments. The physician-dispensed market experienced a compound annual growth rate of 8.7% over the five-year period from 2014-2019, according to industry sources.

Over the last ten years, consumers have become increasingly knowledgeable about skincare science, ingredients and formulations. According to industry sources, consumers are shifting desire for quality over price and looking for higher performance products. Retailers like Sephora, Ulta, and Target have been expanding brand assortments to capitalize on the fast-growing premium beauty skincare category. Specifically, they are trying to attract and maintain customers seeking more advanced products than offered by mass brands, but also looking for the purchasing convenience and accessibility of retail outlets.

In addition, sales of professional skincare products through spas have increased, generating \$492.1 million of sales in 2019, up 4.7% from \$470.0 million in 2018, according to industry sources.

Outside the U.S., the physician-dispensed skincare market varies by country due to cultural differences and regulatory requirements. Cultural desires for skin with lighter and more even pigmentation have created large and growing aesthetic skincare demands throughout Asia, particularly Japan, China, Korea and India. European and certain South American countries such as Brazil also present large skincare markets due to the complementary growth in cosmetic procedures and willingness on the part of their consumers to spend discretionary income on aesthetic enhancements. Industry sources estimate that in 2021 the global market for beauty and personal care was approximately \$530 billion, with skincare representing approximately \$155 billion. The physician-dispensed skincare market percentage growth was approximately 2.5 times the percentage growth of the premium skincare market from 2018-2020. The premium skincare market, defined as buyers who prefer luxury brands, accounted for \$63 billion of the total global skincare market, with approximately 47% of premium skincare buyers, versus approximately 20% of non-premium buyers, using 8-14 skincare products weekly. The global market for skincare is estimated to reach approximately \$204 billion by 2025, with premium skincare expected to grow at a compound annual growth rate of approximately 11% from 2021 through 2025.

Our comprehensive portfolio of products is designed to meet the needs of users no matter what their skin tone or where they are in their skincare journey.

# **Obagi** Medical

Our flagship brand, launched in 1988, is among the most respected and most recognized brands in the professional skincare category. Obagi achieved the highest overall scores from U.S. providers in the 2020 Kline Perception and Satisfaction Survey, receiving the highest performance ratings on most attributes among large brands including marketing, product portfolio and innovation, and value added services.<sup>1</sup> We believe the strength of Obagi Medical's reputation lies in the exacting standards and formulas we have developed to support our products including more than 30 studies across thousands of subjects and all six skin types on the Fitzpatrick scale, which classifies skin type according to the amount of pigment a person's skin has and the skin's reaction to sun exposure. None of these studies have been used to support an application for marketing approval with the FDA or other similar regulatory authority. Consequently, they were not designed to fulfil the specific requirements of such regulatory application process and should not be viewed as a substitute for clinical trials that would be conducted in connection with the application to the FDA or similar regulatory authority. Products within the Obagi Medical portfolio are developed using formulations developed specifically for the physician-dispensed market and stringent ingredient standards. Furthermore, Obagi conducts extensive testing to evaluate the performance of all products in the Obagi Medical portfolio, including the portfolio's cosmetic, OTC drug and prescription-strength drug product.

Obagi Medical is anchored by the Obagi Nu-Derm® System, which we believe is the leading prescription-based topical skin health system on the market. The Obagi Nu-Derm System and related products accounted for 24.5% and 32.6% of our net revenue in the years ended December 31, 2021 and 2020, respectively, and 31.9% and 27.1% of our net revenue for the six months ended June 30, 2022 and 2021, respectively. While we have earned a strong reputation for offering premier hyperpigmentation solutions, our portfolio has expanded over time to include a line of Vitamin C powered antioxidant products, our Professional-C® line, which accounted for 18.0% and 15.7% of our net revenue for the years ended December 31, 2021 and 2020, respectively, and 18.1% and 23.7% of our net revenue for the six months ended June 30, 2022 and 8.0% of our net revenue for the years ended December 31, 2021 and 2020, respectively, and 18.1% and 23.7% of our net revenue for the six months ended June 30, 2022 and 2021, respectively, and 18.1% and 23.7% of our net revenue for the six months ended June 30, 2022 and 8.0% of our net revenue for the years ended December 31, 2021 and 2020, respectively, and 6.7% and 5.7% of our net revenue for 5.0% and 8.0% of our net revenue for the years ended December 31, 2021 and 2020, respectively, and 6.7% and 5.7% of our net revenue for the six months ended June 30, 2022 and 2021, respectively. Other products within the comprehensive Obagi Medical franchise include products to address hydration, sun protection and acne. These solutions incorporate a range of individual prescription and non-prescription therapeutic agents, as well as cosmetic ingredients to address the needs of consumers who seek advanced skincare in a customized skincare regimen designed by a professional.

(1) 2020 Physician Dispensed Skincare US Perception & Satisfaction Survey, Kline & Company.

# OBAGI<sup>®</sup> MEDICAL

#### Comprehensive Portfolio to support needs of the aesthetic patier

## Obagi Nu-Derm® Systems

# Comprehensive Skineare Offering

- Broad and Diversified Portfolio of Skincare Collections to Address a Range of Skin Concerns
- Roughly 25% of the Company's annual revenue is generated from prescription solutions sold in a physician practice.

#### Professional-C<sup>®</sup> Collection



The Professional-C partfolio serves as your second line of defense from environmental assailants that sunscreens often miss. Daily use helps to fortify skin and safeguard a more youthful looking appearance. Formulated with L-Accorbic Acid, the most powerful form of Vitamin C to optimize efficacy and permeability.

# Obagi360® System



The Obagi360 System is a complete approach to help defend and preserve youthful-looking skin. Uniquely formulated to address the facial skin care needs of people in their 20s and 30s, the Obagi360 System provides a foundation for a lifetime of radiant, healthy-looking skin.



Supports the appearance of fuller, denser, more voluminous lashes. Nu-Cil is designed to target the growth phase of the lash cycle to support overall lash improvement. Powered by NouriPlex<sup>3</sup> technology, a unique blend of 4 key ingredients nourish lashes for a more luscious, thicker, and defined appearance with results that continuously build day after day. ELASTIderm® Collection



ELASTIderm Facial Serum pairs perfectly with ELASTIderm eye products for targeted bounce-back power. Specifically formulated and ophthalmologist tested, ELASTIderm eye products are ideal for the delicate skin around the eyes.

# Obagi-C<sup>®</sup> Rx Systems



The Obogi-C Rx System includes Vitamin C and prescription-strength hydroquinone to correct hyperpigmentation such as dark spots. It also contains other key ingredients that help address the signs of skin aging to maintain younger-looking skin. Prescription required.

# Daily Hydro-Drops® Serum



Daily Hydro-Drops facial serum, an innovative hydrator that provides instant results for a "pick-me-up" from a dull, lackluster complexion. Revolutionary Isoplentix<sup>th</sup> technology harnesses the purest forms of Vlatum B3, Abyssinian Oil and Hibiscus Oil.



Obagi's premier product line – The Obagi Nu-Derm System helps to transform skin by addressing hyperpigmentation and improving visible signs of skin aging. Prescription required.





Obagi Tretinoin is a potent type of Vitamin A that works deep within the skin to help address and prevent acne. Available in multiple strengths to meet different needs, this powerful acne treatment has been clinically proven to improve breakout symptoms and prevent the development of acne. Prescription required.





The combination of clinically proven ingredients and antioxidants reveals healthier leaking, more radiant skin. Every product is hypoallergenic and made without parabens, synthetic fregrances, or dyes. Formulated for all skin types skin.



Other high growth collections including CLENZIderm M.D. $^{(0)}$ , Obagi Hydrate  $^{(0)}$  Facial Molsturizer, Sun Shield $^{(n)}$ .



Certain of our products listed above, including Nu-Derm Clear, Blender® and Sunfader, as well as Obagi-C Rx C-Clarifying Serum and Obagi-C Rx C-Night Therapy Cream, which are part of the Obagi-C Rx Systems, contain 4% HQ. These products are marketed as prescription-only drugs, however, we have not sought nor obtained the required premarket approval from the FDA to market these products in the U.S. The FDA has historically utilized a risk-based enforcement approach with respect to drugs marketed without approval in accordance with its active CPG, issued in 2006 and subsequently amended in 2011, in which the FDA announced a drug safety initiative to remove unapproved drugs from the market and established enforcement priorities and a policy of enforcement discretion with respect to marketed unapproved products. While the FDA has expressed its view that all prescription HQ products should be reviewed and approved by the FDA, we believe our prescription-only HQ products do not fall within the previously established categories of unapproved drugs for which the FDA has indicated it prioritizes enforcement. We have not received any communications from the FDA or any similar regulatory authorities regarding our Nu-Derm HO or any other products. However, whether due to safety concerns or otherwise, in the future the FDA may choose to pursue an enforcement action against us and determine that our HQ products should be removed from the market until we obtain approval of an NDA. For example, although our prescription-only HQ products are made with 4% HQ, the FDA has historically expressed concerns regarding the safety of 2% HQ products, sold on an OTC basis. In particular, in August 2006, the FDA issued a proposed rule that cited certain preclinical evidence suggesting that HQ may be carcinogenic, if orally administered, and may be related to a skin condition called ochronosis, which results in the darkening and thickening of the skin, and the appearance of small bumps and grayish-brown spots, after use of concentrations as low as 1 to 2 percent. The FDA also concluded that it could not rule out the potential carcinogenic risk from topically applied HQ, and classified OTC skin-bleaching drug products, including HQ, as not GRASE, as misbranded, and as new drugs within the meaning of the FDCA, meaning that such products would need to be approved through the NDA process in order to be legally marketed in the U.S. Although this proposed rule was never finalized, in March 2020 the CARES Act was enacted, which among other things deemed any OTC drugs that were identified as not GRASE in the FDA's most recent proposed rulemaking for such OTC drugs to be "new drugs" and misbranded within the meaning of the FDCA, meaning that such drugs could not be marketed without an approved drug application as of September 23, 2020. As a result, products containing HQ are prohibited from being marketed in the U.S. as OTC drug products without an approved NDA. Subsequently, on April 19, 2022, the FDA announced that it had issued warning letters to 12 companies for continuing to sell 2% HQ products on an OTC basis, citing violations of the applicable CARES Act provisions.

The FDA's announcement also cited reports describing serious side effects associated with the use of skin lightening products containing HQ, including reports of skin rashes, facial swelling, and skin discoloration. The FDA's safety concerns regarding these lower-concentration OTC HO products could prompt the FDA to assert that our higher-concentration, prescription-only HQ products represent a higher priority for enforcement pursuant to the active CPG. In many countries, including the E.U, Canada, Australia and Japan, HQ is regulated as a drug and requires a prescription. We have not sought nor obtained regulatory approval to distribute our HQ products in these countries, and instead offer our Nu-Derm Fx and Obagi-C Fx solutions, which contain the skin brightening agent arbutin, for these markets. In the E.U., the European Commission has expressed concerns on the potential use of (alpha and beta) arbutin in cosmetic products this has led to additional consultation with the SCCS (Scientific Committee on Consumer Safety), further to which call for data was launched which ended in April 2021. In the preliminary opinion of the SCCS on the safety of alpha-arbutin and beta-arbutin in cosmetic products dated March 15-16, 2022, which is open for comments until May 27, 2022, the SCCS considered that it cannot conclude on the safety of alpha-arbutin (when used in face creams up to a maximum concentration of 2% and in body lotions up to a maximum concentration of 0.5%) or beta-arbutin (when used in face cream up to a maximum concentration of 7%) because not all relevant scientific data are available. Depending on the outcome of the SCCS's safety assessment, it cannot be excluded that the use of alpha and/or beta-arbutin in certain cosmetic products will be banned or restricted in the E.U. per future E.U. legislation. Usually in cases were cosmetics products that are already on the market, suddenly become non-compliant due to a legislative modification, a transition regime will be imposed, allowing manufacturers a certain amount of time to comply with the rules. See the sections "Government Regulation-U.S. Regulation of Drug Products," "Risk Factors-Risks Related to Obagi-Risks Related to Legal and Regulatory Matters—Laws, regulations, enforcement trends or changes in existing regulations governing the introduction, marketing and sale of our OTC drug, device and cosmetic products to consumers could harm our business," "Risk Factors-Risks Related to Obagi-Risks Related to Legal and Regulatory Matters-Our products containing the active ingredient, hydroquinone, are marketed as prescription-use only drugs but have not received required pre-market authorization from the FDA or other regulatory authorities, and the FDA could require us to remove these products from the market until we obtain approval of the required NDA, which would require a significant investment of time and money, and we could be found to be marketing and selling these products in violation of the law" and "Risk Factors—Risks Related to Obagi —Risks Related to Legal and Regulatory Matters—Failure to obtain regulatory approvals or to comply with regulations in foreign jurisdictions would prevent us from marketing our products internationally." In addition, Obagi's arbutin products are permitted to be sold in the Asia-Pacific region countries in which Obagi distributes such products.

#### Obagi Clinical

Our Obagi Clinical line, launched in December 2018, is designed to meet the needs of "skin-tellectual" consumers who may not yet regularly visit a dermatologist or skincare professional. This retail skincare brand leverages the 33-year legacy of Obagi Medical to incorporate clinically proven ingredients in cosmetic and OTC solutions that maintain healthy, more youthful-looking skin, mitigate environmental damage and address the emerging signs of skin aging. This line includes the following:



Obagi Clinical products accounted for 3.0%, 2.1%, 1.9%, 19.2% and 2.5% of our net revenue for the years ended December 31, 2021, 2020, 2019, and for the six months ended June 30, 2022 and 2021, respectively.

#### **Skintrinsiq Device**

In 2021, facial services saw the greatest increase in demand among minimally invasive procedures. Capitalizing on this trend, Obagi, in collaboration with Theravent, Inc., was the first professional skincare company to market a professional-use facial device offering consumers an advanced delivery system for Obagi's transformational products.

Leveraging our expansive knowledge as a leader in the skincare market, we began distributing the Skintrinsiq device powered by Obagi InfuseIQ<sup>TM</sup> technology to physician's offices and medical spas in July 2021. The device features a small footprint and easy-to-use interface designed to minimize training time and maximize time for skin care. Additionally, the Skintrinsiq device offers physicians another opportunity to consult with consumers about their at-home skincare regimens and creates a mechanism for patient retention. We believe the Skintrinsiq pricing allows physicians to quickly recoup their initial expense while offering the facial treatments to patients at a reasonable price. Based on the intended use of the product, we do not believe that the Skintrinsiq device meets the FDA's definition of a medical device, and therefore we believe this product is exempt from FDA premarket review requirements. However, the FDA may disagree with our determination and require us to cease marketing the Skintrinsiq device unless and until we obtain marketing authorization from the FDA. We are aware that manufacturers of light emitting products that make express acne treatment claims have sought clearance through the 510(k) pathway and that the FDA has taken action against manufacturers of some light-emitting products used to alter or improve appearance on the grounds that those products are unapproved medical devices.

The Skintrinsiq device uses innovative technology to extract debris and impurities from the skin, infuse Obagi skincare products exactly where they are needed most and then lock them in so they can continue working even after the treatment ends. We have also incorporated an optional simultaneous LED light to provide red and/or blue light to help meet a wide variety of skin health goals. Customized Skintrinsiq protocols can accelerate patients' transformations and take Obagi® skincare results to the next level. By improving results, we believe the Skintrinsiq device will help attract new consumers to physician practices and medical spas.

# **Obagi** Professional

Launching in early 2022, the Obagi Professional line was built for the wellness-conscious consumer who understands the overlap between overall health and skin health. Designed with insights from partnering with more than 1,300 spas across the U.S., this brand franchise contains a curated line of technologically advanced products suited for use by professional aestheticians within the spa market. The 16 products offered under the Obagi Professional line can be used in facial treatments and purchased for take home use.



# **Obagi Science**

# Innovative Research & Development

Over the course of our 33-year legacy, Obagi has amassed more than 80 global patents on product and technology innovations, which we believe sets us apart from our competitors. As of June 30, 2022, half of Obagi's products by net revenue are protected by our patents. The table below sets forth a description of the material patents owned by Obagi Cosmeceuticals and/or Obagi Holdings Company Limited and the jurisdictions in which they are valid:

Name of Patent	Jurisdictions	Expiration Date
Anti-Aging Treatment Using Copper and Zinc	Australia, Canada, Czech Republic, France,	June 2026
Compositions	Germany, Great Britain Hungary, Italy, Japan,	
	Mexico, Poland, South Korea, Spain, Turkey, U,S.	
Chemical Compositions and Methods of Making	France, Germany, Great Britain, Italy, Japan,	Jan.2026-Feb. 2027
Them	Mexico, Poland, South Korea, Spain, U.S.	
Methods for Lightening Skin Using Arbutin	U.S.	Nov. 2028
Compositions		
Skin Lightening Compositions Comprising Arbutin	Canada	Nov. 2028
Skin Treatment Compositions	France, Germany, Great Britain, Japan, Mexico,	Nov. 2028-Aug. 2030
	Netherlands, Norway, Poland, South Korea, Spain,	
	Sweden	
Stable Organic Peroxide Compositions	Belgium, Canada, Czech Republic, Estonia, France,	MarJune 2026
	Germany Great Britain, Hungary, Ireland, Italy,	
	Japan, Liechtenstein, Luxembourg, Mexico,	
	Monaco, Netherlands, Romania, South Korea,	
	Slovak Republic, Slovenia, Switzerland, U.S.	

Although a number of these patents will expire over the next five years, we do not believe the expiration of such patents will have a material effect on our business or results of operations because the formulations for the products covered by such patents are still treated as trade secrets, which are known only by a limited number of need-to-know employees, manufacturers of the products who are bound by strict confidentiality provisions, and regulatory authorities as required. In addition, we are aware that other solubilized versions of benzoyl peroxide are already currently available on the market using different technologies than ours and, as a result, the expiration of the related patents will likely not have an impact on the availability of competitor products.

# World Class Research and Development (R&D) Program

Our R&D program aims to design products and execute studies that demonstrate the high-quality design of our formulas and powerful performance of our products. We apply a scientific approach to all of our products, from inception to development and testing.

After formulation, all of our products are tested for integrity, safety and performance. Bausch Health, the manufacturer of our tretinoin products, holds an ANDA for such products, meaning the FDA has found such products to be bioequivalent to other tretinoin products approved through the NDA process. To approve an NDA for a product, the FDA generally requires applicants to demonstrate the safety and efficacy of the product through successful completion of well-controlled clinical trials usually employing several hundred to a few thousand subjects. None of our other products are distributed under an NDA or ANDA approved by the FDA. However, the FDA may require us to conduct well-controlled clinical trials to establish the safety and efficacy of our prescription strength HQ products and to obtain an NDA to continue marketing our HQ products. See "*Government Regulation- U.S. Regulation of Drug Products*" below. Nonetheless, we do conduct thorough testing of all of products, whether they are cosmetics, OTC drugs or prescription-strength products, to evaluate their safety and performance. Prior to launch, our products undergo several safety tests, including, but not limited to, human repeat insult patch tests, used to help predict the likelihood for induced allergic contact dermatitis, comedogenicity tests, to ensure the product does not clog pores, and cumulative irritation tests. In addition to these safety and tolerability studies, we have conducted more than 30 studies with the leading academic institutions and key independent experts in dermatology and aesthetic medicine for our products, including, but not limited to, the following:

Product	Study	Principal Investigator
Obagi Nu-Derm System	We have conducted 10 studies on our Nu-Derm	James H. Herndon, Jr., MD
(hydroquinone)	System that included a total of over 500 patients	M.L. Sigler, PhD
	with Fitzpatrick skin types I-IV to assess (a) how	Marta I. Rendon, MD FAAD
	well the system addresses hyperpigmentation and	Michael Gold, MD
	photodamage; (b) how well the system works as	Suzanne Bruce, MD
	compared to other skincare regimens; and (c) how	David Pariser, MD
	well the system works when used in conjunction	Pearl Grimes, MD
	with other skincare solutions.	Joel Schelssinger, MD
		Mitchel P Goldman, MD
		Suzanne Bruce, MD
Obagi-C Rx System	We have conducted two studies on the Obagi-C Rx	Suzanne Bruce, MD
(hydroquinone)	System, including (a) one that involved 30 patients to assess how well the system addresses photodamage and fine lines and wrinkles and (b) an in vitro study that evaluated how well the L-ascorbic acid in the system absorbs into and remains in the skin.	Paul A. Lehman, MSc
CLENZIderm System	We have conducted 3 studies on our CLENZIderm	Leonard Swinyer, MD
(OTC monograph for topical acne products)	System that included a total of 90 patients to assess (a) how well the system addresses acne, (b) how well the solubilized BPO in the system enters skin follicles and (c) how well the system works as compared to other acne regimens.	Suzzanne Bruce, MD Mary C. Spellman

None of our HQ studies have reported serious adverse events ("SAEs"). A number of participants in the Obagi Nu-Derm System studies reported adverse events ("AEs"), which included dry skin, erythema (superficial reddening of the skin), pruritus (itchy skin) and skin exfoliation. No participants that received Obagi Nu-Derm discontinued any of the studies due to the occurrence of an AE. Specifically:

• In the Herdon Study, in which 71 participants of a total of 301 received Obagi Nu-Derm, there were no severe side effects, SAEs or AEs reported in the Obagi Nu-Derm arm of the study, however some participants experienced mild erythema, scaling, burning and itching.

- In the Rendon study, 21 of the 38 participants that received Obagi Nu-Derm reported AEs that were related to the trial material, with such AEs including
  moderate dry skin, redness, itching and peeling and one reported case of severe dryness and peeling. No SAEs were reported in this study.
- In the Grimes study, 3 of the 20 participants that received Obagi Nu-Derm reported AEs that were related to the trial material, with such AEs including 2 participants that experienced mild dry skin, redness, itching and peeling, and 1 participant that experienced moderate redness. No severe side effects or SAEs were reported in this study.
- In the Nu-Derm Botox study and Nu-Derm IPL study, some participants experienced transient dryness, redness and irritation, but by the end of the studies those levels had returned to baseline. No participants in these studies reported severe side effects and no SAEs were reported.

In the study assessing how the Obagi-C Rx System, our other HQ product, addressed photodamage, of the 30 participants, 16 reported in the first week AEs that were at least probably related to the trial material, including 5 reported cases of dryness, 2 redness, 2 peeling, 2 milia (tiny white bumps on the skin), 1 rash, 1 pruritus, 1 contact dermatitis and 1 burning session and 5 reported cases in the second week of dryness and peeling. No SAEs were reported in this study.

In the CLENZIderm studies, of the 55 participants in these studies, only one participant reported AEs of dryness and peeling. No SAEs were reported in these studies and no participants that received the CLENZIderm System discontinued any of the studies due to the occurrence of an AE.

We also help to demonstrate the craftsmanship of our formulas through stability tests, penetration studies, head-to-head comparative studies and consumer perception studies. We constantly seek new protocols and testing methods that analyze and demonstrate the power of our products. For example, Obagi-commissioned head-to-head studies have indicated the Obagi Nu-Derm System, Obagi Nu-Cil<sup>TM</sup> and Hydrate Luxe® products outperform competitors across certain key attributes and a consumer preference survey commissioned by Obagi in 2019 highlighted consumer preference for Obagi's Professional-C Serum 20% over a leading competitor's product. We continue to expand our collaborations with leading dermatologists and institutions to coordinate additional studies for new product uses and formulations. In alignment with our value of promoting and representing diversity and inclusion in skincare, Obagi was the first physician-dispensed skincare brand to design clinical research protocols to cover all six skin types across the Fitzpatrick scale. Today, we remain focused on that commitment to ensure we deliver on our promise of providing high-quality products for every stage of the skincare journey, no matter your age or skin tone.

As discussed above, products that are regulated solely as cosmetic products are not intended to have a pharmacological effect on the body, and our studies are not intended to suggest or establish such an effect for such products. Further, our studies are substantially smaller in scale (generally using over 30 but under 200 subjects) and rigor than FDA required studies, including only one phase of testing rather than the three phases typically required by the FDA. None of these studies have been used to support an application for marketing approval with the FDA or other similar regulatory authority. Consequently, they were not designed to fulfil the specific requirements of such regulatory application process and should not be viewed as a substitute for clinical trials that would be conducted in connection with the application to the FDA or similar regulatory authority.

# SKINCLUSION

In May 2019, we launched our SKINCLUSION® initiative, designed to elevate the global dialogue about diversity and how we can all make conscious choices to see the beauty in all our differences. Born from the insight that more than 70% of consumers do not see themselves represented in beauty marketing and advertising, we aimed to change the narrative. Leading with our conviction to provide transformative skincare for every face, everywhere, we built a communication platform to discuss why representation matters, show how lack of inclusivity stems from unconscious bias, and inspire other industry leaders to follow suit. Over the last two years, we have continued to progress this initiative by incorporating more diversity in our model photography, our social media content, and our brand ambassadors. We champion new areas to represent diversity such as partnering with a woman who became the first model with Down syndrome to represent a skincare brand.

The campaign mirrors Obagi's commitment to diversity and inclusion in all aspects of its business – from corporate culture to product development. With ambassadors ranging from celebrities and renowned dermatologists to a Down Syndrome advocate, role model and model, the global awareness initiative also includes donations in excess of \$0.2 million to support organizations like the International Cultural Diversity Organization and Project Implicit.

# Sales & Marketing

#### Domestic

In the U.S., we sell our Obagi Medical systems and related products to physicians, including physicians on site at medical spas, through our direct sales force. The medical professionals we sell to then dispense our products in-office, directly to their patients, a distribution method commonly referred to as the "physiciandispensed" channel. We also sell the Skintrinsiq device through the physician-dispensed channel as well as to licensed aestheticians. We believe that the physiciandispensed distribution model ultimately results in higher patient satisfaction because it is better suited to the provision of system-based skin care than traditional distribution channels. Our physician customer base consists primarily of plastic surgeons and dermatologists, but also includes physicians from other practice areas, such as general practice, family practice, internal medicine, dental and OBGYNs who are adding skin care to their practices.

As of June 30, 2022, we had a large healthcare professional account base consisting of more than 6,000 active medical provider accounts, including approximately 5,100 licensed physicians, resulting in broad distribution of Obagi products in the majority of dispensing aesthetic clinics. Our sales and marketing team consisted of 126 sales, marketing and education specialists, including 94 dedicated sales representatives and managers, as of June 30, 2022. In addition to providing our accounts with products, we also offer turn-key practice building programs and patient events to help these physicians grow their practices, as well as in-office materials on our products for their patients.

We sell our products to healthcare professionals in the U.S. through an authorized wholesale distributor, Boxout Health. Under this model, we sell the products to Boxout Health, which then sells the products through to our physician customers when they order them. As a result, Boxout Health accounted for approximately 34.8% and 54.1% of net revenue in the years ended December 31, 2021 and 2020, respectively, and for approximately 32.7% and 41.0% of our net revenue for the six months ended June 30, 2022 and 2021, respectively. Under our agreement with Boxout Health, Boxout Health has been appointed as the exclusive authorized distributor of our products in the physician-dispensed market in the U.S. Our agreement with Boxout Health does not contain any minimum purchase requirements for Boxout Health. Accordingly, we do not have any guarantees regarding the quantity of each of our products that Boxout Health will order each quarter. The agreement has an initial term through October 2023 and will automatically renew for additional one-year terms unless we and Boxout Health mutually agree in writing not to renew it or unless one party gives the other party written notice of its intent not to renew the agreement at least 90 days before the end of the then current term. The agreement may also be terminated if one party materially breaches the agreement and fails to cure such breach within 30 days of receiving written notice by the non-breaching party or upon liquidation, dissolution or bankruptcy of one of the parties.

We sell our Obagi Clinical line of products through our online store at www.obagi.com as well as through Target's online store at www.target.com.

The U.S. market accounted for approximately 43.7% and 71.9% of our net revenue in the years ended December 31, 2021 and 2020, respectively, and for approximately 43.6% and 48.8% of our net revenue for the six months ended June 30, 2022 and 2021, respectively.

#### International

International markets accounted for approximately 56.3% and 35.0% of our net revenue in the years ended December 31, 2021 and 2020, respectively, and for approximately 56.4% and 51.2% of our net revenue for the six months ended June 30, 2022 and 2021, respectively. We address international markets through 37 international distribution partners that have sales and marketing activities in over 60 countries outside of the U.S., and a trademark and know-how license agreement and a license distribution agreement for the retail drug store channel in Japan. We target distribution partners who are capable and willing to mirror our sales and distribution model in the U.S. and who have an established business and reputation with physicians. The products that we sell internationally are generally the same formulations as those sold in the U.S.; however, in some instances, formulations have been modified to comply with the regulatory requirements of certain countries. These distributors use a model similar to our business model in the U.S., addressing their territories through direct sales representatives who sell to physicians, or through alternative distribution channels, depending on regulatory requirements and industry practices. Our distribution agreements typically grant distributors the right to distribute and sell our products to licensed medical professionals and skincare clinics within a specified territory, require them to purchase a specified minimum amount of our products each year and have a term of two to five years. We generally reserve the rights to distribute our products through other channels and e-commerce in such territories. Although we have a broad base of distributors, our SA Distributor accounted for approximately 28.0% and 8.1% of our net revenue in the years ended December 31, 2021 and 2020, respectively, and for approximately 38.4% and 23.9% of our net revenue for the six months ended June 30, 2022 and 2021, respectively. Our agreement with the SA Distributor grants the SA Distributor a non-exclusive right to distribute our products in Vietnam and South Korea, contains minimum purchase requirements and has a term that expires on December 31, 2026. In January 2022, we executed an amendment with the SA Distributor to expand the countries within Southeast Asia in which it may distribute our products. Accordingly, our sales to such distributor may comprise an even greater proportion of our net revenue in the future. Net revenue from sales in Europe and China, each of which are covered by a number of different distributors, accounted for 7.0% and 13.4% of our net revenue, respectively, in the year ended December 31, 2021. Net revenue from sales in Europe and China accounted for 5.6% and 6.4% of our net revenue, respectively, for the six months ended June 30, 2022 and approximately 7.5% and 10.5% of our net revenue, respectively, for the six months ended June 30, 2021. Southeast Asia and China are the only geographic regions that we expected to account for more than 10% of our net revenue for the year ended December 31, 2021. While we will continue to maintain our distributors in Southeast Asia, Obagi Hong Kong will assume responsibility for all distribution of our products in the China Region following the Closing Date.



We intend to continue expanding our international presence by entering into strategic relationships in key locations such as Asia, Europe and South America. We believe that there is potential for significant sales growth of our products in international markets, particularly in Europe and Brazil where industry sources estimated skincare markets represented approximately \$25 billion and \$3 billion in 2021, respectively, due to cultural emphasis on overall skin health and appearance, and the continued development and acceptance of surgical and non-surgical cosmetic procedures throughout many countries of the world.

# Licensing

In Japan, we built an alternative model to build a presence and brand awareness for our products. For example, in Japan we launched a formal long-term relationship by entering into a Trademark and Know-How License Agreement with Rohto to market and sell our Obagi-developed products in Japan. Rohto is a Japanese pharmaceutical manufacturer and distributor. Under our current agreement, Rohto is licensed to manufacture and sell a series of OTC and cosmetic products developed by it under the Obagi brand name in the Japanese drug store channel, for which it pays us a license fee. In 2008, we expanded that relationship to provide for collaboration on the development of new products and to pursue the higher end department store channel in Japan. Our strategic partner in Japan has engaged in aggressive direct-to-consumer advertising, which we believe has raised consumer demand in Japan, creating greater brand awareness in the physician channel to the benefit of our core prescription lines.

Concurrently with the Closing Date, we entered into the Intellectual Property License Agreement and Supply Agreement with Obagi Hong Kong for the sale of Obagi products throughout the China Region, including the People's Republic of China, Hong Kong, Macau and Taiwan. Under these agreements, we will supply, or cause to be supplied through certain CMOs, Obagi products to Obagi Hong Kong and its Affiliates, and Obagi Hong Kong will purchase such products, with the exclusive right to distribute and sell such products in the China Region. In return, Obagi Hong Kong will pay us a royalty of five and a half percent (5.5%) of gross sales of licensed products, subject to certain deductions.

We will continue to look for credible partners to address new geographies, and to evaluate alternative channel opportunities in Japan and other countries to drive brand awareness and accelerate overall market penetration.

#### Strategic Initiatives for Driving Growth

Our ambition is to be the top dermo credentialed brand in the world, driving strong growth through channel and geographic diversification. Obagi plans to focus on three key initiatives to achieve this goal:

Brand Expansion—We plan to continue building upon the highly respected reputation of the Obagi brand by expanding the brand franchises that leverage
our medical heritage. In December 2018 we introduced the Obagi Clinical brand to online consumers and plan to expand the retail channels where it is
available, thereby introducing more consumers to the Obagi brand. In addition, in July 2021 we launched the Skintrinsiq device and in the second quarter of
2022 we plan to launch our Obagi Professional brand in an effort to introduce even more consumers who may not yet be familiar with physician-dispensed
products to Obagi. We have also experienced positive sales increases following the endorsement of our products by celebrities and popular publications. In
particular, we recognize the opportunity to reach a younger consumer base that is increasingly interested in clinical skincare products. As these consumers
age and begin to seek higher performance skincare to address the progressive signs of skin aging, they can graduate to the Obagi Medical line.

- *Channel Expansion*—While we continue undertaking significant efforts to further our market penetration within the physician-dispensed channel, which we estimate is currently at about 40% in the U.S. market, we intend to also focus on continuing to implement our omni-channel strategy to expand our distribution beyond this market segment. In December 2020, in tandem with the redesign of our own website, we launched our first e-commerce store to enable us to sell our Obagi Medical OTC and cosmetic products directly to consumers. Our Obagi Clinical line allowed us to branch into retail channels for the first time, and we expect our Obagi Professional line to enable us to start our footprint within the spa and wellness channel. We have launched the Skintrinsiq device in 70 pilot clinics as of December 2021, with 73% of our aesthetic practice partners and 80% of initial consumers recommending the device treatments. We believe the Skintrinsiq device will also allow us to expand offerings within the spa and wellness channel and to aestheticians who are not affiliated with a physician's office.
- International Growth—Finally, we intend to continue expanding our international presence. As we continue to enhance our own U.S. online web store, we
  plan to build and execute a global e-commerce strategy that will enable us to reach consumers in several international markets, including some in which we
  may not have a distribution partner. At the same time, we will focus on growing our network of third-party distributors in key large international markets,
  such as Europe, Brazil, Southeast Asia and the Middle East. We also plan to drive distribution of our products through strategic relationships in other
  countries, including Japan and China.

#### **Competitive Strengths**

We believe we are well-positioned to achieve our strategic initiatives as a result of the following competitive strengths:

- Market leading brand—Obagi has been a leader in the physician-dispensed market from inception, being one of the first companies to offer skincare
  products in the market over 30 years ago. Obagi achieved the highest overall scores from U.S. providers in the 2020 Kline Perception and Satisfaction
  Survey, receiving the highest performance ratings on most attributes among large brands including marketing, product portfolio and innovation, and valueadded services.
- Robust portfolio of high-quality, innovative products—Our product portfolio currently consists of over 200 products. While some of the competitors in the
  skincare market also offer a broad spectrum of products, only one other competitor, ZO Skin Health, offers both prescription strength and non-prescription
  products. In addition, many competitors in our primary market, physician-dispensed, generally have more narrowly focused offerings, addressing only
  targeted skincare problems, while our portfolio addresses all of the most common visible skin disorders.
- Diversified, omni-channel market with global geographic coverage—We believe that our diversified, omni-channel strategy gives us a competitive
  advantage over many skincare companies that choose to focus only on the physician-dispensed market. By offering a skincare line developed specifically for
  physicians as well as curated separate product lines for the retail, spa and wellness channels, we believe we are able to expand our brand recognition and
  meet the consumer where they are in their skincare journeys, with the eventual goal of graduating these consumers to the Obagi Medical line. In addition,
  our global breadth into over 60 countries positions us well to achieve worldwide brand recognition. Our strategic relationship with Rohto and agreements
  with Obagi Hong Kong allow us to penetrate the markets in Japan and China, which represents a large growing market for skincare, and we intend to
  continue expanding our network of distributors and strategic partners.
- Specialized and efficient global sales force—Our domestic internal sales force of 95 professional representatives and education specialists allows us to develop close relationships with the physicians who dispense our products throughout the U.S. In addition, our global sales force consists of 27 international distributors who sell our products in over 60 countries throughout the world. We believe the breadth and experience of our internal and global sales network provide us with a competitive advantage.
- Demonstrated financial performance through disciplined execution—While growth initiatives such as the ones we have undertaken over the last few years require significant investments, we have been able to achieve our growth through disciplined execution. Our net revenue has increased from \$94.3 million for the year ended December 31, 2018 to net revenue of over \$206.0 million for the year ending December 31, 2021.

# Competition

The market for aesthetic and therapeutic skin health products is highly competitive and we expect the intensity of competition to increase in the future. We also expect to encounter increased competition as we enter new markets and/or distribution channels, attempt to penetrate existing markets with new products and expand into new distribution channels. Our principal competitors are large, well established companies in the fields of pharmaceuticals, cosmetics, medical devices and health care. Our largest direct competitors include SkinCeuticals, a division of L'Oréal S.A., SkinMedica, Inc., a division of Allergan, Inc., ZO Skin Health, PCA Skin and EltaMD, each a division of Colgate-Palmolive. Our indirect competitors for Obagi Medical® products and direct competitors for our Obagi Clinical® products sell skin care products directly to consumers, and generally consist of large well known cosmetic companies, including but not limited to, La Roche -Posay, Dermalogica, Murad and dermatologist backed brands, such as Dr. Dennis Gross. In the spa and wellness channel our main competitors will be Dermalogica, Murad and Eminence. We also face competition from medical device companies offering products to physicians, aestheticians and spa and wellness centers that are used in facial treatments.

Competitive factors in our market include:

- product efficacy, uniqueness, quality, reliability of performance and convenience of use;
- brand awareness and recognition;
- breadth of product offerings;
- sales and marketing capabilities and methods of distribution;
- resources devoted to product education and technical support;
- speed of introducing new competitive products and existing product upgrades; and
- cost-effectiveness.

We face and will continue to face intense competition. A number of our competitors have greater research and development and marketing capabilities, more diverse distribution channels and greater financial resources than we do. These competitors may have developed, or could in the future develop, new technologies that compete with our products or render our products obsolete. We are also likely to encounter increased competition as we enter new markets and as we attempt to further penetrate existing markets.

# Manufacturing

We currently outsource all our product manufacturing to third-party contract manufacturers. We have two or more qualified manufacturers for some of our key products, however, certain products, including some of our sun protection products, are currently supplied by a single source. The termination of our agreement with a single source supplier or any loss or disruption of services under such agreement could be difficult for us to replace upon the same favorable terms. The transfer of technology required to begin using a new manufacturer is also a lengthy process, which can take six to 18 months to achieve. We believe our manufacturing processes provide us with a competitive advantage, which we have developed through years of experience formulating skin care products. For all of our proprietary product concepts, we believe we own the related manufacturing processes, methods and formulations.

We use FDA-compliant manufacturers who specialize in the manufacture of prescription and OTC pharmaceutical and/or cosmetic products. These parties manufacture products pursuant to our specifications. All of these manufacturers are required by law and by our manufacturing standards to comply with current Good Manufacturing Practice. We pre-qualify and continually monitor our manufacturers for quality and compliance. We also require documentation of compliance and quality from those manufacturers for whom we act as representative in connection with the promotion and sale of their products.

Bausch Health, which formerly owned the business of Obagi, is our only supplier and manufacturer of tretinoin. We have a contract with Bausch Health that has an initial termination date in 2027. While there are several other manufacturers of generic tretinoin, the termination of this agreement or any loss of services under the agreement could be difficult for us to replace upon the same favorable terms.

In October 2020 we entered into development and production agreement with Theravant, Inc., under which Theravant has agreed to work collaboratively with us to develop and manufacture the Skintrinsiq device exclusively for Obagi. We serve as the exclusive distributor of the device under the agreement. The initial term of the agreement expires at the end of December 2023.

# **Intellectual Property**

The design of our systems and products is generally proprietary to us, and we hold over 80 provisional and issued patents worldwide for the composition of many of these products. Our success depends in part on our ability to obtain and maintain proprietary protection for our product candidates, technology and knowhow, to operate without infringing the proprietary rights of others and to prevent others from infringing our proprietary rights. Our policy is to seek to protect our proprietary position by, among other methods, filing U.S. and foreign patent applications related to our proprietary technology, inventions and improvements that are important to the development of our business when appropriate. We also rely on trade secrets, trade dress, know-how, continuing technological innovation and in-licensing opportunities to develop and maintain our proprietary position.

We have pursued an aggressive trademark registration policy aimed at achieving brand recognition and product differentiation in the market. We own over 1,000 U.S. and foreign trademark registrations and applications and common law marks.

We have also acquired rights to market, distribute, sell and, in some cases, make products pursuant to license agreements with other third parties that grant us the right to use the product formulas, trademarks and other trade secrets; these agreements do not include products that have underlying patents. For instance, in December 2016, Obagi entered into an exclusive license and distribution agreement with Nextcell Medical Company, under which we have the exclusive right to market, sell and distribute the SUZANOBAGIMD® line of products in the U.S. and all U.S. Territories. The initial term of the agreement expires in April 2023.

In September 2020, we entered into an exclusive license and distribution agreement with Osmotics Cosmeceuticals LLC, pursuant to which we have been granted the exclusive right to market, sell and distribute worldwide the Obagi Professional line of products, which does not include any products that have underlying patents. The initial term of the agreement expires in September 2023 and can be renewed by the other party for additional one-year terms upon 30 days' prior written notice to Obagi. In addition, in April 2021, Obagi entered into a master supply and distribution agreement with Maxey Cosmetics LLC ("Maxey"), under which it has been granted the right to market, sell and distribute Obagi Nu-Cil<sup>TM</sup> throughout the world, with such right being (i) exclusive in Asia and (ii) shared with Maxey through any of Maxey's current channels (except for certain specified major cosmetic retail outlets) in the U.S., Europe, Africa and the Middle East. The agreement has an initial term through April 2026.

#### Employees

At Obagi, we are committed to hiring and nurturing diverse talent and believe this is one of the keys to our current and future success. More than 52% of our employee base identifies as BIPOC. Additionally, our leadership team consists of a diverse group of professionals, 70% of whom are women, dedicated to promoting inclusivity. In 2019, our executive leadership team underwent Unconscious Bias training in partnership with Project Implicit and the Skinclusion initiative to ensure we proactively address subconscious biases.



The team has built a culture that combines a fast moving and outcome-oriented mindset with a tight knit sense of community, winning both a Top Workplaces USA Award and a Top Workplace Led by Women Award in 2021. Obagi is mindful of diversity during the recruiting and retaining process and believes that diversity is key to its culture and long-term success, with 72% of our employee base being women. As of June 30, 2022, we had 185 employees. Our employees include 129 in sales and marketing, 13 in research, development and quality control, 18 in operations and distribution and 25 in administrative functions. Our employees are all non-unionized, and we believe our relations with our employees are good.

#### Properties

Obagi's corporate headquarters are located in Long Beach, California, where it occupies facilities totaling approximately 28,300 rentable square feet under a lease that expires in June 2026. Obagi uses these facilities primarily for management, research and development, sales, marketing, operations, finance, legal, human resources and general administrative teams.

In November 2021 we entered into a lease for warehouse facilities located in Conroe, Texas that will expire in February 2031. The facilities include approximately 35,000 square feet of warehouse space and 4,200 square feet of office space. In March 2022, we entered into a lease for office space located in The Woodlands, Texas that will expire in July 2032. The facilities include approximately 16,460 square feet and we anticipate that we will relocate our corporate headquarters to such space in the third quarter of 2022.

We believe that our office and warehouse space is adequate for our current needs and should we need additional space, we believe we will be able to obtain additional space on commercially reasonable terms.

#### **Government Regulation**

Our products are subject to regulation by the FDA the FTC and comparable state, local and foreign regulatory authorities, and over time, the regulatory landscape for our products has become more complex with increasingly strict requirements. These laws and regulations govern, among other things, the research, development, testing, manufacture, quality control, approval, labeling, packaging, storage, disposal, record-keeping, promotion, advertising, distribution, marketing, export and import of drugs and cosmetic products.

# U.S. Regulation of Cosmetics Products

The majority of our products are cosmetics. The FDCA defines cosmetics as articles or components of articles intended for application to the human body to cleanse, beautify, promote attractiveness, or alter the appearance. The labeling of cosmetic products is subject to the requirements of the FDCA, the Fair Packaging and Labeling Act, and other laws and regulations. Cosmetics are not subject to pre-market approval by the FDA; however certain ingredients, such as color additives, must be pre-approved for the specific intended use in the product and are subject to certain restrictions on their use. The FDA may, by regulation, require warning statements on certain cosmetic products for specified hazards associated with such products. FDA regulations also prohibit or otherwise restrict the use of certain types of ingredients in cosmetic products.

In addition, the FDA requires that cosmetic labeling and claims be truthful and not misleading. Moreover, cosmetics may not be marketed or labeled for their use in treating, preventing, mitigating, or curing diseases or other conditions or in affecting the structure or function of the body, as such claims would render the product to be a drug and subject to regulation as a drug. The FDA evaluates the "intended use" of a product to determine whether it is a drug, cosmetic product, or both. The FDA may also consider labeling claims in determining the intended use of a product. If the FDA considers label claims for cosmetic products to be claims affecting the structure or function of the human body, or intended for a disease condition, then such products may be regulated as "new drugs" within the meaning of the FDCA, meaning that such products would generally require premarket review and approval by the FDA to be legally marketed in the U.S. In addition to FDA requirements, state consumer protection laws and regulations can subject a cosmetics company to a range of requirements and theories of liability, including similar standards regarding false and misleading product claims, under which state enforcement or class-action lawsuits may be brought.



We market certain products, such chemical peels, as cosmetics, with the stronger peels sold only to licensed healthcare providers for professional use only. However, FDA may disagree with our determination that these products do not require FDA premarket review and approval. Similar risks may apply in foreign jurisdictions. If any of our products we intend to sell as cosmetics were to be regulated as drugs, we might be required to conduct, among other things, clinical trials to demonstrate the safety and efficacy of these products and to apply for pre-market approval of such products from the FDA.

In the U.S., the FDA has not promulgated regulations establishing current Good Manufacturing Practices for cosmetics. However, we require all third-party manufacturers to represent and warrant to us that the products they produce for us are made in accordance with cGMPs, including documentation, recordkeeping, building and facility design, equipment maintenance and personnel requirements.

#### U.S. Regulation of Drug Products

In the U.S., the FDA regulates drugs under the FDCA and its implementing regulations. Our prescription-only products containing hydroquinone are regulated as drugs, however, to date, we have not sought or obtained required NDAs or other FDA approvals for these products. Based on the historical evolution of the legal and regulatory framework applicable to drugs in the U.S., the FDA acknowledges that there are some drugs on the market that lack required FDA approval for marketing. The FDA has historically utilized a risk-based enforcement approach with respect to drugs marketed without required approvals. In 2003, the FDA issued a Compliance Policy Guide, or CPG, which was finalized in 2006 and subsequently amended in 2011, in which the FDA announced a drug safety initiative to remove unapproved drugs from the market and established enforcement priorities and a policy of enforcement discretion with respect to marketed unapproved products. Under this policy, the FDA indicated that it intended to give higher priority to enforcement actions involving unapproved drug products in certain categories, including drugs with potential safety risks and ineffective dugs that could be used in lieu of effective treatments. Although this CPG was withdrawn and the drug safety initiative was terminated on the basis of a Federal Register notice in 2020, a subsequent Federal Register notice in May 2021 withdrew the prior notice terminating the program and the CPG, and the FDA has indicated that it plans to continue to prioritize enforcement based on its existing general approach, which involves risk-based prioritization in light of all the facts of a given circumstance. We believe our prescription-only HQ products do not fall within the previously established categories of unapproved drugs for which the FDA has indicated it prioritizes enforcement. To date, we have not received any communications from the FDA or any similar regulatory authorities regarding our Nu-Derm HQ or any other products and neither the FDA nor any other regul

The process of obtaining regulatory approvals and the subsequent compliance with appropriate federal, state, local and foreign statutes and regulations require the expenditure of substantial time and financial resources, and generally involves the following:

- completion of preclinical laboratory tests, animal studies and formulation studies in accordance with the FDA's Good Laboratory Practice requirements and other applicable regulations;
- submission to the FDA of an Investigational New Drug application requesting authorization from the FDA to administer an investigational biologic to
  humans which must become effective before human clinical trials may begin;
- approval by an independent Institutional Review Board or ethics committee at each clinical site before each trial may be initiated;
- performance of adequate and well-controlled human clinical trials in accordance with good clinical practices ("GCPs"), to establish the safety and efficacy of the proposed drug for its intended use. Clinical trials generally include the following:
  - Phase 1: The product is initially introduced into healthy human subjects or patients with the target disease or condition to test the safety, dosage tolerance, absorption, metabolism and distribution of the investigational product in humans, the side effects associated with increasing doses, and, if possible, to gain early evidence on effectiveness.

- Phase 2: The product is administered to a limited patient population with a specified disease or condition to evaluate the preliminary efficacy, optimal
  dosages and dosing schedule and to identify possible adverse side effects and safety risks. Multiple Phase 2 clinical trials may be conducted to obtain
  information prior to beginning larger and more expensive Phase 3 clinical trials.
- Phase 3: The product candidate is administered to an expanded patient population to further evaluate dosage, to provide statistically significant evidence of clinical efficacy and to further test for safety, generally at multiple geographically dispersed clinical trial sites. These clinical trials are intended to establish the overall risk/benefit ratio of the investigational product and to provide an adequate basis for product approval.
- In some cases, the FDA may require, or sponsors may voluntarily pursue, additional clinical trials after a product is approved to gain more information about the product. These so-called Phase 4 studies, may be conducted after initial marketing approval, and may be used to gain additional experience from the treatment of patients in the intended therapeutic indication. In certain instances, the FDA may mandate the performance of Phase 4 clinical trials as a condition of approval of an NDA
- preparation of and submission to the FDA of an NDA after completion of all pivotal trials;
- a determination by the FDA within 60 days of its receipt of an NDA to file the application for review
- satisfactory completion of an FDA advisory committee review, if applicable;
- satisfactory completion of an FDA inspection of the manufacturing facility or facilities at which the drug is produced to assess compliance with cGMP requirements to assure that the facilities, methods and controls are adequate to preserve the drug's identity, strength, quality and purity, and of selected clinical investigation sites to assess compliance with GCPs; and
- FDA review and approval of the NDA to permit commercial marketing of the product for particular indications for use in the U.S.

# Hatch-Waxman Act

Section 505(j) of the FDCA establishes an abbreviated approval process for a generic version of approved drug products through the submission of an ANDA. Certain of our products, including tretinoin product, are marketed pursuant to an ANDA held by Bausch Health. An ANDA provides for marketing of a generic drug product that has the same active ingredients, dosage form, strength, route of administration, labeling, performance characteristics and intended use, among other things, to a previously approved product.

#### Over-the-Counter Drug Products

We currently market certain non-prescription drug products, including certain products that are intended to treat acne or be used as sunscreens, which are regulated as OTC drug products by the FDA. Certain OTC drug products are subject to regulation pursuant to the FDA's "monographs," which provide rules applicable to each therapeutic category of non-prescription drug, and establishes conditions, such as active ingredients, uses (indications), doses, labeling, and testing procedures, under which an OTC drug within that particular category may be GRASE, and therefore can be marketed without obtaining pre-market approval of an NDA or ANDA. To be legally marketed, among other things, OTC drug products marketed under an OTC monograph must be manufactured in compliance with the FDA's cGMP requirements for drug products, and the failure to maintain compliance with these requirements could lead to FDA enforcement action. Moreover, a failure to comply with the OTC monograph requirements could lead the FDA to determine that the drug is not GRASE, and thus is a "new drug" requiring approval in accordance with the NDA process described above.



# U.S. Regulation of Medical Devices

Medical devices are subject to extensive and rigorous regulation by the FDA and by other federal, state and local authorities. The Federal Food, Drug, and Cosmetic Act and related regulations govern the conditions of safety, efficacy, clearance, approval, manufacturing, quality system requirements, labeling, packaging, distribution, storage, recordkeeping, reporting, marketing, advertising, and promotion of medical devices. Unless an exemption applies, each medical device commercially distributed in the U.S. requires either FDA clearance of a 510(k) premarket notification or approval of a premarket approval application (a "PMA"). Under the FDCA, medical devices are classified into one of three classes-Class I, Class II or Class III-depending on the degree of risk associated with each medical device and the extent of manufacturer and regulatory control needed to ensure its safety and effectiveness. Class I includes devices with the lowest risk to the patient and are those for which safety and effectiveness can be assured by adherence to the FDA's General Controls for medical devices, which include compliance with the applicable portions of the Quality System Regulation ("QSR"), facility registration and product listing, reporting of adverse medical events, and truthful and non-misleading labeling, advertising and promotional materials. Class II devices are subject to the FDA's General Controls, and special controls as deemed necessary by the FDA to ensure the safety and effectiveness of the device. These special controls can include performance standards, post-market surveillance, patient registries and FDA guidance documents. While most Class I devices are exempt from the 510(k) premarket notification requirement, manufacturers of most Class II devices are required to submit to the FDA a premarket notification under Section 510(k) of the FDCA requesting permission to commercially distribute the device. The FDA's permission to commercially distribute a device subject to a 510(k) premarket notification is generally known as 510(k) clearance. Devices deemed by the FDA to pose the greatest risks, such as life-sustaining, life-supporting or some implantable devices, or devices that have a new intended use, or use advanced technology that is not substantially equivalent to that of a legally marketed device, are placed in Class III, requiring approval of a PMA. Some pre-amendment devices are unclassified, but are subject to the FDA's premarket notification and clearance process in order to be commercially distributed.

After a device is cleared or approved for marketing, numerous and pervasive regulatory requirements continue to apply. These include:

- establishment registration and device listing with the FDA;
- QSR requirements, which require manufacturers, including third-party manufacturers, to follow stringent design, testing, control, documentation and other quality assurance procedures during all aspects of the design and manufacturing process;
- labeling and marketing regulations, which require that promotion is truthful, not misleading, fairly balanced and provide adequate directions for use and that
  all claims are substantiated, and also prohibit the promotion of products for unapproved or "off-label" uses and impose other restrictions on labeling; FDA
  guidance on off-label dissemination of information and responding to unsolicited requests for information;
- clearance or approval of product modifications to 510(k)-cleared devices that could significantly affect safety or effectiveness or that would constitute a
  major change in intended use of one of our cleared devices;
- medical device reporting regulations, which require that a manufacturer report to the FDA if a device it markets may have caused or contributed to a death
  or serious injury, or has malfunctioned and the device or a similar device that it markets would be likely to cause or contribute to a death or serious injury, if
  the malfunction were to recur;
- correction, removal and recall reporting regulations, which require that manufacturers report to the FDA field corrections and product recalls or removals if undertaken to reduce a risk to health posed by the device or to remedy a violation of the FDCA that may present a risk to health;
- complying with requirements governing Unique Device Identifiers on devices and also requiring the submission of certain information about each device to the FDA's Global Unique Device Identification Database;



- the FDA's recall authority, whereby the agency can order device manufacturers to recall from the market a product that is in violation of governing laws and regulations; and
- post-market surveillance activities and regulations, which apply when deemed by the FDA to be necessary to protect the public health or to provide
  additional safety and effectiveness data for the device.

Manufacturers of medical device products marketed in the U.S. are required to comply with the applicable portions of the QSR, which cover the methods and the facilities and controls for the design, manufacture, testing, production, processes, controls, quality assurance, labeling, packaging, distribution, installation and servicing of finished devices intended for human use. Device manufacturers are also subject to periodic scheduled or unscheduled inspections by the FDA. The FDA has broad regulatory compliance and enforcement powers. If the FDA determines that a manufacturer has failed to comply with applicable regulatory requirements, it can take a variety of compliance or enforcement actions, which may result in any of the following sanctions: warning letters, untitled letters, fines, injunctions, consent decrees and civil penalties; recalls, withdrawals, or administrative detention or seizure of our products; operating restrictions or partial suspension or total shutdown of productior; refusing or delaying requests for 510(k) marketing clearance or PMA approvals of new products or modified products; withdrawing 510(k) clearances or PMA approvals for our products; or criminal prosecution.

# Foreign Government Regulation

To market our products in many non-U.S. jurisdictions we must obtain separate regulatory approvals and comply with numerous and varying regulatory requirements. In some countries we do not have to obtain prior regulatory approval but do have to comply with other regulatory restrictions on the manufacture, importation, distribution, marketing and sale of our products. We may be unable to file for regulatory approvals and may not receive necessary approvals to commercialize our products in any market. The approval procedure varies among countries and can involve additional testing and data review. The time required to obtain approval in non-U.S. jurisdictions may differ from that required to obtain FDA approval. The foreign regulatory approval process may include all of the risks associated with obtaining FDA approval. In addition, many countries from time to time evaluate the regulatory status of various products and ingredients. We may not obtain foreign regulatory approvals on a timely basis, if at all, or may choose not to implement a country's labeling requirements if to do so would have a negative impact on our international or domestic operations.

For additional information on the regulatory requirements related to our products, please see "Risk Factors-Risks Related to Legal and Regulatory Matters."

# Legal Proceedings

From time to time, Obagi may be involved in various legal proceedings and subject to claims that arise in the ordinary course of business. Although the results of litigation and claims are inherently unpredictable and uncertain, Obagi is not currently a party to any legal proceedings the outcome of which, if determined adversely to Obagi, are believed to, either individually or taken together, have a material adverse effect on its business, operating results, cash flows or financial condition. Regardless of the outcome, litigation has the potential to have an adverse impact on us because of defense and settlement costs, diversion of management resources, and other factors.

# INFORMATION ABOUT MILK

Unless the context otherwise requires, all references in this section to "we," "our," "us," the "company," or "Milk Makeup" generally refer to Milk and its consolidated subsidiaries.



# Milk Makeup's Dream & Mission

Our ambition is to build the top global makeup brand of the next generation. Our mission is to serve and empower our community to live their look by creating effective, easy to use, vegan, clean cruelty-free beauty products.

#### **Company Overview**

Milk Makeup is a leading, award-winning clean prestige makeup brand with unique products, a strong following among Gen-Z consumers and an emerging global presence. Since launching in 2016, the brand has achieved strong rank within our distribution at a total brand and key product level (as of September, Milk, at Sephora, was the #14 makeup brand, #12 in Beauty and Makeup, #21 in online sales and the overall #2 clean makeup brand), but we believe even more significant growth opportunities remain in terms of building awareness, product and category expansion, channel expansion and regional expansion. We believe our new partnership with Waldencast will help us to unlock these opportunities and accelerate our business.

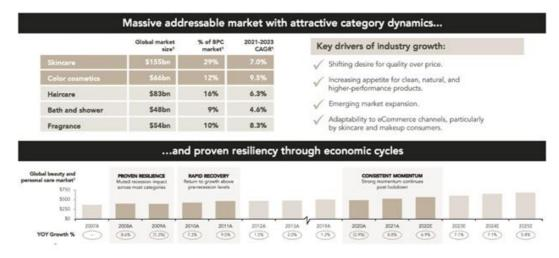
We believe that our inclusive brand values, "clean" product philosophy (as described in the section "Values & Commitments Overview – 'Clean' Products" below) and commitments to sustainability and philanthropy are at the zeitgeist of what will motivate the next generation of beauty consumers around the world, and that these values and product attributes will only become more relevant. We believe that our ability to authentically connect with youth culture while developing unique, effective and easy to use products that are also 100% vegan, clean and cruelty-free sets us apart from other brands.

Milk Makeup was launched in 2016 with the goal of building a global movement to challenge and broaden the definition of beauty. Community and self-expression are at the heart of everything we do. We believe that it's not how you wear your makeup, it's what you do in it that matters. This ethos is captured in our brand signature, "Live Your Look."



Born out of Milk Studios, a creative hub in downtown New York City, Milk Makeup is the brainchild of Milk Studios co-founder and Chief Brand Officer Mazdack Rassi, co-founder and COO Dianna Ruth, authentic Milk Girl and creative director Georgie Greville, and beauty + fashion editor and E! News red carpet correspondent Zanna Roberts Rassi. All aspects of the brand are designed in-house at Milk headquarters, our downtown NYC home.

We are now the #2 clean brand in Sephora in the U.S., with our Hydro Grip face primer and Kush mascara as category leading best-sellers (source: sephora.com). We are a "hybrid" brand, offering an innovative selection of both makeup and skincare products. This allows us to play a broader role in our community's beauty routine and also positions us for expansion into new categories both within and outside of makeup and skincare. Our other top products include Lip + Cheek, Sunshine Skin Tint, Matte Bronzer, Vegan Milk Moisturizer, Kush Brow, Cooling Water and our new Bionic Blush. We currently have strong positions within Sephora in the primer, mascara, blush and bronzer categories. We have opportunities in large segments of the cosmetics market such as foundation, concealer, brow, liner and lip color. Outside of cosmetics, we believe that we have untapped opportunities in skincare and potentially other categories such as haircare, fragrance, bath and shower which, as illustrated in the chart below, are significant markets. We believe that Milk Makeup has a broad permission set that will allow us to build a cross-category beauty brand.



Source: Euromonitor International; Beauty & Personal Care, 2022ed, retail value sales, current prices, 2021 fixed ex rates

The brand is currently distributed online via milkmakeup.com, in omni-channel retail through Sephora (in the U.S. (including Sephora at Kohl's), Canada, E.U., Middle East and Australia), online at Cult Beauty (United Kingdom) and Selfridges (United Kingdom) and cross-border to China through the distributor SuperOrdinary. We have opportunities to accelerate within our existing footprint and grow in both new channels and regions.

Milk Makeup is anchored by a strong community with significant room for growth as awareness and distribution continue to build. As of November 22, 2021, Milk Makeup had 1,900,000 followers on Instagram, 8,600,000 likes and 122,000,000 hash-tagged video views on TikTok, 653,000 monthly views on Pinterest, 99,000 followers on Facebook, 89,000 subscribers on YouTube and 62,000 followers on Twitter.

We have strong awareness among Gen-Z with opportunities to build across all other age groups. According to a recent survey conducted by Sephora in June 2020 of female participants aged 13-64 who have purchased beauty products for themselves in the past three months, Milk Makeup has 82% awareness among "Gen-Z" participants, 69% awareness among "Millennial" participants, 56% awareness among "Gen-X" participants and 49% awareness among "Boomer" participants. This awareness and resonance with the younger core audience is a key strength of the brand and, we believe, a key differentiator from the large legacy brands. Our plan is to continuously renew relevance with our younger core demographic while expanding into more mature demographics, who tend to have higher disposable income, through awareness building and product storytelling. This will create strong future growth potential for the brand.

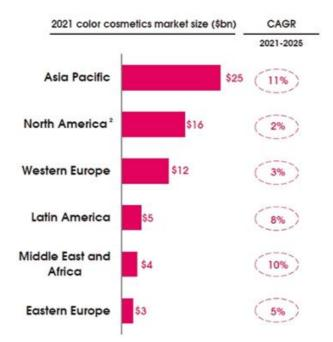
# Milk Makeup's strategy to building a top clean make-up brand of the new generation

Our strategy is based on 3 pillars:

- *Grow our consumer base*: our goal is to drive more awareness and trial of our products by reinvesting in operational efficiencies, increasing marketing spend and leveraging our owned ecosystem to drive additional awareness, trial and topline growth. Additionally, we plan on broadening our brand footprint to recruit more Millennials while continuing to build on our strong position with Gen-Z consumers.
- Brand expansion: our goal is to expand our make-up assortment and entering into new categories by accelerating product innovation and building on hero products to create category champions (products in the top 3 of their respective categories) with global resonance, continuing to expand and develop our skincare product presence, evolving our product mix to higher margin products (such as foundation and skincare) and expanding into additional make-up categories in the future.
- Internationalize: our goal is to build global brand availability by continuing to utilize, strengthen and maximize our distribution relationship throughout the Sephora ecosystem, while expanding further into key markets, such as the United Kingdom, and leveraging our brand success to develop a highly efficient international direct-to-consumer model.

# **Industry Overview**

Milk Makeup operates within a subsector of the cosmetics industry known as color cosmetics. The global color cosmetics market is valued at approximately \$66.0 billion with an expected CAGR of 7.0% from 2021 to 2023. The below chart shows the color cosmetics market by region with expected CAGRs.



Source: Euromonitor International; Beauty & Personal Care, 2021ed, retail value sales, current prices, 2020 fixed ex rates. North America includes the U.S. and Canada.

The cosmetics industry is comprised primarily of face makeup, eye makeup, lip products, nail products and cosmetics sets/kits. According to Euromonitor, global sales of face makeup were \$24.0 billion in 2020. Face makeup includes foundation, concealer, primers, setting sprays and powders, highlighters, bronzers, blush and BB/CC creams. Global sales of eye makeup were approximately \$16.0 billion in 2020. Eye products includes mascara, eyeliner, eyeshadow and brow. Global sales of lip products were approximately \$14.0 billion in 2020. Lip products include lipstick, lip liner, lip gloss, lip liner plumper and tinted lip balm. Global sales of nail products were approximately \$5.0 billion in 2020. Nail products include nail polish, nail remover and nail treatments. Global sales of cosmetics sets/kits were approximately \$3.0 billion in 2020. Cosmetics sets/kits are combinations of products that are packaged together and often offered with a promotional incentive relative to buying the products separately.

The cosmetics industry is large and fragmented. There are established multi-national competitors such as Unilever P.L.C., Coty Inc., L'Oréal S.A., The Estée Lauder Companies, Inc., P&G, Revlon Inc., Shiseido Company, Limited, Puig and e.l.f, Beauty Inc., in addition to independent companies such as Anastasia Beverly Hills, Pat McGrath Labs, Huda Beauty, Ilia, Kosas, Tower 28 and Forma. The top five competitors in color cosmetics have a 46% market share. However, the next 13 have only a combined 18% market share. We believe that this affords the opportunity for well positioned, high quality and well run brands to achieve both scale and profitability given the gross margins in the category.

We believe there is a clear opportunity for Milk Makeup to gain share within this market. We believe that our advantage lies in our ability to build a strong community, our agility and speed to market to respond to emerging trends, as well as our ability to connect deeply with and meet the needs of the next generation of consumers. In addition, we believe that many of the barriers to entry that previously prevented younger brands from gaining scale, such as the need to have robust R&D capabilities, heavy traditional media investment and broad distribution are no longer critical to succeeding in the market today due to the availability of high quality third-party manufacturers, the strength of social media in driving awareness and relevance, and the weight of e-commerce within beauty and the consumer's desire for high performance products and a premium brand experience.

#### **Product Overview**

Milk Makeup offers an exciting portfolio of 330 makeup and skincare stop keeping units ("SKUs"). Our current product assortment covers only a fraction of the 1,500-7,000 SKUs offered by other leading make-up specialist brands, which we believe highlights the ample opportunity to continue to innovate and increase our penetration within make-up. We currently have bestselling products at Sephora in the U.S. in the primer and mascara categories with our Hydro Grip primer and Kush mascara. We also have strong positions in the blush category with Lip + Cheek and the bronzer category with Matte Bronzer, showcasing the versatility of the brand. These products are part of a \$5.0 billion prestige color cosmetics category in the U.S. alone, much of which we have yet to truly address. We currently have limited offerings in the foundation and concealer categories as well as brow, liner, eyeshadow and lip color. We also believe that we can expand further into other beauty categories such as Skincare, Haircare, Bath/Shower and Fragrance. The chart below highlights the market breakdown and demonstrates where we have both existing strengths and future opportunities.

		Active + Whitesp	Milk Makeup has the opp through innovation a			
	Mascara \$2.38	Primer <sup>a</sup> \$0.38	Blusher & Bronzer \$0.78	Skin Tints \$2.98	Milk	330 SKUs
Make-up	Foundation / Concealer \$4.68	Lash & Brow \$1.28	Lip \$3.38	Shadow \$0.68	v/s	
Cetegory Expansion	Skincare \$23.38	Haircare \$15.58	Bath / Shower \$10.4B	Fregrance \$11.58	Other Leading Make-Up Specialist Brands	1,500-7,000 SKUs

- (1) Market sizes reflect 2021E data for the U.S. market; Euromonitor International; Beauty & Personal Care and Color Cosmetics in the US, 2022ed, retail value sales, current prices, 2021 fixed ex rates;
- (2) Areas where management believes product offering expansions or introduction of new categories are possible;
- (3) Primer refers to EMI's category BB/CC creams and skin tints refers to EMI's premium foundation/ concealer


Beyond strong rankings, our products have won multiple prestigious awards including our Hydro Grip Primer, which won Allure's 2019 Best of Beauty award and 2020 Reader's Choice award, and Sunshine Vitamin C + Squalane Face Oil which won Allure's 2021 Best of Beauty award.





#### Sales and Distribution Strategy

Since launching in 2016, Milk Makeup has had a strong exclusive partnership with Sephora covering most markets, including the U.S., Canada, Europe, the Middle East, Australia and New Zealand. The partnership has allowed the brand to quickly rise within the category ranks through exceptional launch support and visibility both in-store and online. In a crowded and fragmented makeup market, our partnership with Sephora has allowed us to break through despite limited marketing spend. This partnership has also allowed the brand to internationalize efficiently due to the synergies within the Sephora ecosystem in terms of common management, terms, and merchandising.



Front of store takeover in Sephora Champs Elysees

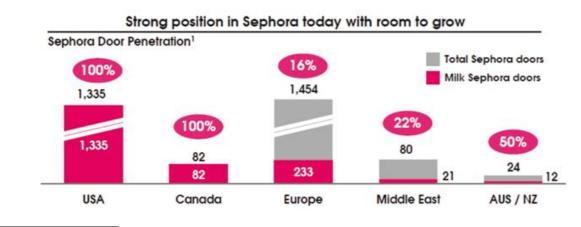
Unprecedented KUSH launch support

Milk Makeup has an established distribution footprint across Sephora North America. In 2019, Milk Makeup began expanding internationally into Cult Beauty and Sephora Europe, then in 2020 into Sephora Middle East, Selfridges and cross-border into China, and finally in 2021 into Sephora Australia and New Zealand. We believe that we have significant opportunities to increase our sales within our existing footprint, including gains in productivity and distribution expansion, such as Sephora at Kohl's, while expanding into high growth international markets such as China, Russia, Brazil and Mexico. Currently, no single international jurisdiction represents a material portion of our sales, with no jurisdiction accounting for more than a total of 2% in sales.

Milk Makeup has entered into a distribution or vendor agreement with Sephora North America, Sephora Canada, Sephora Middle East, Sephora Australia and New Zealand, respectively. Pursuant to those agreements, we grant Sephora the exclusive right to import and distribute our selected products within the territories described in the agreements. In addition, those agreements contain a term of exclusivity, from three months to three years, which can be automatically renewed by either party. Each of these agreements can be terminated without penalty by either party by giving advanced notice to the other party. None of these agreements with Sephora contain any minimum purchase requirements. In early 2022, Milk entered into new amendments with respect to the Sephora agreements that updated certain payment terms and extended the exclusivity of the Milk brand with Sephora through 2023. The full text of these agreements, or forms thereof, are filed as exhibits to the registration statement of which this prospectus forms a part.



Milk Makeup is currently present in 1,335 Sephora locations in the U.S. and 82 in Canada, including Sephora inside JCPenney and Sephora at Kohl's locations. In Europe, Milk Makeup is currently present through Sephora in France, Germany, Spain, Sweden, Denmark, Italy, Poland, Portugal, Switzerland, Greece, the Czech Republic and the Balkans. The table below highlights Milk's current penetration in Sephora doors worldwide.



Source: Data provided by Sephora; Sephora doors include Kohl's and SiJCP.

milkmakeup.com is a burgeoning direct-to-consumer, e-commerce platform that currently ships across the U.S. In November 2021, we relaunched a new, upgraded version of our existing site and we intend to increase our investment and expand distribution globally in the coming years. For the six months ended June 30, 2022, milkmakeup.com accounted for 5% of net sales, and Milk Makeup management currently expects this to increase substantially by 2024 as a percent of overall net sales.

Outside of Sephora and milkmakeup.com, Milk Makeup has a presence in Cult Beauty and Selfridges in the United Kingdom and TMall Global in China (through the distributor SuperOrdinary). We are actively gauging other expansion opportunities across regions and channels.

# Competition

Milk Makeup identifies its main competitors as Unilever P.L.C., Coty Inc., e.I.f. Beauty Inc., L'Oréal S.A., LVMH Moet Hennessy Louis Vuitton SE, The Estée Lauder Companies Inc., P&G, Revlon Inc. and Shiseido Company, Limited. These companies own both legacy brands as well as younger previously independent brands. Milk Makeup also competes directly with privately held brands, including Pat McGrath Labs, Ilia, Kosas, Anastasia Beverly Hills, Huda Beauty, Forma, Saie, Tarte and Tower 28. Ilia, Saie, Kosas and Tarte, which are also clean beauty brands and have partnerships with Sephora, are the key competitors of Milk Makeup. Among other areas, Milk Makeup believes that it competes against other cosmetics brands on price, quality of products and packaging, perceived value, innovation, in-store presence and visibility, and e-commerce and mobile commerce initiatives. Milk Makeup is focused on expanding its market share in the color cosmetics industry and continuing to be a leader in clean make-up.



# **Competitive Strengths**

#### Authentic Brand with Innovative, Iconic Products

Milk Makeup is an authentic, culturally relevant brand with an impactful message of empowering our community to live their look and offering effective, vegan, clean, easy-to-use products. Our cruelty-free, globally compliant formulas allow diverse consumers to experiment with their color and find a look that they truly love. Our products have won several industry awards and are top sellers across multiple categories. Milk Makeup products are designed to have unique and innovative packaging, formula and delivery systems and have proven to have strong market retention and growth, even in an industry that is constantly evolving. We believe that the desire for shared values and effective, clean products will only grow and will position our brand for considerable future growth.

# Engaged, Desirable Community

Our community is the heart, soul and inspiration of our brand and a key point of differentiation both in terms of our ability to resonate with the elusive younger demographic and our content and community capabilities in social media. Our community has been built organically, with fans and users advocating for our brand and products across various social media platforms and introducing others to Milk Makeup products. Since launching, Milk Makeup has built an impressive, inclusive and diverse social media presence, with 1,900,000 followers on Instagram and 8,600,000 likes on TikTok, as of November 22, 2021. These accounts keep our community engaged with the brand, alert them to new product offerings and allow us to interact directly with our consumers, monitoring any feedback they may have and adjusting our content and investments in accordance. In an age where social media and influencer marketing provide tangible results, we believe that our unique and engaged social media presence provides a competitive edge.

# Established Domestic Omni-Channel Platform with Proof Points Internationally

In the U.S., Milk Makeup has a leading market position among clean brands in Sephora with strong partnership support and a burgeoning direct-to-consumer presence through milkmakeup.com. Milk Makeup also has a growing presence across Europe, the Middle East, Australia, New Zealand, the United Kingdom and cross-border in China. Milk Makeup has expanded its international presence over the past several years, including by increasing its footprint in the UK and throughout various jurisdictions in Europe in 2019, in the Middle East, cross-border China, Turkey and further in Europe in 2020, and in Australia, New Zealand and even more substantially in Europe in 2021, and we have aggressive plans to continue expanding our international footprint. We believe there is considerable opportunity to further increase penetration across all of the markets where we are currently competing while entering large untapped markets including mainland China, Russia, Brazil, Mexico and South Asia. Currently, outside of North America, international retail sales of Milk Makeup are highly diversified, with no single foreign country representing more than 3% of revenue.

# Strong Historical Sales Growth with Potential for Future Growth and Gross Margin Expansion

Milk Makeup historically has experienced strong, double-digit yearly growth while improving product margins. Milk Makeup management expects year-overyear net sales growth in 2022, despite the impact of COVID 19 on the prestige makeup market. Milk also plans to execute margin expansion initiatives, including boosting direct-to-consumer sales and introducing higher margin products. See the *Improve Operational Efficiency and Profitability* section below for details.

#### **Growth Opportunities**

#### Grow Customer Base and Brand Awareness

Milk Makeup has a significant opportunity to increase our customer base and drive higher brand awareness and first purchase as consumers become more educated about our high-quality product offering and strong values around inclusivity and social responsibility. Based on a Sephora online survey that was conducted in June 2020, which surveyed a total of 4,675 women between the ages of 13-64 who had purchased beauty products for themselves in the past three months in the U.S., only approximately 20% of Sephora's total beauty shoppers have awareness of the brand, and only 16% of this category of shopper has made a Milk Makeup product purchase. This total penetration level of 3% of Sephora U.S. shoppers indicates a significant expansion opportunity that we can utilize and address. Put into context in terms of ranking, Milk Makeup is the #13 makeup brand today within Sephora U.S. and we believe we can become a strong top 10 brand in every market. Incremental opportunities also exist with Milk Makeup's other retail partnerships such as Cult Beauty and Selfridges, and additionally at new potential retailers.

We have several strategic initiatives to drive brand awareness. We plan on leveraging the strength of our current media ecosystem (for which we were recognized with more than 10 separate awards from multiple publications in 2021) and reinvesting in operational efficiencies to increase and improve marketing spend behind further expanding reach. Further, we plan to create collaborations with non-beauty brands to expand reach and increase brand appeal to new audiences. These efforts have the ultimate aim of attracting new Millennial customers while building upon the existing resonance with Gen-Z customers.

#### Accelerate Direct-to-Consumer Channel

In order to build and accelerate a substantial direct-to-consumer business, Milk Makeup has undertaken several initiatives that we believe will drive increased reach and improved repeat purchase rates and marketing efficiency. These strategic developments will also position the business with a diversified sales mix between e-commerce and retail sales channels. Our core direct-to-consumer initiatives include technological improvements (including website enhancement), optimization of the marketing funnel, development of the e-commerce team, rollout of direct-to-consumer exclusive offerings and building out operations to expand into new markets. Additionally, we plan to leverage the data-driven, asset-light Waldencast platform and e-commerce expertise, post-Business Combination, to further accelerate direct-to-consumer growth.

# Expand Distribution to New Geographies and, Over Time, Potential New Retailers Domestically and Internationally

There are several large and meaningful potential retail partnerships in international markets for Milk Makeup to pursue. As compared to our current 100% Sephora door penetration in North America, we have less than 50% door penetration in Sephora stores located in Europe, the Middle East and Australia / New Zealand and have not yet entered Sephora Asia, Latin America or markets like Russia. Entering more Sephora doors internationally and enhancing this key partnership is a significant focus area. Further, Milk Makeup can potentially expand upon our Sephora European brick-and-mortar presence to address untapped opportunities with new channels. Additionally, new market opportunities also exist for Milk Makeup's direct-to-consumer platform, as currently milkmakeup.com only ships products in the U.S. In alignment with our strategy to drive brand awareness, we plan to develop international capabilities that will allow it to service international markets over time. Finally, we have opportunities to expand our retail partner distribution network over time.

# **Extend Product Offerings**

Milk Makeup plans to continue leveraging our relevance and appeal to bring to market an expanded product portfolio that both builds on existing category strengths such as primer and mascara while addressing new categories. As previously noted, we have established positions in Mascara, Primer, Blush & Bronzer, but also significant opportunity to enter into make-up adjacencies including Foundation / Concealer, Lash & Brow, Lip Color and eyeshadow. Further, we are exploring expanding further into Skincare and possibly entering other categories such as Haircare, Body, Bath & Shower and Fragrance over time.

# Improve Operational Efficiency and Profitability

As Milk Makeup gains scale, there are several initiatives in place to drive improved operational efficiency and profitability. Our new cost-of-goods-sold framework, featuring annual negotiations and value analysis on hero SKUs as well as gross margin targets for new products, will facilitate gross margin expansion. Other strategic tactics include annual price increases on key SKUs, further expansion into higher margin categories (complexion and skincare) and an evolving channel mix that is more accretive. To help address rising operating costs, Milk Makeup will continue to undergo forecasting and supply chain optimization projects. With these key developments, we believe that we can continue to scale rapidly and profitably. While the global supply chain disruption is impacting the overall market, we have taken a proactive approach to protecting ourselves including increasing stock coverage on our hero products.

#### Leverage Favorable Industry Tailwinds

Milk Makeup is well-positioned to capitalize on strong and favorable industry tailwinds. Color cosmetics is a \$66.0 billion industry with an estimated CAGR of 7.0% from 2021-2023. With consumer desires shifting towards for quality clean, natural and vegan products, over price considerations, we believe that our brand position as an authentic and innovative provider of vegan, clean, cruelty-free products provides us an advantage in addressing these evolving customer dynamics. Additionally, in accordance with broader consumer sentiment focusing on environmental and other environmental, social and governance ("ESG") concerns, we constantly evaluate our packaging for more sustainable options, further reinforcing our credibility as a desirable brand for consumer searching for those attributes. We believe that these consumer desires will only increase over time and that they will help to propel our business as we scale globally.

# Customers

Our objective is to build a robust global, omni-channel network connecting our brand and products with potential consumers. Our strategy is to build best in class owned e-commerce and social platforms while building strong relationships globally with select omni-channel retailers. Our executives work with executives of major retail accounts on a regular basis, and we believe that we are viewed as an important supplier to these customers.

#### Values & Commitments Overview

We believe that a key strength and point of differentiation for us with our community are our shared values and the commitments that we have made to uphold them. Strong ESG scores and values are table stakes for young consumers and mandatory for modern brands. These are present in everything that we do.

#### "Clean" Products

From day 1, we have always strived to create breakthrough, effective products that are also clean, vegan and cruelty-free. When we launched, we called our product ethos "cool, clean beauty that works."

At Milk Makeup, we use the word "clean" to describe how we formulate our products. We define "clean" using the following five factors:

- No Animal Products and Byproducts: All of our products are Leaping Bunny Certified, which means that Milk Makeup does not test on animals at any stage in its supply chain. Additionally, our products have no animal derivatives and are 100% vegan.
- "Clean" Ingredients: We are dedicated to creating natural products, which means our products will never contain any of the over 2,500 controversial and potentially harmful or irritating ingredients, including parabens, sulfates, BHA, BPA, plastic microbeads, talc, urea, retinyl palmitate, mercury or mercury-containing ingredients, resorcinol, formaldehyde, aluminum salts, and mineral oil. We publish a complete and growing list of ingredients it will never use in our "Ingredient No List."



- Natural Products: Milk Makeup follows ISO 16128 guidelines, where "natural" means plant, mineral, and/or microbiologically derived ingredients. We
  want to bring products that are as natural as possible to our community, while also not compromising on quality and performance. We are always striving to
  improve, and are currently working toward making new formulas that are over 80% natural.
- *Ethically Sourced Ingredients*: We have committed to ethical and responsible sourcing for our formulas from start to finish. For any products containing mica or palm-derived ingredients, we only use ethically sourced and sustainable mica and sustainability certified palm-derived ingredients. Milk Makeup also exclusively works with GMP (Good Manufacturing Practice) compliant factories.

#### **Dedication to More Sustainable Packaging**

Since our launch in 2016, Milk Makeup has focused on creating packaging that is iconic, innovative, easy to use, and pairs perfectly with our formulas. We are also committed to reducing our overall impact on the environment. We recognize that we have a lot of work to do in this area and are constantly striving to make our packaging more sustainable, starting with new products and continuing on to shipping and partnerships. We are focusing on the following 4 sustainability initiatives:

- *More Sustainable Shipping*: Starting in January 2021, we redesigned our e-commerce shipping system and started transporting our products in a new, sustainable shipping box and bag. Our new shipping box is printed with petroleum-free plant-based inks and its inner bag is made from 100% post-consumer waste, both of which are made in the U.S. Both the new box and bag are both 100% recyclable once the adhesive strip on the packaging is removed.
- Environmentally Friendly In-Store Packaging: Milk Makeup is working to use less plastic, offer more refills and use more post-consumer resin and recyclable materials on packaging and in-store merchandising, which includes launching new product display systems that use 63% less plastic on average than previous displays, introducing refills where possible, and exploring the use of mono plastic to make recycling easier.
- How2Recycle Partnership: In the U.S. and Canada, we have partnered with How2Recycle to help develop labels to communicate clear recycling instructions
  on our products.
- g2 revolution Partnership: Milk Makeup has partnered with g2 revolution, a specialty recycling solutions program that helps to develop ways to responsibly
  dispose of hard to recycle excess products and components.

#### Commitment to Diversity and Inclusion

Milk Makeup's mission is to empower our community to live their look. We believe in beauty for all, which means we are committed to the importance of diversity, equity and inclusion ("DE&I"). This commitment starts by striving to create a workplace where everyone can thrive.

We have made five commitments with respect to DE&I within our teams, consumers and partners and we have, and intend to continue to update them on our progress with respect to these commitments every six months. These include increasing representation among our teams and partners, educating, communicating and taking action internally to support our DE&I objectives, giving back 1% of our sales from our website to The Center NYC and 1% to the Fashion Scholarship Fund and being accountable by providing updates on our progress every June and December.

#### Properties

We strive to be an "asset light" organization. Milk Makeup's corporate headquarters are located in New York, New York, where Milk Makeup occupies facilities totaling approximately 17,500 rentable square feet under a lease that expires November 30, 2030. Milk Makeup primarily uses these facilities for corporate offices and as an in-house studio. Additionally, Milk Makeup subleases from Milk Studios Los Angeles LLC certain space in Los Angeles, CA for a fee of \$0.015 million per month. Milk Makeup primarily uses these facilities for corporate offices and as an in-house studio.

Milk Makeup is provided fulfillment services by a third-party. Milk and Distribution Corp. (the "Dotcom") have entered into a master service agreement on July 13, 2017, as amended on July 10, 2020 (the "Service Agreement"). Pursuant to the Service Agreement, Dotcom shall provide the fulfillment services to Milk in exchange for the service fees set forth therein. The primary purpose of this Services Agreement is to receive finished goods and sample products from co-manufacturers, to store goods at a warehouse in New Jersey, and to distribute and fulfill goods to wholesale and e-commerce customers. Once finished goods are received, they are stored in a dedicated Milk Makeup location in the warehouse. Other responsibilities of the services provided include inventory management through cycle counts and physical inventory, and client relations responsible for SLA reporting, collecting forecasts, program planning, end of day reporting, weekly/monthly meetings and QBRs. Milk may request Dotcom to provide additional services and Dotcom has the right to increase its fees on each anniversary date of the Service Agreement. The start date of the original Service Agreement is July 13, 2017. Such Service Agreement shall continue for 36 months and can be automatically renewed for another 12 months unless terminated early by either party by giving advanced written notice. An amendment to the original Service Agreement to December 31, 2023 unless terminated by either party with 150 days' notice.

Milk Makeup does not own any real property.

# Employees

Milk Makeup's success depends on its employees and the culture that attracts them. Milk Makeup has built a team of industry professionals focused on promoting beauty for all. Milk Makeup's culture focuses on creativity, self-expression, inclusion, respect and trust. As of December 20, 2021, Milk Makeup had 68 full time employees. None of Milk Makeup's employees are represented by a labor organization or are a party to any collective bargaining agreement.

Milk Makeup is dedicated to employing a more diverse and inclusive hiring and interviewing practice resulting in the hiring of more individuals who identify as BIPOC. Milk Makeup has also partnered with recruitment agencies who represent talent who identify as BIPOC. 38% of Milk Makeup's employees identify as BIPOC. Those team members are represented in Vice President, Director, Manager, Generalist, and Specialist roles across the brand. Milk Makeup considers its relationships with employees to be vital, and is focused on creating a great place to work through the effective attraction, development, retention of and compensation to human resource talent.

# **Trademarks, Patents and Domain Names**

Milk Makeup believes that our intellectual property has substantial value and has contributed significantly to the success of our business. We rely on a combination of trademark, trade dress, copyright and trade secret protection to protect our brands, formulas and other intellectual property. Milk Makeup's primary intellectual property includes our brands and trademark rights, including the Milk Makeup brand, for which we have established strong common law rights in the U.S. in association with cosmetics. The Milk Makeup brand has significant consumer recognition. Milk Makeup's trademarks are valuable assets that reinforce the distinctiveness of our brand and its customers' favorable perception of our products.

Milk Makeup has trademark registrations and applications pending for stylizations of the Milk Makeup name in Australia, South Korea, China, and the United Kingdom. In addition, we have trademarks registered and applications pending throughout the world for our stylized logos in Australia, Bahrain, Brazil, Canada, China, the E.U., Hong Kong, India, Indonesia, Israel, Japan, Kuwait, Malaysia, Mexico, Qatar, Russia, Saudi Arabia, Singapore, South Korea, Thailand, the UAE, the United Kingdom and the U.S. From time to time, we apply to register trademarks for our other brands in the U.S. and other countries. The registrations of these trademarks in the U.S. and foreign jurisdictions are generally effective for terms of ten years and require periodic renewals, which for our trademark registrations in the U.S., are presently scheduled between 2027 and 2031; provided that Milk Makeup continues to comply with all applicable renewal requirements, including, where necessary, the continued use of trademarks in connection with the listed goods. In addition to trademark protection, Milk Makeup owns numerous domain name registrations, including milkmakeup.com. Milk Makeup does not have any issued patents or pending patent applications.

### Seasonality and Quarterly Results

Milk Makeup's business is subject to moderate seasonal fluctuations driven by retail consumer purchasing habits and timing of purchases by our retail customers. Additionally, the COVID-19 pandemic had an impact on consumer behavior that resulted in temporary changes in the seasonal fluctuations of Milk Makeup's business. As a result of moderate seasonal fluctuations, results for any interim period are not necessarily indicative of the results that may be achieved for the full fiscal year. Additionally, because a significant percentage of our net sales are currently concentrated in a limited number of customers, a change in the order pattern or product restocking by one or more of our large retail customers driven by new product launches, new store openings and/or promotions could cause a significant fluctuation of our quarterly results or impact our liquidity.

## **Government Regulation**

Our operations and products are subject to regulation by governmental authorities including by the U.S. FDA, FTC, CPSC, as well as various other federal, state, local and foreign regulatory authorities. These laws and regulations principally relate to the design, development, manufacturing, processing, handling, testing, holding, storage, quality, safety, shipment, sale, ingredients, labeling, advertising, packaging, marketing, and disposal of our products.

### Product Regulations — U.S.

Under the FDCA, cosmetics (including personal care products) are defined as articles or components of articles that are applied to the human body and intended to cleanse, beautify, promote attractiveness or alter its appearance, with the exception of "soap" as defined by FDA. The labeling of cosmetic products is also subject to the requirements of the FDCA, the Fair Packaging and Labeling Act, the Poison Prevention Packaging Act and other federal, state, and local laws and regulations, including without limitation FDA regulations, and those relating to consumer protection and consumer disclosures. Cosmetics are not subject to pre-market approval by the FDA, however, certain ingredients, such as color additives, must be pre-authorized.

The FTC, FDA and other Governmental Authorities also regulate advertising and product claims regarding the safety, performance and benefits of our products. These regulatory authorities typically require a safety assessment of the product or ingredient, and reasonable basis to support any marketing claims. As such, product claims must be adequately substantiated. What constitutes a reasonable basis for substantiation of claims can vary widely from market to market, and there is no assurance that our efforts to support our claims will be considered sufficient. The most significant area of risk for such activities relates to improper or unsubstantiated claims about the use and safety of our products. If the products or any ingredient therein is or is alleged to be adulterated or misbranded, or if the safety or effectiveness of the products or ingredients has not been adequately substantiated, or if any other product claims lack adequate substantiation or are alleged to be false or misleading, regulators may take enforcement action or impose penalties, such as monetary consumer redress, or consumer lawyers can bring claims or an action against us, including, among other things, seeking damages, an amendment of the claims, and/or injunctive or other equitable relief, such as requiring us to revise our marketing materials, preventing us from making certain claims about the products or ingredients, stop selling certain products, or requiring us to add a specific warning label or disclaimer about the products or ingredients. Any of which could harm our business, financial condition and results of operations. Other warnings or disclaimers may also be mandated pursuant to federal or state laws and regulations. We may also be subject to regulatory action if the FDA or other regulators determine our products, product ingredients, or operations do not comply with any applicable laws or regulations, and we could be required to stop selling, withdraw, recall, re-label or re-package any products on the market.

Our advertising for products is also regulated by the FTC under the Federal Trade Commission Act. Cosmetics and personal care products must be advertised and promoted truthfully and otherwise in compliance with state consumer protection laws prohibiting false advertising and unfair or deceptive trade practices. Also, under the federal Lanham Act, competitors and others can initiate litigation relating to advertising claims. A company that is found to have violated these laws may be subject to significant liability.



Regulatory authorities monitor cosmetic products' regulatory compliance through market surveillance and inspection of cosmetics manufacturers and distributors to ensure, among other things, that the products' labeling and advertising is not false nor misleading and is compliant with legal requirements, that the products do not contain false nor misleading labeling or harmful ingredients, that they are manufactured under sanitary conditions, or pursuant to cGMPs. Inspections also may arise from consumer or competitor complaints filed with or brought to the attention of regulatory authorities, including FDA or FTC. In the event a regulatory authority or a court identifies false or misleading labeling, unsanitary conditions, harmful ingredients, or otherwise a failure to comply with cGMPs or legal requirements, we may be requested or required by a regulatory authority or required by a court, or we may independently decide to conduct a recall or market withdrawal of our product or to make changes to our manufacturing processes or product formulations, labeling or marketing, which could result in an insufficient amount of our products in the market, impact our sales and/or harm our reputation. Fines or other payments may also be required by a regulator or a court. The FDA or other regulators may determine that our products cannot be marketed as is or do not meet the regulatory requirements, including without limitation with respect to labeling, marketing, or ingredient formulation, for the classification of product in which they are marketed. The FDA may take the position that we failed to satisfy premarket requirements for color additives, or that our products contain otherwise impermissible ingredients, in which case some or all of our products may be deemed adulterated or misbranded in violation of the FDCA.

The FDA evaluates whether a product is a drug, a cosmetic or both, including the "intended use" of a cosmetic product. If a cosmetic product is intended for use in the diagnosis, cure, mitigation, treatment or prevention of a disease condition or to affect the structure or function of the human body, the FDA will regulate the product as a drug. Drug products will then be subject to applicable requirements under the FDCA. The FDA may also consider labeling claims in determining the intended use of a product. If the FDA considers label claims for our cosmetic products to be claims affecting the structure or function of the human body, or considers label claims for our cosmetics products may be regulated as "new" drugs. If such products were regulated as "new" drugs by the FDA, it would be necessary to obtain pre-market approval, which includes, among other things, conducting clinical trials to demonstrate safety and efficacy of our products in order to continue marketing those products. However, we may not have sufficient resources to conduct any required clinical studies and because clinical trial outcomes are uncertain we may not be able to demonstrate sufficient efficacy or safety data to resume future marketing of those products. Any of these actions could result in harm to our reputation or affect our ability to provide sufficient product to the market.

What constitutes a reasonable basis for substantiation of claims can vary widely from market to market, and there is no assurance that our efforts to support our claims will be considered sufficient. The most significant area of risk for such activities relates to improper or unsubstantiated claims about the use and safety of our products. If we cannot adequately support safety or substantiate our product claims, or if our promotional materials make claims that exceed the scope of allowed claims for the classification of the specific product, the FDA, FTC or other regulatory authority could take enforcement action or impose penalties, such as monetary consumer redress, requiring us to revise our marketing materials, amend our claims or stop selling certain products, all of which could harm our business, financial condition and results of operations. Any of these actions could result in harm to our reputation or affect our ability to provide sufficient product to the market. The FDA may change the regulations as to any product category, requiring a change in labeling, product formulation or analytical testing. However, we may not have sufficient resources to conduct any required analytical testing, reformulate the product or make required label changes, possibly resulting in an inability to continue or resume marketing these products. Any inquiries or investigations from the FDA, FTC or other foreign regulatory authorities into the regulatory status of our cosmetic products and any subsequent interruption in the marketing and sale of those products could severely damage our brand and company reputation in the marketplace.

We are also subject to a number of federal, state and foreign laws and regulations that affect companies conducting business on the Internet, or advertising on social media, including consumer protection regulations that regulate retailers and govern the promotion and sale of merchandise, including by third parties. Many of these laws and regulations are still evolving and being tested in courts, and could be interpreted in ways that could harm our business. These may involve user privacy, data protection, content, intellectual property, distribution, electronic contracts and other communications, competition, protection of minors, consumer protection, telecommunications, product liability, taxation, economic or other trade prohibitions or sanctions and online payment services. In particular, we are subject to federal, state and foreign laws regarding privacy and protection of people's data. U.S. federal and state and foreign laws and regulations are often uncertain, and may be interpreted and applied inconsistently from country to country and inconsistently with our current policies and practices.

We are also subject to regulation by the CPSC under the Consumer Product Safety Act, as amended by the Consumer Product Safety Improvement Act of 2008. These statutes and the related regulations ban from the market consumer products that fail to comply with applicable product safety laws, regulations, and standards. The CPSC has the authority to require the recall, repair, replacement or refund of any such banned products or products that otherwise create a substantial risk of injury and may seek penalties for regulatory noncompliance under certain circumstances. CPSC regulations also require manufacturers of consumer products to report to the CPSC certain types of information regarding products that fail to comply with applicable regulations. Certain state laws also address the safety of consumer products, and mandate reporting requirements, and noncompliance may result in penalties or other regulatory action.

## Segments

Milk Makeup operates its business as a single operating and reportable segment. For more information regarding segment reporting, see the section titled "Milk's Management's Discussion and Analysis of Financial Condition and Results of Operations" contained elsewhere in this prospectus.

# Legal Proceedings

Milk Makeup is, from time to time, subject to, and is presently involved in, litigation and other proceedings. Milk Makeup believes that there are no pending lawsuits or claims that, individually or in the aggregate, may have a material adverse effect on the business, financial condition or results of operations.

A lawsuit was commenced in New York state court on June 27, 2016, captioned Joseph v. Rassi, et al., Case No. 510914/2016 (N.Y. Sup. Ct. Oct. 6, 2016) in which the plaintiff has asserted claims against founders Mazdack Rassi, Erez Shternlicht and Moishe Mana, as well as against Legs Media LLC, Milk Agency, LLC, Milk Makeup Holdings, LLC, Milk Makeup Management, LLC, Milk Studios, LLC, Milk and Scott Sassa. Plaintiff alleges that Rassi, Shternlicht, and Mana breached the duty they owed to Legs Media by misappropriating its "corporate opportunity" related to the Milk Makeup concept for their own benefit. There is a parallel proceeding in Delaware Court of Chancery, captioned Mana v. Joseph, Civil Action No. 12715 (Del. Ch. Sept. 2, 2016) in which Rassi, Mana, Shternlicht, Legs Media, LLC, Milk Studios, LLC, Milk Agency, LLC have asserted various claims against Joseph and, among other things, are seeking declaratory judgment that Joseph has no ownership interest in Milk Studios, LLC or Milk. The Delaware litigation is currently stayed pending developments in the New York litigation. On April 13, 2022, Joseph filed a Motion for Injunctive Relief and to Compel Emergency Discovery seeking an order directing the defendants to produce certain documents related to the Milk Transaction and enjoining the parties to the Milk Transaction from completing the Milk Transaction until twenty-one (21) days after the defendants produce requested documents, allegedly to provide Joseph with sufficient time to determine whether to seek additional relief, including potentially a permanent injunction. Plaintiff's application for an order to show cause was rejected, for failure to pay the requisite fee to the court, before the motion was heard. It was never refiled, and has now been obviated by the consummation of the Business Combination.

Although Milk's management believes these allegations are without merit and the possibility of a material impact on its financial conditions or results of operation is remote, and Milk intends to defend vigorously against such allegations, any adverse determination against the founders, Milk or its affiliates in these proceedings, or even the allegations contained in the claims, regardless of whether they are ultimately found to be without merit, may result in distractions to management, reputational harm, injunctive relief, settlement costs, damages and/or defense costs that could adversely affect our business operations and financial condition. Because Milk's management has concluded that an adverse outcome in this litigation is remote at this time, it has not established a contingency reserve in its financial statements with respect to such litigation in accordance with applicable GAAP accounting standards.

Additionally, certain founders of Milk have agreed, pursuant to an amended and restated founder support and indemnification agreement, dated January 24, 2019, subject to the terms and conditions thereto, to provide indemnification to Milk and its representatives for losses that arise from (i) any claims brought by or on behalf of any purported current or former holder of equity or rights in Milk or its affiliates arising out of facts and circumstances in existence prior to December 23, 2016, (ii) any claims against Milk by or on behalf of any Milk affiliates arising out of facts and circumstances in existence prior to December 23, 2016, and (iii) Milk's maintenance and administration of benefit plans. The indemnification agreement would cover potential losses related to the previously disclosed outstanding litigation related to "corporate opportunity."



## INFORMATION ABOUT WALDENCAST

Unless the context otherwise requires, all references in this section to "we," "our," "us," the "company," or "Waldencast" generally refer to Waldencast plc.

# General

Founded by Michel Brousset and Hind Sebti, our ambition is to build a global best-in-class beauty and wellness operating platform by developing, acquiring, accelerating, and scaling conscious, high-growth purpose-driven brands. Our vision is fundamentally underpinned by our brand-led business model that ensures proximity to our customers, business agility and market responsiveness, while maintaining each brand's distinct DNA. The first step in realizing our vision was the business combination with Obagi and Milk. As part of the Waldencast platform, our brands will benefit from the operational scale of a multi-brand platform; the expertise in managing global beauty brands at scale; a balanced portfolio to mitigate category fluctuations; asset light efficiency; and the market responsiveness and speed of entrepreneurial indie brands.

We were incorporated on December 8, 2020 as a Cayman Islands exempted company and a blank check company solely for the purpose of effecting the Business Combination, which was consummated on July 27, 2022. On July 26, 2022, with the approval of our shareholders, and in accordance with the Cayman Act, the Jersey Companies Law and our Constitutional Document, we effected the Domestication, pursuant to which our jurisdiction of incorporation was changed from the Cayman Islands to Jersey and our name was changed from Waldencast Acquisition Corp. to Waldencast plc.

### Facilities

Our executive offices are at 10 Bank Street, Suite 560, White Plains, NY 10606. The cost for this space is included in the \$0.01 million per month fee that we pay an affiliate of the Sponsor for office space, administrative and support services. We consider our current office space adequate for our current operations.

## Employees

We currently have two officers and intend to add full-time employees as necessary. Members of our management team are not obligated to devote any specific number of hours to our matters but they intend to devote as much of their time as they deem necessary to our affairs. Mr. Brousset will spend on average at least 90% of his monthly average working time providing services to us and Ms. Sebti will spend on average at least 80% of her monthly average working time providing services to us, with their remaining monthly average working time spent providing services to Waldencast Ventures.

#### Competition

There is significant competition from Obagi's and Milk's competitors. We cannot assure you that we have the resources or ability to compete effectively. Information regarding our competition is set forth in the sections entitled "Information about Obagi— Competition" and "Information about Milk—Competition."

#### Legal Proceedings

On February 17, 2022, we received a demand on behalf of purported shareholder Pedro Petersen (the "Petersen Demand"). In addition, on March 10, 2022, we received a demand on behalf of purported shareholder Matthew Whitfield (the "Whitfield Demand"). On March 16, 2022, we received a demand on behalf of purported shareholder Jeffrey D. Justice, II (the "Justice Demand" and, together with the Petersen Demand and the Whitfield Demand, the "Demands"). The Demands allege the proxy statement/prospectus forming part of the registration statement on Form F-4 that we filed with the SEC on February 14, 2022 omits material information or contains disclosure deficiencies that prejudice our shareholders' ability to make a fully informed decision with respect to the Business Combination. The Demands request that Waldencast disseminate additional disclosures promptly or prior to the shareholder vote with respect to the proposed Business Combination. We believe these claims lack merit. Additional information regarding our legal proceedings is set forth in the sections entitled "*Information about Obagi—Legal Proceedings*" and "*Information about Milk—Legal Proceedings*."

## MANAGEMENT

The following table sets forth the names, ages and positions of our current directors and executive officers:

Name	Age	Position
Executive Officers/Directors		
Michel Brousset	50	Chief Executive Officer and Class III Director
Hind Sebti	42	Chief Growth Officer and Chief Operating Officer
Non-Employee Directors		
Felipe Dutra	57	Executive Chairman and Class III Director
Cristiano Souza	48	Class II Director
Sarah Brown	59	Class I Director
Juliette Hickman	48	Class II Director
Lindsay Pattison	49	Class I Director
Zack Werner	33	Class I Director
Simon Dai	30	Class III Director
Aaron Chatterley	56	Class II Director

#### **Executive Officers**

Michel Brousset has served as a director on our Board and our Chief Executive Officer since January 2021. Mr. Brousset has more than 25 years of experience leading, operating and building global brands at L'Oréal (PAR: OR) and Procter & Gamble (NYSE: PG) where he worked to launch and build iconic brands across multiple geographies. Most recently, Mr. Brousset founded Waldencast Ventures LP ("Waldencast Ventures"), a holding company and investment vehicle, in 2019 and has been the Chief Executive Officer since its inception. Waldencast Ventures partners with, creates, incubates and accelerates next-generation and early-stage beauty and wellness brands. Mr. Brousset has led investments in the current and former Waldencast Ventures portfolio companies.

Prior to founding Waldencast Ventures, Mr. Brousset was the Group President of L'Oréal's Consumer Products Division in North America from July 2016 to April 2019. In this role, Mr. Brousset managed each of the Presidents of key L'Oréal brands and the Presidents and cross-functional teams of L'Oréal Canada CPD and L'Oréal Caribe, as well as the heads of supply chain, finance, human resources ("HR"), information technology ("IT"), legal, research and development ("R&D") and consumer and market intelligence ("CMI"). As the Group President of L'Oréal's Consumer Products Division in North America, Mr. Brousset led multiple strategic initiatives and acquisitions.

Additionally, Mr. Brousset was the Chief Executive Officer and Managing Director of L'Oréal U.K. & Ireland between July 2013 and July 2016, where he managed a broad portfolio of brands and all the divisions of L'Oréal for the U.K. and Ireland. In addition, he managed across all functional areas including supply chain, finance, HR, IT, CMI, legal and regulatory. Mr. Brousset also spent nearly 14 years at Procter & Gamble in various marketing and brand management roles across North America and Western Europe.

Mr. Brousset currently serves as Chairman of the board of directors of Kjaer Weis and as a member of the board of directors of several Waldencast Ventures portfolio companies. Our Board has implemented guidelines, pursuant to which, unless and until we and Waldencast Ventures merge or otherwise become affiliated entities, Mr. Brousset will spend on average at least 90% of his monthly average working time providing services to us, such that a maximum of 10% may be spent to provide services to Waldencast Ventures. Mr. Brousset holds a B.S. in Economics from the Universidad del Pacífico in Peru and an M.B.A. from the University of North Carolina – Kenan-Flagler Business School.



Hind Sebti has served as our Chief Operating Officer since February 2021 and Chief Growth Officer since July 2022. Ms. Sebti has more than 20 years of experience leading and managing beauty brands across multiple categories and stages during her tenures at L'Oréal (PAR: OR) and Procter & Gamble (NYSE: PG). Ms. Sebti co-founded Waldencast Ventures alongside Mr. Brousset in 2019. Ms. Sebti brings in-depth knowledge and understanding of the beauty industry as well as consumer insights to identify and invest in the next-generation beauty brands. Importantly, Ms. Sebti plays a key role in helping portfolio brands scale, leveraging her extensive multi-category and brand management experience. Since January 2020, Ms. Sebti has also served as Chief Executive Officer of Waldencast Brands, a subsidiary of Waldencast Ventures, to incubate and commercialize new brands. Specifically, Ms. Sebti leads the brand creation process, with a focus on creative and operational optimization, through all stages from conception and product development to go-to-market strategy. Our Board has implemented guidelines, pursuant to which, unless and until we and Waldencast Ventures merge or otherwise become affiliated entities, Ms. Sebti will spend on average at least 80% of her monthly average working time providing services to us, such that a maximum of 20% may be spent to provide services to Waldencast Ventures.

Prior to Waldencast Ventures, Ms. Sebti held various leadership positions at L'Oréal from April 2013 to December 2018. She was the General Manager for Maybelline and Essie in the United Kingdom from July 2017 to December 2018. She also held the position of General Manager of professional haircare brands Redken, Pureology and Mizani from September 2015 to July 2017, where she focused on digitalization and consumer centricity to drive growth. Ms. Sebti began her tenure at L'Oréal as the Marketing Director of L'Oréal Paris and Consumer Division Category Director. Prior to L'Oréal, Ms. Sebti held various Business Leader and Brand Manager positions at Procter & Gamble in the U.K., Ireland and France across brands such as Olay Skin Care and Gillette Venus from January 2002 to March 2013. Ms. Sebti serves as a member of the board of directors of Cosmetic Executive Women U.K. and holds a Master's Degree in Industrial Engineering from The National Institute of Applied Science of Lyon.

# **Non-Employee Directors**

Felipe Dutra has served as a director on our Board since January 2021 and the Executive Chairman of our Board since July 2022. Mr. Dutra served as the Chief Financial Officer at Anheuser-Busch InBev (Euronext: ABI) (NYSE: BUD) (MEXBOL: ANB) (JSE: ANH) from January 2005 to April 2020. As CFO of AmBev, Mr. Dutra led large-scale acquisitions with transaction values exceeding \$100.0 billion, as well as numerous buyouts of smaller breweries, and oversaw the initial public offering of Budweiser APAC (HKG: 1876) on the Hong Kong Stock Exchange. In addition to serving as the Chief Financial Officer, Mr. Dutra also served as the Chief Technology Officer from 2014 until 2020 to lead the company's adoption of digital technology and implementation of data analytics. In this capacity, Mr. Dutra drove the creation of AB InBev's technology function by building capabilities to enable digital transformation while creating a network of service centers globally.

Mr. Dutra started his career at Aracruz Celulose, a Brazilian manufacturer of pulp and paper products. Mr. Dutra served as a member of the board of directors of AmBev (BOVESPA: ABEV) (NYSE: ABEV) from January 2005 to March 2021 and as a member of the board of directors of Grupo Modelo from December 2010 to June 2013 and Budweiser APAC from September 2019 to June 2020. He holds a degree in Economics from Candido Mendes University and an M.B.A. from Universidade de São Paulo in Brazil.

Cristiano Souza has served as a director on our Board since January 2021. Mr. Souza is a senior partner at Dynamo Capital LLP ("DCL"). Based out of the United Kingdom, DCL is the investment advisor of the Dynamo Fund, an investment fund focused on long-term equity investments. In addition to providing capital, DCL also collaborates with portfolio companies to help find ways to add and maximize value over time.

Mr. Souza is also a partner at Dynamo Administração de Recursos ("DAR"), a Brazilian investment manager established in 1993 focused on long-term equity investments in Brazil. Mr. Souza joined DAR in 1994 and was involved in its investing activities until 2014 when he relocated to the United Kingdom to focus on the investment advisory of Dynamo Fund. Mr. Souza holds a Bachelor's degree in Economics from Candido Mendes University in Rio de Janeiro.

Aaron Chatterley has served as an independent director on our Board since December 2021. Mr. Chatterley founded the web development company SP New Media in 1996, where he served as the Chief Executive Officer until selling the company in 2000. In 2005, Mr. Chatterley co-founded the online beauty retailer, feelunique, where he served as the Chief Executive Officer until April 2014. Mr. Chatterley led the partial sale of feelunique to Palamon Capital Partners in December 2012, as well as the sale of feelunique to LVMH/Sephora in September 2021. In addition, since 2016 Mr. Chatterley has served as a Non-Executive Director of Digital Jersey, an economic development agency, and currently serves as an audit and risk committee member. Mr. Chatterley also serves as an Ambassador for The Prince's Trust Women Supporting Women, a youth charity organization.

Sarah Brown has served as an independent director on our Board since March 2021. Ms. Brown's work brings together the worlds of business, philanthropy, non-profit activism, and youth campaigning. She is the Chair of Theirworld, a global children's charity dedicated to ending the global education crisis. She also serves as the Executive Chair of the Global Business Coalition for Education. She is the Chief Executive Officer of the Office of Gordon and Sarah Brown established in 2010 after Gordon Brown's premiership ended in the U.K. Ms. Brown also serves as a Non-Executive Director of Harrods Group Holdings Ltd. Ms. Brown is the author of Behind the Black Door, a personal memoir. She holds a Bachelor's of Science degree in Psychology from the University of Bristol. Ms. Brown was awarded fellowship from the Royal College of Obstetricians and Gynecologists and of the Royal College of Pediatrics and Child Health.

Juliette Hickman has served as an independent director on our Board since March 2021. Ms. Hickman is a former investment analyst and investor at Capital World Investors, part of The Capital Group Companies. She joined The Capital Group in 1998 and held the role of investment analyst and investor initially focusing on the Global Beverage industry until 2020. Ms. Hickman has served as an independent director for Montanya Distillers since 2019 and an independent director for Keurig Dr. Pepper since January 2021. Ms. Hickman holds a Bachelor's of Arts degree in Politics and Public Administration from the Nottingham Trent University.

Lindsay Pattison has served as an independent director on our Board since March 2021. Ms. Pattison has years of experience in the fields of marketing, advertising and business-transformation. She was appointed in 2018 as the global Chief Client Officer at WPP PLC, a leading marketing services organization. Previously, Ms. Pattison was GroupM's, and then WPP's, Chief Transformation Officer. She was the Global Chief Executive Officer of Maxus, a WPP media agency, from 2014 until 2021. Her experience also includes roles at Young and Rubicam and PHD Media, as well as a client-side role with Sony Ericsson. She serves on the board of directors at the communications company Chime Ltd and at the international design agency Design Bridge. She served twice on the WEF Global Agenda Council on the Future of Media. As a passionate and vocal campaigner for gender equality, she launched 'Walk the Talk,' an initiative to help senior women at Maxus to thrive and make progress in their careers - a program now adopted globally by WPP. She sits on WPP's Inclusion Council and Risk Committee. Ms. Pattison holds a Bachelor's of Arts in English Literature from the University of Stirling and completed the TLC Leaders Program, a leadership course delivered by members of the faculty of Harvard Business School.

Zack Werner has served as an independent director on our Board since March 2021. Mr. Werner founded The Maze Group in 2016, a highly technical strategic consultancy focused on data architecture and driving growth through digital marketing. Maze partners with private equity owned and public clients such as LVMH, HelloFresh, JC Penney, General Electric, and Pat McGrath Labs to optimize customer acquisition, conversion rate, and retention as well as provide strategies around technology platform and infrastructure transformation. The Maze Group also partners with private equity clients to co-invest in consumer companies. Mr. Werner also started his career at Universal Music Group from 2011 until 2013, where he focused on digital distribution deals, customer relationship management and integrated marketing systems. In addition, in 2017, Mr. Werner became an advisor for Stadium Goods, a sneaker and streetwear marketplace, to oversee e-commerce and growth.

Simon Dai has served as a director on our Board since the consummation of the Business Combination. Mr. Dai has served on the board of directors of Obagi since September 2019, including as its Chairman since July 2020, and has led several investments in the healthcare space. Since January 2020, Mr. Dai has served as the Co-Chairman and Chief Executive Officer of Presbia PLC, a medical device company focused on the development of the presbyopia-correcting lens, an innovative solution for the common age-related loss of the ability to read or focus on near objects. He also co-founded Oxford MEStar in October 2013, a spin-out company from the Institute of Biomedical Engineering of Oxford University specializing in automation solution, serving as its Chief Executive Officer from October 2016 until August 2020. Previously, Mr. Dai focused on impact investing at Bill & Melinda Gates Foundation, where he was a Liaison Officer based in Ethiopia. Mr. Dai received a BA in Sociology from Manchester University, an MSc. in Finance from the London School of Economics and an MBA from the UCLA Anderson School of Management.

Mr. Dai has been appointed to our Board by Cedarwalk pursuant to the Investor Rights Agreement. For additional information regarding the Investor Rights Agreement, see the section entitled "Certain Relationships and Related Party Transactions—Obagi—Obagi China Distribution—Investor Rights Agreement."

#### **Family Relationships**

There are no family relationships between any of our executive officers and directors.

# **Corporate Governance**

#### Composition of the Board of Directors

Our business and affairs are managed under the direction of our Board. As of the date of this prospectus, our Board consists of nine directors. Subject to the terms of the Investor Rights Agreement, our Constitutional Document provides that the number of directors on our Board will be fixed by our Board.

When considering whether directors and director nominees have the experience, qualifications, attributes and skills, taken as a whole, to enable our Board to satisfy its oversight responsibilities effectively in light of its business and structure, our Board focuses primarily on each person's background and experience in order to provide an appropriate mix of experience and skills relevant to the size and nature of the business.

Pursuant to our Investor Rights Agreement with Cedarwalk, the Sponsor and CWC Skincare Ltd., the guarantor of Cedarwalk's obligation thereunder, we have agreed to take all necessary action to cause our Board to be comprised of one director nominated by Cedarwalk for as long as Cedarwalk owns 5% of our then outstanding common stock. Mr. Simon Dai has been elected as the initial director nominee of Cedarwalk, and serves as a Class II director. See the section entitled *"Certain Relationships and Related Party Transactions—Obagi—Obagi China Distribution—Investor Rights Agreement."* 

# **Classified Board of Directors**

In accordance with the terms of our Constitutional Document, our Board may consist of no less than five, but no more than 15 natural persons, such number to be set by the Board by resolution from time to time. Our Board is divided into classes of directors that will serve staggered three-year terms. At each annual meeting of stockholders, a class of directors will be elected for a three-year term to succeed the same class whose term is then expiring. As a result, only one class of directors will be elected at each annual meeting of our stockholders, with the other classes continuing for the remainder of their respective three-year terms. Our Board is divided among the three classes as follows:

- the Class I directors, which are Lindsay Pattison, Zack Werner and Sarah Brown, and their terms will expire at the first annual meeting of stockholders to be held after the consummation of the Business Combination;
- the Class II directors, which are Aaron Chatterley, Juliette Hickman and Cristiano Souza, and their terms will expire at the second annual meeting of stockholders to be held after the consummation of the Business Combination; and
- the Class III directors, which are Michel Brousset, Felipe Dutra and Simon Dai, and their terms will expire at the third annual meeting of stockholders to be held after the consummation of the Business Combination.



Each director's term will continue until the election and qualification of his or her successor, or his or her earlier death, resignation or removal. Any increase or decrease in the number of directors will be distributed among the three classes so that, as nearly as possible, each class will consist of one-third of the directors. This classification of our Board may have the effect of delaying or preventing changes in control our company.

## **Director Independence**

As a result of our common stock being listed on the Nasdaq, we are required to comply with the applicable rules of the exchange in determining whether a director is independent. We believe that each of Ms. Sarah Brown, Ms. Juliette Hickman, Ms. Lindsay Pattison, Mr. Zack Werner and Mr. Aaron Chatterley qualifies as "independent" as defined under the applicable Nasdaq rules.

## Foreign Private Issuer Status

We are domesticated as a public limited company under the laws of Jersey. We report under the Exchange Act as a non-U.S. company with foreign private issuer status. Under Rule 405 of the Securities Act, the determination of foreign private issuer status is made annually on the last business day of an issuer's most recently completed second fiscal quarter and, accordingly, we will make our next determination on June 30, 2023. For so long as we qualify as a foreign private issuer, we will be exempt from certain provisions of the Exchange Act that are applicable to U.S. domestic public companies, including:

- the sections of the Exchange Act requiring insiders to file public reports of their stock ownership and trading activities and imposing liability for insiders who profit from trades made within a short period of time;
- the sections of the Exchange Act regulating the solicitation of proxies, consents or authorizations in respect of a security registered under the Exchange Act;
- the rules under the Exchange Act requiring the filing with the SEC of an annual report on Form 10-K (although we will file annual reports on a corresponding form for foreign private issuers), quarterly reports on Form 10-Q containing unaudited financial and other specified information (although we will file semi-annual financial information on a current reporting form for foreign private issuers), or current reports on Form 8-K, upon the occurrence of specified significant events; and
- Regulation Fair Disclosure or Regulation FD, which regulates selective disclosure of material non-public information by issuers.

Accordingly, there may be less publicly available information concerning our business than there would be if we were a U.S. public company. Additionally, certain accommodations in the Nasdaq corporate governance standards allow foreign private issuers, such as us, to follow "home country" corporate governance practices in lieu of the otherwise applicable corporate governance standards. We do not currently rely on any "home country" corporate governance practices in lieu of the otherwise applicable corporate governance standards.

## **Committees of the Board of Directors**

Our Board directs the management of our business and affairs, as provided by Jersey law, and conducts its business through meetings of our Board and standing committees. We have three standing committees — an audit committee, a compensation committee and a nominating and governance committee.

In addition, from time to time, special committees may be established under the direction of our Board when it deems it necessary or advisable to address specific issues. Copies of the charters for each committee are available on our website, waldencast.com, as required by applicable SEC and Nasdaq rules. The information on or available through our website is not deemed incorporated in this prospectus and does not form part of this prospectus.

## Audit Committee

The audit committee's responsibilities include, among other things:

- assisting board oversight of (1) the integrity of our financial statements, (2) our compliance with legal and regulatory requirements, (3) our independent auditor's qualifications and independence and (4) the performance of our internal audit function and independent auditors;
- the appointment, compensation, retention, replacement and oversight of the work of the independent auditors and any other independent registered public
  accounting firm engaged by us;
- pre-approving all audit and non-audit services to be provided by the independent auditors or any other registered public accounting firm engaged by us, and
  establishing pre-approval policies and procedures;
- reviewing and discussing with the independent auditors all relationships the auditors have with us in order to evaluate their continued independence;
- monitoring compliance by the independent auditors with the audit partner rotation requirements contained in applicable laws and regulations;
- monitoring our compliance with the employee conflict of interest requirements contained in applicable laws and regulations;
- obtaining and reviewing a report from the independent auditors describing (1) all critical accounting policies and practices to be used; (2) any critical audit matters arising from the current period audit; (3) all alternative treatments of financial information that have been discussed by the independent auditors and management, ramifications of the use of such alternative disclosures and treatments, and the treatment preferred by the independent auditors; (4) all other material written communications between the independent auditors and management, such as any management letter and any schedule of unadjusted audit differences; and (5) any material financial arrangements which do not appear on our financial statements;
- reviewing the adequacy and effectiveness of our accounting and internal control policies and procedures on a regular basis;
- obtaining and reviewing a report, at least annually, from our management, attested to by the independent auditors, assessing the effectiveness of our internal control over financial reporting and stating management's responsibility for establishing and maintaining adequate internal control over financial reporting prior to its inclusion in our Annual Report on Form 20-F or Form 10-K, as applicable;
- meeting to review and discuss our annual audited financial statements and quarterly financial statements with management and the independent auditor, including reviewing our specific disclosures under the section entitled "Waldencast's Management's Discussion and Analysis of Financial Condition and Results of Operations";
- reviewing and approving any related party transaction required to be disclosed pursuant to Item 404 of Regulation S-K promulgated by the SEC prior to us
  entering into such transaction; and
- reviewing with our legal advisors, when appropriate, any legal, regulatory matters, including any matters (i) that may have a material impact on our financial statements and (ii) involving potential or ongoing material violations of law or breaches of fiduciary duty by us or any of our directors, officers, employees, or agents or breaches of fiduciary duty to us.

The audit committee consists of Juliette Hickman, Sarah Brown and Zack Werner, with Juliette Hickman serving as chair. Our Board has determined that each of the members of the audit committee qualifies as independent under the Nasdaq rules applicable to members of our Board generally and under the Nasdaq rules and Exchange Act Rule 10A-3 specific to audit committee members and that each of the members of the audit committee meets the requirements for financial sophistication under the applicable Nasdaq rules. In addition, our Board has determined that Juliette Hickman qualifies as an "audit committee financial expert," as such term is defined in Item 407(d)(5) of Regulation S-K.

# **Compensation Committee**

The functions of the compensation committee include:

- reviewing and approving on an annual basis the corporate goals and objectives relevant to our Chief Executive Officer's compensation, evaluating our Chief Executive Officer's performance in light of such goals and objectives and determining and approving the remuneration (if any) of our Chief Executive Officer based on such evaluation;
- reviewing and making recommendations to our Board with respect to the compensation, and any incentive-compensation and equity-based plans that are subject to board approval of all of our other officers;
- reviewing our executive compensation policies and plans;
- implementing and administering our incentive compensation equity-based remuneration plans;
- assisting management in complying with our proxy statement and annual report disclosure requirements;
- approving all special perquisites, special cash payments and other special compensation and benefit arrangements for our officers and employees;
- · producing a report on executive compensation to be included in our annual proxy statement; and
- reviewing, evaluating and recommending changes, if appropriate, to the remuneration for directors.

The compensation committee consists of Lindsay Pattison, Zack Warner and Juliette Hickman, with Lindsay Pattison serving as chair. Our Board has determined that each of the members of the compensation committee meets the independence requirements under Nasdaq and SEC rules. Our Board has determined that each member of this committee will also be a "non-employee director" within the meaning of Rule 16b-3 under the Exchange Act.

The composition and function of the compensation committee complies with all applicable requirements of the Sarbanes-Oxley Act and all applicable SEC rules and regulations. We will comply with future requirements to the extent they become applicable.

## Nominating and Corporate Governance Committee

The functions of the nominating and corporate governance committee include:

- identifying, screening and reviewing individuals qualified to serve as directors, consistent with criteria approved by our Board, and recommending to our Board candidates for nomination for appointment at the annual general meeting or to fill vacancies on our Board;
- developing and recommending to our Board, and overseeing implementation of, our corporate governance guidelines;
- coordinating and overseeing the annual evaluation of our Board, as whole, and management, and evaluating and reporting to our Board on the performance
  and effectiveness of our Board and each of our committees; and
- reviewing on a regular basis our overall corporate governance and recommending improvements as and when necessary.

The nominating and corporate governance committee consists of Sarah Brown, Zack Werner and Lindsay Pattison, with Sarah Brown serving as the chair. Our Board has determined that each of the members of the nominating and governance committee meet the independence requirements under Nasdaq and SEC rules.

The composition and function of the nominating and governance committee comply with all applicable requirements of the Sarbanes-Oxley Act and all applicable SEC rules and regulations. We will comply with future requirements to the extent they become applicable.

# **Code of Ethics**

We have a code of ethics and business conduct that applies to all of our directors, officers and employees. The code of ethics is available on our website, waldencast.com. The information on or available through our website is not deemed incorporated in this prospectus and does not form part of this prospectus. We intend to make any legally required disclosures regarding amendments to, or waivers of, the provisions of its code of ethics on our website rather than by filing a Current Report on Form 6-K.

# **Compensation Committee Interlocks and Insider Participation**

None of the members of the compensation committee is currently, or has been at any time, one of our officers or employees. None of our executive officers currently serves, or has served during the last year, as a member of the board of directors or compensation committee of any entity that has one or more executive officers serving as a member of our Board or compensation committee.

#### EXECUTIVE COMPENSATION

## Fiscal Year 2021 Executive Officer and Director Compensation

During the year ended on December 31, 2021, none of our directors or executive officers had received any cash compensation for services rendered us. Our directors and executive officers were reimbursed for any out-of-pocket expenses incurred in connection with activities on our behalf such as identifying potential target businesses and performing due diligence on suitable business combinations. As of December 31, 2021, our officers and directors and their affiliates were entitled to approximately \$1.5 million in reimbursable out-of-pocket expenses including repayment of amounts pursuant to Working Capital Loans.

As of the date of this prospectus, we are not party to any agreements with our directors or officers that provide for benefits upon termination of employment.

#### **Our 2022 Incentive Award Plan**

Our 2022 Incentive Award Plan (the "2022 Plan") became effective upon the consummation of the Business Combination. The purpose of the 2022 Plan is to provide an additional incentive to officers, employees, non-employee directors and consultants of us or our affiliates whose contributions are essential to our growth and success, in order to strengthen the commitment of such persons to us and our affiliates, motivate such persons to faithfully and diligently perform their responsibilities, and attract and retain competent and dedicated persons whose efforts will result in the long term growth and profitability of us and our affiliates.

This section summarizes certain principal features of the 2022 Plan.

#### Administration and Eligibility

Officers, employees, non-employee directors and consultants of us and our affiliates are eligible to receive awards under the 2022 Plan. The Board will administer the 2022 Plan unless they appoint a committee of directors to administer certain aspects of the 2022 Plan. The Board or committee administering the 2022 Plan is referred to herein as the "plan administrator." Subject to applicable laws and regulations, the plan administrator is authorized to delegate its administrative authority under the 2022 Plan to an officer of the Company or other individual or group.

The plan administrator will have the authority to exercise all powers either specifically granted under the 2022 Plan or necessary and advisable in the administration of the 2022 Plan, including, without limitation: (i) to select those eligible recipients who will be granted awards; (ii) to determine whether and to what extent awards are to be granted hereunder to participants; (iii) to determine the number of our ordinary shares or cash to be covered by each award; (iv) to determine the terms and conditions, not inconsistent with the terms of the 2022 Plan, of each award granted thereunder; (v) to determine the terms and conditions, not inconsistent with the terms of the 2022 Plan, which govern all written instruments evidencing awards; (vi) to determine the fair market value in accordance with the terms of the 2022 Plan; (vii) to determine the duration and purpose of leaves of absence which may be granted to a participant without constituting termination of the participant's employment or service for purposes of awards; (viii) to adopt, alter and repeal such administrative rules, guidelines and practices governing the 2022 Plan as it will from time to time deem advisable; (ix) to prescribe, amend and rescind rules and regulations relating to sub-plans established for the purpose of satisfying applicable foreign laws or qualifying for favorable tax treatment under applicable foreign laws, which rules and regulations may be set forth in an appendix or appendices to the 2022 Plan; and (x) to construe and interpret the terms and provisions of the 2022 Plan and any award issued under the 2022 Plan (and any award agreement relating thereto), and to otherwise supervise the administration of the 2022 Plan and to exercise all powers and authorities either specifically granted under the 2022 Plan or necessary and advisable in the administration of the 2022 Plan.



### Shares Available and Limitation on Awards

A maximum of 16,134,716 ordinary shares are reserved for issuance under the 2022 Plan (the "Share Reserve"); provided, however, that the Share Reserve will automatically increase on January 1st of each calendar year (each, an "Evergreen Date"), prior to the tenth anniversary of the Effective Date (as such term is defined in the 2022 Plan), in an amount equal to the lesser of (i) 3% of the total number of our ordinary shares issued and outstanding on the December 31st immediately preceding the applicable Evergreen Date and (ii) a number of our ordinary shares determined by the plan administrator, including zero. Up to the number of our ordinary shares reserved for issuance under the 2022 Plan as of the Effective Date may be granted as incentive stock options ("ISOs").

Our ordinary shares subject to an award under the 2022 Plan that remain unissued upon the cancellation, termination or expiration of the award will again become available for grant under the 2022 Plan. However, our ordinary shares that are exchanged by a participant or withheld by us as full or partial payment in connection with any award under the 2022 Plan, as well as any of our ordinary shares exchanged by a participant or withheld by us to satisfy the tax withholding obligations related to any award, will not be available for subsequent awards under the 2022 Plan. To the extent an award is paid or settled in cash, the number of our ordinary shares previously subject to the award will again be available for grants pursuant to the 2022 Plan. To the extent that an award can only be settled in cash, such award will not be counted against the total number of our ordinary shares available for grant under the 2022 Plan.

No non-employee director may be paid, issued, or granted in any one calendar year, equity awards (including any awards issued under the 2022 Plan) and any cash fees with respect to such calendar that, in the aggregate, exceed \$400,000 in total value (the value of which will be based on their grant date fair value of such equity awards for our financial reporting purposes).

#### Equitable Adjustments

The 2022 Plan provides that, in the event of a merger, consolidation, reclassification, recapitalization, spin-off, spin-out, repurchase, reorganization, special or extraordinary dividend, combination or exchange of shares, change in corporate structure or a similar corporate event affecting our ordinary shares (in each case, a "Change in Capitalization"), the plan administrator will make, in its sole discretion, an equitable substitution or proportionate adjustment in (i) the number of our ordinary shares reserved under the 2022 Plan, (ii) the kind and number of securities subject to, and the exercise price or base price of, any outstanding options and stock appreciation rights ("SARs") granted under the 2022 Plan, (iii) the kind, number and purchase price of ordinary shares, or the amount of cash or amount or type of property, subject to outstanding restricted stock, restricted stock units, stock bonuses and other share-based awards granted under the 2022 Plan and (iv) the performance goals and performance periods applicable to any awards granted under the 2022 Plan. The plan administrator will make other equitable substitutions or adjustments as it determines in its sole discretion.

In addition, in the event of a Change in Capitalization (including a change in control, as described below), the plan administrator may cancel any outstanding awards for the payment of cash or in-kind consideration. However, if the exercise price or base price of any outstanding award is equal to or greater than the fair market value of our ordinary shares, cash or other property covered by such award, the Board may cancel the award without the payment of any consideration to the holder.

#### Awards

Restricted stock units, which we refer to as "RSUs," and restricted stock may be granted under the 2022 Plan. The plan administrator will determine the purchase price, vesting schedule and performance objectives, if any, applicable to the grant of RSUs and restricted stock. If the restrictions, performance objectives or other conditions determined by the plan administrator are not satisfied, the RSUs and restricted stock will be forfeited. Subject to the provisions of the 2022 Plan and the applicable individual award agreement, the plan administrator may provide for the lapse of restrictions in installments or the acceleration or waiver of restrictions (in whole or part) under certain circumstances as set forth in the applicable individual award agreement, including the attainment of certain performance goals, a participant's termination of employment or service, or a participant's death or disability. The rights of RSU and restricted stock holders upon a termination of employment or service will be set forth in individual award agreements.



Unless the applicable award agreement provides otherwise, participants with restricted stock will generally have all of the rights of a shareholder during the restricted period, including the right to vote and receive dividends declared with respect to such restricted stock, provided that any dividends declared during the restricted period with respect to such restricted stock will generally only become payable if the underlying restricted stock vests. During the restricted period, participants with RSUs will generally not have any rights of a shareholder, but, if the applicable individual award agreement so provides, may be credited with dividend equivalent rights that will be paid at the time that our ordinary shares in respect of the related RSUs are delivered to the participant.

We may issue stock options under the 2022 Plan. Options granted under the 2022 Plan may be in the form of non-qualified options or "incentive stock options" within the meaning of Section 422 of the Code as set forth in the applicable individual option award agreement. Except as set forth in the applicable award agreement, the exercise price of all options granted under the 2022 Plan will be determined by the plan administrator, but in no event may the exercise price be less than 100% of the fair market value of our related ordinary shares on the date of grant. The maximum term of all stock options granted under the 2022 Plan will be determined by the plan administrator, but may not exceed eleven years. Each stock option will vest and become exercisable (including in the event of the optionee's termination of employment or service) at such time and subject to such terms and conditions as determined by the plan administrator in the applicable individual option agreement.

SARs may be granted under the 2022 Plan either alone or in conjunction with all or part of any option granted under the 2022 Plan. A free-standing SAR granted under the 2022 Plan entitles its holder to receive, at the time of exercise, an amount per share equal to the excess of the fair market value (at the date of exercise) of an ordinary share over the base price of the free-standing SAR. A SAR granted in conjunction with all or part of an option under the 2022 Plan entitles its holder to receive, at the time of exercise of the related option, an amount per share equal to the excess of the fair market value (at the date of exercise) of an ordinary share over the exercise price of the related option. Except as set forth in the applicable award agreement, each SAR will be granted with a base price that is not less than 100% of the fair market value of our related ordinary shares on the date of grant. The maximum term of all SARs granted under the 2022 Plan will be determined by the plan administrator, but may not exceed ten years. The plan administrator may determine to settle the exercise of a SAR in our ordinary shares, cash, or any combination thereof.

Each free-standing SAR will vest and become exercisable (including in the event of the SAR holder's termination of employment or service) at such time and subject to such terms and conditions as determined by the plan administrator in the applicable individual free-standing SAR agreement. SARs granted in conjunction with all or part of an option will be exercisable at such times and subject to all of the terms and conditions applicable to the related option.

Other stock-based awards, valued in whole or in part by reference to, or otherwise based on, our ordinary shares (including dividend equivalents) may be granted under the 2022 Plan. Any dividend or dividend equivalent awarded under the 2022 Plan will be subject to the same restrictions, conditions and risks of forfeiture as the underlying awards and will only become payable if the underlying awards vest. The plan administrator will determine the terms and conditions of such other stock-based awards, including the number of our ordinary shares to be granted pursuant to such other stock-based awards, the manner in which such other stockbased awards will be settled (e.g., in our ordinary shares or cash or other property), and the conditions to the vesting and payment of such other stock-based awards (including the achievement of performance objectives).

Bonuses payable in fully vested ordinary shares and awards that are payable solely in cash may also be granted under the 2022 Plan.

The plan administrator may grant equity-based awards and incentives under the 2022 Plan that are subject to the achievement of performance objectives selected by the plan administrator in its sole discretion, including, without limitation, one or more of the following business criteria: (i) earnings, including one or more of operating income, net operating income, earnings before or after taxes, earnings before or after interest, depreciation, amortization, adjusted EBITDA, economic earnings, or extraordinary or special items or book value per share (which may exclude nonrecurring items); (ii) pre-tax income or after-tax income; (iii) earnings per share (basic or diluted); (iv) operating profit; (v) revenue, revenue growth or rate of revenue growth; (vi) return on assets (gross or net), return on investment, return on capital, or return on equity; (vii) returns on sales or revenues; (viii) operating expenses; (ix) stock price appreciation; (x) cash flow, free cash flow, cash flow return on investment (discounted or otherwise), net cash provided by operations, or cash flow in excess of cost of capital; (xi) implementation or completion of critical projects or processes; (xii) cumulative earnings per share growth; (xiii) operating margin or profit margin; (xiv) stock price or total stockholder return; (xv) cost targets, reductions and savings, productivity and efficiencies; (xvi) strategic business criteria, consisting of one or more of business expansion, customer satisfaction, employee satisfaction, human resources management, supervision of litigation, and information technology goals, and goals relating to acquisitions, divestitures, joint ventures and similar transactions, and budget comparisons; (xvii) personal professional objectives, including any of the foregoing performance goals, the implementation of policies and plans, the negotiation of transactions; and (xviii) any combination of, or a specified increase in, any of the foregoing. However, non-employee directors may not be granted awards during any

The business criteria may be expressed in terms of attaining a specified level of the particular criteria or the attainment of a percentage increase or decrease in the particular criteria, and may be applied to us or any of our affiliates, or one of our divisions or strategic business units or a division or strategic business unit of any of our affiliates, or may be applied to our performance relative to a market index, a group of other companies or a combination thereof, all as determined by the plan administrator. The business criteria may also be subject to a threshold level of performance below which no payment will be made, levels of performance at which specified payments will be made, and a maximum level of performance above which no additional payment will be made. The plan administrator will have the authority to make equitable adjustments to the business criteria, as may be determined by the plan administrator in its sole discretion including, without limitation, in the event of acquisitions, dispositions or other corporate events.

#### **Certain Transactions**

In the event that a "change in control" (as such term is defined in the 2022 Plan) occurs, each award granted under the 2022 Plan will continue to operate in accordance with its terms, subject to adjustment (including, without limitation, assumption or conversion into equivalent awards of the acquirer's equity) as described above with respect to Changes in Capitalization.

Except as provided in the applicable award agreement, if (i) a change in control occurs and (ii) either (x) an outstanding award is not assumed or substituted in connection with such change in control or (y) an outstanding award is assumed or substituted in connection with such change in control and a participant's employment or service is terminated without cause or by the participant for good reason (if applicable) within 12 months following the change in control, then (i) any unvested or unexercisable portion of an award carrying a right to exercise will become fully vested and exercisable and (ii) the restrictions, deferral limitations, payment conditions and forfeiture conditions applicable to any other award granted under the 2022 Plan will lapse, the awards will vest in full and any performance conditions will be deemed to be achieved at target performance levels.

For purposes of the 2022 Plan, an outstanding award will be considered to be assumed or substituted for if, following the change in control, the award remains subject to the same terms and conditions that were applicable to the award immediately prior to the change in control except that, if the award related to our ordinary shares, the award instead confers the right to receive ordinary shares of the acquiring entity (or such other security or entity as may be determined by the plan administrator, in its sole discretion).

# Withholding Taxes

Each participant will be required to make arrangements satisfactory to the plan administrator regarding payment of an amount up to the maximum statutory rates in the participant's applicable jurisdictions with respect to any award granted under the 2022 Plan, as determined by us. We have the right, to the extent permitted by law, to deduct any such taxes from any payment of any kind otherwise due to the participant. With the approval of the plan administrator, the participant may satisfy the foregoing requirement by either electing to have us withhold from delivery of our ordinary shares, cash or other property, as applicable, or by delivering already owned unrestricted ordinary shares, in each case, having a value not exceeding the applicable taxes to be withheld and applied to the tax obligations. We may also use any other method of obtaining the necessary payment or proceeds, as permitted by law, to satisfy our withholding obligation with respect to any award.

### Amendment, Termination and Clawback Provisions

The 2022 Plan provides the Board with the authority to amend, alter or terminate the 2022 Plan, but no such action may adversely affect the rights of any participant with respect to outstanding awards without the participant's consent. The plan administrator may amend an award, prospectively or retroactively, but no such amendment may adversely affect the rights of any participant without the participant's consent. Shareholder approval of any such action will be obtained if required to comply with applicable law.

All awards will be subject to the provisions of any clawback policy implemented by us to the extent set forth in such clawback policy, and will be further subject to such deductions and clawbacks as may be required to be made pursuant to any law, government regulation or stock exchange listing requirement.

#### Term

No award will be granted pursuant to the 2022 Plan on or after the tenth anniversary of the effective date, but awards theretofore granted may extend beyond that date.

#### Transferability and Participant Payments

Until they are fully vested and/or exercisable, awards under the 2022 Plan are generally non-transferrable, subject to the plan administrator's consent, and are generally exercisable only by the participant. With regard to tax withholding, exercise price, and purchase price obligations arising in connection with awards under the 2022 Plan, generally the plan administrator may, in its discretion, accept cash, ordinary shares that meet specified conditions, or such other consideration as it deems suitable.

# CERTAIN RELATIONSHIPS AND RELATED PARTY TRANSACTIONS

## Waldencast

#### **Founder Shares**

In January 2021, the Sponsor purchased 7,187,500 Class B ordinary shares for an aggregate purchase price of \$0.025 million, or approximately \$0.003 per founder share. In February 2021, the Sponsor transferred 20,000 Class B ordinary shares to each of the Investor Directors, who are our independent directors, resulting in the Sponsor holding 7,107,500 Class B ordinary shares. In March 2021, we effected a share capitalization resulting in the Sponsor holding an aggregate of \$,545,000 Class B ordinary shares. As such, the Sponsor and the Investor Directors collectively owned 20% of our issued and outstanding shares upon consummation of our initial public offering.

These founder shares are identical to our Class A ordinary shares included in the units sold in our initial public offering, except that (i) only the holders of the founder shares have the right to vote on the election of directors prior to the initial business combination, (ii) the founder shares are subject to certain transfer restrictions, (iii) the holders of the founder shares have agreed pursuant to a letter agreement to waive (x) their redemption rights with respect to the founder shares and public shares held by them in connection with the completion of a business combination, (y) their redemption rights with respect to any founder shares and public shares held by them in connection with a shareholder vote to amend our Cayman constitutional documents (A) to modify the substance or timing of our obligation to allow redemption in connection with our initial business combination or to redeem 100% of our public shares if we do not complete our initial business combination by March 18, 2023, or (B) with respect to any other provision relating to shareholders' rights or pre-initial business combination by March 18, 2023, (iv) the founder shares are automatically convertible into Class A ordinary shares at the time of the initial business combination and (v) the founder shares are entitled to registration rights.

In connection with the Business Combination, upon the Domestication, 8,625,000 founder shares converted automatically, on a one-for-one basis, into one Class A ordinary share.

## **Private Placement Warrants**

Simultaneously with the consummation of our initial public offering, the Sponsor purchased 5,933,333 private placement warrants at a purchase price of \$1.50 per private placement warrant, or \$8.9 million in the aggregate. Each private placement warrant entitles the holder to purchase one Class A ordinary share for \$11.50 per share. The private placement warrants may not be redeemed by us so long as they are held by the Sponsor or its permitted transferees. If the private placement warrants are held by holders other than the Sponsor or its permitted transferees, the private placement warrants will be redeemable by us and exercisable by the holders on the same basis as the warrants included in the units that were sold as part of our initial public offering. The Sponsor, or its permitted transferees, has the option to exercise the private placement warrants on a cashless basis.

The private placement warrants are identical to the warrants included in the units sold in our initial public offering except that the private placement warrants: (i) are not redeemable by us, (ii) may be exercised for cash or on a cashless basis so long as they are held by the Sponsor or any of its permitted transferees and (iii) are entitled to registration rights (including the ordinary shares issuable upon exercise of the private placement warrants). Additionally, the purchasers have agreed not to transfer, assign or sell any of the private placement warrants, including our Class A ordinary shares issuable upon exercise of the private placement warrants (except to certain permitted transferees), until 30 days after the completion of our initial business combination.

In connection with the Business Combination, upon the Domestication, each of the 5,933,333 private placement warrants converted automatically into a warrant to acquire one Class A ordinary share pursuant to the Warrant Agreement.

# **Registration Rights**

The holders of the founder shares, private placement warrants, (and any Class A ordinary shares issuable upon (i) the exercise of the private placement warrants and (ii) the conversion of the founder shares) are entitled to registration rights pursuant to a registration rights agreement dated March 15, 2021 (the "Legacy Registration Rights Agreement") requiring us to register such securities for resale (in the case of the founder shares, only after conversion to our Class A ordinary shares). The holders of these securities are entitled to make up to three demands, excluding short form demands, that we register such securities. In addition, the holders have certain "piggy-back" registration rights with respect to registration statements filed subsequent to the completion of our initial business combination and rights to require us to register for resale such securities pursuant to Rule 415 under the Securities Act. We will bear the expenses incurred in connection with the filing of any such registration statements.



We, the Sponsor, the members of the Sponsor and certain of our shareholders, Obagi and Milk and certain of their respective affiliates entered into an amended and restated registration rights agreement, dated July 27, 2022 (the "Registration Rights Agreement"), pursuant to which we agreed to register for resale, pursuant to Rule 415 under the Securities Act, certain of our Class A ordinary shares and our warrants that are held by the parties thereto from time to time, subject to the restrictions on transfer therein. The Registration Rights Agreement amended and restated the Legacy Registration Rights Agreement and terminates with respect to any party thereto, on the date that such party no longer holds any Registrable Securities (as defined therein).

### **Related Party Note and Advances**

On January 12, 2021, we issued a promissory note to the Sponsor, pursuant to which we could borrow an aggregate principal amount of \$300,000. The note was non-interest bearing and payable on the completion of the initial public offering. There were no borrowings outstanding under the note at the closing of the initial public offering.

On August 18, 2021, we issued a promissory note to the Sponsor, pursuant to which we could borrow up to an aggregate principal amount of \$1,500,000 from the Sponsor (the "Working Capital Promissory Note"). The note was non-interest bearing, unsecured and due and payable in full on the earlier of (x) March 18, 2023 and (y) the date we consummate our initial business combination. On October 28, 2021, we drew down the entire available balance of the Working Capital Promissory Note and the Sponsor deposited \$1,500,000 in our operating bank account. As of July 27, 2022, we had a total aggregate principal amount of \$1,500,000in outstanding borrowings under the Convertible Working Capital Note. In connection with the closing of Business Combination, the Sponsor elected to convert \$1,500,000 of the Convertible Working Capital Note balance into warrants at a price of \$1.50 per warrant for a total of 1,000,000 warrants (the "Working Capital Warrants"). The Working Capital Warrants issuance was exempt from registration pursuant to Section 4(a)(2) of the Securities Act, and Rule 506 of Regulation D promulgated thereunder. Borrowings under the Convertible Working Capital Note are no longer available.

In addition, we issued the following working capital promissory notes to the Sponsor (i) the May Working Capital Note and (ii) the July Working Capital Note, in each case, for working capital purposes. As of July 27, 2022, we had a total aggregate principal amount of \$1,050,000 in outstanding borrowings under the Non-Convertible Working Capital Notes. In connection with the closing of Business Combination, the aggregate outstanding balance under the Non-Convertible Working Capital Notes are no longer available.

### Administrative Services Agreement

We entered into an agreement whereby, commencing on March 15, 2021, through the earlier of the consummation of a business combination or our liquidation, we agreed to pay the Sponsor a monthly fee of \$0.01 million for office space, administrative, financial and support services. We incurred approximately \$160,000 in administrative expenses under the agreement through June 30, 2022, but ceased to incur these fees following the completion of the Business Combination.

### Waiver and Agreement

In connection with the consummation of the Business Combination, we waived certain provisions of the Letter Agreement and certain other agreements related thereto (collectively, the "Waiver"), with respect to any securities held by an Insider (as defined in the Letter Agreement) as of or immediately following the closing of the Business Combination (the "Lock-Up Securities") that would disallow a pledge by such Insider of the Lock-up Securities in connection with a transaction for the purpose of financing such Insider's payment obligations owed in connection with the closing of the Business Combination.

In connection with such Waiver, we entered into that certain Waiver and Agreement, dated as of July 25, 2022, by and between us and Burwell (the "Waiver and Agreement"), to permit (i) a pledge by Burwell of its Lock-Up Securities to be used as a portion of the collateral under a loan to finance Burwell's payment obligations under the Sponsor Forward Purchase Agreement in connection with the closing of the Business Combination and (ii) following an event of default and exercise of remedies by the lender, or collateral agent or other representative of such lender, in accordance with the definitive documentation governing the loan, foreclosure on, or a sale, assignment, transfer or other disposition of, the Lock-Up Securities. Pursuant to the terms of the Waiver and Agreement, in the event of a foreclosure, any such lenders or a collateral agent or other representative of such lenders, will be required to execute a joinder to the Letter Agreement pursuant to which they will be bound by the transfer restrictions of the Lock-Up Securities in the Letter Agreement (as modified by the Waiver and Agreement) for the duration of such agreement. We also agreed to provide any such lender, or collateral agent or other representative of such lender generative of such lender, with customary registration rights in the event of default, foreclosure or other exercise of remedies following the respective Lock-Up Periods (as defined in the Letter Agreement).

The foregoing description of the Waiver and Agreement and the transactions contemplated thereby is not complete and is subject to and qualified in its entirety by reference thereto, a copy of which is filed as Exhibit 10.31 to the registration statement of which this prospectus forms a part and the terms of which are incorporated by reference herein.

## Indemnification Agreements

In connection with the Business Combination, we entered into indemnification agreements with each of our directors. The indemnification agreements provide, to the fullest extent permitted under law, indemnification against all expenses, judgments, fines and amounts paid in settlement relating to, arising out of or resulting from indemnitee's status as a director, officer, employee, fiduciary or agent of Waldencast or any other corporation, limited liability company, partnership, joint venture, trust, employee benefit plan or other entity which such person is or was serving at our request as a director, officer, employee or agent. In addition, the indemnification agreements provide that we will advance, to the extent not prohibited by law, the expenses incurred by the indemnitee in connection with any proceeding, and such advancement will be made within thirty (30) days after the receipt by us of a statement requesting such advances from time to time, whether prior to or after final disposition of any proceeding.

The foregoing description of the indemnification agreements and the transactions contemplated thereby is not complete and is subject to and qualified in its entirety by reference thereto, copies of which are incorporated by reference as Exhibits 10.12 to 10.20 to the registration statement of which this prospectus forms part and the terms of which are incorporated by reference herein.

### **Director Interests**

Pursuant to Article 75 of the Jersey Companies Law and the Constitutional Document, any director of the Company who has, directly or indirectly, an interest in a transaction entered into or proposed to be entered into by the Company or by a subsidiary of the Company which to a material extent conflicts or may conflict with the interests of the Company and of which the director is aware, is required to disclose to the Company the nature and extent of the director's interest.

The following directors have provided the Company with notification of the following interests:

- Felipe Dutra and his descendants are eligible beneficiaries of Burwell Mountain Trust and should be regarded as interested accordingly in any transaction involving Burwell Mountain Trust and its affiliates.
- Each of Sarah Brown, Aaron Chatterley, Juliette Hickman, Lindsay Pattison and Zack Werner each own 20,000 Class A ordinary shares and should be regarded as interested accordingly in any transaction involving such Class A ordinary shares.



- Simon Dai was nominated for appointment to our Board by Cedarwalk, pursuant to the Investor Rights Agreement, and should be regarded as interested
  accordingly in any transaction involving Cedarwalk and its affiliates.
- Michel Brousset is the chief executive officer of Waldencast Management, LLC, the general partner of Waldencast Ventures, L.P. Waldencast Ventures, L.P. holds (a) 2,848,334 Class A ordinary shares that converted automatically, on a one-for-one basis, from Class B ordinary shares upon the consummation of the Business Combination, (b) 1,977,779 Class A ordinary shares issuable upon exercise of the private placement warrants and (c) 333,334 Class A ordinary shares issuable upon exercise of the Working Capital Loan warrants. Michel Brousset should be regarded as interested accordingly in any transaction involving such Class A ordinary shares, Waldencast Ventures, L.P. and its affiliates.

As a matter of Jersey law, each director of the Company is under a duty to act honestly and in good faith with a view to acting in the best interests of the Company, regardless of any other directorship such director may hold. Each director is responsible for advising the board of directors in advance of any potential conflicts of interest.

### Obagi

### **Operational Support Services Agreement**

In January 2018, Obagi Cosmeceuticals entered into an operational support services agreement with Obagi Holdco, Obagi Hong Kong and Obagi Shanghai, pursuant to which Obagi Cosmeceuticals provides certain services, including administrative and product related services, to the other signatories party thereto. Under the agreement, which automatically renewed for a one-year term on January 1, 2021, Obagi Cosmeceuticals receives service fees in an amount equal to the sum of its costs incurred in the performance of such services plus five percent (5%). Total service fees paid to Obagi Cosmeceuticals were \$2.9 million and \$1.2 million for the six months ended June 30, 2022 and 2021, respectively, and \$3.0 million and \$0.9 million for the years ended December 31, 2021 and 2020, respectively. The agreement terminated upon consummation of the Business Combination.

### Non-Exclusive Marketing Services Agreement

In August 2019, Obagi Holdco and Obagi Shanghai entered into a non-exclusive marketing services agreement, pursuant to which Obagi Shanghai provides certain sales and marketing services Obagi Holdco in the People's Republic of China. Under the agreement, which automatically renewed for a one-year term on January 1, 2021, Obagi Shanghai receives service fees in an amount equal to the sum of its costs incurred in the performance of such services plus five percent (5%). Total service fees paid to Obagi Shanghai were \$3.0 million and \$1.0 million for the six months ended June 30, 2022 and 2021, respectively, and \$2.6 million and \$1.0 million for the years ended December 31, 2021 and 2020, respectively. The agreement terminated upon consummation of the Business Combination.

#### Shareholder Loan

In January 2019, Obagi paid approximately \$2.0 million in accrued interest to a shareholder related to a shareholder loan, the principal of which was repaid in 2018 upon refinancing with a third-party syndicate of banks.

#### Registration with National Medical Products Administration in China

In June 2020, Cedarwalk paid approximately \$4.1 million to register Obagi's products with the National Medical Products Administration in China in exchange for 8,000,000 shares of Obagi Common Stock. This non-cash capital contribution was recorded as additional paid-in capital in Obagi's consolidated statements of shareholder's equity for the year ended December 31, 2020.

#### Stockholder Support Agreement

In connection with the execution of the Obagi Merger Agreement, on November 15, 2021, Obagi entered into the Stockholder Support Agreement with Waldencast and Cedarwalk. Pursuant to the Stockholder Support Agreement, Cedarwalk agreed to, among other things, vote to adopt and approve, upon the effectiveness of the Registration Statement being declared effective and delivered or otherwise made available to stockholders, the Obagi Merger Agreement and the transactions contemplated thereby, in each case, subject to the terms and conditions of the Stockholder Support Agreement.



Cedarwalk also agreed not to (a) sell or otherwise dispose of, or agree to sell or dispose of, directly or indirectly, any shares of Obagi Common Stock held by Cedarwalk, (b) enter into any swap or other arrangement that transfers to another, in whole or in part, any of the economic consequences of ownership of any of such Obagi Common Stock, or (c) publicly announce any intention to effect any transaction specified in clause (a) or (b).

The Stockholder Support Agreement will terminate in its entirety, and be of no further force or effect, upon the earliest of (a) the termination of the Obagi Merger Agreement, (b) the occurrence of the Obagi Closing, (c) the liquidation of Waldencast, and (d) the written agreement of Waldencast, Obagi and Cedarwalk. Upon such termination of the Stockholder Support Agreement, all obligations of the parties under the Stockholder Support Agreement will terminate, without any liability or other obligation on the part of any party thereto to any person in respect thereof or the transactions contemplated thereby, and no party thereto will have any claim against another (and no person will have any rights against such party), whether under contract, tort or otherwise, with respect to the subject matter thereof; provided, however, that the termination of the Stockholder Support Agreement will not relieve any party thereto from liability arising in respect of any breach of the Stockholder Support Agreement prior to such termination.

# Obagi China Distribution

In connection with the pre-closing distribution by Obagi Holdco to Obagi and the distribution by Obagi to Cedarwalk of all of the issued and outstanding shares of capital stock of Obagi Hong Kong and certain related assets pursuant to distribution agreements, the following agreements were entered into at the consummation of the Business Combination: (a) that certain Transition Services Agreement, dated as of July 27, 2022, by and among Obagi Worldwide, certain of Obagi Cosmeceuticals' Affiliates and Obagi Hong Kong, pursuant to which Obagi Cosmeceuticals and certain of its Affiliates shall provide transition services to Obagi Hong Kong (the "Transition Services Agreement"), (b) that certain Intellectual Property License Agreement, dated as of July 27, 2022, by and among Obagi Worldwide and Obagi Hong Kong pursuant to which Obagi Worldwide will exclusively license intellectual property relating to the Obagi brand to Obagi Hong Kong with respect to the People's Republic of China, inclusive of the Hong Kong Special Administrative Region, the Macau Special Administrative Region, and Taiwan (the "China Region") (the "Intellectual Property License Agreement"), and (c) that certain Supply Agreement, dated as of July 27, 2022, by and between Obagi Cosmeceuticals and Obagi Hong Kong pursuant to which Obagi Cosmeceuticals will supply products to Obagi Hong Kong for distribution and sale in the China Region (the "Supply Agreement").

In connection with the consummation of the Business Combination, we entered into that certain Investor Rights Agreement, dated as of July 27, 2022, by and among us, Cedarwalk and CWC Skincare Ltd, as guarantor of Cedarwalk's obligations thereunder (the "Investor Rights Agreement" and, together with the Transition Services Agreement, Intellectual Property License Agreement, and Supply Agreement, the "Obagi China Related Party Agreements").

#### Transition Services Agreement

Pursuant to the Transition Services Agreement, Obagi Worldwide and certain of its Affiliates will provide to Obagi Hong Kong and its Affiliates certain transition services to enable Obagi Hong Kong to conduct Obagi-branded business as a going concern in the China Region. Obagi Worldwide and certain of its Affiliates will provide the transition services set forth under the Transition Services Agreement for up to twelve (12) months following the Obagi Closing, with an option for Obagi Hong Kong, in its sole discretion, to extend the service period for up to an additional twelve (12) months solely with respect to certain services relating to research & development. Services will be charged at the reasonable, fully-loaded costs of providing the services, but such services will be provided at no charge for a certain period of time or amount of services.

#### Intellectual Property License Agreement

Pursuant to the Intellectual Property License Agreement, Obagi Worldwide will exclusively license intellectual property relating to the Obagi brand to Obagi Hong Kong with respect to the China Region, and Obagi Worldwide will retain the rights to such intellectual property to conduct the Obagi-branded business worldwide except for the China Region. The license from Obagi Worldwide to Obagi Hong Kong will include future intellectual property of Obagi Worldwide relating to the Obagi brand in the worldwide business, including, but not limited to: (i) trademarks; (ii) domain names; (iii) patents; (iv) trade secrets and know-how; (v) copyrights; and (vi) product specifications and formulas.

The license will be perpetual, irrevocable and non-transferable, subject to: (x) a limited right of Obagi Worldwide to terminate for an uncured material breach of a material provision by Obagi Hong Kong that materially and adversely affects Obagi Worldwide or the Obagi brand, in which case Obagi Worldwide will purchase Obagi Hong Kong at a discount to fair market value based on an independent valuation procedure; (y) the right of either party to transfer the Intellectual Property License Agreement without consent of the other party to an Affiliate or to a successor in interest in connection with any merger, business combination or other change of control transaction, or sale of a product or service line; and (z) a right of Obagi Hong Kong to sublicense to Affiliates, Approved CMOs and other approved third parties. Upon the termination of the Intellectual Property License Agreement, at the written request of Obagi Worldwide, Obagi Hong Kong shall promptly cease, and shall cause its sublicenses to promptly cease, all use of the Licensed IP Rights (as defined in the Intellectual Property License Agreement), subject to a non-exclusive right to use the Licensed IP Rights for a period of up to nine complete calendar months following the effective date of termination, in a manner consistent with past practice and in compliance with the terms and conditions of the agreement, to sell off all inventory of China Products (as defined in the Intellectual Property License Agreement).

Pursuant to the terms of the Intellectual Property License Agreement, Obagi Hong Kong will be obligated to pay Obagi Worldwide a royalty of five and a half percent (5.5%) of gross sales of licensed products, subject to certain deductions.

# Obagi Supply Agreement

Pursuant to the Obagi Supply Agreement, Obagi Cosmeceuticals will supply, or cause to be supplied through certain CMOs, products to Obagi Hong Kong and its Affiliates, and Obagi Hong Kong may purchase such products for distribution and sale in the China Region. In addition to supply procurement services, Obagi Cosmeceuticals and certain of its Affiliates may provide to Obagi Hong Kong and its Affiliates certain other supply-related services, with the scope of such services and fees for such services to be determined in good faith by the parties every 12 months. The term of the Obagi Supply Agreement is perpetual, subject to termination for uncured material breach or termination in the event that the Intellectual Property License Agreement is terminated.

#### Investor Rights Agreement

Pursuant to the Investor Rights Agreement, Cedarwalk has the right to nominate one director for election or appointment to the Board for so long as Cedarwalk owns 5% of the then-outstanding common stock of Waldencast, and such appointee is initially Simon Dai, who serves as a director of Obagi, Obagi Holdco and Obagi Hong Kong. Upon such termination of the Supply Agreement:

- Obagi Hong Kong shall promptly refrain from using the Product Information File, the Specifications and the Confidential Information of Obagi Cosmeceuticals (each as defined in the Supply Agreement);
- Obagi Hong Kong shall return to Obagi Cosmeceuticals all documents relating to the Product Information File, Specifications and Confidential Information
  of Obagi Cosmeceuticals. The relevant costs shall be borne by the party who is responsible for the termination or the non-renewal of the Supply Agreement;
  and
- Unless the Supply Agreement is terminated by Obagi Hong Kong due to Obagi Cosmeceuticals' breach of its obligations related to the quality of the products, Obagi Cosmeceuticals shall complete the manufacturing of all products covered by firm orders and deliver them to the applicable recipient.

#### Milk

Milk receives certain administrative services from affiliated companies related through common ownership. Such amounts are included in rent and management fee expenses and amounted to \$0.06 million and \$0.7 million for the years ended December 31, 2021 and 2020, respectively, and \$0.06 million each for the six months ended June 30, 2022 and 2021.

As of June 30, 2022 and December 31, 2021, Milk had loans due from officers in the aggregate amount of \$0.8 million.



# **BENEFICIAL OWNERSHIP OF SECURITIES**

The following table sets forth information known to us regarding the beneficial ownership of our Class A ordinary shares and our Class B ordinary shares as of August 15, 2022:

- each person known by us to be the beneficial owner of more than 5% of ordinary shares;;
- each of our executive officers and directors; and
- all our executive officers and directors as a group.

Beneficial ownership is determined according to the rules of the SEC, which generally provide that a person has beneficial ownership of a security if he, she or it possesses sole or shared voting or investment power over that security, including options and warrants that are currently exercisable or exercisable within 60 days.

As of August 15, 2022, there were 107,564,785 ordinary shares outstanding, consisting of 86,460,560 Class A ordinary shares and 21,104,225 Class B ordinary shares.

Unless otherwise indicated, we believe that all persons named in the table below have sole voting and investment power with respect to all voting shares beneficially owned by them.

Name and Address of Beneficial Owner <sup>(1)</sup>	Class A ordinary shares	% of Class A ordinary shares outstanding	Class B ordinary shares <sup>(8)</sup>	% of Combined Voting Power <sup>(9)</sup>
5% Holders	•• • • • • • • • •			
Waldencast Long-Term Capital LLC (our Sponsor) <sup>(2)</sup>	23,066,666	25.0%	_	20.4%
Cedarwalk Skincare Ltd <sup>(3)</sup>	28,237,506	32.7%	—	26.3%
Dynamo Master Fund <sup>(4)</sup>	19,826,109	21.4%	—	17.5%
Burwell Mountain Trust <sup>(5)</sup>	11,826,110	13.1%	—	10.6%
Directors and Executive Officers				
Sarah Brown	20,000	*	—	*
Aaron Chatterley	20,000	*	—	*
Juliette Hickman	20,000	*	—	*
Lindsay Pattison	20,000	*	—	*
Zack Werner	20,000	*	—	*
Michel Brousset <sup>(6)</sup>	5,159,447	5.8%	—	4.7%
Simon Dai	_	_	—	—
Tassilo Festetics <sup>(7)</sup>	—	—	—	_
Hind Sebti	—	_		—
Cristiano Souza	_	—	_	—
Felipe Dutra <sup>(5)</sup>		—	—	
All Waldencast plc directors and executive officers as a group (11 individuals)	5,259,447	5.9%		4.8%

\* Less than one percent.

(1) Unless otherwise noted, the business address for each of those listed in the table above is c/o Waldencast plc, 10 Bank Street, Suite 560, White Plains, NY 10606.

- (2) Reflects securities held directly by Beauty Ventures consisting of (i) 17,300,000 Class A ordinary shares and (ii) 5,766,666 Class A ordinary shares issuable upon exercise of warrants to be issued to Beauty Ventures pursuant to the Third-Party Forward Purchase Agreement. Waldencast Long-Term Capital LLC, our Sponsor, is the managing member of Beauty Ventures. The voting and investment power of our Sponsor is exercised jointly by Waldencast Ventures, LP, Burwell, and Dynamo Master Fund. Waldencast Ventures, LP is controlled by Michel Brousset. Burwell Mountain PTC LLC is the trustee of Burwell Mountain Trust, a non-grantor, fully discretionary dynasty trust duly organized under Wyoming law. See footnote 7 for further details. Dynamo Internacional Gestão de Recursos Ltda., a Brazilian limited company ("Dynamo International"), is the investment manager of Dynamo Master Fund. Luiz Orenstein, Bruno Hermes da Fonseca Rudge and Luiz Felipe de Almeida Campos are the largest shareholders of Dynamo International and together they have the power to direct Dynamo Internacional's business.
- (3) Sijue Dai is deemed to have sole voting and dispositive power with regard to 28,237,506 Class A ordinary shares. His business address is c/o Cedarwalk Skincare Limited, Rm 3001-3010, 30/F, China Resource Building, 26 Harbour Road, Wanchai, Hong Kong.
- (4) Dynamo International is the investment manager of Dynamo Master Fund. Luiz Orenstein, Bruno Hermes da Fonseca Rudge and Luiz Felipe de Almeida Campos are the largest shareholders of Dynamo International and together they have the power to direct Dynamo International's business. The securities reported by Dynamo International herein reflect the distribution by the Sponsor of the founder shares and the private placement warrants to its members that occurred in connection with the Business Combination.
- (5) Burwell Mountain PTC LLC, as trustee of Burwell Mountain Trust, has the sole voting and dispositive power over the shares held on behalf of the Burwell Mountain Trust, a non-grantor, fully discretionary dynasty trust duly organized under Wyoming law of which Felipe Dutra and his descendants are eligible beneficiaries. Burwell Mountain PTC LLC is an independent trustee over which Mr. Dutra has no control. The business address of each is 270 W. Pearl Avenue, Suite 103, Jackson, WY 83001. The securities reported by Burwell Mountain Trust herein reflect the distribution by the Sponsor of the founder shares and the private placement warrants to its members that occurred in connection with the Business Combination. In connection with the closing of the Business Combination, Burwell pledged all of the reported securities held by it to be used as a portion of the collateral pursuant to a loan agreement with customary default provisions, entered into with the lenders party thereto and under which Acquiom Agency Services LLC (or its successor) is the collateral agent. In the event of a default under the loan agreement, following such securities respective lock-up periods, the secured parties under the loan agreement through the collateral agent may foreclose upon any and all securities pledged to them.
- (6) As described above, following the closing of the Business Combination, the Sponsor distributed the founder shares and the private placement warrants to its members. As such, Waldencast Ventures, LP holds (i) 2,848,334 Class A ordinary shares that converted automatically, on a one-for-one basis, from Class B ordinary shares upon the consummation of the Business Combination, (ii) 1,977,779 Class A ordinary shares issuable upon exercise of the private placement warrants and (iii) 333,334 Class A ordinary shares issuable upon exercise of the Working Capital Loan warrants. Mr. Brousset is the chief executive officer of Waldencast Management, LLC, the general partner of Waldencast Ventures, LP. As such, he may be deemed to beneficially own the shares held by Waldencast Ventures, LP.
- (7) Effective June 10, 2022, Tassilo Festetics resigned as Chief Financial and Technology Officer and the principal financial officer of Waldencast.
- (8) Class B ordinary shares are non-economic voting shares and may be exchanged, together with an equal amount of Waldencast LP Common Units, for Class A ordinary shares.
- (9) Includes both Class A ordinary shares and Class B ordinary shares.

### SELLING HOLDERS

This prospectus also relates to the resale by certain of the Selling Holders of: (1) up to 121,120,063 Class A ordinary shares, consisting of (i) 8,545,000 Class A ordinary shares converted from the founder shares; (ii) 80,000 Class A ordinary shares converted from the founder shares held by the Investor Directors; (iii) 20,000 Class A ordinary shares issued to Aaron Chatterley in a private placement exempt from registration pursuant to Section 4(a)(2) of the Securities Act, and Rule 506 of Regulation D promulgated thereunder, in connection with the consummation of the Business Combination; (iv) 28,237,506 Class A ordinary shares issued pursuant to the Obagi Merger Agreement; (v) 21,104,225 Class A ordinary shares issuable in exchange for 21,104,225 Class B ordinary shares pursuant to the Milk Equity Purchase Agreement; (vi) 11,800,000 Class A ordinary shares issuable in respect of the private placement warrants and (2) up to 18,033,332 private placement warrants.

Following the expiration of the applicable lock-up restrictions described herein, the sale of all of the securities registered for resale hereunder (and the Class A ordinary shares issuable upon exercise of our warrants), or the perception that such sales may occur, may cause the market prices of our securities to decline significantly. Despite such a decline in price, our Sponsor and our holders may still experience a positive rate of return on the shares purchased by them due to the lower price per share at which its shares were purchased. See "*Risk Factors—Risks Related to the Company*" for more information.

Prior to the initial public offering, the Sponsor acquired 7,187,500 founder shares in exchange for a capital contribution of \$25,000, or approximately \$0.0035 per share. Simultaneously with the consummation of the initial public offering, the Sponsor purchased 5,933,333 private placement warrants at a purchase price of \$1.50 per private placement warrant, or \$8,900,000 in the aggregate. In February 2021, the Sponsor transferred 20,000 Class B ordinary shares to each of the Investor Directors, resulting in the Sponsor holding 7,107,500 Class B ordinary shares. On March 15, 2021, we effected a dividend of 0.2 of a share of Class B ordinary shares for each share of Class B ordinary shares, resulting in 8,625,000 shares of Class B ordinary shares being issued and outstanding, of which 8,545,000 were issued to the Sponsor. As a result, the Sponsor and the Investor Directors collectively owned 20% of our issued and outstanding shares upon consummation of our initial public offering.

Upon the consummation of the Business Combination, (i) the founder shares were converted from Class B ordinary shares into Class A ordinary shares, (ii) the PIPE Investors acquired 11,800,000 Class A ordinary shares pursuant to Subscription Agreements at a price of \$10.00 per share, (iii) the Forward Purchasers acquired 33,300,000 Class A ordinary shares and 11,100,000 warrants to purchase one Class A ordinary share, at a collective price of \$10.00 per share and warrant, (iv) the Sponsor elected to convert \$1,500,000 of the Convertible Working Capital Note balance into warrants at a price of \$1.50 per warrant for a total of 1,000,000 warrants, (iv) we entered into the Registration Rights Agreement with certain parties, (v) we issued 28,237,506 Class A ordinary shares pursuant to the Obagi Merger Agreement and (vi) we issued 21,104,225 Class B ordinary shares acquired in the PIPE Investment, the Class A ordinary shares pursuant to the Forward Purchase Agreements, the private placement warrants, and the Class A ordinary shares issuable upon exercise of the private placement warrants are being registered by the registration statement of which this prospectus forms a part pursuant to the registration rights granted under certain of the Subscription Agreements and the Registration Rights Agreement.

The Selling Holders may from time to time offer and sell any or all of the Class A ordinary shares and warrants set forth below pursuant to this prospectus. When we refer to the "Selling Holders" in this prospectus, we mean the persons listed in the table and in the footnotes in the table below (as such table may be amended from time to time by means of an amendment to the registration statement of which this prospectus is a part or by supplement to this prospectus), and any pledgees, donees, transferees, assignees, successors and others who later come to hold any of the Selling Holders' interest in the Class A ordinary shares or warrants after the date of this prospectus such that registration rights shall apply to those securities.

The following tables are prepared based on information provided to us by the Selling Holders. It sets forth the name and address of the Selling Holders, the aggregate number of Class A ordinary shares or warrants, as applicable, that the Selling Holders may offer pursuant to this prospectus, and the beneficial ownership of the Selling Holders both before and after the offering. We have based percentage ownership prior to this offering on 86,460,560 Class A ordinary shares and 29,533,282 warrants outstanding, in each case, as of August 3, 2022. In calculating percentages of Class A ordinary shares owned by a particular Selling Holder, we treated as outstanding the number of Class A ordinary shares issuable upon exercise of that particular Selling Holder's warrants, if any, and did not assume the exercise of any other Selling Holder's warrants.

We cannot advise you as to whether the Selling Holders will in fact sell any or all of such Class A ordinary shares or warrants. In addition, the Selling Holders may sell, transfer or otherwise dispose of, at any time and from time to time, the Class A ordinary shares and warrants in transactions exempt from the registration requirements of the Securities Act after the date of this prospectus. For purposes of this table, we have assumed that the Selling Holders will have sold all of the securities covered by this prospectus upon the completion of the offering.

# **Class A Ordinary Shares and Warrants**

	Beneficial Ownership of Securities Before the Offering				Securities in the C	to be Sold Offering	Beneficial Ownership of Securities After the Offering			
Name of Selling Shareholder <sup>(1)</sup>	Number of Class A Ordinary Shares	%	Number of Warrants	%	Number of Class A Ordinary Shares	Number of Warrants	Number of Class A Ordinary Shares	%	Number of Warrants	%
Burwell Mountain Trust <sup>(2)</sup>	11,826,110	13.08	3,977,777	13.47	11,826,110	3,977,777				
Dynamo Master Fund <sup>(3)</sup>	19,826,109	21.45	5,977,776	20.24	19,826,109	5,977,776	_		_	_
Beauty Ventures LLC <sup>(4)</sup>	23,066,666	25.01	5,766,666	19.53	23,066,666	5,766,666		_		_
Waldencast Long-Term Capital LLC <sup>(5)</sup>	23,066,666	25.01	5,766,666	19.53	23,066,666	5,766,666		_		_
Waldencast Ventures, LP <sup>(6)</sup>	5,159,447	5.81	2,311,113	7.83	5,159,447	2,311,113				
Cedarwalk Skincare Ltd <sup>(7)</sup>	28,237,506	32.66			28,237,506			_		_
Sarah Brown	20,237,500	\$2.00		_	20,000			_	_	_
Aaron Chatterley	20,000	*	_		20,000		_			
Juliette Hickman	20,000	*			20,000					_
Lindsay Pattison	20,000	*	_	_	20,000	_	_	_		_
Zack Werner	20,000	*		—	20,000	—		—		
ACG Dairy LLC <sup>(8)</sup>	2,306,318	2.67		_	20,000	_	_	_		
Amorepacific Group <sup>(9)</sup>	2,791,641	3.23	_	—	2,791,641	—	_	—	_	
Main Post Growth Capital, L.P. <sup>(10)</sup>	6,090,058	7.04		—	6,090,058	—	_	—		_
Dianna Spiridon Ruth <sup>(11)</sup>	396,545	*	—	—	396,545	—	_	—	_	—
Georgia Greville Jasper <sup>(12)</sup>	396,545	*		_	396,545	—		_		—
Suzanna Roberts Rassi <sup>(13)</sup>	396,545	*		_	396,545	—				—
Erez Shternlicht <sup>(14)</sup>	2,610,803	3.02	_		2,610,803					
Mazdack Rassi <sup>(15)</sup>	2,610,803	3.02		_	2,610,803	_				_
Moishe Mana <sup>(16)</sup>	2,610,803	3.02			2,610,803		_			_
Scott Sassa <sup>(17)</sup>	894,164	*			894,164		_			_
Antarctic Prion Ltd. <sup>(18)</sup>	1,000,000	1.16	_		1,000,000		_		_	_
Fitpart Capital Opportunities IC Fund <sup>(19)</sup> Fitpart Diversified Strategies Professional Fund	4,000	*	_		4,000	_	_		_	_
LDC <sup>(20)</sup>	457,767	*	277,767	*	180,000	_	277,767	*	277,767	*
Fitpart Dynamic Allocation Professional Fund Ltd. <sup>(21)</sup>	800,000	*	_	_	800,000		_	_	_	_
Fitpart High Yield IC Fund <sup>(22)</sup>	8,000	*	—	_	8,000	_	—		_	_
Fitpart Next Generation IC Fund <sup>(23)</sup>	8,000	*		_	8,000	_		_		_
Truxt Brazil Long Short <sup>(24)</sup>	240,381	*	62,791	*	177,590	_	62,791	*	62,791	*
Truxt Brazil Long Bias <sup>(24)</sup>	3,180,498	3.66	448,261	1.52	2,732,237	_	448,261	*	448,261	1.52
Truxt Brazil Macro <sup>(24)</sup>	52,174	*		_	52,174	_		_	_	_
Truxt Brazil Valor <sup>(24)</sup> Truxt Investments – Equity Long Only Master	2,251,799	2.59	343,543	1.16	1,908,256	—	343,543	*	343,543	1.16
Fund LLC <sup>(24)</sup>	147,105	*	17,362	*	129,743	_	17,362	*	17,362	*
Kosmin Fund Ltd. <sup>(25)</sup>	1,000,000	1.16			1,000,000		_	_	_	_
Rohto Pharmaceutical Co., Ltd. <sup>(26)</sup>	250,000	*	_		250,000		_		_	
LMC Investments Inc. <sup>(27)</sup>	1,000,000	1.16	_		1,000,000					_
Marcelo Pradez de Faria Stallone <sup>(28)</sup>	133,333	*	33,333	*	50,000		83,333	*	33,333	*
Strategic Portfolio Management (Bahamas) Fund Ltd. <sup>(29)</sup>	200,000	*		_	200,000	_		_		_
WPA International $LP^{(30)}$	1,000,000	1.16		_	1,000,000		_	_	_	_
Yisroel Zahler <sup>(31)</sup>	500,000	*			500,000					
Azulona LLC <sup>(32)</sup>	300,000	*	_		300,000			_		_
LTS Investments Fund LP – Class $27^{(33)}$	400,000	*			400,000			_		
Nexus Limited <sup>(34)</sup>	100,000	*			100,000					

\* Less than 1%.

(1) Unless otherwise noted, the business address for each of those listed in the table above is c/o Waldencast plc, 10 Bank Street, Suite 560, White Plains, NY 10606.

- (2) Burwell Mountain PTC LLC, as trustee of Burwell Mountain Trust, has the sole voting and dispositive power over the shares held on behalf of the Burwell Mountain Trust, a non-grantor, fully discretionary dynasty trust duly organized under Wyoming law of which Felipe Dutra and his descendants are eligible beneficiaries. Burwell Mountain PTC LLC is an independent trustee over which Mr. Dutra has no control. The securities reported by Burwell Mountain Trust herein reflect (i) 7,848,333 Class A ordinary shares and (ii) 3,977,777 Class A ordinary shares issuable upon exercise of warrants. In connection with the closing of the Business Combination, Burwell pledged all of the reported securities held by it to be used as a portion of the collateral pursuant to a loan agreement with customary default provisions, entered into with the lenders party thereto and under which Acquiom Agency Services LLC (or its successor) is the collateral agent. In the event of a default under the loan agreement, the secured parties under the loan agreement through the collateral agent may foreclose upon any and all securities pledged to them.
- (3) Dynamo Internacional is the investment manager of Dynamo Master Fund. Luiz Orenstein, Bruno Hermes da Fonseca Rudge and Luiz Felipe de Almeida Campos are the largest shareholders of Dynamo International and together they have the power to direct Dynamo Internacional's business. The securities reported by Dynamo Master Fund herein reflect (i) 13,848,333 Class A ordinary shares and (ii) 5,977,776 Class A ordinary shares issuable upon exercise of warrants. The business address of Dynamo Master Fund is Avenida Ataulfo de Paiva, 1235 6<sup>th</sup> Floor Leblon Rio de Janeiro Brazil, 22440-034.
- (4) The securities reported by Beauty Ventures LLC herein reflect (i) 17,300,000 Class A ordinary shares and (ii) 5,766,666 Class A ordinary shares issuable upon exercise of warrants. Waldencast Long-Term Capital LLC, our Sponsor, is the managing member of Beauty Ventures. The voting and investment power of our Sponsor is exercised jointly by Waldencast Ventures, LP, Burwell, and Dynamo Master Fund. Waldencast Ventures, LP is controlled by Michel Brousset. Burwell Mountain PTC LLC is the trustee of Burwell Mountain Trust, a non-grantor, fully discretionary dynasty trust duly organized under Wyoming law. Dynamo International, is the investment manager of Dynamo Master Fund. Luiz Orenstein, Bruno Hermes da Fonseca Rudge and Luiz Felipe de Almeida Campos are the largest shareholders of Dynamo International and together they have the power to direct Dynamo International's business. See footnotes 2, 3, 5 and 6 for further details.
- (5) Reflects (i) 17,300,000 Class A ordinary shares and (ii) 5,766,666 Class A ordinary shares issuable upon exercise of warrants held directly by Beauty Ventures LLC. Waldencast Long-Term Capital LLC is the managing member of Beauty Ventures. The voting and investment power of Waldencast Long-Term Capital LLC is exercised jointly by Waldencast Ventures, LP, Burwell, and Dynamo Master Fund. Waldencast Ventures, LP is controlled by Michel Brousset. Burwell Mountain PTC LLC is the trustee of Burwell Mountain Trust, a non-grantor, fully discretionary dynasty trust duly organized under Wyoming law. Dynamo International, is the investment manager of Dynamo Master Fund. Luiz Orenstein, Bruno Hermes da Fonseca Rudge and Luiz Felipe de Almeida Campos are the largest shareholders of Dynamo International and together they have the power to direct Dynamo International's business. See footnotes 2, 3, 4 and 6 for further details.
- (6) Michel Brousset, our Chief Executive Officer, may be deemed to have sole voting and dispositive power with regard to (i) 2,848,334 Class A ordinary shares and (ii) 2,311,113 Class A ordinary shares issuable upon exercise of warrants held by Waldencast Ventures, LP.
- (7) Sijue Dai is deemed to have sole voting and dispositive power with regard to 28,237,506 Class A ordinary shares. His business address is c/o Cedarwalk Skincare Limited, Rm 3001-3010, 30/F, China Resource Building, 26 Harbour Road, Wanchai, Hong Kong.
- (8) The securities reported for ACG Dairy LLC reflect 2,306,318 Class A ordinary shares issuable in exchange for Waldencast LP Common Units (and the redemption by Waldencast of an equivalent number of Class B ordinary shares held by such holder for no additional consideration). Josh Goldin and Julian Steinberg may be deemed to have shared voting and dispositive power over the shares. The business address of ACG Dairy LLC is c/o Alliance Consumer Growth, LLC, 410 Park Ave., Suite 600, New York, NY 10022.
- (9) The securities reported for Amorepacific Group reflect 2,791,641 Class A ordinary shares issuable in exchange for Waldencast LP Common Units (and the redemption by Waldencast of an equivalent number of Class B ordinary shares held by such holder for no additional consideration). The business address of Amorepacific Group is 100, Hangang-daero, Yongsan-gu, Seoul, Korea.

- (10) The securities reported for Main Post Growth Capital, L.P. reflect 6,090,058 Class A ordinary shares issuable in exchange for Waldencast LP Common Units (and the redemption by Waldencast of an equivalent number of Class B ordinary shares held by such holder for no additional consideration). R. Sean Honey may be deemed to have sole voting and dispositive power over the shares. The business address of Main Post Growth Capital, L.P. is One Embarcadero Center, Suite 3500, San Francisco, CA 94111.
- (11) The securities reported for Dianna Spiridon Ruth reflect 396,545 Class A ordinary shares issuable in exchange for Waldencast LP Common Units (and the redemption by Waldencast of an equivalent number of Class B ordinary shares held by such holder for no additional consideration).
- (12) The securities reported for Georgia Greville Jasper reflect 396,545 Class A ordinary shares issuable in exchange for Waldencast LP Common Units (and the redemption by Waldencast of an equivalent number of Class B ordinary shares held by such holder for no additional consideration).
- (13) The securities reported for Suzanna Roberts Rassi reflect 396,545 Class A ordinary shares issuable in exchange for Waldencast LP Common Units (and the redemption by Waldencast of an equivalent number of Class B ordinary shares held by such holder for no additional consideration).
- (14) The securities reported for Erez Shternlicht reflect 2,610,803 Class A ordinary shares issuable in exchange for Waldencast LP Common Units (and the redemption by Waldencast of an equivalent number of Class B ordinary shares held by such holder for no additional consideration).
- (15) The securities reported for Mazdack Rassi reflect 2,610,803 Class A ordinary shares issuable in exchange for Waldencast LP Common Units (and the redemption by Waldencast of an equivalent number of Class B ordinary shares held by such holder for no additional consideration).
- (16) The securities reported for Moishe Mana reflect 2,610,803 Class A ordinary shares issuable in exchange for Waldencast LP Common Units (and the redemption by Waldencast of an equivalent number of Class B ordinary shares held by such holder for no additional consideration).
- (17) The securities reported for Scott Sassa reflect 894,164 Class A ordinary shares issuable in exchange for Waldencast LP Common Units (and the redemption by Waldencast of an equivalent number of Class B ordinary shares held by such holder for no additional consideration) held by Scott M. Sassa and/or the Extra-Crummey Trust dated August 25, 2014.
- (18) Marco Racy Kheirallah may be deemed to have sole voting and dispositive power with regard to the 1,000,000 Class A ordinary shares. The business address of Antarctic Prion Ltd. is Rua Jeronimo da Veiga, n. 45, cj 141, São Paulo – SP, Brazil 04536-000.
- (19) Miguel da Cunha Gonçalves Prado may be deemed to have sole voting and dispositive power with regard to the 4,000 Class A ordinary shares. The business address of Fitpart Capital Opportunities IC Fund is Bahamas Financial Centre, 4<sup>th</sup> Floor, Shirley and Charlotte Street, P.O. Box CB-13515, Nassau, The Bahamas.
- (20) Fernando Antonio Botelho Prado may be deemed to have sole voting and dispositive power with regard to the (i) 180,000 Class A ordinary shares and (ii) 277,767 Class A ordinary shares issuable upon exercise of warrants. The business address of Fitpart Diversified Strategies Professional Fund LDC is Bahamas Financial Centre, 4<sup>th</sup> Floor, Shirley and Charlotte Street, P.O. Box CB-13515, Nassau, The Bahamas.
- (21) Antonio Carlos de Freitas Valle and Fernando Antonio Botelho Prado may be deemed to have shared voting and dispositive power with regard to the 800,000 Class A ordinary shares. The business address of Fitpart Dynamic Allocation Professional Fund Ltd. is Bahamas Financial Centre, 4<sup>th</sup> Floor, Shirley and Charlotte Street, P.O. Box CB-13515, Nassau, The Bahamas.
- (22) Felipe da Cunha Gonçalves Prado and João da Cunha Gonçalves Prado may be deemed to have shared voting and dispositive power with regard to the 8,000 Class A ordinary shares. The business address of Fitpart High Yield IC Fund is Bahamas Financial Centre, 4<sup>th</sup> Floor, Shirley and Charlotte Street, P.O. Box CB-13515, Nassau, The Bahamas.

- (23) Antonio da Cunha Gonçalves Prado may be deemed to have sole voting and dispositive power with regard to the 8,000 Class A ordinary shares. The business address of Fitpart Next Generation IC Fund is Bahamas Financial Centre, 4<sup>th</sup> Floor, Shirley and Charlotte Street, P.O. Box CB-13515, Nassau, The Bahamas.
- (24) Truxt Investimentos Ltda. may be deemed to have voting and dispositive power with regard to (i) 177,590 Class A ordinary shares and 62,791 Class A ordinary shares issuable upon exercise of warrants held by Truxt Brazil Long Short; (ii) 2,732,237 Class A ordinary shares and 448,261 Class A ordinary shares issuable upon exercise of warrants held by Truxt Brazil Long Bias; (iii) 52,174 Class A ordinary shares held by Truxt Brazil Macro; (iv) 1,908,256 Class A ordinary shares and 343,543 Class A ordinary shares issuable upon exercise of warrants held by Truxt Brazil Long Bias; (iii) 52,174 Class A ordinary shares held by Truxt Brazil Macro; (iv) 1,908,256 Class A ordinary shares and 343,543 Class A ordinary shares issuable upon exercise of warrants held by Truxt Brazil Valor; and (v) 129,743 Class A ordinary shares and 17,362 Class A ordinary shares issuable upon exercise of warrants held by Truxt Investments Equity Long Only Master Fund LLC. José Alberto Tovar Barreto de Melo and Bruno de Godoy Garcia are the controlling persons of Truxt Investmentos Ltda. and may be deemed to have shared voting and dispositive power with regard to such securities. The business address of Truxt Investimentos Ltda. is Av. Ataulfo de Paiva, 153, 6 floor, Leblon, Rio de Janeiro, RJ, 22440-032 Brazil.
- (25) David Feffer, Daniel Feffer, Jorge Feffer and Ruben Feffer may be deemed to have shared voting and dispositive power with regard to the 1,000,000 Class A ordinary shares. The business address of Kosmin Fund Ltd. is Craigmuir Chambers Road Town, Tortola VG 1110, British Virgin Islands.
- (26) The business address of Rohto Pharmaceutical Co., Ltd. is 29F Grand Front Osaka Tower B, 3-1 Ofuka-cho. Kita-ku, Osaka 530-0011 Japan.
- (27) Carlos Eduardo Sanchez may be deemed to have sole voting and dispositive power with regard to the 1,000,000 Class A ordinary shares. The business address of LMC Investments Inc. is Goodmans Bay Corporate Centre, 2nd Floor West Bay Street, P.O. Box SP 61567, Nassau, The Bahamas.
- (28) The securities reported for Marcelo Pradez de Faria Stallone reflect (i) 100,000 Class A ordinary shares and (ii) 33,333 Class A ordinary shares issuable upon exercise of warrants. The business address of Marcelo Pradez de Faria Stallone is Avenida Prefeito Mendes De Morais, 808 AP. 1001, Rio De Janeiro, CEP 22610-095, Brazil.
- (29) Marcelo Pareira Lopes de Medeiros and Marcelo Pinto Duarte Barbará may be deemed to have shared voting and dispositive power with regard to the 200,000 Class A ordinary shares. The business address of Strategic Portfolio Management (Bahamas) Fund Ltd is Goodman's Bay Corporate Centre, 2nd floor, 309 Weste Bay Street, Nassau, Bahamas.
- (30) Edward Henrique de Sá (herein representing WPA International L.P.) may be deemed to have sole voting and dispositive power with regard to the 1,000,000 Class A ordinary shares. The business address of WPA International LP is Av. Prefeito Waldemar Grubba, 2633, Sala C, Vila Lalau Jaraguá do Sul, SC Brazil 89256-900.
- (31) The business address of Yisroel Zahler is 15 Holt Drive, Stony Point, NY 10980.
- (32) Claudio Moniz Barretto Garcia may be deemed to have sole voting and dispositive power with regard to the 300,000 Class A ordinary shares. The business address of Azulona LLC is c/o Katsky Korins LLP, 605 Third Avenue, New York, NY 10158.
- (33) LTS Investments GP Ltd. may be deemed to have sole voting and dispositive power with regard to the 400,000 Class A ordinary shares. The business address of LTS Investments Fund LP – Class 27 is The Bahamas Financial Centre, 4th Floor, Shirley and Charlotte Street, Nassau, The Bahamas, P.O. Box 4801.
- (34) Amalia Cristina Spinardi Thompson Motta is the controlling person of Nexus Limited and may be deemed to have sole voting and dispositive power with regard to the 100,000 Class A ordinary shares. The business address of Nexus Limited is 2nd Fl., Goodman's Bay Corporate Centre, West Bay Street, P.O. Box SP-61567, Nassau, The Bahamas.

# **DESCRIPTION OF SHARE CAPITAL**

# General

The following summary of the material terms of our securities is not intended to be a complete summary of the rights and preferences of such securities. The descriptions below are qualified by reference to the actual text of the Constitutional Document and the provisions of applicable law. We strongly urge you to read the Constitutional Document in its entirety for a complete description of the rights and preferences of our securities. A copy of the Constitutional Document is incorporated by reference as an exhibit to the registration statement of which this prospectus forms a part.

Our authorized share capital is \$112,500.00 divided into 1,000,000,000 Class A ordinary shares with a par value of \$0.0001 each, 100,000,000 Class B ordinary shares with a par value of \$0.0001 each and 25,000,000 preference shares with a par value of \$0.0001 each.

The issued and outstanding Class A ordinary shares are duly authorized, validly issued, fully paid and non-assessable. As of the date hereof, there were (i) Class A ordinary shares issued and outstanding, (ii) Class B ordinary shares issued and outstanding, (iii) no Waldencast preferred shares outstanding, (iv) private placement warrants outstanding and (v) public warrants outstanding.

#### **Class A Ordinary Shares**

# Voting Rights

Each of our Class A ordinary shares entitles the holder to one vote on all matters upon which our Class A ordinary shares are entitled to vote.

# Dividends

The holders of our Class A ordinary shares are entitled to such dividends as may be declared by our Board, subject to the Jersey Companies Law and the Constitutional Document. Dividends and other distributions on issued and outstanding ordinary shares may be paid out of the funds of Waldencast plc lawfully available for such purpose, subject to any preference of any of our outstanding preferred shares. Dividends and other distributions will be distributed among the holders of our Class A ordinary shares on a pro rata basis.

#### Liquidation, Dissolution and Winding Up

On a return of capital on winding up or otherwise (other than on conversion, redemption or purchase of our Class A ordinary shares), assets available for distribution among the holders of our Class A ordinary shares shall be distributed among the holders of our Class A ordinary shares on a pro rata basis.

# Variation of Rights

The rights attached to any class of our shares (unless otherwise provided by the terms of issue of that class), such as voting, dividends and the like, may be varied only with the sanction of a special resolution passed at a general meeting or by the written consent of the holders of two-thirds of the shares of that class or with the sanction of a resolution passed by a majority of not less than two thirds of the votes cast at a separate meeting of the holders of the shares of that class. The rights conferred upon the holders of the shares of any class shall not (unless otherwise provided by the terms of issue of that class) be deemed to be varied by the creation or issue of further shares ranking in priority to or pari passu with such previously existing shares.

#### Transfer of our Class A Ordinary Shares

Any shareholder may transfer all or any of his or her Class A ordinary shares by an instrument of transfer in the usual or common form or any other form prescribed by the designated stock exchange or as otherwise approved by our Board. In addition, the articles of association prohibit the transfer of our shares in breach of the rules or regulations of the designated stock exchange or any relevant securities laws (including the Exchange Act).

### Appointment and Removal of Directors

Our Board is divided into three classes, Class I Directors, Class II Directors and Class III Directors, with only one class of directors being elected in each year and each class serving a three-year term. Class I directors were elected to an initial one-year term (and three-year terms subsequently), the Class II directors were elected to an initial two-year term (and three-year terms subsequently) and the Class III directors were elected to an initial three-year term (and three-year terms subsequently).

Our directors may by ordinary resolution appoint any person to be a director to fill a vacancy on our Board or as an addition to the existing Board, subject to the remaining provisions of the Constitutional Document, the Investor Rights Agreement, applicable law and the listing rules of the designated stock exchange. Any director so appointed shall hold office until the expiration of the terms of such class of directors or until his earlier death, resignation or removal.

A director may be appointed or removed from office by a simple majority of the shareholders entitled to vote by ordinary resolution.

The appointment and removal of directors is subject to the applicable rules of the designated stock exchange and to the provisions of the Investor Rights Agreement.

The detailed procedures of the nomination of persons proposed to be elected as directors at any of our general meetings are set out in the Constitutional Document.

### Indemnification of Directors and Officers

To the fullest extent permitted by law, the Constitutional Document provides that our directors and officers shall be indemnified from and against all liability which they incur in execution of their duty in their respective offices, except liability incurred by reason of such director's or officer's actual fraud, willful neglect or willful default.

# **Class B Ordinary Shares**

## Voting Rights

Each of our Class B ordinary shares entitles the holder to one vote on all matters upon which our Class B ordinary shares are entitled to vote. Holders of our Class B ordinary shares vote together with holders of our Class A ordinary shares as a single class.

#### Dividends

Holders of our Class B ordinary shares are not entitled to dividends in respect of their Class B ordinary shares.

### Liquidation, Dissolution and Winding Up

Upon our liquidation, dissolution or winding up, the holders of our Class B ordinary shares will not be entitled to receive any of our assets, except to the extent of the par value of their Class B ordinary shares, pro rata with the distributions to our Class A ordinary shares.

# Mergers, Consolidation or Tender or Exchange Offer

Holders of our Class B ordinary shares are not entitled to receive consideration in the form of cash or property (other than stock consideration) in the event of a merger, consolidation or other business combination requiring the approval of our shareholders or a tender or exchange offer to acquire any of our ordinary shares.

#### Transfer

Our Class B ordinary shares are not transferable unless a corresponding number of Waldencast LP Common Units are simultaneously transferred to the same person in compliance with the restrictions on transfer contained in the Amended and Restated Waldencast Partners LP Agreement.



#### Issuance

There will be no further issuances of our Class B ordinary shares.

## Exchange

When a Waldencast LP Common Unit is redeemed at the option of the holder of such Waldencast LP Common Unit, or, if such option is exercised, is exchanged at our option, a corresponding Class B ordinary share will automatically be surrendered to us and retired for no consideration.

#### **Other Provisions**

Holders of our Class B ordinary shares will not have any pre-emptive or other subscription rights.

# **Preferred Shares**

Our Board may provide for other classes of shares, including series of preferred shares, out of the authorized but unissued share capital, which could be utilized for a variety of corporate purposes, including future offerings to raise capital for corporate purposes or for use in employee benefit plans. Such additional classes of shares shall have such voting powers (full or limited or without voting powers), designations, preferences and relative, participating, optional or other special rights and qualifications, limitations or restrictions thereof as may be determined by our Board. If any preferred shares are issued, the rights, preferences and privileges of holders of our ordinary shares will be subject to, and may be adversely affected by, the rights of the holders of such preferred shares.

## **Redeemable Warrants**

## Public Shareholders' Warrants

Each whole warrant will entitle the holder to purchase one of our Class A ordinary shares at a price of \$11.50 per share, subject to adjustment as discussed below, at any time commencing on the later of 30 days after the completion of the Business Combination and 12 months from the closing of our initial public offering on March 18, 2021, except as described below. Pursuant to the Warrant Agreement, a warrant holder may exercise its warrants only for a whole number of our Class A ordinary shares. This means only a whole warrant may be exercised at a given time by a warrant holder. No fractional warrants will be issued upon separation of the units and only whole warrants will trade. The warrants will expire on July 27, 2027, at 5:00 p.m., New York City time, or earlier upon redemption or liquidation.

We will not be obligated to deliver any of our Class A ordinary shares pursuant to the exercise of a warrant and will have no obligation to settle such warrant exercise unless a registration statement under the Securities Act covering the issuance of our Class A ordinary shares issuable upon exercise of the public warrants is then effective and a current prospectus relating thereto is current, subject to our satisfying our obligations described below with respect to registration, or a valid exemption from registration is available, including in connection with a cashless exercise permitted as a result of a notice of redemption described below under "*Redemption of warrants when the price per Class A ordinary share equals or exceeds \$10.00.*" No warrant will be exercisable for cash or on a cashless basis, and we will not be obligated to issue any shares to holders seeking to exercise their warrants, unless the issuance of the shares upon such exercise is registered or qualified under the securities laws of the state of the exercising holder, or an exemption is available. In the event that the conditions in the two immediately preceding sentences are not satisfied with respect to a warrant, the holder of such warrant will not be entitled to exercise such warrant and such warrant may have no value and expire worthless.

During any period in which our Class A ordinary shares are, at the time of any exercise of a warrant, not listed on a national securities exchange such that they satisfy the definition of a "covered security" under Section 18(b)(1) of the Securities Act, we may, at our option, require holders of public warrants who exercise their warrants to do so on a "cashless basis" in accordance with Section 3(a)(9) of the Securities Act and, in the event we so elect, we will not be required to file or maintain in effect a registration statement, but will use our commercially reasonable efforts to register or qualify the shares under applicable blue sky laws to the extent an exemption is not available. In such event, each holder would pay the exercise price by surrendering the public warrants for that number of our Class A ordinary shares equal to the lesser of (A) the quotient obtained by *dividing* (x) the product of the number of our Class A ordinary shares underlying the public warrants, *multiplied by* the excess of the "fair market value" (defined below) *less* the exercise price of the public warrants by (y) the fair market value and (B) 0.361. The "fair market value" as used in the preceding sentence shall mean the volume weighted average price of our Class A ordinary shares for the 10 trading days ending on the trading day prior to the date on which the notice of exercise is received by the Warrant Agent.

Redemption of warrants when the price per Class A ordinary share equals or exceeds \$18.00. Once the public warrants become exercisable, we may redeem the public warrants (except as described herein with respect to the private placement warrants):

- in whole and not in part;
- at a price of \$0.01 per warrant;
- upon not less than 30 days' prior written notice of redemption to each warrant holder; and
- if, and only if, the last reported sale price of our Class A ordinary shares for any 20 trading days within a 30-trading day period ending on the third trading day prior to the date on which we send the notice of redemption to the warrant holders (which we refer to as the "Reference Value") equals or exceeds \$18.00 per share (as adjusted for adjustments to the number of shares issuable upon exercise or the exercise price of a warrant as described under the heading "*—Redeemable Warrants—Public Shareholders' Warrants—Anti-dilution Adjustments*").

We will not redeem the public warrants as described above unless a registration statement under the Securities Act covering the issuance of our Class A ordinary shares issuable upon exercise of the public warrants is then effective and a current prospectus relating to those Class A ordinary shares is available throughout the 30-day redemption period. If and when the public warrants become redeemable by us, we may exercise our redemption right even if we are unable to register or qualify the underlying securities for sale under all applicable state securities laws.

We have established the second to last of the redemption criterion discussed above to prevent a redemption call unless there is at the time of the call a significant premium to the warrant exercise price. If the foregoing conditions are satisfied and we issue a notice of redemption of the public warrants, each warrant holder will be entitled to exercise his, her or its warrant prior to the scheduled redemption date. However, the price of our Class A ordinary shares may fall below the \$18.00 redemption trigger price (as adjusted for adjustments to the number of shares issuable upon exercise or the exercise price of a warrant as described under the heading "*—Redeemable Warrants—Public Shareholders' Warrants—Anti-dilution Adjustments*") as well as the \$11.50 (for whole shares) warrant exercise price after the redemption notice is issued.

Redemption of warrants when the price per Class A ordinary share equals or exceeds \$10.00. Once the public warrants become exercisable, we may redeem the outstanding warrants:

- in whole and not in part;
- at \$0.10 per public warrant upon a minimum of 30 days' prior written notice of redemption provided that holders will be able to exercise their warrants on a
  cashless basis prior to redemption and receive that number of shares determined by reference to the table below, based on the redemption date and the "fair
  market value" of our Class A ordinary shares (as defined below) except as otherwise described below;
- if, and only if, the Reference Value (as defined above under "Redemption of warrants when the price per Class A ordinary share equals or exceeds \$18.00") equals or exceeds \$10.00 per share (as adjusted for adjustments to the number of shares issuable upon exercise or the exercise price of a warrant as described under the heading "*Redeemable Warrants—Public Shareholders' Warrants-Anti-dilution Adjustments*"); and
- if the Reference Value is less than \$18.00 per share (as adjusted for adjustments to the number of shares issuable upon exercise or the exercise price of a
  warrant as described under the heading "—*Redeemable Warrants*—*Public Shareholders' Warrants*—*Anti-dilution Adjustments*"), the private placement
  warrants must also be concurrently called for redemption on the same terms as the outstanding public warrants, as described above.



During the period beginning on the date the notice of redemption is given, holders may elect to exercise their warrants on a cashless basis. The numbers in the table below represent the number of our Class A ordinary shares that a warrant holder will receive upon such cashless exercise in connection with a redemption by us pursuant to this redemption feature, based on the "fair market value" of our Class A ordinary shares on the corresponding redemption date (assuming holders elect to exercise their warrants and such warrants are not redeemed for \$0.10 per warrant), determined for these purposes based on volume weighted average price of our Class A ordinary shares during the 10 trading days immediately following the date on which the notice of redemption is sent to the holders of warrants, and the number of months that the corresponding redemption date precedes the expiration date of the public warrants, each as set forth in the table below. We will provide our warrant holders with the final fair market value no later than one business day after the 10-trading day period described above ends.

The share prices set forth in the column headings of the table below will be adjusted as of any date on which the number of shares issuable upon exercise of a warrant or the exercise price of a warrant is adjusted as set forth under the heading "*Anti-dilution Adjustments*" below. If the number of shares issuable upon exercise of a warrant is adjusted, the adjusted share prices in the column headings will equal the share prices immediately prior to such adjustment, multiplied by a fraction, the numerator of which is the number of shares deliverable upon exercise of a warrant immediately prior to such adjustment, multiplied by a fraction, the number of shares issuable upon exercise of a warrant as so adjusted. The number of shares in the table below shall be adjusted in the same manner and at the same time as the number of shares issuable upon exercise of a warrant. If the exercise price of a warrant is adjusted, (a) in the case of an adjustment pursuant to the fifth paragraph under the heading "*Redeemable Warrants*—*Public Shareholders' Warrants*—*Anti-dilution Adjustments*" below, the adjusted share prices in the column headings will equal the unadjusted share prices in the column heading "*Anti-dilution Adjustments*" and the denominator of which is \$10.00 and (b) in the case of an adjustment pursuant to the second paragraph under the heading "*Anti-dilution Adjustments*" below, the adjusted share prices in the column headings will equal the unadjusted share price *less* the decrease in the exercise price of a warrant pursuant to such exercise price adjustment.

	Fair Market Value of Class A Ordinary Shares								
Redemption Date (period to expiration of									
warrants)	<u>≤</u> \$10.00	\$11.00	\$12.00	\$13.00	\$14.00	\$15.00	\$16.00	\$17.00	≥\$18.00
60 months	0.261	0.281	0.297	0.311	0.324	0.337	0.348	0.358	0.361
57 months	0.257	0.277	0.294	0.310	0.324	0.337	0.348	0.358	0.361
54 months	0.252	0.272	0.291	0.307	0.322	0.335	0.347	0.357	0.361
51 months	0.246	0.268	0.287	0.304	0.320	0.333	0.346	0.357	0.361
48 months	0.241	0.263	0.283	0.301	0.317	0.332	0.344	0.356	0.361
45 months	0.235	0.258	0.279	0.298	0.315	0.330	0.343	0.356	0.361
42 months	0.228	0.252	0.274	0.294	0.312	0.328	0.342	0.355	0.361
39 months	0.221	0.246	0.269	0.290	0.309	0.325	0.340	0.354	0.361
36 months	0.213	0.239	0.263	0.285	0.305	0.323	0.339	0.353	0.361
33 months	0.205	0.232	0.257	0.280	0.301	0.320	0.337	0.352	0.361
30 months	0.196	0.224	0.250	0.274	0.297	0.316	0.335	0.351	0.361
27 months	0.185	0.214	0.242	0.268	0.291	0.313	0.332	0.350	0.361
24 months	0.173	0.204	0.233	0.260	0.285	0.308	0.329	0.348	0.361
21 months	0.161	0.193	0.223	0.252	0.279	0.304	0.326	0.347	0.361
18 months	0.146	0.179	0.211	0.242	0.271	0.298	0.322	0.345	0.361
15 months	0.130	0.164	0.197	0.230	0.262	0.291	0.317	0.342	0.361
12 months	0.111	0.146	0.181	0.216	0.250	0.282	0.312	0.339	0.361
9 months	0.090	0.125	0.162	0.199	0.237	0.272	0.305	0.336	0.361
6 months	0.065	0.099	0.137	0.178	0.219	0.259	0.296	0.331	0.361
3 months	0.034	0.065	0.104	0.150	0.197	0.243	0.286	0.326	0.361
0 months			0.042	0.115	0.179	0.233	0.281	0.323	0.361

This redemption feature differs from the typical warrant redemption features used in many other blank check offerings, which typically only provide for a redemption of warrants for cash (other than the private placement warrants) when the trading price for our Class A ordinary shares exceeds \$18.00 per share for a specified period of time. This redemption feature is structured to allow for all of the outstanding warrants to be redeemed when our Class A ordinary shares are trading at or above \$10.00 per share, which may be at a time when the trading price of our Class A ordinary shares is below the exercise price of the public warrants. We have established this redemption feature to provide us with the flexibility to redeem the public warrants without the public warrants having to reach the \$18.00 per share threshold set forth above under "*Redemption of warrants when the price per Class A ordinary share equals or exceeds \$18.00.*" Holders choosing to exercise their warrants in connection with a redemption pursuant to this feature will, in effect, receive a number of shares for their warrants based on an option pricing model. This redemption right provides us with an additional mechanism by which to redeem all of the outstanding warrants, and therefore have certainty as to our capital structure as the public warrants would no longer be outstanding and would have been exercised or redeemed. We will be required to pay the applicable redemption price to warrant holders if we choose to exercise this redemption right and it will allow us to quickly proceed with a redemption of the public warrants in our best interest to do so. As such, we would redeem the public warrants in this manner when we believe it is in our best interest to update our capital structure to remove the public warrants and pay the redemption price to the warrant holders.

As stated above, we can redeem the public warrants when our Class A ordinary shares are trading at a price starting at \$10.00, which is below the exercise price of \$11.50, because it will provide certainty with respect to our capital structure and cash position while providing warrant holders with the opportunity to exercise their warrants on a cashless basis for the applicable number of shares. If we choose to redeem the public warrants when our Class A ordinary shares are trading at a price below the exercise price of the public warrants, this could result in the warrant holders receiving fewer of our Class A ordinary shares than they would have received if they had chosen to wait to exercise their warrants for our Class A ordinary shares if and when such Class A ordinary shares were trading at a price higher than the exercise price of \$11.50.

No fractional Class A ordinary shares will be issued upon exercise. If, upon exercise, a holder would be entitled to receive a fractional interest in a share, we will round down to the nearest whole number of the number of our Class A ordinary shares to be issued to the holder. If, at the time of redemption, the public warrants are exercisable for a security other than our Class A ordinary shares pursuant to the Warrant Agreement (for instance, if we are not the surviving company in the Business Combination), the public warrants may be exercised for such security. At such time as the public warrants become exercisable for a security other than our Class A ordinary shares our commercially reasonable efforts to register under the Securities Act the security issuable upon the exercise of the public warrants.

*Redemption Procedures.* A holder of a warrant may notify us in writing in the event it elects to be subject to a requirement that such holder will not have the right to exercise such warrant, to the extent that after giving effect to such exercise, such person (together with such person's affiliates), to the Warrant Agent's actual knowledge, would beneficially own in excess of 9.8% (or such other amount as a holder may specify) of our Class A ordinary shares issued and outstanding immediately after giving effect to such exercise.

Anti-dilution Adjustments. If the number of issued and outstanding Class A ordinary shares is increased by a capitalization or share dividend payable in our Class A ordinary shares, or by a split-up of our Class A ordinary shares or other similar event, then, on the effective date of such capitalization or share dividend, split-up or similar event, the number of our Class A ordinary shares issuable on exercise of each warrant will be increased in proportion to such increase in the issued and outstanding Class A ordinary shares. A rights offering made to all or substantially all holders of our Class A ordinary shares to purchase our Class A ordinary shares at a price less than the "historical fair market value" (as defined below) will be deemed a share dividend of a number of our Class A ordinary shares equal to the product of (1) the number of our Class A ordinary shares actually sold in such rights offering (or issuable under any other equity securities sold in such rights offering and (y) the historical fair market value. For these purposes, (1) if the rights offering is for securities convertible into or exercisable for our Class A ordinary shares, there will be taken into account any consideration received for such rights, as well as any additional amount payable upon exercise or conversion and (2) "historical fair market value" means the volume weighted average price of our Class A ordinary shares during the 10 trading day period ending on the trading day prior to the first date on which our Class A ordinary shares trade on the applicable exchange or in the applicable market, regular way, without the right to receive such rights.

In addition, if we, at any time while the public warrants are outstanding and unexpired, pay to all or substantially all of the holders of our Class A ordinary shares a dividend or make a distribution in cash, securities or other assets to the holders of our Class A ordinary shares on account of such Class A ordinary shares (or other securities into which the public warrants are convertible), other than (a) as described above, or (b) any cash dividends or cash distributions which, when combined on a per share basis with all other cash dividends and cash distributions paid on our Class A ordinary shares during the 365-day period ending on the date of declaration of such dividend or distribution does not exceed \$0.50 (as adjusted for share sub-divisions, share dividends, rights issuances, consolidations, recognizations, recapitalizations and other similar transactions) but only with respect to the amount of the aggregate cash dividends or cash distributions equal to or less than \$0.50 per share, then the warrant exercise price will be decreased, effective immediately after the effective date of such event, by the amount of cash and/or the fair market value of any securities or other assets paid on each Class A ordinary share in respect of such event.

If the number of issued and outstanding Class A ordinary shares is decreased by a consolidation, combination, reverse share sub-division or reclassification of our Class A ordinary shares or other similar event, then, on the effective date of such consolidation, combination, reverse share sub-division, reclassification or similar event, the number of our Class A ordinary shares issuable on exercise of each warrant will be decreased in proportion to such decrease in issued and outstanding Class A ordinary shares.

Whenever the number of our Class A ordinary shares purchasable upon the exercise of the public warrants is adjusted, as described above, the warrant exercise price will be adjusted by multiplying the warrant exercise price immediately prior to such adjustment by a fraction (x) the numerator of which will be the number of our Class A ordinary shares purchasable upon the exercise of the public warrants immediately prior to such adjustment and (y) the denominator of which will be the number of our Class A ordinary shares so purchasable immediately thereafter.

In case of any reclassification or reorganization of the issued and outstanding Class A ordinary shares (other than those described above or that solely affects the par value of such Class A ordinary shares), or in the case of any merger or consolidation of us with or into another corporation (other than a merger or consolidation in which we are the continuing corporation and that does not result in any reclassification or reorganization of our issued and outstanding Class A ordinary shares), or in the case of any sale or conveyance to another corporation or entity of the assets or other property of us as an entirety or substantially as an entirety in connection with which we are dissolved, the holders of the public warrants will thereafter have the right to purchase and receive, upon the basis and upon the terms and conditions specified in the public warrants and in lieu of our Class A ordinary shares immediately theretofore purchasable and receivable upon the exercise of the rights represented thereby, the kind and amount of shares, stock or other equity securities or property (including cash) receivable upon such reclassification, reorganization, merger or consolidation, or upon a dissolution following any such sale or transfer, that the holder of the public warrants would have received if such holder had exercised their warrants immediately prior to such event. However, if such holders were entitled to exercise a right of election as to the kind or amount of securities, cash or other assets receivable upon such merger or consolidation, then the kind and amount of securities, cash or other assets for which each warrant will become exercisable will be deemed to be the weighted average of the kind and amount received per share by such holders in such merger or consolidation that affirmatively make such election, and if a tender, exchange or redemption offer has been made to and accepted by such holders under circumstances in which, upon completion of such tender or exchange offer, the maker thereof, together with members of any group (within the meaning of Rule 13d-5(b)(1) under the Exchange Act) of which such maker is a part, and together with any affiliate or associate of such maker (within the meaning of Rule 12b-2 under the Exchange Act) and any members of any such group of which any such affiliate or associate is a part, own beneficially (within the meaning of Rule 13d-3 under the Exchange Act) more than 50% of the issued and outstanding Class A ordinary shares, the holder of a warrant will be entitled to receive the highest amount of cash, securities or other property to which such holder would actually have been entitled as a shareholder if such warrant holder had exercised the warrant prior to the expiration of such tender or exchange offer, accepted such offer and all of our Class A ordinary shares held by such holder had been purchased pursuant to such tender or exchange offer, subject to adjustment (from and after the consummation of such tender or exchange offer) as nearly equivalent as possible to the adjustments provided for in the Warrant Agreement. Additionally, if less than 70% of the consideration receivable by the holders of our Class A ordinary shares in such a transaction is payable in the form of ordinary shares in the successor entity that is listed for trading on a national securities exchange or is quoted in an established over-the-counter market, or is to be so listed for trading or quoted immediately following such event, and if the registered holder of the warrant properly exercises the warrant within 30 days following public disclosure of such transaction, the warrant exercise price will be reduced as specified in the Warrant Agreement based on the per share consideration minus Black-Scholes Warrant Value (as defined in the Warrant Agreement) of the warrant.



The warrants are issued in registered form under a Warrant Agreement between the Warrant Agent and us. The Warrant Agreement provides that (a) the terms of the public warrants may be amended without the consent of any holder for the purpose of (i) curing any ambiguity or correct any mistake, including to conform the provisions of the Warrant Agreement to the description of the terms of the public warrants and the Warrant Agreement set forth in this prospectus, or defective provision or (ii) adding or changing any provisions with respect to matters or questions arising under the Warrant Agreement as the parties to the Warrant Agreement may deem necessary or desirable and that the parties deem to not adversely affect the rights of the registered holders of the public warrants and (b) all other modifications or amendments require the vote or written consent of at least 65% of the then outstanding public warrants and, solely with respect to any amendment to the terms of the private placement warrants or working capital warrants, at least 65% of the then outstanding private placement with respect to the private placement warrants, respectively. You should review a copy of the Warrant Agreement, which is filed as an exhibit to the registration statement of which this prospectus forms part, for a complete description of the terms and conditions applicable to the public warrants.

The warrant holders do not have the rights or privileges of holders of ordinary shares and any voting rights until they exercise their warrants and receive our Class A ordinary shares. After the issuance of our Class A ordinary shares upon exercise of the public warrants, each holder will be entitled to one vote for each share held of record on all matters to be voted on by shareholders.

We have agreed that, subject to applicable law, any action, proceeding or claim against us arising out of or relating in any way to the Warrant Agreement will be brought and enforced in the courts of the State of New York or the U.S. District Court for the Southern District of New York, and we irrevocably submit to such jurisdiction, which jurisdiction will be the exclusive forum for any such action, proceeding or claim. This provision applies to claims under the Securities Act but does not apply to claims under the Exchange Act or any claim for which the federal district courts of the U.S. are the sole and exclusive forum.

## **Private Placement Warrants**

So long as they are held by our Sponsor or its permitted transferees, the private placement warrants will not be transferable, assignable or salable until 30 days after the Closing Date (except, among other limited exceptions, to our directors and officers and other persons or entities affiliated with our Sponsor) and they will not be redeemable by us (except as described above under "- *Redeemable Warrants - Public Shareholders' Warrants - Redemption of warrants when the price per Class A ordinary share equals or exceeds \$10.00*") so long as they are held by our Sponsor or its permitted transferees. Our Sponsor, or its permitted transferees, has the option to exercise the private placement warrants on a cashless basis and have certain registration rights described herein.

Otherwise, the private placement warrants have terms and provisions that are identical to those of the public warrants. If the private placement warrants are held by holders other than our Sponsor or its permitted transferees, the private placement warrants will be redeemable by us in all redemption scenarios and exercisable by the holders on the same basis as the public warrants.

Except as described under "—*Redeemable Warrants*—*Public Shareholders' Warrants*—*Redemption of warrants when the price per Class A ordinary share equals or exceeds \$10.00,*" if holders of the private placement warrants elect to exercise them on a cashless basis, they would pay the exercise price by surrendering his, her or its warrants for that number of our Class A ordinary shares equal to the quotient obtained by dividing (x) the product of the number of our Class A ordinary shares underlying the public warrants, multiplied by the excess of the "historical fair market value" (defined below) less the exercise price of the public warrants by (y) the historical fair market value. For these purposes, the "historical fair market value" shall mean the average last reported sale price of our Class A ordinary shares for the 10 trading days ending on the third trading day prior to the date on which the notice of warrant exercise is sent to the Warrant Agent.

## Other Jersey, Channel Islands Law Considerations

### Purchase of our Own Ordinary Shares

As with declaring a dividend, we may not buy back or redeem our shares unless our directors who are to authorize the buyback or redemption have made a statutory solvency statement that, immediately following the date on which the buyback or redemption is proposed, we will be able to discharge our liabilities as they fall due and, having regard to prescribed factors, we will be able to continue to carry on business and discharge our liabilities as they fall due for the 12 months immediately following the date on which the buyback or redemption is proposed (or until we are dissolved on a solvent basis, if earlier).

If the above conditions are met, we may purchase our ordinary shares in the manner described below.

We may purchase on a stock exchange our own fully paid ordinary shares pursuant to a special resolution of our shareholders.

We may purchase our own fully paid ordinary shares other than on a stock exchange pursuant to a special resolution of our shareholders, but only if the purchase is made on the terms of a written purchase contract which has been approved in advance by an ordinary resolution of our shareholders. The shareholder from whom we propose to purchase or redeem ordinary shares is not entitled to vote in respect of the ordinary shares to be purchased.

We may fund a redemption or purchase of our own ordinary shares from any source. We cannot purchase our ordinary shares if, as a result of such purchase, only redeemable ordinary shares would remain in issue. If authorized by a resolution of our shareholders, any shares that we redeem or purchase may be held by us as treasury shares. Any shares held by us as treasury shares may be cancelled, sold, transferred for the purposes of or under an employee share scheme or held without cancelling, selling or transferring them. Shares redeemed or purchased by us are cancelled where we have not been authorized to hold such shares as treasury shares.

### Mandatory Purchases and Acquisitions

The Jersey Companies Law provides that where a person has made an offer to acquire a class or all of our outstanding ordinary shares not already held by the person and has as a result of such offer acquired or contractually agreed to acquire 90% or more of such outstanding ordinary shares, that person is then entitled (and may be required) to acquire the remaining ordinary shares. In such circumstances, a holder of any such remaining ordinary shares may apply to the courts of Jersey for an order that the person making such offer not be entitled to purchase the holder's ordinary shares or that the person purchase the holder's ordinary shares on terms different to those under which the person made such offer.

Other than as described below under "-U.K. City Code on Takeovers and Mergers," we are not subject to any regulations under which a shareholder that acquires a certain level of share ownership is then required to offer to purchase all of our remaining ordinary shares on the same terms as such shareholder's prior purchase.

## **Compromises and Arrangements**

Where we and our creditors or shareholders or a class of either of them propose a compromise or arrangement between us and our creditors or our shareholders or a class of either of them (as applicable), the courts of Jersey may order a meeting of the creditors or class of creditors or of our shareholders or class of shareholders (as applicable) to be called in such a manner as the court directs. Any compromise or arrangement approved by a majority in number present and voting at the meeting representing 75% or more in value of the creditors or 75% or more of the voting rights of shareholders or class of either of them (as applicable) if sanctioned by the court, is binding upon us and all the creditors, shareholders or members of the specific class of either of them (as applicable).



Whether our capital is to be treated as being divided into a single or multiple class(es) of shares is a matter to be determined by the court. The court may in its discretion treat a single class of shares as multiple classes, or multiple classes of shares as a single class, for the purposes of the shareholder approval referred to above taking into account all relevant circumstances, which may include circumstances other than the rights attaching to the shares themselves.

## U.K. City Code on Takeovers and Mergers

The U.K. City Code on Takeovers and Mergers (the "Takeover Code") applies, among other things, (i) to an offer for a public company whose registered office is in the Channel Islands and whose securities are admitted to trading on a regulated market or a multilateral trading facility in the United Kingdom or any stock exchange in the Channel Islands or the Isle of Man, or (ii) if the company is a public company and is considered by the Panel on Takeovers and Mergers (the "Takeover Panel"), to have its place of central management and control in the United Kingdom or the Channel Islands or the Isle of Man (in each case, a "Code Company"). This is known as the "residency test." Under the Takeover Code, the Takeover Panel will determine whether we have our place of central management and control in the United Kingdom, the Channel Islands or the Isle of Man by looking at various factors, including the structure of our Board, the functions of the directors, and where they are resident.

If at the time of a takeover offer, the Takeover Panel determines that the residency test is satisfied and we have our place of central management and control in the United Kingdom, the Channel Islands or the Isle of Man, we would be subject to a number of rules and restrictions, including but not limited to the following: (i) our ability to enter into deal protection arrangements with a bidder would be extremely limited; (ii) we might not, without the approval of our shareholders, be able to perform certain actions that could have the effect of frustrating an offer, such as issuing shares or carrying out acquisitions or disposals; and (iii) we would be obliged to provide equality of information to all bona fide competing bidders. The Takeover Code also contains certain rules in respect of mandatory offers for Code Companies. Under Rule 9 of the Takeover Code, if a person:

- acquires an interest in shares of a Code Company that, when taken together with shares in which persons acting in concert with such person are interested, carry 30% or more of the voting rights of the Code Company; or
- who, together with persons acting in concert with such person, is interested in shares that in the aggregate carry not less than 30% and not more than 50% of the voting rights in the Code Company, acquires additional interests in shares that increase the percentage of shares carrying voting rights in which that person is interested,

the acquirer, and, depending on the circumstances, its concert parties, would be required (except with the consent of the Takeover Panel) to make a cash offer (or provide a cash alternative) for the Code Company's outstanding shares at a price not less than the highest price paid for any interests in the shares by the acquirer or its concert parties during the previous 12 months.

We have our place of central management and control in Jersey (one of the Channel Islands). Therefore, based upon our current and intended plans for our directors and management, for the purposes of the Takeover Code, we believe that the residency test is met. Therefore, the Takeover Code should apply to us. It is possible that in the future changes in our Board's composition, changes in the Takeover Panel's interpretation of the Takeover Code, or other events may cause the Takeover Code not to apply to us.

# Jersey Regulatory Matters

The JFSC has given, and has not withdrawn, its consent under Article 2 of the Control of Borrowing (Jersey) Order 1958 to the issue of our ordinary shares. The JFSC is protected by the Control of Borrowing (Jersey) Law 1947 against any liability arising from the discharge of its functions under that law.

# **Transfer Agent and Warrant Agent**

The transfer agent for our Class A ordinary shares and warrant agent for our warrants is Continental.

## U.S. FEDERAL INCOME TAX CONSIDERATIONS

The following is a discussion of U.S. federal income tax considerations generally applicable to the ownership and disposition of Class A ordinary shares or public warrants by U.S. Holders. This discussion addresses only those holders of Waldencast securities that hold Class A ordinary shares and warrants as capital assets within the meaning of the Code (generally, property held for investment), and assumes that any distributions made (or deemed made) by us on our securities and any consideration received (or deemed received) by a holder in consideration for the sale or other disposition of our securities will be in U.S. dollars. This discussion does not discuss all aspects of U.S. federal income taxation that may be relevant to holders in light of their particular circumstances or status, including:

- the Sponsor or our officers or directors;
- financial institutions or financial services entities;
- broker-dealers;
- taxpayers that are subject to the mark-to-market accounting rules;
- tax-exempt entities;
- governments or agencies or instrumentalities thereof;
- insurance companies;
- regulated investment companies or real estate investment trusts;
- expatriates or former long-term residents of the U.S.;
- persons that actually or constructively own five percent or more of our voting shares or five percent or more of the total value of any class of our shares;
- persons that acquired our ordinary shares pursuant to an exercise of employee share options, in connection with employee share incentive plans or otherwise
  as compensation or in connection with the performance of services;
- persons that hold our ordinary shares as part of a straddle, constructive sale, hedging, conversion or other integrated or similar transaction; and
- persons whose functional currency is not the U.S. dollar.

This discussion is based on the Code, proposed, temporary and final Treasury Regulations promulgated under the Code, and judicial and administrative interpretations thereof, all as of the date hereof. All of the foregoing is subject to change, which change could apply retroactively and could affect the tax considerations described herein. This discussion does not address U.S. federal taxes other than those pertaining to U.S. federal income taxation (such as estate or gift taxes, the alternative minimum tax or the Medicare tax on investment income), nor does it address any aspects of U.S. state or local or non-U.S. taxation.

We have not and do not intend to seek any rulings from the IRS regarding any of the U.S. federal income tax considerations described herein. There can be no assurance that the IRS will not take positions inconsistent with the considerations discussed below or that any such positions would not be sustained by a court.

This discussion does not consider the tax treatment of partnerships or other pass-through entities or persons who hold our securities through such entities. If a partnership (or any entity or arrangement so characterized for U.S. federal income tax purposes) holds our securities, the tax treatment of such partnership and a person treated as a partner of such partnership will generally depend on the status of the partner and the activities of the partnership. Partnerships holding any of our securities and persons that are treated as partners of such partnerships should consult their tax advisors.

# EACH HOLDER SHOULD CONSULT ITS TAX ADVISOR WITH RESPECT TO THE PARTICULAR TAX CONSEQUENCES TO SUCH HOLDER OF THE OWNERSHIP AND DISPOSITION OF OUR SECURITIES, INCLUDING THE APPLICABILITY AND EFFECTS OF U.S. FEDERAL, STATE AND LOCAL AND NON-U.S. TAX LAWS, AS WELL AS ANY APPLICABLE TAX TREATIES.



As used herein, a "U.S. Holder" is a beneficial owner of Class A ordinary shares (as the case may be) who or that is, for U.S. federal income tax purposes:

- 1. an individual citizen or resident of the U.S.,
- 2. a corporation (or other entity that is treated as a corporation for U.S. federal income tax purposes) that is created or organized (or treated as created or organized) in or under the laws of the U.S. or any state thereof or the District of Columbia,
- 3. an estate whose income is subject to U.S. federal income tax regardless of its source, or
- 4. a trust if (i) a U.S. court can exercise primary supervision over the administration of such trust and one or more U.S. persons have the authority to control all substantial decisions of the trust or (ii) it has a valid election in place to be treated as a U.S. person.

## Tax Residence of Waldencast for U.S. Federal Income Tax Purposes

A corporation is generally considered for U.S. federal income tax purposes to be a tax resident in the jurisdiction of its organization or incorporation. Section 7874 of the Code provides an exception to this general rule, under which a non-U.S. incorporated entity may, in certain circumstances, be treated as a U.S. corporation for U.S. federal income tax purposes. These rules are complex and there is limited guidance regarding their application.

Based on the rules in effect currently and at the time of the Business Combination, the relative values of Obagi and Milk, and the terms of the Business Combination, we do not expect Waldencast, which is incorporated under the laws of Jersey, to be treated as a U.S. corporation for U.S. federal income tax purposes by virtue of Section 7874 of the Code as a result of the Business Combination. Nevertheless, because the rules and exceptions under Section 7874 of the Code are complex, subject to factual and legal uncertainties, and may change in the future (possibly with retroactive effect), there can be no assurance that we will not be treated as a U.S. corporation for U.S. federal income tax purposes. In addition, it is possible that a future acquisition of the stock or assets of a U.S. corporation could result in our being treated as a U.S. corporation at the time of the Business Combination.

If we were to be treated as a U.S. corporation for U.S. federal income tax purposes, we could be subject to liability for additional U.S. income taxes, and the gross amount of any dividend payments to our non-U.S. shareholders could be subject to 30% U.S. withholding tax, depending on the application of any income tax treaty that might apply to reduce the withholding tax. If Holdco 1 were to be disregarded, or Waldencast were otherwise to be treated as a direct partner in Waldencast LP, dividend payments by us could be treated as wholly or partially U.S.-source for foreign tax credit and other U.S. federal income tax purposes even if Waldencast plc is treated as a non-U.S. corporation under Section 7874 of the Code.

The remainder of this discussion assumes that we will not be treated as a U.S. corporation for U.S. federal income tax purposes under Section 7874 of the Code.

## U.S. Federal Income Tax Considerations of the Ownership and Disposition of Our Securities

## Taxation of Dividends and Other Distributions on Class A ordinary shares

Subject to the PFIC rules discussed below, if we make a distribution of cash or other property to a U.S. Holder of Class A ordinary shares, such distribution will generally be treated as a dividend for U.S. federal income tax purposes to the extent the distribution is paid out of our current or accumulated earnings and profits (as determined under U.S. federal income tax principles). Such dividends will be taxable to a corporate U.S. Holder at regular rates and will not be eligible for the dividends-received deduction generally allowed to domestic corporations in respect of dividends received from other domestic corporations.

Distributions in excess of such earnings and profits will generally be applied against and reduce the U.S. Holder's basis in its Class A ordinary shares (but not below zero) and, to the extent in excess of such basis, will be treated as gain from the sale or exchange of such Class A ordinary shares. We may not determine our earnings and profits on the basis of U.S. federal income tax principles, however, in which case any distribution paid by us will be treated as a dividend.

With respect to non-corporate U.S. Holders, dividends will generally be taxed at preferential long-term capital gains rates only if (i) the Class A ordinary shares are readily tradable on an established securities market in the U.S. or (ii) we are eligible for the benefits of an applicable income tax treaty, in each case provided that we are not treated as a PFIC in the taxable year in which the dividend was paid or in the previous year and certain holding period or other requirements are met. However, it is unclear whether the redemption rights with respect to the Waldencast Class A ordinary shares may have prevented the holding period of the Waldencast plc Class A ordinary shares from commencing prior to the termination of such rights. U.S. Holders should consult their tax advisors regarding the availability of the lower rate for any dividends paid with respect to our Class A ordinary shares.

## Possible Constructive Distributions

The terms of each warrant provide for an adjustment to the number of shares for which the warrant may be exercised or to the exercise price of the warrant in certain events. An adjustment which has the effect of preventing dilution generally is not taxable. However, the U.S. Holders of our warrants would be treated as receiving a constructive distribution from us if, for example, the adjustment increases the warrant holders' proportionate interest in our assets or earnings and profits (e.g., through an increase in the number of ordinary shares that would be obtained upon exercise or through a decrease to the exercise price) as a result of a distribution of cash to the holders of our ordinary shares which is taxable to the holders of such ordinary shares as a distribution. Such constructive distribution would be subject to tax as if the U.S. Holders of our warrants received a cash distribution from us equal to the fair market value of such increased interest.

#### Taxation on the Disposition of our Class A ordinary shares and Warrants

Subject to the PFIC rules discussed below, upon a sale or other taxable disposition of ordinary shares or warrants, a U.S. Holder will generally recognize capital gain or loss. The amount of gain or loss recognized will generally be equal to the difference between (i) the sum of the amount of cash and the fair market value of any property received in such disposition and (ii) the U.S. Holder's adjusted tax basis in such ordinary shares or warrants disposed of. A U.S. Holder's adjusted tax basis in its ordinary shares or warrants will generally equal the U.S. Holder's acquisition cost reduced by any prior distributions treated as a return of capital. See "*Exercise, Lapse or Redemption of a Warrant*" below for a discussion regarding a U.S. Holder's basis in an ordinary share acquired pursuant to the exercise of a warrant.

Under tax law currently in effect, long-term capital gains recognized by non-corporate U.S. Holders are generally subject to U.S. federal income tax at a reduced rate of tax. Capital gain or loss will constitute long-term capital gain or loss if the U.S. Holder's holding period for the ordinary shares or warrants exceeds one year. However, it is unclear whether the redemption rights with respect to the Class A ordinary shares may have prevented the holding period of the Class A ordinary shares from commencing prior to the termination of such rights. The deductibility of capital losses is subject to various limitations.

## Exercise, Lapse or Redemption of a Warrant

Subject to the PFIC rules discussed below and except as discussed below with respect to the cashless exercise of a warrant, a U.S. Holder will generally not recognize gain or loss upon the exercise of a warrant. An ordinary share acquired pursuant to the exercise of a warrant for cash will generally have a tax basis equal to the U.S. Holder's tax basis in the warrant, increased by the amount paid to exercise the warrant. It is unclear whether a U.S. Holder's holding period for the ordinary share will commence on the date of exercise of the warrant or the day following the date of exercise of the warrant; in either case, the holding period will not include the period during which the U.S. Holder held the warrant. If a warrant is allowed to lapse unexercised, a U.S. Holder will generally recognize a capital loss equal to such holder's tax basis in the warrant.

The tax consequences of a cashless exercise of a warrant are not clear under current U.S. federal income tax law. A cashless exercise may be tax-free, either because the exercise is not a realization event or because the exercise is treated as a "recapitalization" within the meaning of Section 368(a)(1)(E) of the Code. Although we expect a U.S. Holder's cashless exercise of our warrants (including after we provide notice of our intent to redeem warrants for cash) to be treated as a recapitalization, a cashless exercise could alternatively be treated as a taxable exchange in which gain or loss would be recognized.



In either tax-free situation, a U.S. Holder's tax basis in the ordinary shares received generally would equal the U.S. Holder's tax basis in the warrants. If the cashless exercise was not a realization event, it is unclear whether a U.S. Holder's holding period for the ordinary shares would be treated as commencing on the date of exercise of the warrant or the day following the date of exercise of the warrant. If the cashless exercise were treated as a recapitalization, the holding period of the ordinary shares would include the holding period of the warrants.

It is also possible that a cashless exercise could be treated as a taxable exchange in which gain or loss would be recognized. In such event, a U.S. Holder could be deemed to have surrendered warrants with an aggregate fair market value equal to the exercise price for the total number of warrants to be exercised. The U.S. Holder would recognize capital gain or loss in an amount equal to the difference between the fair market value of the warrants deemed surrendered and the U.S. Holder's adjusted tax basis in such warrants. In this case, a U.S. Holder's tax basis in the ordinary shares received would equal the sum of the U.S. Holder's initial investment in the warrants exercised and the exercise price of such warrants. It is unclear whether a U.S. Holder's holding period for the ordinary shares would commence on the date of exercise of the warrants or the day following the date of exercise of the warrants.

Because of the absence of authority on the U.S. federal income tax treatment of a cashless exercise, there can be no assurance which, if any, of the alternative tax consequences and holding periods described above would be adopted by the IRS or a court of law. Accordingly, U.S. Holders should consult their tax advisors regarding the tax consequences of a cashless exercise.

Subject to the PFIC rules described below, if we redeem warrants for cash pursuant to the redemption provisions described in the section of this prospectus entitled "Description of Share Capital—Redeemable Warrants—Public Shareholders' Warrants" or if we purchase warrants in an open market transaction, such redemption or purchase will generally be treated as a taxable disposition to the U.S. Holder, taxed as described above under "—Taxation on the Disposition of Waldencast plc Class A Ordinary Shares and Warrants."

## **PFIC Considerations**

## Definition of a PFIC

A foreign (i.e., non-U.S.) corporation will be a PFIC for U.S. federal income tax purposes if at least 75% of its gross income in a taxable year of the foreign corporation, including its pro rata share of the gross income of any corporation in which it is considered to own at least 25% of the shares by value, is passive income. Alternatively, a foreign corporation will be a PFIC if at least 50% of its assets in a taxable year of the foreign corporation, ordinarily determined based on fair market value and averaged quarterly over the year, including its pro rata share of the assets of any corporation in which it is considered to own at least 25% of the shares by value, are held for the production of, or produce, passive income. Passive income generally includes dividends, interest, rents and royalties (other than certain rents or royalties derived from the active conduct of a trade or business) and gains from the disposition of passive assets.

Pursuant to a start-up exception, a corporation will not be a PFIC for the first taxable year the corporation has gross income, if (1) no predecessor of the foreign corporation was a PFIC; (2) the corporation satisfies the IRS that it will not be a PFIC for either of the first two taxable years following the start-up year; and (3) the corporation is not in fact a PFIC for either of those years.

# PFIC Status of Waldencast

Although a foreign corporation's PFIC determination will be made annually, absent certain elections described below, a determination that Waldencast Acquisition Corp. or Waldencast is or was a PFIC during the holding period of a U.S. Holder will continue to apply to subsequent years in which a U.S. Holder continues to hold shares in such entity (including a successor entity), whether or not such entity is a PFIC in those subsequent years. Because, following the Domestication, Waldencast is treated as the successor to Waldencast Acquisition Corp. for U.S. federal income tax purposes, any Class A ordinary shares received on the exercise of a warrant treated as exchanged for a Waldencast Acquisition Corp. warrant in the Domestication may, in the absence of certain elections described below, be treated as stock of a PFIC if Waldencast Acquisition Corp. was treated as a PFIC during the holding period of a U.S. Holder.

Based on the anticipated assets and income of the combined company and the application of the start-up exception, neither Waldencast Acquisition Corp. nor its successor Waldencast is currently expected to be treated as a PFIC for our prior taxable year ending on December 31, 2021 (the "Start-Up Year"), the current taxable year ending on December 31, 2022, or the foreseeable future. However, as further discussed below, the facts on which any determination of PFIC status are based may not be known until the close of each taxable year in question, and, in the case of the Start-Up Year, until as late as the close of the taxable year ending on December 31. 2023. Additionally, there is uncertainty regarding the application of the start-up exception.

Although Waldencast Acquisition Corp. likely met the PFIC income or asset tests for the Start-Up Year, the start-up exception is expected to apply to prevent such entity from being treated as a PFIC for the Start-Up Year provided that the combined company does not meet either test in the two taxable years subsequent to the Start-Up Year. Based on the timing of the Business Combination and the anticipated assets and income of the combined company, Waldencast is not expected to meet either test for the current taxable year or the foreseeable future. However, the precise facts on which any such determination must be based will not be known until the end of the current taxable year. Waldencast may be a PFIC for the current taxable year, or become a PFIC in the future, if the composition of its income or assets, or the market price of our Class A ordinary shares, were to change, regardless of whether our income and asset composition are as expected or the start-up exception applies. Accordingly, there can be no assurance with respect to the PFIC status of Waldencast Acquisition Corp. or Waldencast for the Start-Up Year, the current taxable year.

## Application of PFIC Rules to Ordinary Shares and Warrants

If (i) Waldencast Acquisition Corp. or Waldencast is determined to be a PFIC for any taxable year (or portion thereof) that is included in the holding period of a U.S. Holder and (ii) the U.S. Holder did not make a timely and effective QEF Election (as defined below) for the first year in its holding period in which Waldencast Acquisition Corp. or Waldencast (as the case may be) is a PFIC (such taxable year as it relates to each U.S. Holder, the "First PFIC Holding Year"), a QEF Election along with a purging election, or a "mark-to-market" election, each as described below under "QEF Election, Mark-to-Market Election and Purging Election," then such holder will generally be subject to special rules (the "Default PFIC Regime") with respect to:

- any gain recognized by the U.S. Holder on the sale or other disposition of its ordinary shares or warrants; and
- any "excess distribution" made to the U.S. Holder (generally, any distributions to such U.S. Holder during a taxable year of the U.S. Holder that are greater than 125% of the average annual distributions received by such U.S. Holder in respect of its ordinary shares or warrants during the three preceding taxable years of such U.S. Holder or, if shorter, such U.S. Holder's applicable holding period).

## Under the Default PFIC Regime:

- the U.S. Holder's gain or excess distribution will be allocated ratably over the U.S. Holder's holding period for its ordinary shares (taking into account the
  relevant holding period of any warrants exercised therefor);
- the amount of gain allocated to the U.S. Holder's taxable year in which the U.S. Holder recognized the gain or received the excess distribution, or to the period in the U.S. Holder's holding period before the first day of the first taxable year in which Waldencast Acquisition Corp. was or Waldencast is a PFIC, will be taxed as ordinary income;
- the amount of gain allocated to other taxable years (or portions thereof) of the U.S. Holder and included in such U.S. Holder's holding period will be taxed at the highest tax rate in effect for that year and applicable to the U.S. Holder; and
- an additional tax equal to the interest charge generally applicable to underpayments of tax will be imposed on the U.S. Holder in respect of the tax attributable to each such other taxable year of such U.S. Holder.



A U.S. Holder that owns (or is deemed to own) shares in a PFIC during any taxable year of the U.S. Holder may be required to file an IRS Form 8621 (whether or not the U.S. Holder makes one or more of the elections described below with respect to such shares) with such U.S. Holder's U.S. federal income tax return and provide such other information as may be required by the U.S. Treasury Department.

# ALL U.S. HOLDERS ARE URGED TO CONSULT THEIR TAX ADVISORS REGARDING THE EFFECTS OF THE PFIC RULES ON THE OWNERSHIP OR DISPOSITION OF CLASS A ORDINARY SHARES AND WARRANTS, INCLUDING THE IMPACT OF ANY PROPOSED OR FINAL TREASURY REGULATIONS.

## QEF Election, Mark-to-Market Election and Purging Election

In general, if Waldencast Acquisition Corp or Waldencast is determined to be a PFIC, a U.S. Holder may avoid the Default PFIC Regime with respect to its ordinary shares by making a timely and effective "qualified electing fund" ("QEF") election under Section 1295 of the Code (a "QEF Election") for such holder's First PFIC Holding Year. In order to comply with the requirements of a QEF Election with respect to our Class A ordinary shares, a U.S. Holder must receive a PFIC Annual Information Statement from Waldencast. If we determine we are a PFIC for any taxable year, we may endeavor to provide to a U.S. Holder such information as the IRS may require, including a PFIC Annual Information Statement, in order to enable the U.S. Holder to make and maintain a QEF Election. However, there is no assurance that we will so endeavor, or that we will have timely knowledge of our status as a PFIC in the future or of the required information to be provided. U.S. Holders should consult their tax advisors with respect to any QEF Election previously made with respect to our ordinary shares.

A U.S. Holder may not make a QEF election with respect to its warrants to acquire our ordinary shares. As a result, if a U.S. Holder sells or otherwise disposes of such warrants (other than upon exercise of such warrants), any gain recognized will generally be subject to the special tax and interest charge rules treating the gain as an excess distribution, as described above, if we were a PFIC at any time during the period the U.S. Holder held the warrants. If a U.S. Holder that exercises such warrants properly makes a QEF election with respect to the newly acquired ordinary shares (or has previously made a QEF election with respect to our ordinary shares), the QEF election will apply to the newly acquired ordinary shares, but the adverse tax consequences relating to PFIC shares, adjusted to take into account the current income inclusions resulting from the QEF election, will continue to apply with respect to such newly acquired ordinary shares (which will generally be deemed to have a holding period for purposes of the PFIC rules that includes the period the U.S. Holder held the warrants), unless the U.S. Holder makes a purging election. Under one type of purging election, the U.S. Holder will be deemed to have sold such shares at their fair market value on the last day of the last year in which Waldencast is treated as a PFIC, and any gain recognized on such deemed sale will be treated as an excess distribution, as described above. As a result of this election, the U.S. Holder will have additional basis (to the extent of any gain recognized in the deemed sale) and, solely for purposes of the PFIC rules, a new holding period in such holder's Class A ordinary shares. U.S. Holders should consult their tax advisors regarding the application of the purging elections rules to their particular circumstances.

If a U.S. Holder has made a QEF election with respect to our ordinary shares, and the special tax and interest charge rules do not apply to such shares (because of a timely QEF election for such holder's First PFIC Holding Year or a purge of the PFIC taint pursuant to a purging election, as described above), any gain recognized on the sale of our ordinary shares will generally be taxable as capital gain and no interest charge will be imposed under the PFIC rules. U.S. Holders of a QEF are currently taxed on their pro rata shares of its earnings and profits, whether or not distributed. Any subsequent distribution of such earnings and profits that were previously included in income generally should not be taxable as a dividend to such U.S. Holders. The tax basis of a U.S. Holder's shares in a QEF will be increased by amounts that are included in income, and decreased by amounts distributed but not taxed as dividends, under the above rules. Such U.S. Holder will not be subject to the QEF inclusion regime with respect to such shares for any taxable year of us that ends within or with a taxable year of the U.S. Holder and in which we are not a PFIC. On the other hand, if the QEF election is not effective for each of our taxable years in which we are a PFIC and the U.S. Holder holds (or is deemed to hold) our ordinary shares, the PFIC rules discussed above will continue to apply to such shares unless the holder makes a purging election, as described above, and pays the tax and interest charge with respect to the gain inherent in such shares attributable to the pre-QEF election period.

The QEF election is made on a shareholder-by-shareholder basis and, once made, can be revoked only with the consent of the IRS. A U.S. Holder generally makes a QEF election by attaching a completed IRS Form 8621 (Return by a Shareholder of a Passive Foreign Investment Company or Qualified Electing Fund), including the information provided in a PFIC Annual Information Statement, to a timely filed U.S. federal income tax return for the tax year to which the election relates. Retroactive QEF elections generally may be made only by filing a protective statement with such return and if certain other conditions are met or with the consent of the IRS. U.S. Holders should consult their own tax advisors regarding the availability and tax consequences of a retroactive QEF election under their particular circumstances.

Alternatively, if a U.S. Holder, at the close of its taxable year, owns (or is deemed to own) shares in a PFIC that are treated as marketable shares, the U.S. Holder may make a mark-to-market election with respect to such shares for such taxable year. If the U.S. Holder makes a valid mark-to-market election for such holder's First PFIC Holding Year, such holder will generally not be subject to the Default PFIC Regime in respect of its ordinary shares as long as such shares continue to be treated as marketable shares. Instead, the U.S. Holder will generally include as ordinary income for each year in its holding period that Waldencast plc or Waldencast is treated as a PFIC the excess, if any, of the fair market value of its ordinary shares at the end of its taxable year over the adjusted basis in its ordinary shares. The U.S. Holder also will be allowed to take an ordinary loss in respect of the excess, if any, of the adjusted basis of its Class A ordinary shares over the fair market value of its ordinary shares at the end of its taxable year (but only to the extent of the net amount of previously included income as a result of the mark-to-market election). The U.S. Holder's basis in its ordinary shares will be adjusted to reflect any such income or loss amounts, and any further gain recognized on a sale or other taxable disposition of the ordinary shares in a taxable year in which Waldencast is treated as a PFIC will be treated as ordinary income. Special tax rules may also apply if a U.S. Holder makes a mark-to-market election for a taxable year after such holder's First PFIC Holding Year.

The mark-to-market election is available only for stock that is regularly traded on a national securities exchange that is registered with the Securities and Exchange Commission, including the Nasdaq. U.S. Holders should consult their own tax advisors regarding the availability and tax consequences of a mark-to-market election in respect of Waldencast plc Class A ordinary shares under their particular circumstances.

If Waldencast is a PFIC and, at any time, has a foreign subsidiary that is classified as a PFIC, U.S. Holders would be deemed to own a portion of the shares of such lower-tier PFIC, and could incur liability for the deferred tax and interest charge described above if Waldencast plc receives a distribution from, or disposes of all or part of Waldencast's interest in, the lower-tier PFIC or the U.S. Holders otherwise were deemed to have disposed of an interest in the lower-tier PFIC. A mark-to-market election would not be available with respect to such lower-tier PFIC. U.S. Holders are urged to consult their own tax advisors regarding the tax issues raised by lower-tier PFICs.

The rules dealing with PFICs and with the QEF and mark-to-market elections are very complex and are affected by various factors in addition to those described above. Accordingly, U.S. Holders of our Class A ordinary shares should consult their tax advisors concerning the application of the PFIC rules to Waldencast plc Class A ordinary shares under their particular circumstances.

THE RULES DEALING WITH PFICS ARE COMPLEX AND ARE IMPACTED BY VARIOUS FACTORS IN ADDITION TO THOSE DESCRIBED ABOVE. U.S. HOLDERS ARE URGED TO CONSULT THEIR TAX ADVISORS REGARDING THE CONSEQUENCES TO THEM OF THE PFIC RULES, INCLUDING, WITHOUT LIMITATION, WHETHER A QEF ELECTION, A MARK-TO-MARKET ELECTION OR ANY OTHER ELECTION IS AVAILABLE AND THE CONSEQUENCES TO THEM OF ANY SUCH ELECTION, AND THE IMPACT OF ANY PROPOSED OR FINAL PFIC TREASURY REGULATIONS.

## JERSEY TAX CONSIDERATIONS

This summary of Jersey taxation issues can only provide a general overview of this area and it is not a description of all the tax considerations that may be relevant to a decision to invest in our Class A ordinary shares.

The following summary of the anticipated treatment of Waldencast and holders of Class A ordinary shares (other than residents of Jersey) is based on Jersey taxation law and practice as it is understood to apply at the date of this document and may be subject to any changes in Jersey law occurring after such date. It does not constitute legal or tax advice and does not address all aspects of Jersey tax law and practice (including such tax law and practice as it applies to any land or building situate in Jersey). Legal advice should be taken with regard to individual circumstances. Prospective investors in our Class A ordinary shares should consult their professional advisers on the implications of acquiring, buying, selling or otherwise disposing of Waldencast plc common stock under the laws of any jurisdiction in which they may be liable to taxation.

Shareholders should note that tax law and interpretation can change and that, in particular, the levels and basis of, and reliefs from, taxation may change and may alter the benefits of investment in our Class A ordinary shares.

Any person who is in any doubt about their tax position or who is subject to taxation in a jurisdiction other than Jersey should consult their own professional adviser.

# **Company Residence**

Under the Income Tax (Jersey) Law 1961 (as amended) ("Tax Law"), a company shall be regarded as resident in Jersey if it is incorporated under the Jersey Companies Law unless:

- its business is centrally managed and controlled outside Jersey in a country or territory where the highest rate at which any company may be charged to tax on any part of its income is 10% or higher; and
- the company is resident for tax purposes in that country or territory.

We are resident for tax purposes in Jersey and subject to tax in Jersey.

## Summary

Under current Jersey law, there are no capital gains, capital transfer, gift, wealth or inheritance taxes, or any death or estate duties. No capital or stamp duty is levied in Jersey on the issue, conversion, redemption, or transfer of ordinary shares. On the death of an individual holder of ordinary shares (whether or not such individual was domiciled in Jersey), duty at rates of up to 0.75% of the value of the relevant ordinary shares may be payable on the registration of any Jersey probate or letters of administration which may be required in order to transfer, convert, redeem, or make payments in respect of, ordinary shares held by a deceased individual sole shareholder, subject to a cap of £100,000.

## **Income Tax**

The general rate of income tax under the Tax Law on the profits of companies regarded as resident in Jersey or having a permanent establishment in Jersey is 0% ("zero tax rating"), though certain exceptions from zero tax rating might apply.

## Withholding Tax

For so long as we are subject to a zero tax rating, or are deemed to be resident for tax purposes in Jersey, no withholding in respect of Jersey taxation will be required on payments in respect of our Class A ordinary shares to any holder of our Class A ordinary shares not resident in Jersey.



## Stamp Duty

In Jersey, no stamp duty is levied on the issue or transfer of our Class A ordinary shares except that stamp duty is payable on Jersey grants of probate and letters of administration, which will generally be required to transfer ordinary shares on the death of a holder of such ordinary shares if such holder was entered as the holder of the shares on the register maintained in Jersey. In the case of a grant of probate or letters of administration, stamp duty is levied according to the size of the estate (wherever situated in respect of a holder of ordinary shares domiciled in Jersey, or situated in Jersey in respect of a holder of ordinary shares domiciled outside Jersey) and is payable on a sliding scale at a rate of up to 0.75% on the value of an estate up to a maximum stamp duty charge of £100,000. The rules for joint holders through a nominee are different and advice relating to this form of holding should be obtained from a professional adviser.

Jersey does not otherwise levy taxes upon capital, inheritances, capital gains or gifts nor are there otherwise estate duties.

## **Goods and Services Tax**

Pursuant to the Goods and Services Tax (Jersey) Law 2007 ("GST Law"), a tax rate which is currently 5% applies to the supply of goods and services, unless the supply is regarded as exempt or zero rated, or the relevant supplier or recipient of such goods and services is registered as an "international services entity."

A company must register for GST if its turnover is greater than £300,000 in any 12-month period, and will then need to charge GST to its customers. Companies can also choose to register voluntarily.

A company may apply to be registered as an International Services Entity ("ISE") if it mainly serves non-Jersey residents. By virtue of a company being an ISE, it will not have to register for GST, will not charge GST on its supplies, and will not be charged GST on its purchases.

We will be an ISE within the meaning of the GST Law, as we satisfy the requirements of the Goods and Services Tax (International Services Entities) (Jersey) Regulations 2008, as amended. As long as we continue to be such an entity, a supply of goods or of a service made by or to us shall not be a taxable supply for the purposes of the GST Law.

# Substance Legislation

With effect from January 1, 2019, Jersey has implemented legislation to meet E.U. demands for companies to have substance in certain circumstances. Broadly, part of the legislation is intended to apply to holding companies managed and controlled in Jersey. As we are managed and controlled in Jersey, this legislation may apply to us on this basis.

# PLAN OF DISTRIBUTION

We are registering the issuance by us of up to 121,120,063 Class A ordinary shares. We are also registering the resale, from time to time, by the Selling Holders or their permitted transferees of up to 29,533,282 Class A ordinary shares and up to 18,033,332 private placement warrants.

The Selling Holders may offer and sell, from time to time, their respective Class A ordinary shares or warrants covered by this prospectus. The Selling Holders will act independently of us in making decisions with respect to the timing, manner and size of each sale. Such sales may be made on one or more exchanges or in the over-the-counter market or otherwise, at prices and under terms then prevailing or at prices related to the then current market price or in negotiated transactions. The Selling Holders may offer and sell their securities by one or more of, or a combination of, the following methods:

- on Nasdaq, in the over-the-counter market or on any other national securities exchange on which our securities are listed or traded;
- through trading plans entered into by a Selling Holder pursuant to Rule 10b5-1 under the Exchange Act that are in place at the time of an offering pursuant to this prospectus or any applicable prospectus supplement hereto that provide for periodic sales of their securities on the basis of parameters described in such trading plans;
- directly to purchasers, including through a specific bidding, auction or other process, or in in privately negotiated transactions;
- in one or more underwritten offerings;
- in block trades in which a broker-dealer will attempt to sell the offered securities as agent but may purchase and resell a portion of the block as principal to
  facilitate the transaction;
- through purchases by a broker-dealer as principal and resale by the broker-dealer for its account pursuant to this prospectus;
- in ordinary brokerage transactions and transactions in which the broker solicits purchasers;
- through the writing or settlement of options (including put or call options) or other hedging transactions, whether the options are listed on an options exchange or otherwise;
- in short sales entered into after the effective date of the registration statement of which this prospectus is a part;
- through agreements with broker-dealers to sell a specified number of the securities at a stipulated price per share or warrant;
- by pledge to secured debts and other obligations;
- to or through underwriters or agents;
- in "at the market" or through market makers or into an existing market for the securities; or
- any other method permitted pursuant to applicable law.

The Selling Holders may sell the securities at prices then prevailing, related to the then prevailing market price or at negotiated prices. The offering price of the securities from time to time will be determined by the Selling Holders and, at the time of the determination, may be higher or lower than the market price of our securities on Nasdaq or any other exchange or market.



Pursuant to the Waiver, certain Selling Holders pledged our securities owned by them. If a donee, pledgee, transferee, or other successor-in-interest intends to sell our securities in connection with a foreclosure or otherwise, we will, to the extent required, promptly file a prospectus supplement or, if necessary, a post-effective amendment to the registration statement that includes this prospectus, to name specifically such person as a Selling Holder. The Selling Holders also may transfer our securities in other circumstances, in which case the transferees, pledgees or other successors in interest will be the selling beneficial owners for purposes of this prospectus.

The Selling Holders may also sell our securities short and deliver the securities to close out their short positions or loan or pledge the securities to broker-dealers that in turn may sell the securities. The shares may be sold directly or through broker-dealers acting as principal or agent or pursuant to a distribution by one or more underwriters on a firm commitment or best-efforts basis. The Selling Holders may also enter into hedging transactions with broker-dealers. In connection with such transactions, broker-dealers of other financial institutions may engage in short sales of our securities in the course of hedging the positions they assume with the Selling Holders. The Selling Holders may also enter into options or other transactions with broker-dealers or other financial institution for securities offered by this prospectus, which securities such broker-dealer or other financial institution of securities offered by this prospectus, which securities such broker-dealer or other financial institution or effect such transaction). In connection with an underwritten offering, underwriters or agents may receive compensation in the form of discounts, concessions or commissions from the Selling Holders or from purchasers of the offered securities for whom they may act as agents. In addition, underwriters may sell the securities to or through dealers, and those dealers may receive compensation in the form of discounts, concessions or commissions from the purchasers for whom they may act as agents. The Selling Holders and any underwriters, dealers or agents participating in a distribution of the securities may be deemed to be "underwriters" within the meaning of the Securities Act, and any profit on the sale of the securities by the Selling Holders and any commissions received by broker-dealers may be deemed to be underwriting commissions under the Securities Act.

The Selling Holders party to Subscription Agreements or the Registration Rights Agreement have agreed, and the other Selling Holders may agree, to indemnify an underwriter, broker-dealer or agent against certain liabilities related to the sale of the securities, including liabilities under the Securities Act.

In order to comply with the securities laws of certain states, if applicable, the securities must be sold in such jurisdictions only through registered or licensed brokers or dealers. In addition, in certain states the securities may not be sold unless they have been registered or qualified for sale in the applicable state or an exemption from the registration or qualification requirement is available and is complied with.

The Selling Holders are subject to the applicable provisions of the Exchange Act and the rules and regulations under the Exchange Act, including Regulation M. This regulation may limit the timing of purchases and sales of any of the securities offered in this prospectus by the Selling Holders. The anti-manipulation rules under the Exchange Act may apply to sales of the securities in the market and to the activities of the Selling Holders and their affiliates. Furthermore, Regulation M may restrict the ability of any person engaged in the distribution of the securities to engage in market-making activities for the particular securities being distributed for a period of up to five business days before the distribution. The restrictions may affect the marketability of the securities and the ability of any person or entity to engage in market-making activities for the securities.

At the time a particular offer of securities is made, if required, a prospectus supplement or, if necessary, a post-effective amendment to the registration statement that includes this prospectus, will be distributed that will set forth the number of securities being offered and the terms of the offering, including the name of any underwriter, dealer or agent, the purchase price paid by any underwriter, any discount, commission and other item constituting compensation, any discount, commission or concession allowed or reallowed or paid to any dealer, and the proposed selling price to the public.

To the extent required, this prospectus may be amended and/or supplemented from time to time to describe a specific plan of distribution. Instead of selling the securities under this prospectus, the Selling Holders may sell the securities in compliance with the provisions of Rule 144 under the Securities Act, if available, or pursuant to other available exemptions from the registration requirements of the Securities Act.

## Lock-Up Agreements

Certain of our shareholders are subject to the transfer restrictions in the Letter Agreement, the Sponsor Forward Purchase Agreement and the Lock-Up Agreements, the forms of which are incorporated by reference herein as Exhibits 10.8, 10.11 and 10.5, respectively, to the registration statement of which this prospectus is a part.

# EXPENSES RELATED TO THIS OFFERING

The following table sets forth the fees and expenses payable by us in connection with the sale and distribution of the securities being registered hereby.

Expenses	 Amount
SEC registration fee	\$ 126,388.36
Legal fees and expenses	*
Accounting fees and expenses	*
Transfer agent fees and expenses	*
Miscellaneous expenses	*
Total	\$ *

\* These fees are calculated based on the securities offered and the number of issuances and accordingly cannot be defined at this time.

## LEGAL MATTERS

Skadden, Arps, Slate, Meagher & Flom LLP, New York, New York, and Maples and Calder (Jersey) LLP, Jersey, have passed upon the validity of the securities of Waldencast plc offered by this prospectus and certain other legal matters related to this prospectus.

# EXPERTS

The financial statements of Waldencast Acquisition Corp. as of December 31, 2021 and 2020, and for the year ended December 31, 2021 and for the period from December 8, 2020 (inception) through December 31, 2020, included in this prospectus have been audited by Marcum LLP, an independent registered public accounting firm, as stated in their report appearing herein, which includes an explanatory paragraph as to the company's ability to continue as a going concern. Such financial statements are included in reliance upon the report of such firm given upon their authority as experts in accounting and auditing.

The consolidated financial statements of Obagi Global Holdings Limited as of December 31, 2021 and December 31, 2020 and for each of the three years in the period ended December 31, 2021 included in this prospectus, have been audited by Deloitte & Touche LLP, an independent registered public accounting firm, as stated in their report. Such financial statements are included in reliance upon the report of such firm given their authority as experts in accounting and auditing.

The financial statements of Milk Makeup LLC as of December 31, 2021, 2020 and 2019, and for each of the three years then ended included in this prospectus have been included herein in reliance upon the report of WithumSmith+Brown, PC, independent registered public accounting firm, appearing elsewhere herein, and upon the authority of said firm as experts in accounting and auditing.

## ENFORCEABILITY OF CIVIL LIABILITY

We are a Jersey public limited company. You may have difficulty serving legal process within the U.S. upon us. You may also have difficulty enforcing, both in and outside the U.S., judgments you may obtain in U.S. courts against us in any action, including actions based upon the civil liability provisions of U.S. federal or state securities laws. Furthermore, there is doubt that the courts of Jersey would enter judgments in original actions brought in those courts predicated on U.S. federal or state securities laws. However, we may be served with process in the U.S. with respect to actions against us arising out of or in connection with violation of U.S. federal securities laws relating to offers and sales of our securities by serving our U.S. agent irrevocably appointed for that purpose. A judgment of a U.S. court is not directly enforceable in Jersey, but constitutes a cause of action which may be enforced by Jersey courts provided that:

- the applicable U.S. courts had jurisdiction over the case, as recognized under Jersey law;
- the judgment is given on the merits and is final, conclusive and non-appealable;
- the judgment relates to the payment of a sum of money, not being taxes, fines or similar governmental penalties;
- the defendant is not immune under the principles of public international law;
- the same matters at issue in the case were not previously the subject of a judgment or disposition in a separate court;
- the judgment was not obtained by fraud; and
- the recognition and enforcement of the judgment is not contrary to public policy in Jersey.

Jersey courts award compensation for the loss or damage actually sustained by the plaintiff. Although punitive damages are generally unknown to the Jersey legal system, there is no prohibition on them either by statute or customary law. Whether a particular judgment may be deemed contrary to Jersey public policy depends on the facts of each case, though judgments found to be exorbitant, unconscionable, or excessive will generally be deemed as contrary to public policy. Moreover, certain defendants may qualify for protection under Protection of Trading Interests Act 1980, an act of the U.K. extended to Jersey by the Protection of Trading Interests Act 1980 (Jersey) Order, 1983. This Act provides that a qualifying defendant is not liable for multiple damages, in excess of that required for actual compensation. A "qualifying defendant" for these purposes is a citizen of the U.K. and its Colonies (as defined in the Act), a corporation or other limited liability entity organized under the laws of the U.K., Jersey or other territory for whose international relations the U.K. is responsible or a person conducting business in Jersey.

Jersey courts cannot enter into the merits of the foreign judgment and cannot act as a court of appeal or review over the foreign courts. It is doubtful that an original action based on U.S. federal or state securities laws could be brought before Jersey courts. In addition, a plaintiff who is not resident in Jersey may be required to provide a security bond in advance to cover the potential of the expected costs of any case initiated in Jersey.

# WHERE YOU CAN FIND MORE INFORMATION

We have filed with the SEC a registration statement (including amendments and exhibits to the registration statement) on Form F-1 under the Securities Act. For purposes of this section, the term registration statement means the original registration statement and any and all amendments including the schedules and exhibits to the original registration statement or any amendment. This prospectus, which is part of the registration statement, does not contain all of the information set forth in the registration statement and the exhibits and schedules to the registration statement. For further information, we refer you to the registration statement and the exhibits and schedules filed as part of the registration statement. If a document has been filed as an exhibit to the registration statement, we refer you to the copy of the document that has been filed. Each statement in this prospectus relating to a document filed as an exhibit is qualified in all respects by the filed exhibit.

We are subject to the informational requirements of the Exchange Act that are applicable to foreign private issuers. Accordingly, we are required to file or furnish reports and other information with the SEC, including annual reports on Form 20-F and reports on Form 6-K. The SEC maintains an Internet website that contains reports and other information regarding issuers that file electronically with the SEC. Our filings with the SEC are available to the public through the SEC's website at *http://www.sec.gov.* 

As a foreign private issuer, we are exempt under the Exchange Act from, among other things, the rules prescribing the furnishing and content of proxy statements, and our executive officers, directors and principal and Selling Holders are exempt from the reporting and short-swing profit recovery provisions contained in Section 16 of the Exchange Act. In addition, we will not be required under the Exchange Act to file periodic reports and financial statements with the SEC as frequently or as promptly as U.S. companies whose securities are registered under the Exchange Act.

We maintain a corporate website at *www.waldencast.com*. Information contained on, or that can be accessed through, our website does not constitute a part of this prospectus. We have included our website address in this prospectus solely for informational purposes.

# FINANCIAL STATEMENTS WALDENCAST PLC

	Page
Report of Independent Registered Public Accounting Firm	Page F-2
Financial Statements	
Balance Sheets as of December 31, 2021 and December 31, 2020	F-3
Statements of Operations for the year ended December 31, 2021 and for the period from December 8, 2020 (inception) through December 31, 2020	F-4
Statements of Changes in Shareholders' Deficit for the year ended December 31, 2021 and for the period from December 8, 2020 (inception) through	
December 31, 2020	F-5
Statements of Cash Flows for the year ended December 31, 2021 and for the period from December 8, 2020 (inception) through December 31, 2020	F-6
Notes to Financial Statements	F-7
Condensed Financial Statements (UNAUDITED)	
Condensed Balance Sheets as of June 30, 2022 (Unaudited) and December 31, 2021	F-23
Unaudited Condensed Statements of Operations for the three and six months ended June 30, 2022 and June 30, 2021	F-24
Unaudited Condensed Statements of Changes in Shareholders' Deficit for the three and six months ended June 30, 2022 and June 30, 2021	F-25
Unaudited Condensed Statements of Cash Flows for the three and six months ended June 30, 2022 and June 30, 2021	F-26

Notes to Unaudited Condensed Financial Statements

# **OBAGI GLOBAL HOLDINGS LIMITED**

F-27

	Page
Report of Independent Registered Public Accounting Firm	F-46
Consolidated Balance Sheets as of December 31, 2021 and December 31, 2020	F-47
Consolidated Statements of Operations and Comprehensive Income (Loss) for the years ended December 31, 2021, 2020 and 2019	F-48
Consolidated Statements of Shareholder's Equity for the years ended December 31, 2021, 2020 and 2019	F-49
Consolidated Statements of Cash Flows for the years ended December 31, 2021, 2020 and 2019	F-50
Notes to Consolidated Financial Statements	F-51
Unaudited Condensed Consolidated Balance Sheets as of June 30, 2022 and December 31, 2021	F-72
Unaudited Condensed Consolidated Statements of Operations and Comprehensive Income (Loss) for the three and six months ended June 30, 2022 and	
2021	F-73
Unaudited Condensed Consolidated Statements of Shareholder's Equity for the three and six months ended June 30, 2022 and 2021	F-74
Unaudited Condensed Consolidated Statements of Cash Flows for the three and six months ended June 30, 2022 and 2021	F-75
Notes to Unaudited Condensed Consolidated Financial Statements	F-76

# MILK MAKEUP LLC

	Page
Independent Auditor's Report	F-89
Statements of Operations and Comprehensive Loss for the years ended December 31, 2021, 2020 and 2019	F-91
Balance Sheets as of December 31, 2021 and December 31, 2020	F-92
Statements of Redeemable Preferred Units and Members' Equity for the years ended December 31, 2021, 2020 and 2019	F-93
Statements of Cash Flows for the years ended December 31, 2021, 2020 and 2019	F-94
Notes to Financial Statements	F-95
Unaudited Condensed Statements of Operations and Comprehensive Income for the three and six months ended June 30, 2022 and 2021	F-109
Condensed Balance Sheets as of June 30, 2022 (unaudited) and December 31, 2021	F-110
Unaudited Condensed Statements of Redeemable Preferred Units and Members' Equity for the three and six months ended June 30, 2022 and 2021	F-111
Unaudited Condensed Statements of Cash Flows for the three and six months ended June 30, 2022 and 2021	F-112
Notes to Unaudited Condensed Financial Statements	F-113



## **Report of Independent Registered Public Accounting Firm**

To the Shareholders and Board of Directors of Waldencast Acquisition Corp.

# **Opinion on the Financial Statements**

We have audited the accompanying balance sheets of Waldencast Acquisition Corp. (the "Company") as of December 31, 2021 and 2020, the related statements of operations, changes in shareholders' deficit and cash flows for the year ended December 31, 2021 and for the period from December 8, 2020 (inception) through December 31, 2020, and the related notes (collectively referred to as the "financial statements"). In our opinion, the financial statements present fairly, in all material respects, the financial position of the Company as of December 31, 2021 and 2020, and the results of its operations and its cash flows for the year ended December 31, 2021 and for the period from December 8, 2020 (inception) through December 31, 2021 and for the period from December 8, 2020 (inception) through December 31, 2020, in conformity with accounting principles generally accepted in the United States of America.

#### **Explanatory Paragraph – Going Concern**

The accompanying financial statements have been prepared assuming that the Company will continue as a going concern. As more fully described in Note 1 to the financial statements, the Company's business plan is dependent on the completion of a business combination. As of the date of this report there is no guarantee of a successful completion of a business combination, which raises substantial doubt about the Company's ability to continue as a going concern. Management's plans in regard to these matters are also described in Note 1. The financial statements do not include any adjustments that might result from the outcome of this uncertainty.

## **Basis for Opinion**

These financial statements are the responsibility of the Company's management. Our responsibility is to express an opinion on the Company's financial statements based on our audits. We are a public accounting firm registered with the Public Company Accounting Oversight Board (United States) ("PCAOB") and are required to be independent with respect to the Company in accordance with the U.S. federal securities laws and the applicable rules and regulations of the Securities and Exchange Commission and the PCAOB.

We conducted our audits in accordance with the standards of the PCAOB. Those standards require that we plan and perform the audit to obtain reasonable assurance about whether the financial statements are free of material misstatement, whether due to error or fraud. The Company is not required to have, nor were we engaged to perform, an audit of its internal control over financial reporting. As part of our audits, we are required to obtain an understanding of internal control over financial reporting but not for the purpose of expressing an opinion on the effectiveness of the Company's internal control over financial reporting. Accordingly, we express no such opinion.

Our audits included performing procedures to assess the risks of material misstatement of the financial statements, whether due to error or fraud, and performing procedures that respond to those risks. Such procedures included examining, on a test basis, evidence regarding the amounts and disclosures in the financial statements. Our audits also included evaluating the accounting principles used and significant estimates made by management, as well as evaluating the overall presentation of the financial statements. We believe that our audits provide a reasonable basis for our opinion.

/s/ Marcum LLP

Marcum LLP

We have served as the Company's auditor since 2020.

New York, NY

March 31, 2022

PCAOB ID Number 688



# WALDENCAST ACQUISITION CORP. BALANCE SHEETS

	D	December 31, 2021		December 31, 2020	
Assets					
Current assets:					
Cash	\$	1,503,768	\$	—	
Prepaid expenses – current		204,821		—	
Deferred offering costs associated with initial private offering	_			166,792	
Total current assets	\$	1,708,589	\$	166,792	
Prepaid expenses – non-current portion		33,050			
Investment held in Trust Account		345,052,047			
Total assets		346,793,686		166,792	
Liabilities, Redeemable Ordinary Shares and Shareholders' Deficit					
Current liabilities:					
Accounts payable and accrued expenses	\$	272,953	\$	177,743	
Due to related party		95,000			
Total current liabilities	_	367,953		177,743	
Warrant liabilities		21,153,666			
Deferred legal fees		8,186,101		_	
Forward purchase agreement liabilities		13,320,000			
Working Capital Promissory Note – related party		1,500,000			
Deferred underwriters' discount		12,075,000			
Total liabilities		56,602,720		177,743	
Commitments & Contingencies (Note 6)					
Class A ordinary shares subject to possible redemption, 34,500,000 and no shares at redemption value of \$10.00 at December					
31, 2021 and December 31, 2020, respectively		345,000,000			
,		,,			
Shareholders' deficit:					
Preference shares, \$0.0001 par value; 5,000,000 shares authorized; none issued and outstanding		—		—	
Class A ordinary shares, \$0.0001 par value; 500,000,000 shares authorized; no shares issued and outstanding (excluding 34,500,000 and no shares subject to redemption) at December 31, 2021 and December 31, 2020, respectively		_		_	
Class B ordinary shares, \$0.0001 par value; 50,000,000 shares authorized; 8,625,000 and no shares issued and outstanding					
at December 31, 2021 and December 31, 2020, respectively		863		_	
Additional paid-in capital		_		_	
Accumulated deficit		(54,809,897)		(10,951)	
Total shareholders' deficit	_	(54,809,034)	_	(10,951)	
Total liabilities, redeemable ordinary shares and shareholders' deficit	\$	346,793,686	\$	166,792	
	ψ	510,75,000	Ψ	100,172	

The accompanying notes are an integral part of these financial statements.

# WALDENCAST ACQUISITION CORP. STATEMENTS OF OPERATIONS

	•	For the year ended ecember 31, 2021	For the period from December 8, 2020 (inception) through December 31, 2020
Formation and operating costs	\$	9,133,011	\$ 10,951
Loss from operations	_	(9,133,011)	(10,951)
Other income (expense):			
Interest income on operating account		1,146	—
Interest income on marketable securities held in Trust Account		52,047	_
Offering expenses related to warrant issuance		(719,201)	—
Change in fair value of forward purchase agreement liabilities		(1,665,000)	_
Change in fair value of warrant liabilities		(2,963,666)	
Total other expense		(5,294,674)	
Net loss	\$	(14,427,685)	\$ (10,951)
Weighted average shares outstanding, Class A ordinary shares subject to possible redemption		27,316,438	
	_		
Basic and diluted net loss per share, Class A ordinary shares subject to possible redemption	\$	(0.41)	\$
Weighted average shares outstanding, Non-redeemable Class B ordinary shares		8,410,753	
Basic and diluted net loss per share, Non-redeemable Class B ordinary shares	\$	(0.41)	\$

The accompanying notes are an integral part of these financial statements.

# WALDENCAST ACQUISITION CORP. STATEMENTS OF CHANGES IN SHAREHOLDERS' DEFICIT

		Ordinar	y Shares			Additional		Total
	Clas	ss A	Cla	iss B		Paid-In	Accumulated	Shareholders'
	Shares	Amount	Shares	Amoun	nt	Capital	Deficit	Deficit
Balance as of December 8, 2020 (inception)	_	s —	_	\$	_	<b>\$</b> —	s —	s —
Net loss							(10,951)	(10,951)
Balance as of December 31, 2020	_	s —		\$		\$	\$ (10,951 <sup>)</sup>	<u>\$ (10,951</u> )
Issuance of Founder Shares	_	_	8,625,000		863	24,137	_	25,000
Sale of 34,500,000 Units on March 18, 2021 through the Initial Public Offering,	34,500,000	3,450	_		_	_	_	3,450
Sale of 5,933,333 Private Placement Warrants on March 18, 2021		_	_			8,900,000	_	8,900,000
Initial value of private warrant liabilities	_	_	_		_	(6,230,000)	_	(6,230,000)
Initial value of FPA liabilities	_	_	_		_	(11,655,000)	_	(11,655,000)
Class A ordinary shares subject to possible redemption	(34,500,000)	(3,450)						(3,450)
Accretion of Class A ordinary shares subject	(34,300,000)	(3,+30)						(3,430)
to possible redemption		_			—	8,960,863	(40,371,261)	(31,410,398)
Net loss							(14,427,685)	(14,427,685)
Balance as of December 31, 2021		<u>\$                                    </u>	8,625,000	\$	863	<u> </u>	\$ (54,809,897)	\$ (54,809,034)

The accompanying notes are an integral part of these financial statements.

# WALDENCAST ACQUISITION CORP. STATEMENTS OF CASH FLOWS

	For the year ended December 31, 2021	For the period from December 8, 2020 (inception) through December 31, 2020
Cash Flows from Operating Activities:		
Net loss	\$ (14,427,685)	\$ (10,951)
Adjustments to reconcile net loss to net cash used in operating activities:		
Interest earned on Trust Account	(52,047)	—
Increase in deferred legal costs	8,186,101	-
Change in fair value of warrant liabilities	2,963,666	
Change in fair value of forward purchase agreement liabilities	1,665,000	_
Offering costs allocated to warrants	719,201	—
Changes in current assets and current liabilities:	(225.051)	
Prepaid assets	(237,871)	
Accounts payable and accrued expenses	272,953	10,951
Due to related party	95,000	
Net cash used in operating activities	(815,682)	
Cash Flows from Investing Activities:		
Investment of cash into Trust Account	(345,000,000)	
Net cash used in investing activities	(345,000,000)	
Cash Flows from Financing Activities:		
Proceeds from issuance of Founder Shares	25,000	
Proceeds from Initial Public Offering, net of underwriters' discount	338,100,000	_
Proceeds from issuance of Private Placement Warrants	8,900,000	
Proceeds of Working Capital Promissory Note – related party	1,500,000	
Payments of offering costs	(1,205,550)	
Net cash provided by financing activities	347,319,450	
Net Change in Cash	1,503,768	
Cash – Beginning	_	
Cash – Ending	\$ 1,503,768	\$
	\$ 1,505,700	φ
Supplemental Disclosure of Non-cash Financing Activities:		*
Initial value of warrant liabilities	\$ 18,190,000	<u>\$                                    </u>
Deferred underwriters' discount payable charged to additional paid-in capital	\$ 12,075,000	\$
Initial value of forward purchase agreement liabilities	\$ 11,655,000	\$
	φ 11,055,000	*

The accompanying notes are an integral part of these financial statements.

# WALDENCAST ACQUISITION CORP. NOTES TO FINANCIAL STATEMENTS

## Note 1 — Organization and Business Operations

# **Organization and General**

Waldencast Acquisition Corp. (the "Company") was incorporated in the Cayman Islands on December 8, 2020. The Company was formed for the purpose of entering into a merger, capital stock exchange, asset acquisition, stock purchase, reorganization or similar Business Combination with one or more businesses (a "Business Combination"). The Company is not limited to a particular industry or geographic region for purposes of consummating a Business Combination. The Company is an early stage and emerging growth company and, as such, the Company is subject to all of the risks associated with early stage and emerging growth companies.

The Company was formed on December 8, 2020 and remained dormant through December 31, 2020. For the period from December 8, 2020 (inception) through December 31, 2020, there had been no activity since the formation of the entity and no equity shares were issued. The Company commenced operations on January 12, 2021 when the Founder Shares were issued. All activity since January 12, 2021 relates to the Company's formation and the initial public offering (the "Initial Public Offering") and identifying a target or targets for a Business Combination, as described below. The Company will not generate any operating revenues until after the completion of its initial Business Combination, at the earliest. The Company will generate non-operating income in the form of interest income on cash and cash equivalents from the proceeds derived from the Initial Public Offering.

## Financing

On March 18, 2021, the Company consummated the Initial Public Offering of 34,500,000 units (the "Units" and, with respect to the Class A ordinary shares included in the Units offered, the "Public Shares"), at \$10.00 per Unit, generating gross proceeds of \$345,000,000, which is discussed in Note 3.

Simultaneously with the closing of the Initial Public Offering, the Company completed the private sale of 5,933,333 warrants (the "Private Placement Warrants"), at a price of \$1.50 per Private Placement Warrant, which is discussed in Note 4.

Transaction costs amounted to \$20,169,599, consisting of \$6,900,000 of underwriting fee, \$12,075,000 of deferred underwriting fee and \$1,194,599 of other offering costs. Of the total transaction costs, \$719,201 was reclassified as non-operating expense in the statements of operations with the rest of the offering costs charged to shareholders' deficit. The transaction costs were allocated based on a relative fair value basis, compared to the total offering proceeds, between the fair value of the public warrant liabilities and the Class A ordinary shares.

## **Trust Account**

Following the closing of the Initial Public Offering on March 18, 2021, an amount of \$345,000,000 from the net proceeds of the sale of the Units in the Initial Public Offering and the sale of the Private Placement Warrants was placed in a trust account ("Trust Account") which is invested in U.S. government securities, within the meaning set forth in Section 2(a)(16) of the Investment Company Act, with a maturity of 185 days or less or in any open-ended investment company that holds itself out as a money market fund meeting the conditions of Rule 2a-7 of the Investment Company Act, as determined by the Company. Except with respect to interest earned on the funds held in the Trust Account that may be released to the Company to pay its taxes, if any, the funds held in the Trust Account will not be released from the Trust Account until the earliest to occur of: (1) the completion of the Company's initial Business Combination; (2) the redemption of any Public Shares properly submitted in connection with a shareholder vote to amend the Company's amended and restated memorandum and articles of association (A) to modify the substance or timing of the Company's obligation to allow redemption in connection with its initial Business Combination or to redeem 100% of its Public Shares if the Company does not complete its initial Business Combination activity; and (3) the redemption of the Company's Public Shares if the Company's Public Shares if the Company's nucleic to the claims of the Company's creditors, if any, which could have priority over the claims of the Company's public shareholders.



## **Initial Business Combination**

The Company's management has broad discretion with respect to the specific application of the net proceeds of the Initial Public Offering, although substantially all of the net proceeds are intended to be generally applied toward consummating a Business Combination.

The Company's Business Combination must be with one or more target businesses that together have a fair market value equal to at least 80% of the balance in the Trust Account (net of taxes payable) at the time of the signing of an agreement to enter into a Business Combination. However, the Company will only complete a Business Combination if the post-Business Combination company owns or acquires 50% or more of the outstanding voting securities of the target or otherwise acquires a controlling interest in the target sufficient for it not to be required to register as an investment company under the Investment Company Act. There is no assurance that the Company will be able to successfully effect a Business Combination.

The Company will provide its public shareholders with the opportunity to redeem all or a portion of their Public Shares upon the completion of the initial Business Combination either (i) in connection with a shareholder meeting called to approve the initial Business Combination or (ii) by means of a tender offer. The decision as to whether the Company will seek shareholder approval of a proposed initial Business Combination or conduct a tender offer will be made by the Company, solely in its discretion. The shareholders will be entitled to redeem their shares for a pro rata portion of the amount then on deposit in the Trust Account (initially \$10.00 per share, plus any pro rata interest earned on the funds held in the Trust Account and not previously released to the Company to pay its tax obligations).

The Class A ordinary shares subject to redemption is recorded at a redemption value and classified as temporary equity upon the completion of the Initial Public Offering, in accordance with Accounting Standards Codification ("ASC") Topic 480, "Distinguishing Liabilities from Equity." In such case, the Company will proceed with a Business Combination if the Company has net tangible assets of at least \$5,000,001 either immediately prior to or upon consummation of a Business Combination and, if the Company seeks shareholder approval, a majority of the issued and outstanding shares voted are voted in favor of the Business Combination.

The Company will have 24 months from the closing of the Initial Public Offering (with the ability to extend with shareholder approval) to consummate a Business Combination (the "Combination Period"). However, if the Company is unable to complete a Business Combination within the Combination Period, the Company will redeem 100% of the outstanding Public Shares for a pro rata portion of the funds held in the Trust Account, equal to the aggregate amount then on deposit in the Trust Account including interest earned on the funds held in the Trust Account and not previously released to the Company, divided by the number of then outstanding Public Shares, subject to applicable law and as further described in the registration statement, and then seek to dissolve and liquidate.

The Company's Sponsor, officers and directors have agreed to (i) waive their redemption rights with respect to their Founder Shares, private placement shares and Public Shares in connection with the completion of the initial Business Combination, (ii) waive their redemption rights with respect to their Founder Shares and Public Shares in connection with a shareholder vote to approve an amendment to the Company's amended and restated memorandum and articles of association, and (iii) waive their rights to liquidating distributions from the Trust Account with respect to their Founder Shares and private placement shares if the Company fails to complete the initial Business Combination within the Combination Period.

The Company's Sponsor has agreed that it will be liable to the Company if and to the extent any claims by a third party for services rendered or products sold to the Company, or a prospective target business with which the Company has entered into a written letter of intent, confidentiality or similar agreement or Business Combination agreement, reduce the amount of funds in the Trust Account to below the lesser of (i) \$10.00 per Public Share and (ii) the actual amount per Public Share held in the Trust Account as of the date of the liquidation of the Trust Account, if less than \$10.00 per share due to reductions in the value of the trust assets, less taxes payable, provided that such liability will not apply to any claims by a third party or prospective target business who executed a waiver of any and all rights to the monies held in the Trust Account (whether or not such waiver is enforceable) nor will it apply to any claims under the Company's indemnity of the underwriters of the Initial Public Offering against certain liabilities, including liabilities under the Securities Act. However, the Company has not asked its Sponsor to reserve for such indemnification obligations, nor has the Company independently verified whether its Sponsor has sufficient funds to satisfy its indemnity obligations and believe that the Company's Sponsor's only assets are securities of the Company. Therefore, the Company cannot assure that its Sponsor would be able to satisfy those obligations.

On February 22, 2021, the Sponsor and Dynamo Master Fund (a member of the Sponsor) entered into a forward purchase agreement (the "Sponsor Forward Purchase Agreement"), with the Company that provided for the purchase of up to an aggregate of 13,000,000 units, with each unit consisting of one Class A ordinary share and one-third of one redeemable warrant, for an aggregate purchase price of \$130,000,000, or \$10.00 per unit, in a private placement to close substantially concurrently with the closing of the Company's initial business combination (the "Forward Purchase Securities"). The Sponsor Forward Purchase Agreement provided that the applicable forward purchase investors may, in their sole discretion, increase the amount of capital committed under the Sponsor Forward Purchase Agreement up to an amount not to exceed \$160,000,000. On October 20, 2021, the Company received an allocation notice from the Sponsor and Dynamo Master Fund committing to purchase an aggregate of 16,000,000 units, with each unit consisting of one Class A ordinary share and one-third of one redeemable warrant, for an aggregate purchase price of \$160,000,000, or \$10.00 per unit. On December 20, 2021, the Sponsor and Burwell Mountain Trust (a member of the Sponsor) entered into an assignment and assumption agreement (the "Assignment and Assumption Agreement"). The Assignment and Assumption Agreement provides for the assignment by the Sponsor and assumption by Burwell Mountain Trust of all of the Sponsor's rights and benefits as purchaser under the Sponsor Forward Purchase Agreement, including the right to purchase the Forward Purchase Securities subscribed for by the Sponsor.

On November 15, 2021, the Company entered into an Agreement and Plan of Merger (the "Obagi Merger Agreement"), by and among the Company, Obagi Merger Sub, Inc., a Cayman Islands exempted company limited by shares and an indirect wholly owned subsidiary of the Company ("Merger Sub"), and Obagi Global Holdings Limited, a Cayman Islands exempted company limited by shares ("Obagi"). See Note 6 for further discussion.

On November 15, 2021, the Company entered into an Equity Purchase Agreement (the "Milk Equity Purchase Agreement" and together with the Obagi Merger Agreement, the "Transaction Agreements"), by and among the Company, Obagi Holdco 1 Limited, a limited company incorporated under the laws of Jersey ("Holdco Purchaser"), Waldencast Partners LP, a Cayman Islands exempted limited partnership ("Waldencast LP" and together with Holdco Purchaser, the "Purchasers"), Milk Makeup LLC, a Delaware limited liability company ("Milk"), certain members of Milk (the "Milk Members"), and Shareholder Representative Services LLC, a Colorado limited liability company, solely in its capacity as representative of the Milk Members (the "Equityholder Representative"). See Note 6 for further discussion.

## Liquidity and Capital Resources

As of December 31, 2021, the Company had cash in an operating bank account, outside of the Trust Account, of \$1,503,768 available for working capital needs. As of December 31, 2021 the Company had working capital of \$1,340,636. All remaining funds held in the Trust Account are generally unavailable for the Company's use, prior to an initial Business Combination, and are restricted for use either in a Business Combination, to redeem Class A ordinary shares or with respect to the interest earned, to be withdrawn for the payment of taxes. As of December 31, 2021, none of the amount in the Trust Account was withdrawn as described above.

Through December 31, 2021, the Company's liquidity needs were satisfied through receipt of \$25,000 from the sale of the Founder Shares and the remaining net proceeds from the Initial Public Offering and the sale of Private Placement Warrants.

On October 28, 2021, the Sponsor funded the \$1,500,000 available under the Working Capital Promissory Note to the Company (see Note 5). The Company anticipates that the \$1,503,768 in its operating bank account as of December 31, 2021, in addition to the subsequent \$1,500,000 draw down of the Working Capital Promissory Note available, will be sufficient to allow the Company to operate for at least the next 12 months from the issuance of the financial statements, assuming that a Business Combination is not consummated during that time. Until consummation of its Business Combination, the Company will be using the funds not held in the Trust Account, and any additional Working Capital Loans (as defined in Note 5) from the initial shareholders, the Company's officers and directors, or their respective affiliates (which is described in Note 5), for identifying and evaluating prospective acquisition candidates, performing business due diligence on prospective target businesses, traveling to and from the offices, plants or similar locations of prospective target businesses, reviewing corporate documents and material agreements of prospective target businesses, selecting the target business to acquire and structuring, negotiating and consummating the Business Combination.

The Company does not believe It will need to raise additional funds in order to meet the expenditures required for operating its business. However, if the Company's estimates of the costs of undertaking in-depth due diligence and negotiating Business Combination is less than the actual amount necessary to do so, the Company may have insufficient funds available to operate its business prior to the Business Combination. Moreover, the Company will need to raise additional capital through loans from its Sponsor, officers, directors, or third parties. None of the Sponsor, officers or directors are under any obligation to advance funds to, or to invest in, the Company. If the Company is unable to raise additional capital, it may be required to take additional measures to conserve liquidity, which could include, but not necessarily be limited to, curtailing operations, suspending the pursuit of its business plan, and reducing overhead expenses. The Company cannot provide any assurance that new financing will be available to it on commercially acceptable terms, if at all.

## **Going Concern**

The Company anticipates that the \$1,503,768 of cash held by Waldencast outside of the Trust Account as of December 31, 2021, will be sufficient to allow the Company to operate for the remainder of the Combination Period (as defined below). Until consummation of its Business Combination, the Company will be using the funds not held in the Trust Account, and any additional Working Capital Loans from the initial shareholders, the Company's officers and directors, or their respective affiliates, or other third parties, for identifying and evaluating prospective acquisition candidates, performing business due diligence on prospective target businesses, traveling to and from the offices, plants or similar locations of prospective target businesses, reviewing corporate documents and material agreements of prospective target businesses, selecting the target business to acquire and structuring, negotiating and consummating the Business Combination.

The Company does not believe it will need to raise additional funds in order to meet the expenditures required for operating the business. However, if the Company's estimates of the costs of undertaking in-depth due diligence and negotiating business combination is less than the actual amount necessary to do so, the Company may have insufficient funds available to operate its business prior to the business combination. Moreover, the Company will need to raise additional capital through loans from its Sponsor, officers, directors, or third parties. None of the Sponsor, officers or directors are under any obligation to advance funds to, or to invest in, the Company. If the Company is unable to raise additional capital, it may be required to take additional measures to conserve liquidity, which could include, but not necessarily be limited to, curtailing operations, suspending the pursuit of its business plan, and reducing overhead expenses. The Company cannot provide any assurance that new financing will be available to it on commercially acceptable terms, if at all.

The Company has 24 months from the closing of the IPO, which occurred on March 18, 2021 (with the ability to extend with shareholder approval) to consummate a business combination (the "Combination Period"). However, if the Company is unable to complete a Business Combination within the Combination Period, the Company will redeem 100% of the outstanding public shares for a pro rata portion of the funds held in the Trust Account, equal to the aggregate amount then on deposit in the Trust Account including interest earned on the funds held in the Trust Account and not previously released to the Company, divided by the number of then outstanding public shares, subject to applicable law and as further described in the registration statement, and then seek to dissolve and liquidate.

There is no guarantee that the Company will be able to consummate a Business Combination within Combination Period, which raises substantial doubt about the Company's ability to continue as a going concern until the earlier of the consummation of the Business Combination or the date the Company is required to liquidate. These Financial Statements do not include any adjustments relating to the recovery of the recorded assets or the classification of the liabilities that might be necessary should the Company be unable to continue as a going concern.

### **Risks and Uncertainties**

Management continues to evaluate the impact of the COVID-19 pandemic on the industry and has concluded that while it is reasonably possible that the virus could have a negative effect on the Company's financial position and/or results of its operations, the specific impact is not readily determinable as of the date of these financial statements. The financial statements do not include any adjustments that might result from the outcome of this uncertainty.

## Note 2 — Significant Accounting Policies

## **Basis of Presentation**

The accompanying financial statements of the Company are presented in U.S. dollars in conformity with accounting principles generally accepted in the United States of America ("GAAP") and pursuant to the rules and regulations of the Securities and Exchange Commission ("SEC"). In the opinion of management, all adjustments (consisting of normal recurring adjustments) have been made that are necessary to present fairly the financial position, and the results of its operations and its cash flows.

## **Emerging Growth Company Status**

The Company is an "emerging growth company," as defined in Section 2(a) of the Securities Act of 1933, as amended, (the "Securities Act"), as modified by the Jumpstart our Business Startups Act of 2012, (the "JOBS Act"), and it may take advantage of certain exemptions from various reporting requirements that are applicable to other public companies that are not emerging growth companies including, but not limited to, not being required to comply with the auditor attestation requirements of Section 404 of the Sarbanes-Oxley Act, reduced disclosure obligations regarding executive compensation in its periodic reports and proxy statements, and exemptions from the requirements of holding a nonbinding advisory vote on executive compensation and shareholder approval of any golden parachute payments not previously approved.



Further, Section 102(b)(1) of the JOBS Act exempts emerging growth companies from being required to comply with new or revised financial accounting standards until private companies (that is, those that have not had a Securities Act registration statement declared effective or do not have a class of securities registered under the Exchange Act) are required to comply with the new or revised financial accounting standards. The JOBS Act provides that a company can elect to opt out of the extended transition period and comply with the requirements that apply to non-emerging growth companies but any such election to opt out is irrevocable. The Company has elected not to opt out of such extended transition period which means that when a standard is issued or revised and it has different application dates for public or private companies, the Company, as an emerging growth company, can adopt the new or revised standard at the time private companies adopt the new or revised standard. This may make comparison of the Company's financial statements with another public company which is neither an emerging growth company nor an emerging growth company which has opted out of using the extended transition period difficult or impossible because of the potential differences in accounting standards used.

## **Use of Estimates**

The preparation of financial statements in conformity with GAAP requires management to make estimates and assumptions that affect the reported amounts of assets and liabilities and disclosure of contingent assets and liabilities at the date of the financial statements and the reported amounts of expenses during the reporting period. Actual results could differ from those estimates.

## **Cash and Cash Equivalents**

The Company considers all short-term investments with an original maturity of three months or less when purchased to be cash equivalents. As of December 31, 2021, the Company had \$1,503,768 in cash in its operating bank account, outside of the Trust Account, and had no cash equivalents.

# **Investment Held in Trust Account**

At December 31, 2021, the Trust Account had \$345,052,047 held in marketable securities. As of December 31, 2021, the Company has not withdrawn any of the interest income from the Trust Account to pay its tax obligations.

## **Concentration of Credit Risk**

Financial instruments that potentially subject the Company to concentrations of credit risk consist of a cash account in a financial institution, which, at times, may exceed the Federal Depository Insurance Coverage of \$250,000. At December 31, 2021, the Company has not experienced losses on this account.

## **Class A Ordinary Shares Subject to Possible Redemption**

The Company accounts for its Class A ordinary shares subject to possible redemption in accordance with the guidance in ASC Topic 480, "Distinguishing Liabilities from Equity." Class A ordinary shares subject to mandatory redemption (if any) are classified as a liability instrument and are measured at fair value. Conditionally redeemable ordinary shares (including ordinary shares that feature redemption rights that are either within the control of the holder or subject to redemption upon the occurrence of uncertain events not solely within the Company's control) are classified as temporary equity. At all other times, ordinary shares are classified as shareholders' deficit. The Company's Class A ordinary shares feature certain redemption rights that are considered to be outside of the Company's control and subject to the occurrence of uncertain future events. Accordingly, all shares of Class A ordinary shares subject to possible redemption are presented at redemption value as temporary equity, outside of the shareholders' deficit section of the Company's balance sheet.

All of the Class A ordinary shares sold as part of the Units in the IPO contain a redemption feature which allows for the redemption of such Public Shares in connection with the Company's liquidation, if there is a shareholder vote or tender offer in connection with the Business Combination and in connection with certain amendments to the Company's amended and restated memorandum and articles of association (except that in no event may we redeem our Public Shares in an amount that would cause our net tangible assets to be less than \$5,000,001 following such redemptions pursuant to our amended and restated memorandum and articles of association). In accordance with the SEC and its staff guidance on redeemable equity instruments, which has been codified in ASC 480-10-S99, redemption provisions not solely within the control of the Company require ordinary shares subject to redemption to be classified outside of permanent equity.

As of December 31, 2021, the Class A ordinary shares reflected on the balance sheets are reconciled in the following table:

Gross proceeds	\$ 345,000,000
Less:	
Proceeds allocated to public warrants	(11,960,000)
Issuance costs related to Class A ordinary shares	(19,450,398)
Plus:	
Accretion of carrying value to redemption value	31,410,398
Contingently redeemable Class A ordinary shares	\$ 345,000,000

## Net Loss per Ordinary Share

The Company applies the two-class method in calculating earnings per share. The contractual formula utilized to calculate the redemption amount approximates fair value. The Class feature to redeem at fair value means that there is effectively only one class of stock. Changes in fair value are not considered a dividend of the purposes of the numerator in the earnings per share calculation. Net loss per ordinary share is computed by dividing the pro rata net loss between the Class A ordinary shares and the Class B ordinary shares by the weighted average number of ordinary shares outstanding for each of the periods. The calculation of diluted loss per ordinary share does not consider the effect of the warrants and rights issued in connection with the Initial Public Offering since the exercise of the warrants and rights are contingent upon the occurrence of future events and the inclusion of such warrants would be anti-dilutive. The warrants and FPA units are exercisable for 61,833,333 shares of Class A ordinary shares in the aggregate. Accretion of the carrying value of Class A ordinary shares to redemption value is excluded from net loss per ordinary share because the redemption value approximates fair value.

		For the year ended ecember 31, 2021	ended the mber 31, Decen	
Ordinary shares subject to possible redemption				
Numerator:				
Net loss allocable to Class A ordinary shares subject to possible redemption	\$	(11,115,177)	\$	—
Denominator:				
Weighted Average Redeemable Class A ordinary shares, Basic and Diluted	_	27,316,438		
Basic and Diluted net loss per share, Redeemable Class A ordinary shares	\$	(0.41)	\$	
	_		_	
Non-Redeemable Ordinary shares				
Numerator:				
Net loss allocable to Class B ordinary shares not subject to redemption	\$	(3,312,508)	\$	
Denominator:				
Weighted Average Non-Redeemable Ordinary shares, Basic and Diluted		8,140,753		
Basic and diluted net loss per share, ordinary shares	\$	(0.41)	\$	

## **Offering Costs**

The Company complies with the requirements of the ASC 340-10-S99-1 and SEC Staff Accounting Bulletin ("SAB") Topic 5A— "Expenses of Offering". Offering costs consist principally of professional and registration fees incurred through the balance sheet date that are related to the Initial Public Offering and that were charged to shareholders' deficit upon the completion of the Initial Public Offering. Accordingly, on December 31, 2021, offering costs totaling \$20,169,599 have been charged to temporary equity (consisting of \$6,900,000 of underwriting fee, \$12,075,000 of deferred underwriting fee and \$1,194,599 of other offering costs). Of the total transaction costs, \$719,201 was reclassified as a non-operating expense in the statements of operations with the rest of the offering cost charged to temporary equity. The transaction costs were allocated based on a relative fair value basis, compared to the total offering proceeds, between the fair value of the public warrant liabilities and the Class A ordinary shares.

## **Fair Value of Financial Instruments**

The fair value of the Company's assets and liabilities, which qualify as financial instruments under the Financial Accounting Standards Board ("FASB") ASC 820, "Fair Value Measurements and Disclosures," approximates the carrying amounts represented in the balance sheets.

## **Derivative Warrant Liabilities**

The Company evaluates its financial instruments, including issued share purchase warrants, to determine if such instruments are derivatives or contain features that qualify as embedded derivatives, pursuant to ASC 480 and ASC 815-15. The classification of derivative instruments, including whether such instruments should be recorded as liabilities or as equity, is re-assessed at the end of each reporting period. The Company has determined its public warrants, private warrants and contingent forward purchase warrants are derivative instruments.

The Company accounts for its 17,433,333 ordinary share warrants issued in connection with its Initial Public Offering (11,500,000) and Private Placement Warrants (5,933,333) as derivative warrant liabilities in accordance with ASC 815-40. Accordingly, the Company recognizes the warrant instruments as liabilities at fair value and adjusts the instruments to fair value at each reporting period. The liabilities are subject to re-measurement at each balance sheet date until exercised, and any change in fair value is recognized in the Company's statements of operations. The fair value of warrants issued by the Company in connection with its Initial Public Offering and Private Placement Warrants has been estimated using Monte-Carlo simulations at each measurement date.

FASB ASC 470-20, "Debt with Conversion and Other Options," addresses the allocation of proceeds from the issuance of convertible debt into its equity and debt components. The Company applied this guidance to allocate Initial Public Offering proceeds from the Units between Class A ordinary shares and warrants, using the residual method by allocating Initial Public Offering proceeds first to fair value of the warrants and contingent forward purchase units and then the Class A ordinary shares.

# **Income Taxes**

The Company accounts for income taxes under ASC Topic 740, "Income Taxes," which requires an asset and liability approach to financial accounting and reporting for income taxes. Deferred income tax assets and liabilities are computed for differences between the financial statements and tax bases of assets and liabilities that will result in future taxable or deductible amounts, based on enacted tax laws and rates applicable to the periods in which the differences are expected to affect taxable income. Valuation allowances are established, when necessary, to reduce deferred tax assets to the amount expected to be realized.

ASC Topic 740 prescribes a recognition threshold and a measurement attribute for the financial statements recognition and measurement of tax positions taken or expected to be taken in a tax return. For those benefits to be recognized, a tax position must be more likely than not to be sustained upon examination by taxing authorities. The Company's management determined that the Cayman Islands is the Company's major tax jurisdiction. The Company recognized tax benefits as income tax expense. As of December 31, 2021 and December 31, 2020, there were no unrecognized tax benefits and no amounts accrued for interest and penalties. The Company is currently not aware of any issues under review that could result in significant payments, accruals or material deviation from its position.

The Company is considered to be an exempted Cayman Islands company with no connection to any other taxable jurisdiction and is presently not subject to income taxes or income tax filing requirements in the Cayman Islands or the United States. As such, the Company's tax provision was immaterial for the year ended December 31, 2021 and for the period from December 8, 2020 (inception) through December 31, 2020.

## **Recent Accounting Standards**

In August 2020, the FASB issued ASU 2020-06, "Debt-Debt with Conversion and Other Options" (Subtopic 470-20) and "Derivatives and Hedging-Contracts in an Entity's Own Equity (Subtopic 815-40): Accounting for Convertible Instruments and Contracts in an Entity's Own Equity" ("ASU 2020-06"), which simplifies accounting for convertible instruments by removing major separation models required under current GAAP. ASU 2020-06 also removes certain settlement conditions that are required for equity-linked contracts to qualify for scope exception, and it simplifies the diluted earnings per share calculation in certain areas. The Company adopted ASU 2020-06 on January 1, 2021. Adoption of the ASU did not impact the Company's financial position, results of operations or cash flows.

The Company's management does not believe that any other recently issued, but not yet effective, accounting standards if currently adopted would have a material effect on the accompanying financial statements.

## Note 3 — Initial Public Offering

Pursuant to the Initial Public Offering, the Company sold 34,500,000 Units, at a price of \$10.00 per Unit. Each Unit consists of one share of Class A ordinary shares, par value \$0.0001 per share one-third of one redeemable warrant ("Public Warrant"). Each whole Public Warrant entitles the holder to purchase one share of Class A ordinary shares at a price of \$11.50 per share.

## Note 4 — Private Placement Warrants

Simultaneously with the closing of the Initial Public Offering, the Sponsor purchased an aggregate of 5,933,333 Private Placement Warrants at a price of \$1.50 per Private Placement Warrant, for an aggregate price of \$8,900,000. Each Private Placement Warrant is exercisable for one Class A ordinary share at a price of \$11.50 per share, subject to adjustment (see Note 6). If the Company does not complete a Business Combination within the Combination Period, the proceeds from the sale of the Private Placement Warrants held in the Trust Account will be used to fund the redemption of the Public Shares (subject to the requirements of applicable law) and the Private Placement Warrants will expire worthless. The initial fair value of the private warrants was recorded as a liability of \$6,230,000 with the excess of cash received over initial fair value of the warrants of \$2,670,000 recorded as additional paid-in capital.

## Note 5 — Related Party Transactions

## **Founder Shares**

On January 12, 2021, the Company issued 7,187,500 Founder Shares to the Sponsor for an aggregate purchase price of \$25,000. In February 2021, the Sponsor transferred 20,000 Waldencast Class B ordinary shares to each of the Investor Directors, resulting in the Sponsor holding 7,107,500 Waldencast Class B ordinary shares. On March 15, 2021, the Company effected a dividend of 0.2 of a share of Class B ordinary shares for each share of Class B ordinary shares, resulting in 8,625,000 shares of Class B ordinary shares being issued and outstanding, of which 8,545,000 are held by the Sponsor.

The Sponsor has agreed, subject to limited exceptions, not to transfer, assign or sell any of its Class B ordinary shares or Class A ordinary shares received upon conversion thereof until the earlier of: (A) one year after the completion of a Business Combination and (B) subsequent to a Business Combination, (x) if the last reported sale price of the Class A ordinary shares equals or exceeds \$12.00 per share (as adjusted for share sub-divisions, share dividends, rights issuances, consolidations, reorganizations, recapitalizations and the like) for any 20 trading days within any 30-trading day period commencing at least 150 days after a Business Combination, or (y) the date on which the Company completes a liquidation, merger, amalgamation, share exchange, reorganization or other similar transaction that results in all of the Company's shareholders having the right to exchange their ordinary shares for cash, securities or other property.

## **Related Party Loans**

On January 12, 2021, the Sponsor agreed to loan the Company up to \$300,000 to be used for the payment of costs related to the Initial Public Offering pursuant to a promissory note (the "Sponsor Promissory Note"). The Sponsor Promissory Note was non-interest bearing, unsecured and due upon the earlier of June 30, 2021 and the closing of the Initial Public Offering. The Company had no borrowings under the Sponsor Promissory Note at the closing of the Initial Public Offering. Borrowings under the Sponsor Promissory Note are no longer available.

## **Due to Related Party**

The balance of \$95,000 represents the amount accrued for the administrative support services provided (defined below) by the Sponsor from date of the Initial Public Offering to December 31, 2021.

# Administrative Support Agreement

Commencing on the date of the Initial Public Offering, the Company has agreed to pay the Sponsor a total of \$10,000 per month for office space and administrative support services. Upon completion of the initial Business Combination or the Company's liquidation, the Company will cease paying these monthly fees. For the year ended December 31, 2021, the Company has recognized \$101,740 of administrative service fee, which is included in formation and operating costs on the statement of operations.

## Working Capital Loans

In order to finance transaction costs in connection with a Business Combination, the Sponsor or an affiliate of the Sponsor, or certain of the Company's officers and directors may, but are not obligated to, loan the Company funds as may be required. Such Working Capital Loans would be evidenced by promissory notes. The notes may be repaid upon completion of a Business Combination, without interest, or, at the lender's discretion, up to \$1,500,000 of notes may be converted upon completion of a Business Combination into warrants at a price of \$1.50 per warrant. Such warrants would be identical to the Private Placement Warrants. In the event that a business combination does not close, the Company may use a portion of proceeds held outside of the Trust Account to repay the Working Capital Loans, but no proceeds held in the Trust Account would be used for such repayment. On August 18, 2021, the Company issued the Working Capital Promissory Note to the Sponsor for an aggregate amount of up to \$1,500,000. The Working Capital Promissory Note is non-interest bearing and is due and payable in full on the earlier of (i) the date by which we have to complete a business combination and (ii) the effective date of a business combination. On October 28, 2021, the Company drew down the entire available balance of the Working Capital Promissory Note and the Sponsor deposited \$1,500,000 in the Company's operating bank account. As of December 31, 2021, the Company had a total aggregate principal amount of \$1,500,000 in outstanding borrowings under the Working Capital Loans, consisting solely of the Working Capital Promissory Note.

## Forward Purchase Agreement

The Company entered into two separate forward purchase agreements as follows. The Sponsor and Dynamo Master Fund (a member of the Sponsor) entered into the Sponsor Forward Purchase Agreement, dated as of February 22, 2021, with the Company that will provide for the purchase of up to an aggregate of 13,000,000 units, with each unit consisting of one Class A ordinary share and one-third of one redeemable warrant, for an aggregate purchase price of \$130,000,000, or \$10.00 per unit, in a private placement to close substantially concurrently with the closing of our initial Business Combination. The Sponsor Forward Purchase Agreement provides that the applicable forward purchase investors may, in their sole discretion, increase the amount of capital committed under the Sponsor Forward Purchase Agreement up to an amount not to exceed \$160,000,000. Beauty Ventures LLC ("Beauty Ventures") entered into a forward purchase agreement (the "Beauty Forward Purchase Agreement," and together with the Sponsor Forward Purchase Agreement, the "Forward Purchase Agreements" or "FPA"), dated as of March 1, 2021, with the Company that provides for the purchase of an aggregate of up to 17,300,000 units, with each unit consisting of one Class A ordinary share and one-third of one redeemable warrant, for an aggregate purchase price of up to \$173,000,000 (subject to the below), or \$10.00 per unit, in a private placement to close substantially concurrently with the closing of the initial Business Combination. To the extent that the amounts available from the Trust Account and other financing (including the Sponsor Forward Purchase Agreement) are sufficient for the cash requirements in connection with our initial Business Combination, the Sponsor may, in its sole discretion, as the managing member of Beauty Ventures, reduce its purchase obligation, up to the full amount, under the Beauty Forward Purchase Agreement. Members of the Sponsor or their affiliates will receive a performance fee allocation when the return on the securities underlying the Beauty Forward Purchase Agreement exceeds certain benchmark returns. The obligations under the forward purchase agreements will not depend on whether any Class A ordinary shares are redeemed by our public shareholders. The forward purchase shares and the forward purchase warrants included in the units being sold in the Initial Public Offering, respectively, will be identical to the Public Shares and public warrants included in the units sold in the Initial Public Offering, respectively, except that the holders thereof will have certain registration rights, as described herein. On October 20, 2021, the Company received (i) an allocation notice from the Sponsor and Dynamo Master Fund committing to purchase 16,000,000 units, with each unit consisting of one Class A ordinary share and one-third of one redeemable warrant, for an aggregate purchase price of \$160,000,000, or \$10.00 per unit and (ii) an allocation notice from Beauty Ventures committing to purchase 17,300,000 units, with each unit consisting of one Class A ordinary share and one-third of one redeemable warrant, for an aggregate purchase price of \$173,000,000, or \$10.00 per unit. On December 20, 2021, the Sponsor and Burwell Mountain Trust (a member of the Sponsor) entered into an assignment and assumption agreement. The assignment and assumption agreement provides for the assignment by the Sponsor and assumption by Burwell Mountain Trust of all of the Sponsor's rights and benefits as purchaser under the Sponsor Forward Purchase Agreement, including the right to purchase the Forward Purchase Securities subscribed for by the Sponsor.

# Note 6 — Commitments & Contingencies

## **Registration Rights**

The holders of the Founder Shares, Private Placement Warrants and any warrants that may be issued upon conversion of Working Capital Loans (and any Class A ordinary shares issuable upon the exercise of the Private Placement Warrants or warrants issued upon conversion of the Working Capital Loans and upon conversion of the Founder Shares) will be entitled to registration rights pursuant to a registration rights agreement to be signed prior to or on the effective date of the Initial Public Offering requiring the Company to register such securities for resale. The holders of these securities will be entitled to make up to three demands, excluding short form demands, that the Company register such securities. In addition, the holders have certain "piggy-back" registration rights with respect to registration statements filed subsequent to the completion of a Business Combination. The Company will bear the expenses incurred in connection with the filing of any such registration statements.

## **Underwriters Agreement**

On March 18, 2021, pursuant to the consummation of the IPO, the Company paid a fixed underwriting discount of \$0.20 per Unit, or \$6,900,000 in the aggregate. Additionally, a deferred underwriting discount of \$0.35 per Unit, or \$12,075,000 in the aggregate, will be payable to the underwriters from the amounts held in the Trust Account solely in the event that the Company completes an initial Business Combination, subject to the terms of the underwriting agreement.

## **Obagi Merger Agreement and Related Agreements**

On November 15, 2021, the Company entered into the Obagi Merger Agreement, by and among the Company, Merger Sub and Obagi. The Obagi Merger Agreement provides that, among other things and upon the terms and subject to the conditions thereof, the following transactions will occur (together with the other agreements and transactions contemplated by the Obagi Merger Agreement, the "Obagi Transaction"):

 (i) at the closing of the transactions contemplated by the Obagi Merger Agreement (the "Obagi Closing"), upon the terms and subject to the conditions of the Obagi Merger Agreement and in accordance with the Companies Act (As Revised) of the Cayman Islands ("Cayman Act"), Merger Sub will merge with and into Obagi, the separate corporate existence of Merger Sub will cease and Obagi will be the surviving company and an indirect wholly owned subsidiary of the Company (the "Merger");



- (ii) as a result of the Merger, among other things, each share of common stock of Obagi that is issued and outstanding immediately prior to the effective time of the Merger (other than in respect of Excluded Shares (as defined in the Obagi Merger Agreement)) will be cancelled and converted into the right to receive (i) an amount in cash equal to (A) the Obagi Cash Consideration (as defined in the Obagi Merger Agreement), subject to substitution for Obagi Stock Consideration (as defined in the Obagi Merger Agreement) based on the amount of cash available to the Company at the Closing, taking into account, among other things, the level of shareholder redemptions, divided by (B) the number of Aggregate Fully Diluted Company Common Shares (as defined in the Obagi Merger Agreement), and (ii) a number of shares of Waldencast Common Stock equal to (A) the Obagi Stock Consideration divided by (B) the number of Aggregate Fully Diluted Company Common Shares; and
- (iii) upon the effective time of the Domestication, the Company will immediately be renamed "Waldencast plc".

The Company's board of directors has unanimously (i) approved and declared advisable the Obagi Merger Agreement, the Obagi Transaction and the other transactions contemplated thereby and (ii) resolved to recommend approval of the Obagi Merger Agreement and related matters by the shareholders of the Company.

## **Milk Equity Purchase Agreement**

On November 15, 2021, the Company entered into the Transaction Agreements, by and among the Company, Holdco Purchaser, Waldencast LP, Milk, Milk Members, and the Equityholder Representative.

The Milk Equity Purchase Agreement provides that, among other things and upon the terms and subject to the conditions thereof, the following transactions will occur (together with the other agreements and transactions contemplated by the Milk Equity Purchase Agreement, the "Milk Transaction" and, together with the Obagi Transaction, the "Obagi and Milk Business Combinations"):

- (i) at the closing of the transactions contemplated by the Milk Equity Purchase Agreement (the "Milk Closing" and together with the Obagi Closing, the "Closing"), upon the terms and subject to the conditions of the Milk Equity Purchase Agreement, the Purchasers will acquire from the Milk Members and the Milk Members will sell to the Purchasers all of the issued and outstanding membership units of Milk in exchange for the Milk Cash Consideration (as defined in the Milk Equity Purchase Agreement), and the Milk Equity Consideration (as defined in the Milk Equity Purchase Agreement), which consist of partnership units of Waldencast LP exchangeable for Waldencast Common Stock, and the Domesticated Acquiror Non-Economic Common Stock (as defined in the Milk Equity Purchase Agreement);
- (ii) as a result of the Milk Transaction, among other things, (i) Holdco Purchaser will purchase from the Milk Members a percentage of the outstanding membership units in exchange for the Milk Cash Consideration and the Domesticated Acquiror Non-Economic Common Stock equal to the Milk Equity Consideration and (ii) Waldencast LP will purchase from the Milk Members the remainder of the outstanding membership units in exchange for the Milk Equity Consideration; and
- (iii) upon the effective time of the Domestication, the Company will immediately be renamed "Waldencast plc."

Immediately following consummation of the Milk Transaction, (i) Holdco Purchaser will contribute its equity interest in (a) Milk to Waldencast LP in exchange for limited partnership units in Waldencast LP and (b) Holdco 2 in exchange for limited partnership units in Waldencast LP. The combined company will be organized in an "Up-C" structure, in which the equity interests of Obagi and Milk will be held by Waldencast LP. The Company will in turn hold its interests in Obagi and Milk through Waldencast LP and Holdco Purchaser.

The Board has unanimously (i) approved and declared advisable the Milk Equity Purchase Agreement, the Milk Transaction and the other transactions contemplated thereby and (ii) resolved to recommend approval of the Milk Equity Purchase Agreement and related matters by the shareholders of the Company.

Prior to the Closing, subject to the approval of the Company's shareholders, and in accordance with the Cayman Act, the Companies (Jersey) Law 1991, as amended (the "Jersey Companies Law") and the Company's amended and restated memorandum and articles of association, the Company will effect a deregistration under the Cayman Act and a domestication under Part 18C of the Jersey Companies Law (by means of filing a memorandum and articles of association with the Registrar of Companies in Jersey), pursuant to which the Company's jurisdiction of incorporation will be changed from the Cayman Islands to Jersey (the "Domestication").

In connection with the Domestication, (i) each of the then issued and outstanding Class A ordinary shares, par value \$0.0001 per share, of the Company, will convert automatically, on a one-for-one basis, into a Waldencast Common Stock (following its Domestication) (the "Waldencast Common Stock"), (ii) each of the then issued and outstanding Class B ordinary shares, par value \$0.0001 per share, of the Company, will convert automatically, on a one-for-one basis, into a share of Waldencast Common Stock, (iii) each then issued and outstanding warrant of the Company will convert automatically into a warrant to acquire one share of Waldencast Common Stock ("Domesticated Waldencast Warrant"), pursuant to the Warrant Agreement, dated March 15, 2021, between the Company and Continental Stock Transfer & Trust Company, as warrant agent, and (iv) each then issued and outstanding unit of the Company shall be cancelled and will entitle the holder thereof to one share of Waldencast Common Stock and one-third of one Domesticated Waldencast Warrant.

On November 15, 2021, the Company entered into a Sponsor Support Agreement (the "Obagi Sponsor Support Agreement"), by and among the Sponsor, Obagi, the Company and the persons set forth on Schedule I attached thereto (the "Sponsor Persons"), pursuant to which the Sponsor and the Sponsor Persons agreed to, among other things, vote in favor of the Obagi Merger Agreement and the transactions contemplated thereby, in each case, subject to the terms and conditions contemplated by the Obagi Sponsor Support Agreement.

On November 15, 2021, the Company entered into a Sponsor Support Agreement (the "Milk Sponsor Support Agreement"), by and among the Sponsor, the Equityholder Representative, the Company and the Sponsor Persons, pursuant to which the Sponsor and the Sponsor Persons agreed to, among other things, vote in favor of the Milk Equity Purchase Agreement and the transactions contemplated thereby, in each case, subject to the terms and conditions contemplated by the Milk Sponsor Support Agreement.

On November 15, 2021, the Company also entered the Stockholder Support Agreement, by and among the Company, Obagi and Cedarwalk. Pursuant to the Stockholder Support Agreement, Cedarwalk agreed to, among other things, within two (2) business days after the proxy statement/prospectus relating to the approval by the Company shareholders of the Obagi and Milk Business Combinations is declared effective by the SEC and delivered or otherwise made available to the Company shareholders, execute and deliver a written consent with respect to the outstanding ordinary shares of Obagi held by Cedarwalk adopting the Obagi Merger Agreement and related transactions and approving the Obagi and Milk Business Combinations.

The consummation of the proposed Obagi and Milk Business Combinations is subject to certain conditions as further described in the Obagi Merger Agreement and the Milk Equity Purchase Agreement.

# Note 7 - Class A Ordinary Shares Subject to Possible Redemption

The Company's Class A ordinary shares feature certain redemption rights that are considered to be outside of the Company's control and subject to the occurrence of uncertain future events. Accordingly, as of December 31, 2021, 34,500,000 shares of Class A ordinary shares subject to possible redemption are presented at redemption value as temporary equity, outside of the shareholders' deficit section of the Company's balance sheet. The value of these redeemable shares was calculated as the gross proceeds from the sale of the Public Units reduced by the proceeds allocable to the Public Warrants, issuance costs related to the Public Units and the accretion of the carrying value to the redemption value. Upon the consummation of the Initial Public Offering, the Company recorded \$31,410,398 in accretion.

### Note 8 — Shareholder's Deficit

*Preference Shares* — The Company is authorized to issue a total of 5,000,000 preference shares at par value of \$0.0001 each. At December 31, 2021, there were no preference shares issued or outstanding.

*Class A Ordinary Shares* — The Company is authorized to issue a total of 500,000,000 Class A ordinary shares at par value of \$0.0001 each. At December 31, 2021, there were no shares issued and outstanding (excluding 34,500,000 shares subject to possible redemption).

*Class B Ordinary Shares* — The Company is authorized to issue a total of 50,000,000 shares of Class B ordinary shares at par value of \$0.0001 each. At December 31, 2021, there were 8,625,000 Class B ordinary shares issued or outstanding.

Only holders of the Class B ordinary shares will have the right to vote on the election of directors prior to the Business Combination. Holders of Class A ordinary shares and holders of Class B ordinary shares will vote together as a single class on all matters submitted to a vote of the Company's shareholders except as otherwise required by law.

The Class B ordinary shares will automatically convert into Class A ordinary shares at the time of the completion of the Business Combination, or earlier at the option of the holder, on a one-for-one basis, subject to adjustment. In the case that additional Class A ordinary shares, or equity-linked securities, are issued or deemed issued in excess of the amounts issued in the Initial Public Offering and related to the closing of a Business Combination, the ratio at which Founder Shares will convert into Class A ordinary shares will be adjusted (subject to waiver by holders of a majority of the Class B ordinary shares) so that the number of Class A ordinary shares issuable upon conversion of all Founder Shares will equal, in the aggregate, on an as-converted basis, 20% of the sum of the ordinary shares issued and outstanding upon completion of the Initial Public Offering plus the number of Class A ordinary shares and equity-linked securities issued or deemed issued in connection with a Business Combination, excluding any Class A ordinary shares or equity-linked securities issued, or to be issued, to any seller in a Business Combination.

### Note 9 — Warrants

Public Warrants may only be exercised for a whole number of shares. No fractional warrants will be issued upon separation of the Units and only whole warrants will trade. The Public Warrants will become exercisable on the later of (a) 30 days after the completion of a Business Combination and (b) 12 months from the closing of the Initial Public Offering. The Public Warrants will expire five years after the completion of a Business Combination or earlier upon redemption or liquidation.

The Company will not be obligated to deliver any Class A ordinary shares pursuant to the exercise of a Public Warrant and will have no obligation to settle such Public Warrant exercise unless a registration statement under the Securities Act with respect to the Class A ordinary shares underlying the Public Warrants is then effective and a prospectus relating thereto is current, subject to the Company satisfying its obligations with respect to registration. No Public Warrant will be exercisable, and the Company will not be obligated to issue any shares to holders seeking to exercise their warrants, unless the issuance of the shares upon such exercise is registered or qualified under the securities laws of the state of the exercising holder, or an exemption is available.

The Company has agreed that as soon as practicable, but in no event later than 15 business days, after the closing of the Company's Business Combination, the Company will use its commercially reasonable efforts to file with the SEC a registration statement for the registration, under the Securities Act, of the Class A ordinary shares issuable upon exercise of the warrants. The Company will use its commercially reasonable efforts to cause the same to become effective and to maintain the effectiveness of such registration statement, and a current prospectus relating thereto, until the expiration or redemption of the warrants in accordance with the provisions of the warrant agreement. If a registration statement covering the Class A ordinary shares issuable upon exercise of the warrants is not effective by the 60th business day after the closing of a Business Combination, warrant holders may, until such time as there is an effective registration statement and during any period when the Company will have failed to maintain an effective registration statement, exercise warrants on a "cashless basis" in accordance with Section 3(a) (9) of the Securities Act or another exemption. Notwithstanding the above, if the Class A ordinary shares are at the time of any exercise of a warrant not listed on a national securities exchange such that they satisfy the definition of a "covered security" under Section 18(b)(1) of the Securities Act, the Company may, at its option, require holders of public warrants who exercise their warrants to do so on a "cashless basis" in accordance with Section 3(a)(9) of the Securities Act and, in the event the Company so elects, the Company will not be required to file or maintain in effect a registration statement, and in the event the Company does not so elect, it will use its commercially reasonable efforts to register or qualify the shares under applicable blue sky laws to the extent an exemption is not available.



Once the warrants become exercisable, the Company may redeem the Public Warrants for redemption:

- in whole and not in part;
- at a price of \$0.01 per Public Warrant;
- upon not less than 30 days' prior written notice of redemption to each warrant holder; and
- if, and only if, the reported last sale price of the Class A ordinary shares for any 20 trading days within a 30-trading day period ending on the third trading day prior to the date on which the Company sends the notice of redemption the warrant holders (the "Reference Value") equals or exceeds \$18.00 per share (as adjusted).

Once the Public Warrants become exercisable, the Company may redeem the Public Warrants:

- in whole and not in part;
- at \$0.10 per warrant upon a minimum of 30 days' prior written notice of redemption provided that holders will be able to exercise their warrants on a
  cashless basis prior to redemption and receive that number of shares determined by reference to the table below, based on the redemption date and the "fair
  market value" of the Class A ordinary shares;
- if, and only if, the Reference Value equals or exceeds \$10.00 per share (as adjusted); and
- if the Reference Value is less than \$18.00 per share (as adjusted), the Private Placement Warrants must also be concurrently called for redemption on the same terms as the outstanding Public Warrants, as described above.

If and when the warrants become redeemable by the Company, the Company may exercise its redemption right even if it is unable to register or qualify the underlying securities for sale under all applicable state securities laws.

The exercise price and number of ordinary shares issuable upon exercise of the Public Warrants may be adjusted in certain circumstances including in the event of a share dividend, extraordinary dividend or recapitalization, reorganization, merger or consolidation. However, except as described below, the Public Warrants will not be adjusted for issuances of ordinary shares at a price below its exercise price. Additionally, in no event will the Company be required to net cash settle the Public Warrants. If the Company is unable to complete a Business Combination within the Combination Period and the Company liquidates the funds held in the Trust Account, holders of Public Warrants will not receive any of such funds with respect to their Public Warrants, nor will they receive any distribution from the Company's assets held outside of the Trust Account with respect to such Public Warrants. Accordingly, the Public Warrants may expire worthless.

In addition, if (x) the Company issues additional Class A ordinary shares or equity-linked securities for capital raising purposes in connection with the closing of a Business Combination at an issue price or effective issue price of less than \$9.20 per Class A ordinary share (with such issue price or effective issue price to be determined in good faith by the Company's board of directors and, in the case of any such issuance to the Sponsor or its affiliates, without taking into account any Founder Shares held by the Sponsor or such affiliates, as applicable, prior to such issuance) (the "Newly Issued Price"), (y) the aggregate gross proceeds from such issuances represent more than 60% of the total equity proceeds, and interest thereon, available for the funding of a Business Combination, and (z) the volume weighted average trading price of the Class A ordinary shares during the 20 trading day period starting on the trading day prior to the day on which the Company consummates a Business Combination (such price, the "Market Value") is below \$9.20 per share, then the exercise price of the warrants will be adjusted (to the nearest cent) to be equal to 115% of the higher of the Market Value and the Newly Issued Price, and the \$10.00 and \$18.00 per share redemption trigger prices will be adjusted (to the nearest cent) to be equal to 100% and 180% of the higher of the Market Value and the Newly Issued Price, respectively.

The Private Placement Warrants will be identical to the Public Warrants underlying the Units being sold in the Initial Public Offering, except that the Private Placement Warrants and the Class A ordinary shares issuable upon the exercise of the Private Placement Warrants will not be transferable, assignable or salable until 30 days after the completion of a Business Combination, subject to certain limited exceptions. Additionally, the Private Placement Warrants will be exercisable on a cashless basis and be non-redeemable, except as described above, so long as they are held by the initial purchasers or their permitted transferees, the Private Placement Warrants will be redeemable by the Company and exercisable by such holders on the same basis as Public Warrants.

### Note 10 — Fair Value Measurements

Fair value is defined as the price that would be received for sale of an asset or paid for transfer of a liability, in an orderly transaction between market participants at the measurement date. GAAP establishes a three-tier fair value hierarchy, which prioritizes the inputs used in measuring fair value. The hierarchy gives the highest priority to unadjusted quoted prices in active markets for identical assets or liabilities (Level 1 measurements) and the lowest priority to unobservable inputs (Level 3 measurements). These tiers include:

- Level 1, defined as observable inputs such as quoted prices (unadjusted) for identical instruments in active markets;
- Level 2, defined as inputs other than quoted prices in active markets that are either directly or indirectly observable such as quoted prices for similar instruments in active markets or quoted prices for identical or similar instruments in markets that are not active; and
- Level 3, defined as unobservable inputs in which little or no market data exists, therefore requiring an entity to develop its own assumptions, such as valuations derived from valuation techniques in which one or more significant inputs or significant value drivers are unobservable.

The following table presents information about the Company's assets that are measured at fair value on a recurring basis at December 31, 2021 and indicates the fair value hierarchy of the valuation inputs the Company utilized to determine such fair value:

Description	December 31, 2021		Quoted Prices In Active Markets (Level 1)	O	gnificant Other bservable Inputs Level 2)	Significant Other Jnobservable Inputs (Level 3)
Assets:						
Marketable Securities held in Trust Account	\$ 345,052,047	\$	345,052,047	\$		\$ —
Liabilities:						
Forward purchase agreement liabilities	(13,320,000	)	—		—	(13,320,000)
Warrant liabilities	(21,153,666	)	(13,915,000)			 (7,238,666)
	\$ 310,578,381	\$	331,137,047	\$	_	\$ (20,558,666)

The Company utilizes a Monte Carlo simulation model to value the warrants at each reporting period, with changes in fair value recognized in the statements of operations. The estimated fair value of the warrant liabilities is determined using Level 3 inputs. Inherent in a binomial options pricing model are assumptions related to expected share-price volatility, expected life, risk-free interest rate and dividend yield. The Company estimates the volatility of its ordinary shares based on historical volatility that matches the expected remaining life of the warrants. The risk-free interest rate is based on the U.S. Treasury zero-coupon yield curve on the grant date for a maturity similar to the expected remaining life of the warrants. The expected life of the warrants is assumed to be equivalent to their remaining contractual term. The dividend rate is based on the historical rate, which the Company anticipates to remain at zero.

The aforementioned warrant liabilities are not subject to qualified hedge accounting.

The value of the warrant liabilities was transferred from Level 3 to Level 1 during the period due to the fact that they are now listed on an active market. There were no other transfers between Levels 1, 2 or 3 during the year ended December 31, 2021.

The following table provides quantitative information regarding Level 3 fair value measurements:

	At December 31, 2021
Share price	\$ 10.00
Strike price	\$ 11.50
Term (in years)	5.50
Volatility	19.0
Risk-free rate	1.31
Dividend yield	0.0

The following table presents the changes in the fair value of warrant liabilities:

			Private		Warrant
	 Public		Placement		Liabilities
Fair value as of December 31, 2020	\$ 	\$	_	\$	_
Initial measurement on March 18, 2021	11,960,000		6,230,000		18,190,000
Change in fair value of warrant liabilities	1,955,000		1,008,666		2,963,666
Fair value as of December 31, 2021	\$ 13,915,000	\$	7,238,666	\$	21,153,666

Prior to their transfer to Level 1 inputs, the estimated fair value of warrant liabilities is determined using Level 3 inputs. Inherent in a binomial options pricing model are assumptions related to expected share-price volatility, expected life, risk-free interest rate and dividend yield. The Company estimates the volatility of its ordinary shares based on historical volatility that matches the expected remaining life of the warrants. The risk-free interest rate is based on the U.S. Treasury zero-coupon yield curve on the grant date for a maturity similar to the expected remaining life of the warrants. The expected life of the warrants is assumed to be equivalent to their remaining contractual term. The dividend rate is based on the historical rate, which the Company anticipates to remain at zero.

The Company has initially classified the FPA as a liability. This financial instrument is subject to re-measurement at each balance sheet date. With each such remeasurement, the FPA asset or liability will be adjusted to fair value, with the change in fair value recognized in the Company's statements of operations. As such, the Company recorded a \$11,655,000 of derivative liabilities related to the FPA as of March 18, 2021. At December 31, 2021, the re-measurement of the derivative associated with the FPA resulted in the following change in the derivative liabilities – forward purchase agreement.

	<u> </u>	FPA Liabilities
Derivative liability – forward purchase agreement at March 18, 2021	\$	11,655,000
Change in fair value of derivative liability – forward purchase agreement		1,665,000
Derivative liability – forward purchase agreement at December 31, 2021	\$	13,320,000

The following table presents information about the assumptions used to value the Company's FPA liabilities classified as Level 3 in the fair value hierarchy that are measured at fair value on a recurring basis.

	Do	At ecember 31, 2021
Share price	\$	10.00
Strike price	\$	10.00
Term (in years)		5.50
Volatility		19.0%
Risk-free rate		1.31%
Dividend yield		0.0%

## Note 11 — Subsequent Events

The Company evaluated subsequent events and transactions that occurred after the balance sheet date through the date that the financial statements were issued. Based upon this review, the Company did not identify any subsequent events that would have required adjustment or disclosure in the financial statements.

# WALDENCAST PLC (f/k/a WALDENCAST ACQUISITION CORP.) CONDENSED BALANCE SHEETS

Assets	(	June 30, 2022 Unaudited)	D	ecember 31, 2021
Current assets:				
Cash	\$	99,727	\$	1,503,768
Prepaid expenses – current	Ψ	282,973	Ψ	204,821
Total current assets	\$	382,700	\$	1,708,589
Prepaid expenses – non-current portion	ψ	562,700	Ψ	33,050
Investments held in Trust Account		345,312,792		345,052,047
Total assets	¢	1 1	đ	<u> </u>
	\$	345,695,492	2	346,793,686
Liabilities, Class A Ordinary Shares Subject to Possible Redemption and Shareholders' Deficit				
Current liabilities:				
Accounts payable and accrued expenses	\$	1,039,314	\$	272,953
Due to related party		155,043		95,000
Total current liabilities		1,194,357		367,953
Warrant liabilities		12,552,000		21,153,666
Deferred legal fees		13,801,196		8,186,101
Forward purchase agreement liabilities		7,992,000		13,320,000
Working Capital Promissory Notes – related party		2,100,000		1,500,000
Deferred underwriters' discount		12,075,000		12,075,000
Total liabilities	_	49,714,553	_	56,602,720
Commitments & Contingencies (Note 6)				
Class A ordinary shares subject to possible redemption, 34,500,000 shares at redemption value		345,312,792		345,000,000
Shareholders' Deficit:				
Preference shares, \$0.0001 par value; 5,000,000 shares authorized; none issued and outstanding				_
Class A ordinary shares, \$0.0001 par value; 500,000,000 shares authorized; no shares issued and outstanding (excluding				
34,500,000 and no shares subject to redemption) at June 30, 2022 and December 31, 2021				
Class B ordinary shares, \$0.0001 par value; 50,000,000 shares authorized; 8,625,000 issued and outstanding at June 30,				
2022 and December 31, 2021		863		863
Additional paid-in capital				
Accumulated deficit		(49,332,716)		(54,809,897)
Total Shareholders' Deficit		(49,331,853)		(54,809,034)
Total liabilities, Class A ordinary shares subject to possible redemption and Shareholders' Deficit	\$	345,695,492	\$	346,793,686

See accompanying notes to the unaudited condensed financial statements.

# WALDENCAST PLC (f/k/a WALDENCAST ACQUISITION CORP.) CONDENSED STATEMENTS OF OPERATIONS (UNAUDITED)

	For the Three Months Ended June 30,				ns Ended			
		2022		2021		2022		2021
Formation and operating costs	\$	4,397,526	\$	201,567	\$	8,401,003	\$	319,082
Loss from operations		(4,397,526)		(201,567)		(8,401,003)		(319,082)
Other income (expense):								
Interest income on operating account		126		311		565		442
Interest income on marketable securities held in Trust Account		257,125		13,082		260,745		14,376
Offering expenses related to warrant issuance						—		(719,201)
Change in fair value of forward purchase agreement liabilities		2,664,000		(666,000)		5,328,000		(666,000)
Change in fair value of warrant liabilities		4,243,333		(697,334)		8,601,666		(1,046,000)
Total other income (expense), net	_	7,164,584	_	(1,349,941)		14,190,976		(2,416,383)
Net income (loss)	\$	2,767,058	\$	(1,551,508)	\$	5,789,973	\$	(2,735,465)
Weighted average shares outstanding, Class A ordinary shares subject to possible								
redemption		34,500,000		34,500,000		34,500,000		19,933,333
Basic and diluted net income (loss) per share, Class A ordinary shares subject to	_							
possible redemption	\$	0.06	\$	(0.04)	\$	0.13	\$	(0.10)
Weighted average shares outstanding, Non-redeemable Class B ordinary shares		8,625,000		8,625,000		8,625,000		7,643,056
Basic and diluted net income (loss) per share, Non-redeemable Class B ordinary	_				_			
shares	\$	0.06	\$	(0.04)	\$	0.13	\$	(0.10)
	_		_	(*** *	-		_	(01-01

See accompanying notes to the unaudited condensed financial statements.

## WALDENCAST PLC (f/k/a WALDENCAST ACQUISITION CORP.) CONDENSED STATEMENTS OF CHANGES IN SHAREHOLDERS' DEFICIT FOR THE THREE AND SIX MONTHS ENDED JUNE 30, 2022 AND JUNE 30, 2021 (UNAUDITED)

	Cla Ordinar	ss B y Sha	res	Additional Paid-in	A	Accumulated	S	Total hareholders'
	Shares		Amount	Capital		Deficit		Deficit
Balance as of December 31, 2021	8,625,000	\$	863	\$	- \$	(54,809,897)	\$	(54,809,034)
Net income	—			—	_	3,022,915		3,022,915
Balance as of March 31, 2022	8,625,000	\$	863	\$ -	- \$	(51,786,982)	\$	(51,786,119)
Accretion for Class A Common Stock to redemption value	_		—	-	-	(312,792)		(312,792)
Net loss						2,767,058		2,767,058
Balance as of June 30, 2022	8,625,000	\$	863	\$	- \$	(49,332,716)	\$	(49,331,853)
	Cla	ss B		Additional				Total
	Ordinar	y Sha	res	Paid-in	A	Accumulated	S	hareholders'
	Shares		Amount	Capital		Deficit		Deficit
Balance as of December 31, 2020	Shares	\$	Amount	Capital \$	- \$	Deficit (10,951)	\$	Deficit (10,951)
Balance as of December 31, 2020 Issuance of Founder Shares	Shares 		<b>Amount</b> 863				\$	
· · · · · · · · · · · · · · · · · · ·				\$ -	7		\$	(10,951)
Issuance of Founder Shares Sale of 5,933,333 Private Placement Warrants on March 18, 2021 Initial value of private warrant liabilities				<b>\$</b> 24,13 8,900,00 (6,230,00	7 0 0)	(10,951)	\$	(10,951) 25,000 8,900,000 (6,230,000)
Issuance of Founder Shares Sale of 5,933,333 Private Placement Warrants on March 18, 2021 Initial value of private warrant liabilities Initial value of FPA liabilities			863	\$	7 0 0)	(10,951)	\$	(10,951) 25,000 8,900,000
Issuance of Founder Shares Sale of 5,933,333 Private Placement Warrants on March 18, 2021 Initial value of private warrant liabilities Initial value of FPA liabilities Accretion of Class A ordinary shares subject to possible			863 	\$24,13 8,900,00 (6,230,00 (11,655,00	7 0 0) 0)	(10,951) — — — — —	\$	(10,951) 25,000 8,900,000 (6,230,000) (11,655,000)
Issuance of Founder Shares Sale of 5,933,333 Private Placement Warrants on March 18, 2021 Initial value of private warrant liabilities Initial value of FPA liabilities Accretion of Class A ordinary shares subject to possible redemption			863 	<b>\$</b> 24,13 8,900,00 (6,230,00	7 0 0) 0)	(10,951) — — — (40,371,261)	\$	(10,951) 25,000 8,900,000 (6,230,000) (11,655,000) (31,410,398)
Issuance of Founder Shares Sale of 5,933,333 Private Placement Warrants on March 18, 2021 Initial value of private warrant liabilities Initial value of FPA liabilities Accretion of Class A ordinary shares subject to possible redemption Net loss	8,625,000 — — — — —	\$	863 — — — —	\$ 24,13 8,900,00 (6,230,00 (11,655,00 8,960,86	7 0 0) 0) 3	(10,951) — — — (40,371,261) (1,183,957)		(10,951) 25,000 8,900,000 (6,230,000) (11,655,000) (31,410,398) (1,183,957)
Issuance of Founder Shares Sale of 5,933,333 Private Placement Warrants on March 18, 2021 Initial value of private warrant liabilities Initial value of FPA liabilities Accretion of Class A ordinary shares subject to possible redemption Net loss Balance as of March 31, 2021			863 	\$24,13 8,900,00 (6,230,00 (11,655,00	7 0 0) 0)	(10,951) 		(10,951) 25,000 8,900,000 (6,230,000) (11,655,000) (31,410,398) (1,183,957) (41,565,306)
Issuance of Founder Shares Sale of 5,933,333 Private Placement Warrants on March 18, 2021 Initial value of private warrant liabilities Initial value of FPA liabilities Accretion of Class A ordinary shares subject to possible redemption Net loss	8,625,000 — — — — —	\$	863 — — — —	\$ 24,13 8,900,00 (6,230,00 (11,655,00 8,960,86	7 0 0) 0) 3	(10,951) — — — (40,371,261) (1,183,957)		(10,951) 25,000 8,900,000 (6,230,000) (11,655,000) (31,410,398) (1,183,957)

See accompanying notes to the unaudited condensed financial statements.

## WALDENCAST PLC (f/k/a WALDENCAST ACQUISITION CORP.) CONDENSED STATEMENTS OF CASH FLOWS (UNAUDITED)

	For the Six Months Ended June 30, 2022	For the Six Months Ended June 30, 2021
Cash Flows from Operating Activities:	¢	<b>()</b>
Net income (loss)	\$ 5,789,973	\$ (2,735,465)
Adjustments to reconcile net income (loss) to net cash used in operating activities:		(14.27.0)
Interest earned on Trust Account	(260,745)	(14,376)
Increase in deferred legal costs	5,615,095	1.04(.000
Change in fair value of warrant liabilities	(8,601,666)	1,046,000
Change in fair value of forward purchase agreement liabilities	(5,328,000)	666,000
Offering costs allocated to warrants	—	719,201
Changes in current assets and current liabilities:	(45.102)	(420 (15)
Prepaid assets	(45,102)	(438,615)
Accounts payable and accrued expenses	766,361	70,746
Due to related party	60,043	35,000
Net cash used in operating activities	(2,004,041)	(651,509)
Cash Flows from Investing Activities:		
Investment of cash into Trust Account		(345,000,000)
Net cash used in investing activities		(345,000,000)
Cash Flows from Financing Activities:		
Proceeds from issuance of Founder Shares		25,000
Proceeds from Initial Public Offering, net of underwriters' discount	—	338,100,000
Proceeds from issuance of Private Placement Warrants	—	8,900,000
Proceeds from Working Capital Promissory Note – related party	600,000	—
Payments of offering costs		(521,631)
Net cash provided by financing activities	600,000	346,503,369
Net Change in Cash	(1,404,041)	851,860
Cash – Beginning	1,503,768	
Cash – Ending	\$ 99,727	\$ 851,860
ewon Zhwing	\$ 79,121	\$ 031,000
Supplemental Disclosure of Non-cash Financing Activities:		
Initial value of Class A ordinary shares subject to possible redemption	<u>\$                                    </u>	\$ 298,882,970
Initial value of warrant liabilities	\$	\$ 18,190,000
Initial value of forward purchase agreement liabilities	\$	\$ 11,655,000
Change in value of Class A ordinary shares subject to possible redemption	\$ 312,792	\$ (1,999,790)
Deferred underwriters' discount payable charged to additional paid-in capital	\$	\$ 12.075.000
·····	φ	φ 12,075,000

See accompanying notes to the unaudited condensed financial statements.

## WALDENCAST PLC (f/k/a WALDENCAST ACQUISITION CORP.) NOTES TO UNAUDITED CONDENSED FINANCIAL STATEMENTS

### Note 1 — Organization and Business Operations

Waldencast plc, formerly known as Waldencast Acquisition Corp. (the "Company"), was incorporated as a Cayman Islands exempted company on December 8, 2020. The Company was incorporated for the purpose of effecting a merger, share exchange, asset acquisition, share purchase, reorganization or similar business combination with one or more businesses (a "Business Combination"). As further discussed below, the Company completed the Obagi and Milk Business Combinations (as defined below) on July 27, 2022.

## **Obagi and Milk Business Combinations**

On July 27, 2022, subsequent to the fiscal quarter ended June 30, 2022, the fiscal quarter to which the accompanying financial statements relate, the Company consummated its initial business combination (the "Obagi and Milk Business Combinations") with (i) Obagi Global Holdings Limited, a Cayman Islands exempted company limited by shares ("Obagi") and Obagi Merger Sub, Inc., a Cayman Islands exempted company limited by shares and an indirect wholly owned subsidiary of the Company ("Merger Sub"), pursuant to an Agreement and Plan of Merger dated November 15, 2021 (the "Obagi Merger Agreement"), by and among the Company, Obagi and Merger Sub; and (ii), Milk Makeup LLC, a Delaware limited liability company ("Milk"), Obagi Holdco 1 Limited, a limited company incorporated under the laws of Jersey ("Holdco Purchaser"), Waldencast Partners LP, a Cayman Islands exempted limited partnership ("Waldencast LP" and together with Holdco Purchaser, the "Purchasers"), certain members of Milk (the "Milk Members"), and Shareholder Representative Services LLC, a Colorado limited liability company, solely in its capacity as representative of the Milk Members (the "Equityholder Representative"), pursuant to an Equity Purchase Agreement" and together with the Obagi Merger Agreement, the "Transaction Agreements") by and among the Company, Holdco Purchaser, Waldencast LP, Milk, the Milk Members and the Equityholder Representative.

Upon the consummation of the Obagi and Milk Business Combinations: (i) Merger Sub merged with and into Obagi (the "Merger") and the separate corporate existence of Merger Sub ceased, with Obagi surviving as an indirect subsidiary of the Company; (ii) as a result of the Merger, among other things, each outstanding share in the capital of Obagi of par value US \$0.50 each per share (the "Obagi Common Stock") as of immediately prior to the effective time of the Merger (the "Obagi Merger Effective Time") (other than in respect of Excluded Shares (as defined in the Obagi Merger Agreement)) were cancelled and converted into the right to receive (a) an amount in cash equal to the quotient obtained by dividing (1) the Obagi Cash Consideration (as defined in the Obagi Merger Agreement) by (2) the number of Aggregate Fully Diluted Company Common Shares (as defined in the Obagi Stock Consideration (as defined in the Obagi Merger Agreement) by (2) the number of Aggregate Fully Diluted Company Common Shares; (iii) the Purchasers acquired from the Milk Members and the Milk Members sold to the Purchasers all of the issued and outstanding membership units of Milk in exchange for the Milk Cash Consideration (as defined in the Milk Equity Purchase Agreement), and the Milk Equity Purchase Agreement), and the Milk Equity Purchase Agreement), and the Class A ordinary shares (as defined in the Milk Equity Purchase Agreement), which consist of partnership units of Waldencast LP exchangeable for Waldencast plc Class A ordinary shares (as defined below), and the Class B ordinary shares, par value \$0.0001 per share, of the Company (following the Domestication) (the "Waldencast plc Non-Economic ordinary shares"); and (iv) as a result of the Milk Cash Consideration and (3) a number of Waldencast plc Non-Economic ordinary shares in exchange for (1) the Milk Cash Consideration and (3) a number of the outstanding membership units in exchange for (1) the Milk Cash Consideration and (3) a number of the outstanding membership units in exchange f

Immediately following consummation of the Obagi and Milk Business Combinations, (i) Holdco Purchaser contributed its equity interest in (a) Milk to Waldencast LP in exchange for limited partnership units in Waldencast LP and (b) Obagi Holdco 2 Limited, a limited company incorporated under the laws of Jersey ("Holdco 2") and an indirect subsidiary of Waldencast plc, in exchange for limited partnership units in Waldencast LP. The combined company is organized in an "Up-C" structure, in which the equity interests of Obagi and Milk through Waldencast LP and Holdco Purchaser.

Prior to the consummation of the Obagi and Milk Business Combinations, following the approval of the Company's shareholders, and in accordance with the Cayman Act, the Companies (Jersey) Law 1991, as amended (the "Jersey Companies Law") and the Company's amended and restated memorandum and articles of association, the Company effected a deregistration under the Cayman Act and a domestication under Part 18C of the Jersey Companies Law (by means of filing a memorandum and articles of association with the Registrar of Companies in Jersey), pursuant to which the Company's jurisdiction of incorporation was changed from the Cayman Islands to Jersey (the "Domestication"). Upon the effective time of the Domestication, the Company was renamed "Waldencast plc."

In connection with the Domestication, (i) each of the then issued and outstanding Class A ordinary shares, par value \$0.0001 per share, of the Company, was converted automatically, on a one-for-one basis, into an ordinary share, par value \$0.0001 per share, of the Company (following its Domestication) (the "Waldencast plc Class A ordinary shares"), (ii) each of the then issued and outstanding Class B ordinary shares, par value \$0.0001 per share, of the Company, was converted automatically, on a one-for-one basis, into a Waldencast plc Class A ordinary share, (iii) each then issued and outstanding warrant of the Company was converted automatically into a warrant to acquire one Waldencast plc Class A ordinary share ("Waldencast plc Warrant"), pursuant to the Warrant Agreement, dated March 15, 2021, between the Company and Continental Stock Transfer & Trust Company, as warrant agent, and (iv) each then issued and outstanding unit of the Company was cancelled and the holders thereof were entitled to one Waldencast plc Class A ordinary share and one-third of one Waldencast plc Warrant.

As previously disclosed, in connection with the Company's initial public offering (the "Initial Public Offering"); (i) on February 22, 2021, the Company, Waldencast Long-Term Capital LLC, a Cayman Islands limited liability company (the "Sponsor") and Dynamo Master Fund (a member of the Sponsor) entered into a Forward Purchase Agreement (the "Sponsor Forward Purchase Agreement"), which was subsequently amended by the assignment and assumption agreement entered into by and between the Sponsor and Burwell Mountain PTC LLC, as trustee of Burwell Mountain Trust (a member of the Sponsor) (collectively, "Burwell") on December 20, 2021, under which the Sponsor assigned, and Burwell assumed, all of the Sponsor's rights and benefits under the Sponsor Forward Purchase Agreement, pursuant to which, Burwell and Dynamo Master Fund committed to subscribe for and purchase 16,000,000 Waldencast plc Class A ordinary shares and 5,333,333 Waldencast plc Warrants for an aggregate commitment amount of \$160, 000,000 million (the "Sponsor FPA Investment"); and (ii) the Company and Beauty Ventures LLC ("Beauty Ventures" and, together with Dynamo Master Fund and Burwell, the "Forward Purchases") entered into a Forward Purchase Agreement, and, together with the Sponsor Forward Purchase Agreement, the "Forward Purchase Agreement, and, together with the Sponsor Forward Purchase Agreement, the "Forward Purchase Agreements"), pursuant to which Beauty Ventures committed to subscribe for and purchase up to 17,300,000 Waldencast plc Class A ordinary shares and up to 5,766,666 Waldencast plc Warrants for an aggregate commitment amount of \$173,000,000 (together with the Sponsor FPA Investment, the "FPA Investments"). The FPA Investments were consummated substantially concurrently with the consummation of the Obagi and Milk Business Combinations.

As previously disclosed, on November 14, 2021, concurrently with the execution of the Transaction Agreements, the Company entered into certain subscription agreements, executed on or prior to November 14, 2021 (the "Initial Subscription Agreements"), pursuant to which certain investors (the "Initial PIPE Investors") agreed to purchase, in the aggregate, 10,500,000 Waldencast plc Class A ordinary shares at \$10.00 per share for an aggregate commitment amount of \$105.0 million (the "Initial PIPE Investment"). The Transaction Agreements provided that Waldencast could enter into additional subscription agreements with investors to participate in the purchase of shares of Waldencast plc after November 15, 2021 but prior to July 27, 2022 (the "Closing Date"). On June 14, 2022, Waldencast entered into subsequent subscription agreements (the "June Subsequent Subscription Agreements") with certain investors (collectively, the "June Subsequent PIPE Investors") on the same terms as the Initial PIPE Investors, pursuant to which the June Subsequent PIPE Investors collectively subscription Agreements (the "July Subsequent Subscription Agreements") with certain investors (collectively subscribed for 800,000 shares of Waldencast plc Class A ordinary shares for an aggregate purchase price equal to \$8.0 million (the "June Subsequent PIPE Investors") on July 15, 2022, Waldencast entered into subsequent subscription agreements (the "July Subsequent Subscription Agreements") on the same terms as the Initial PIPE Subscription Agreements") with certain investors (collectively, the "July Subsequent PIPE Investors") on the same true subscription Agreements, the "PIPE Subscription Agreements") on the same terms as the Initial PIPE Subscription Agreements with certain investors (collectively, the "July Subsequent PIPE Investors collectively the Subscription Agreements and the June Subsequent PIPE Investors. Pursuant to, and on the terms and subject to the conditions of the applicable July Subsequent Subscription Agreement, the July Subseq

## **Business Prior to the Obagi and Milk Business Combinations**

All activity for the period from December 8, 2020 (inception) through June 30, 2021 relates to the Company's formation and the Initial Public Offering, which is described below, and, subsequent to the Initial Public Offering, the search for a target company for a Business Combination, and the negotiation and execution of the Obagi and Milk Business Combinations. The Company has selected December 31 as its fiscal year end. The Company did not generate any operating revenues until after the completion of its initial Business Combination. Following the consummation of the Initial Public Offering, the Company generated non-operating income in the form of interest income on cash and cash equivalents from the net proceeds derived from the Initial Public Offering and the sale of the Private Placement Warrants (defined below).

### Financing

On March 18, 2021, the Company consummated the Initial Public Offering of 34,500,000 units (the "Units" and, with respect to the Class A ordinary shares included in the Units offered, the "Public Shares"), at \$10.00 per Unit, generating gross proceeds of \$345,000,000, which is discussed in Note 3.

Simultaneously with the closing of the Initial Public Offering, the Company completed the private sale of 5,933,333 warrants (the "Private Placement Warrants"), at a price of \$1.50 per Private Placement Warrant, which is discussed in Note 4.

Transaction costs amounted to \$20,169,599, consisting of \$6,900,000 of underwriting fee, \$12,075,000 of deferred underwriting fee and \$1,194,599 of other offering costs. Of the total transaction costs, \$719,201 was reclassified as non-operating expense in the unaudited condensed statements of operations with the rest of the offering costs charged to shareholders' deficit. The transaction costs were allocated based on a relative fair value basis, compared to the total offering proceeds, between the fair value of the public warrant liabilities and the Class A ordinary shares.

### Trust Account

Following the closing of the Initial Public Offering on March 18, 2021, an amount of \$345,000,000 from the net proceeds of the sale of the Units in the Initial Public Offering and the sale of the Private Placement Warrants was placed in a trust account ("Trust Account"), which is invested in U.S. government securities, within the meaning set forth in Section 2(a)(16) of the Investment Company Act, with a maturity of 185 days or less or in any open-ended investment company that holds itself out as a money market fund meeting the conditions of Rule 2a-7 of the Investment Company Act, as determined by the Company. Except with respect to interest earned on the funds held in the Trust Account that may be released to the Company to pay its taxes, if any, the funds held in the Trust Account will not be released from the Trust Account until the earliest to occur of: (1) the completion of the Company's initial Business Combination; (2) the redemption of any Public Shares properly submitted in connection with a shareholder vote to amend the Company's amended and restated memorandum and articles of association (A) to modify the substance or timing of the Company's obligation to allow redemption in connection with its initial Business Combination or to redeem 100% of its Public Shares if the Company does not complete its initial Business Combination activity; and (3) the redemption of the Company's Public Shares if the Company's Public Shares if the Company's not completed its initial Business Combination within 24 months from the closing of the Initial Public Offering, subject to applicable law. The proceeds deposited in the Trust Account could become subject to the claims of the Company's creditors, if any, which could have priority over the claims of the Company's public shareholders.

### Initial Business Combination

The Company's management had broad discretion with respect to the specific application of the net proceeds of the Initial Public Offering, although substantially all of the net proceeds were intended to be generally applied toward consummating a Business Combination.

The Company's Business Combination was required to be with one or more target businesses that together had a fair market value equal to at least 80% of the balance in the Trust Account (net of taxes payable) at the time of the signing of an agreement to enter into a Business Combination. However, the Company would only complete a Business Combination if the post-Business Combination company owned or acquired 50% or more of the outstanding voting securities of the target or otherwise acquired a controlling interest in the target sufficient for it not to be required to register as an investment company under the Investment Company Act. There was no assurance that the Company would be able to successfully effect a Business Combination.

The Company was required to provide its public shareholders with the opportunity to redeem all or a portion of their Public Shares upon the completion of the initial Business Combination either (i) in connection with a shareholder meeting called to approve the initial Business Combination or (ii) by means of a tender offer. The decision as to whether the Company would seek shareholder approval of a proposed initial Business Combination or conduct a tender offer was made by the Company, solely in its discretion. The shareholders were entitled to redeem their shares for a pro rata portion of the amount then on deposit in the Trust Account (initially \$10.00 per share, plus any pro rata interest earned on the funds held in the Trust Account and not previously released to the Company to pay its tax obligations).

The Class A ordinary shares subject to redemption were recorded at redemption value and classified as temporary equity upon the completion of the Initial Public Offering, in accordance with Accounting Standards Codification ("ASC") Topic 480, "Distinguishing Liabilities from Equity." The Company would only proceed with a Business Combination if the Company has net tangible assets of at least \$5,000,001 either immediately prior to or upon consummation of a Business Combination and, if the Company sought shareholder approval, a majority of the issued and outstanding shares voted were voted in favor of the Business Combination.

The Company had 24 months from the closing of the Initial Public Offering (with the ability to extend with shareholder approval) to consummate a Business Combination (the "Combination Period"). However, if the Company was unable to complete a Business Combination within the Combination Period, the Company would redeem 100% of the outstanding Public Shares for a pro rata portion of the funds held in the Trust Account, equal to the aggregate amount then on deposit in the Trust Account including interest earned on the funds held in the Trust Account and not previously released to the Company, divided by the number of then outstanding Public Shares, subject to applicable law and as further described in the registration statement, and then would seek to dissolve and liquidate.

The Company's Sponsor, officers and directors agreed to (i) waive their redemption rights with respect to their Founder Shares, private placement shares and Public Shares in connection with the completion of the initial Business Combination, (ii) waive their redemption rights with respect to their Founder Shares and Public Shares in connection with a shareholder vote to approve an amendment to the Company's amended and restated memorandum and articles of association, and (iii) waive their rights to liquidating distributions from the Trust Account with respect to their Founder Shares and private placement shares if the Company failed to complete the initial Business Combination Period.

The Company's Sponsor agreed that it would be liable to the Company if and to the extent any claims by a third party for services rendered or products sold to the Company, or a prospective target business with which the Company entered into a written letter of intent, confidentiality or similar agreement or Business Combination agreement, reduced the amount of funds in the Trust Account to below the lesser of (i) \$10.00 per Public Share and (ii) the actual amount per Public Share held in the Trust Account as of the date of the liquidation of the Trust Account, if less than \$10.00 per share due to reductions in the value of the trust assets, less taxes payable, provided that such liability would not apply to any claims by a third party or prospective target business who executed a waiver of any and all rights to the monies held in the Trust Account (whether or not such waiver was enforceable) nor would it apply to any claims under the Company's indemnity of the underwriters of the Initial Public Offering against certain liabilities, including liabilities under the Securities Act. However, the Company has not asked its Sponsor to reserve for such indemnification obligations, nor had the Company independently verified whether its Sponsor had sufficient funds to satisfy its indemnity obligations and believed that the Company's Sponsor's only assets were securities of the Company. Therefore, the Company could not assure that its Sponsor would be able to satisfy those obligations.

On February 22, 2021, the Sponsor and Dynamo Master Fund (a member of the Sponsor) entered into a forward purchase agreement (the "Sponsor Forward Purchase Agreement"), with the Company that provided for the purchase of up to an aggregate of 13,000,000 units, with each unit consisting of one Class A ordinary share and one-third of one redeemable warrant, for an aggregate purchase price of \$130,000,000, or \$10.00 per unit, in a private placement to close substantially concurrently with the closing of the Company's initial Business Combination (the "Forward Purchase Securities"). The Sponsor Forward Purchase Agreement provided that the applicable forward purchase investors may, in their sole discretion, increase the amount of capital committed under the Sponsor Forward Purchase Agreement up to an amount not to exceed \$160,000,000. On October 20, 2021, the Company received an allocation notice from the Sponsor and Dynamo Master Fund committing to purchase an aggregate of 16,000,000 units, with each unit consisting of one Class A ordinary share and one-third of one redeemable warrant, for an aggregate purchase price of \$160,000,000, or \$10.00 per unit. On December 20, 2021, the Sponsor and Burwell Mountain Trust (a member of the Sponsor) entered into an assignment and assumption agreement (the "Assignment and Assumption Agreement"). The Assignment and Assumption Agreement provides for the assignment by the Sponsor and assumption by Burwell Mountain Trust of all of the Sponsor's rights and benefits as purchaser under the Sponsor Forward Purchase Agreement, including the right to purchase the Forward Purchase Securities subscribed for by the Sponsor.

On March 1, 2021, the Company and Beauty Ventures LLC ("Beauty Ventures") entered into a forward purchase agreement (the "Beauty Forward Purchase Agreement," and together with the Sponsor Forward Purchase Agreement, the "Forward Purchase Agreements" or "FPA"), that provided for the purchase of an aggregate of up to 17,300,000 units, with each unit consisting of one Class A ordinary share and one-third of one redeemable warrant, for an aggregate purchase price of up to \$173,000,000 (subject to the below), or \$10.00 per unit, in a private placement to close substantially concurrently with the closing of the initial Business Combination. To the extent that the amounts available from the Trust Account and other financing (including the Sponsor Forward Purchase Agreement) were sufficient for the cash requirements in connection with our initial Business Combination, the Sponsor could, in its sole discretion, as the managing member of Beauty Ventures, reduce its purchase obligation, up to the full amount, under the Beauty Forward Purchase Agreement.

## Liquidity and Capital Resources

As of June 30, 2022, the Company had cash in an operating bank account, outside of the Trust Account, with \$99,727 available for working capital needs. As of June 30, 2022, the Company had a working capital deficit of \$811,657. All remaining funds held in the Trust Account are generally unavailable for the Company's use, prior to an initial Business Combination, and are restricted for use either in a Business Combination, to redeem Class A ordinary shares or with respect to the interest earned, to be withdrawn for the payment of taxes. As of June 30, 2022, none of the amount in the Trust Account was withdrawn as described above.

On October 28, 2021, the Company drew down the entire balance of the Working Capital Promissory Note (as defined below) initially available, and the Sponsor deposited \$1,500,000 in the Company's operating bank account. In addition, the Company issued working capital promissory notes to the Sponsor on (i) May 20, 2022, for up to \$600,000 ("May Working Capital Note") and (ii) July 15, 2022, for up to \$450,000 ("July Working Capital Note" and, together with May Working Capital Note, the "Non-Convertible Working Capital Notes"), in each case, for working capital purposes. As of July 27, 2022, the Company had a total aggregate principal amount of \$1,050,000 in outstanding borrowings under the Non-Convertible Working Capital Notes. In connection with the closing of Business Combination, the aggregate outstanding balance under the Non-Convertible Working Capital Notes of \$1,050,000 was repaid to the Sponsor. Borrowings under the Non-Convertible Working Capital Notes are no longer available.

As of July 27, 2022, substantial doubt about Company's ability to continue as going concern was alleviated due to closing of business combination.

### **Risks and Uncertainties**

Management is continuing to evaluate the impact of the COVID-19 pandemic and the Russia-Ukraine war and has concluded that while it is reasonably possible that the virus and the war could have a negative effect on the Company's financial position and/or results of its operations and/or search for a target company, the specific impact is not readily determinable as of the date of these unaudited condensed financial statements. The unaudited condensed financial statements do not include any adjustments that might result from the outcome of these uncertainties.

Additionally, in February 2022, the Russian Federation and Belarus commenced a military action with the country of Ukraine. As a result of this action, various nations, including the United States, have instituted economic sanctions against the Russian Federation and Belarus. Further, the impact of this action and related sanctions on the world economy are not determinable as of the date of these financial statements and the specific impact on the Company's financial condition, results of operations, and cash flows is also not determinable as of the date of these financial statements.

### Note 2 — Significant Accounting Policies

### **Basis of Presentation**

The accompanying unaudited condensed financial statements of the Company are presented in U.S. dollars in conformity with accounting principles generally accepted in the United States of America ("GAAP") and pursuant to the rules and regulations of the SEC. In the opinion of management, all adjustments (consisting of normal recurring adjustments) have been made that are necessary to present fairly the financial position, and the results of its operations and its cash flows. The interim results for the three and six months ended June 30, 2022 are not necessarily indicative of the results to be expected for the year ending December 31, 2022 or for any future interim periods. The accompanying unaudited condensed financial statements should be read in conjunction with the Company's audited financial statements and notes thereto included in the Annual Report on Form 10-K for the year ended December 31, 2021 (the "2021 Annual Report") filed by the Company with the Securities and Exchange Commission ("SEC") on March 31, 2022.

### **Emerging Growth Company Status**

The Company is an "emerging growth company," as defined in Section 2(a) of the Securities Act of 1933, as amended (the "Securities Act"), as modified by the Jumpstart our Business Startups Act of 2012, (the "JOBS Act"), and it may take advantage of certain exemptions from various reporting requirements that are applicable to other public companies that are not emerging growth companies including, but not limited to, not being required to comply with the auditor attestation requirements of Section 404 of the Sarbanes-Oxley Act, reduced disclosure obligations regarding executive compensation in its periodic reports and proxy statements, and exemptions from the requirements of holding a nonbinding advisory vote on executive compensation and shareholder approval of any golden parachute payments not previously approved.

Further, Section 102(b)(1) of the JOBS Act exempts emerging growth companies from being required to comply with new or revised financial accounting standards until private companies (that is, those that have not had a Securities Act registration statement declared effective or do not have a class of securities registered under the Exchange Act) are required to comply with the new or revised financial accounting standards. The JOBS Act provides that a company can elect to opt out of the extended transition period and comply with the requirements that apply to non-emerging growth companies but any such election to opt out is irrevocable. The Company has elected not to opt out of such extended transition period which means that when a standard is issued or revised and it has different application dates for public or private companies, the Company, as an emerging growth company, can adopt the new or revised standard at the time private companies adopt the new or revised standard. This may make comparison of the Company's unaudited condensed financial statements with another public company which is neither an emerging growth company nor an emerging growth company which has opted out of using the extended transition period difficult or impossible because of the potential differences in accounting standards used.

### **Use of Estimates**

The preparation of unaudited condensed financial statements in conformity with GAAP requires management to make estimates and assumptions that affect the reported amounts of assets and liabilities and disclosure of contingent assets and liabilities at the date of the unaudited condensed financial statements and the reported amounts of revenue and expenses during the reporting period. Actual results could differ from those estimates.

### **Cash and Cash Equivalents**

The Company considers all short-term investments with an original maturity of three months or less when purchased to be cash equivalents. The Company had cash of \$99,727 and \$1,503,768 in its operating bank account, outside of the Trust Account as of June 30, 2022 and December 31, 2021, respectively. The Company did not have any cash equivalents as of June 30, 2022 and December 31, 2021.

### **Investment Held in Trust Account**

At June 30, 2022 and December 31, 2021, the Trust Account had \$345,312,792 and \$345,052,047 of marketable securities, respectively. The Company accounts for its marketable securities, which are carried at fair value with changes in fair value included in the unaudited condensed statements of operations. As of June 30, 2022, the Company has not withdrawn any of the interest income from the Trust Account to pay its tax obligations.

### **Concentration of Credit Risk**

Financial instruments that potentially subject the Company to concentrations of credit risk consist of a cash account in a financial institution, which, at times, may exceed the Federal Depository Insurance Coverage of \$250,000. At June 30, 2022 and December 31, 2021, the Company has not experienced losses on this account.

## **Class A Ordinary Shares Subject to Possible Redemption**

The Company accounts for its Class A ordinary shares subject to possible redemption in accordance with the guidance in ASC Topic 480, "Distinguishing Liabilities from Equity." Class A ordinary shares subject to mandatory redemption (if any) are classified as a liability instrument and are measured at fair value. Conditionally redeemable ordinary shares (including ordinary shares that feature redemption rights that are either within the control of the holder or subject to redemption upon the occurrence of uncertain events not solely within the Company's control) are classified as temporary equity. At all other times, ordinary shares are classified as a part of shareholders' deficit. The Company's Class A ordinary shares feature certain redemption rights that are considered to be outside of the Company's control and subject to the occurrence of uncertain future events. Accordingly, all shares of Class A ordinary shares subject to possible redemption are presented at redemption value as temporary equity, outside of the shareholders' deficit section of the Company's condensed balance sheets.

All of the Class A ordinary shares sold as part of the Units in the Initial Public Offering contain a redemption feature which allows for the redemption of such Public Shares in connection with the Company's liquidation, if there is a shareholder vote or tender offer in connection with the Business Combination and in connection with certain amendments to the Company's amended and restated memorandum and articles of association (except that in no event may we redeem our Public Shares in an amount that would cause our net tangible assets to be less than \$5,000,001 following such redemptions pursuant to our amended and restated memorandum and articles of association). In accordance with the SEC and its staff guidance on redeemable equity instruments, which has been codified in ASC 480-10-S99, redemption provisions not solely within the control of the Company require ordinary shares subject to redemption to be classified outside of permanent equity.

As of June 30, 2022 and December 31, 2021, the Class A ordinary shares reflected on the condensed balance sheets are reconciled in the following table:

Gross proceeds	\$ 345,000,000
Less:	
Proceeds allocated to public warrants	(11,960,000)
Issuance costs related to Class A ordinary shares	(19,450,398)
Plus:	
Accretion of carrying value to redemption value	31,410,398
Contingently redeemable Class A ordinary shares, December 31, 2021	\$ 345,000,000
Plus:	
Accretion of carrying value to redemption value	312,792
Contingently redeemable Class A ordinary shares, June 30, 2022	\$ 345,312,792

### Net Income (Loss) per Ordinary Share

The Company applies the two-class method in calculating earnings per share. The contractual formula utilized to calculate the redemption amount approximates fair value. The Class A feature to redeem at fair value means that there is effectively only one class of stock. Changes in fair value are not considered a dividend for the purposes of the numerator in the earnings per share calculation. Net income (loss) per ordinary share is computed by dividing the pro rata net income (loss) between the Class A ordinary shares and the Class B ordinary shares by the weighted average number of ordinary shares outstanding for each of the periods. The calculation of diluted income (loss) per ordinary share does not consider the effect of the warrants and rights issued in connection with the Initial Public Offering since the exercise of the warrants and rights are contingent upon the occurrence of future events and the inclusion of such warrants would be anti-dilutive. The warrants and Forward Purchase Agreements warrants are exercisable for 61,833,333 shares of Class A ordinary shares in the aggregate. Accretion of the carrying value of Class A ordinary shares to redemption value is excluded from net income (loss) per ordinary share because the redemption value approximates fair value.

#### Reconciliation of Net Income (Loss) per Ordinary Share

The Company's net income (loss) is adjusted for the portion of net income (loss) that is allocable to each class of ordinary shares. The allocable net income (loss) is calculated by multiplying net income (loss) by the ratio of weighted average number of shares outstanding attributable to Class A ordinary shares and Class B ordinary shares to the total weighted average number of shares outstanding for the period. Accretion of the carrying value of Class A ordinary shares to redemption value is excluded from net income (loss) per ordinary share because the redemption value approximates fair value.



Accordingly, basic and diluted income (loss) per ordinary share is calculated as follows:

		For the Months Jun	s Enc			For th Months June	Enc	led
		2022		2021		2022		2021
Ordinary shares subject to possible redemption								
Numerator:								
Net income (loss) allocable to Class A ordinary shares subject to possible redemption	\$	2,213,646	\$	(1,241,206)	\$	4,631,978	\$	(1,977,305)
Denominator:								
Weighted Average Redeemable Class A ordinary shares, Basic and Diluted		34,500,000		34,500,000		34,500,000		19,933,333
Basic and Diluted net income (loss) per share, Redeemable Class A ordinary shares	\$	0.06	\$	(0.04)	\$	0.13	\$	(0.10)
	-		-	<u> </u>	<u> </u>		-	
Non-Redeemable Ordinary shares								
Numerator:								
Net income (loss) allocable to Class B ordinary shares not subject to redemption	\$	553,412	\$	(310,302)	\$	1,157,995	\$	(758,160)
Denominator:								
Weighted Average Non-Redeemable Ordinary shares, Basic and Diluted		8,625,000		8,625,000		8,625,000		7,643,056
Basic and diluted net income (loss) per share, ordinary shares	\$	0.06	\$	(0.04)	\$	0.13	\$	(0.10)

## **Offering Costs**

The Company complies with the requirements of the Financial Accounting Standards Board ("FASB") ASC 340-10-S99-1 and SEC Staff Accounting Bulletin ("SAB") Topic 5A—"Expenses of Offering." Offering costs consist principally of professional and registration fees incurred through the balance sheet date that are related to the Initial Public Offering and that were charged to shareholders' deficit upon the completion of the Initial Public Offering. Accordingly, as of the date of the IPO, offering costs totaling \$20,169,599 have been charged to temporary equity (consisting of \$6,900,000 of underwriting fee, \$12,075,000 of deferred underwriting fee and \$1,194,599 of other offering costs). Of the total transaction costs, \$719,201 was reclassified as a non-operating expense in the unaudited condensed statements of operations with the rest of the offering costs charged to temporary equity. The transaction costs were allocated based on a relative fair value basis, compared to the total offering proceeds, between the fair value of the public warrant liabilities and the Class A ordinary shares.

## Fair Value of Financial Instruments

The fair value of the Company's assets and liabilities, which qualify as financial instruments under the FASB ASC 820, "Fair Value Measurements and Disclosures," approximates the carrying amounts represented in the balance sheets.

### **Derivative Warrant Liabilities**

The Company evaluates its financial instruments, including issued share purchase warrants, to determine if such instruments are derivatives or contain features that qualify as embedded derivatives, pursuant to ASC 480 and ASC 815-15. The classification of derivative instruments, including whether such instruments should be recorded as liabilities or as equity, is re-assessed at the end of each reporting period. The Company has determined its public warrants, private warrants and forward purchase agreements are derivative instruments.

The Company accounts for its 17,433,333 ordinary share warrants issued in connection with its Initial Public Offering (11,500,000) and Private Placement Warrants (5,933,333) as derivative warrant liabilities in accordance with ASC 815-40. Accordingly, the Company recognizes the warrant instruments as liabilities at fair value and adjusts the instruments to fair value at each reporting period. The liabilities are subject to re-measurement at each balance sheet date until exercised, and any change in fair value is recognized in the Company's unaudited condensed statements of operations. The fair value of warrants issued by the Company in connection with its Initial Public Offering and Private Placement Warrants has been estimated using Monte-Carlo simulations at each measurement date.

FASB ASC 470-20, "Debt with Conversion and Other Options," addresses the allocation of proceeds from the issuance of convertible debt into its equity and debt components. The Company applied this guidance to allocate Initial Public Offering proceeds from the Units between Class A ordinary shares and warrants, using the residual method by allocating Initial Public Offering proceeds first to the fair value of the warrants and contingent forward purchase units and then the Class A ordinary shares.

## **Income Taxes**

The Company accounts for income taxes under ASC Topic 740, "Income Taxes," which requires an asset and liability approach to financial accounting and reporting for income taxes. Deferred income tax assets and liabilities are computed for differences between the financial statements and tax bases of assets and liabilities that will result in future taxable or deductible amounts, based on enacted tax laws and rates applicable to the periods in which the differences are expected to affect taxable income. Valuation allowances are established, when necessary, to reduce deferred tax assets to the amount expected to be realized.

ASC Topic 740 prescribes a recognition threshold and a measurement attribute for the financial statements recognition and measurement of tax positions taken or expected to be taken in a tax return. For those benefits to be recognized, a tax position must be more likely than not to be sustained upon examination by taxing authorities. The Company's management determined that the Cayman Islands is the Company's major tax jurisdiction. The Company recognized tax benefits as income tax expense. As of June 30, 2022 and December 31, 2021, there were no unrecognized tax benefits and no amounts accrued for interest and penalties. The Company is currently not aware of any issues under review that could result in significant payments, accruals or material deviation from its position.

The Company is considered to be an exempted Cayman Islands company with no connection to any other taxable jurisdiction and is presently not subject to income taxes or income tax filing requirements in the Cayman Islands or the United States. Therefore, there was no tax provision for the three and six months ended June 30, 2022 and June 30, 2022

## **Recent Accounting Standards**

In August 2020, the FASB issued Accounting Standard Update No. 2020-06, "Debt-Debt with Conversion and Other Options" (Subtopic 470-20) and "Derivatives and Hedging-Contracts in an Entity's Own Equity (Subtopic 815-40): Accounting for Convertible Instruments and Contracts in an Entity's Own Equity" ("ASU 2020-06"), which simplifies accounting for convertible instruments by removing major separation models required under current GAAP. ASU 2020-06 also removes certain settlement conditions that are required for equity-linked contracts to qualify for scope exception, and it simplifies the diluted earnings per share calculation in certain areas. The Company adopted ASU 2020-06 on January 1, 2021. Adoption of the ASU did not impact the Company's financial position, results of operations or cash flows.

The Company's management does not believe that there are any other recently issued, but not yet effective, accounting standards which if currently adopted would have a material effect on the accompanying unaudited condensed financial statements.

### Note 3 — Initial Public Offering

Pursuant to the Initial Public Offering, the Company sold 34,500,000 Units, at a price of \$10.00 per Unit. Each Unit consists of one share of Class A ordinary shares, par value \$0.0001 per share and one-third of one redeemable warrant ("Public Warrant"). Each whole Public Warrant entitles the holder to purchase one share of Class A ordinary shares at a price of \$11.50 per share.

## Note 4 — Private Placement Warrants

Simultaneously with the closing of the Initial Public Offering, the Sponsor purchased an aggregate of 5,933,333 Private Placement Warrants at a price of \$1.50 per Private Placement Warrant, for an aggregate price of \$8,900,000. Each Private Placement Warrant is exercisable for one Class A ordinary share at a price of \$11.50 per share, subject to adjustment (see Note 6). If the Company does not complete a Business Combination within the Combination Period, the proceeds from the sale of the Private Placement Warrants held in the Trust Account will be used to fund the redemption of the Public Shares (subject to the requirements of applicable law) and the Private Placement Warrants will expire worthless. The initial fair value of the Private Placement Warrants was recorded as a liability of \$6,230,000 with the excess of cash received over initial fair value of the warrants of \$2,670,000 recorded as additional paid-in capital.

# Note 5 — Related Party Transactions

## **Founder Shares**

On January 12, 2021, the Company issued 7,187,500 Founder Shares to the Sponsor for an aggregate purchase price of \$25,000. In February 2021, the Sponsor transferred 20,000 Class B ordinary shares to each of Sarah Brown, Juliette Hickman, Lindsay Pattison and Zachary Werner (the "Investor Directors"), resulting in the Sponsor holding 7,107,500 Class B ordinary shares. On March 15, 2021, the Company effected a dividend of 0.2 per share of Class B ordinary shares for each share of Class B ordinary shares being issued and outstanding, of which 8,545,000 are held by the Sponsor.

The Sponsor has agreed, subject to limited exceptions, not to transfer, assign or sell any of its Class B ordinary shares or Class A ordinary shares received upon conversion thereof until the earlier of: (A) one year after the completion of a Business Combination and (B) subsequent to a Business Combination, (x) if the last reported sale price of the Class A ordinary shares equals or exceeds \$12.00 per share (as adjusted for share sub-divisions, share dividends, rights issuances, consolidations, reorganizations, recapitalizations and the like) for any 20 trading days within any 30-trading day period commencing at least 150 days after a Business Combination, or (y) the date on which the Company completes a liquidation, merger, amalgamation, share exchange, reorganization or other similar transaction that results in all of the Company's shareholders having the right to exchange their ordinary shares for cash, securities or other property.

### **Related Party Loans**

On January 12, 2021, the Sponsor agreed to loan the Company up to \$300,000 to be used for the payment of costs related to the Initial Public Offering pursuant to a promissory note (the "Sponsor Promissory Note"). The Sponsor Promissory Note was non-interest bearing, unsecured and due upon the earlier of June 30, 2021 and the closing of the Initial Public Offering. The Company had no borrowings under the Sponsor Promissory Note at the closing of the Initial Public Offering. Borrowings under the Sponsor Promissory Note are no longer available.

## **Due to Related Party**

As of June 30, 2022 and December 31, 2021, the balance of \$155,043 and \$95,000 represents the amount accrued for the administrative support services provided (defined below) by the Sponsor, respectively.

## Administrative Support Agreement

Commencing on the date of the Initial Public Offering, the Company has agreed to pay the Sponsor a total of \$10,000 per month for office space and administrative support services. Upon completion of the initial Business Combination or the Company's liquidation, the Company will cease paying these monthly fees. For the three and six months ended June 30, 2022 and 2021, the Company incurred \$30,000 and \$60,000 in such fees. As of June 30, 2022 and December 31, 2021, the Company had an outstanding unpaid balance amounting to \$155,043 and \$95,000, respectively.

### Working Capital Loans

In order to finance transaction costs in connection with a Business Combination, the Sponsor or an affiliate of the Sponsor, or certain of the Company's officers and directors may, but are not obligated to, loan the Company funds as may be required. Such Working Capital Loans would be evidenced by promissory notes. The notes may be repaid upon completion of a Business Combination, without interest, or, at the lender's discretion, up to \$1,500,000 of notes may be converted upon completion of a Business Combination into warrants at a price of \$1.50 per warrant. Such warrants would be identical to the Private Placement Warrants. In the event that a Business Combination does not close, the Company may use a portion of proceeds held outside of the Trust Account to repay the Working Capital Loans, but no proceeds held in the Trust Account would be used for such repayment. On August 18, 2021, the Company issued the Working Capital Promissory Note to the Sponsor for an aggregate amount of up to \$1,500,000, up to \$1,500,000 of such note may be convertible into warrants, at a price of \$1.50 per warrant, at the option of the lender (the "Working Capital Promissory Note"). The Working Capital Promissory Note is non-interest bearing and is due and payable in full on the earlier of (i) the date by which we have to complete a Business Combination and (ii) the effective date of a Business Combination. On October 28, 2021, the Company drew down the entire available balance of the Working Capital Promissory Note and the Sponsor deposited \$1,500,000 in outstanding borrowings under the Working Capital Loans, consisting solely of the Working Capital Promissory Note.

On May 20, 2022, the Company entered into a Promissory Note (the "Working Capital Loan") with its Sponsor. Pursuant to the Working Capital Loan, the Sponsor has agreed to loan to the Company up to \$600,000 to be used for working capital purposes. The loans will not bear any interest, and will be repayable by the Company to the Sponsor upon the earlier of (i) the date by which the Company has to complete a Business Combination pursuant to its Amended and Restated Memorandum and Articles of Association (as may be amended from time to time) and (ii) the effective date of a Business Combination (such earlier date of (i) and (ii), the "Maturity Date").

The conversion feature included in the Working Capital Promissory Note is considered an embedded derivate and is remeasured at the end of each reporting period. The value of the conversion features was considered de minimis both as of June 30, 2022 and December 31, 2021.

### Forward Purchase Agreement

The Company entered into two separate forward purchase agreements as follows. The Sponsor and Dynamo Master Fund (a member of the Sponsor) entered into the Sponsor Forward Purchase Agreement, dated as of February 22, 2021, with the Company that will provide for the purchase of up to an aggregate of 13,000,000 units, with each unit consisting of one Class A ordinary share and one-third of one redeemable warrant, for an aggregate purchase price of \$130,000,000, or \$10.00 per unit, in a private placement to close substantially concurrently with the closing of our initial Business Combination. The Sponsor Forward Purchase Agreement provides that the applicable forward purchase investors may, in their sole discretion, increase the amount of capital committed under the Sponsor Forward Purchase Agreement up to an amount not to exceed \$160,000,000. Beauty Ventures entered into the Beauty Forward Purchase Agreement, dated as of March 1, 2021, with the Company that provides for the purchase of an aggregate of up to 17,300,000 units, with each unit consisting of one Class A ordinary share and one-third of one redeemable warrant, for an aggregate purchase price of up to \$173,000,000 (subject to the below), or \$10.00 per unit, in a private placement to close substantially concurrently with the closing of the initial Business Combination. To the extent that the amounts available from the Trust Account and other financing (including the Sponsor Forward Purchase Agreement) are sufficient for the cash requirements in connection with our initial Business Combination, the Sponsor may, in its sole discretion, as the managing member of Beauty Ventures, reduce its purchase obligation, up to the full amount, under the Beauty Forward Purchase Agreement. Members of the Sponsor or their affiliates will receive a performance fee allocation when the return on the securities underlying the Beauty Forward Purchase Agreement exceeds certain benchmark returns. The obligations under the Forward Purchase Agreements will not depend on whether any Class A ordinary shares are redeemed by our public shareholders. The forward purchase shares and the forward purchase warrants included in the units being sold in the Initial Public Offering, respectively, will be identical to the Public Shares and public warrants included in the units sold in the Initial Public Offering, respectively, except that the holders thereof will have certain registration rights, as described herein. On October 20, 2021, the Company received (i) an allocation notice from the Sponsor and Dynamo Master Fund committing to purchase 16,000,000 units, with each unit consisting of one Class A ordinary share and one-third of one redeemable warrant, for an aggregate purchase price of \$160,000,000, or \$10.00 per unit and (ii) an allocation notice from Beauty Ventures committing to purchase 17,300,000 units, with each unit consisting of one Class A ordinary share and one-third of one redeemable warrant, for an aggregate purchase price of \$173,000,000, or \$10.00 per unit. On December 20, 2021, the Sponsor and Burwell Mountain Trust (a member of the Sponsor) entered into an Assignment and Assumption Agreement. The Assignment and Assumption Agreement provides for the assignment by the Sponsor and assumption by Burwell Mountain Trust of all of the Sponsor's rights and benefits as purchaser under the Sponsor Forward Purchase Agreement, including the right to purchase the Forward Purchase Securities subscribed for by the Sponsor.

## Note 6 — Commitments & Contingencies

## **Registration Rights**

The holders of the Founder Shares, Private Placement Warrants and any warrants that may be issued upon conversion of Working Capital Loans (and any Class A ordinary shares issuable upon the exercise of the Private Placement Warrants or warrants issued upon conversion of the Working Capital Loans and upon conversion of the Founder Shares) are entitled to registration rights pursuant to a registration rights agreement to be signed prior to or on the effective date of the Initial Public Offering requiring the Company to register such securities for resale. The holders of these securities will be entitled to make up to three demands, excluding short form demands, that the Company register such securities. In addition, the holders have certain "piggy-back" registration rights with respect to registration statements filed subsequent to the completion of a Business Combination. The Company will bore the expenses incurred in connection with the filing of any such registration statements.

## **Underwriters Agreement**

On March 18, 2021, pursuant to the consummation of the Initial Public Offering, the Company paid a fixed underwriting discount of \$0.20 per Unit, or \$6,900,000 in the aggregate. Additionally, a deferred underwriting discount of \$0.35 per Unit, or \$12,075,000 in the aggregate, will be payable to the underwriters from the amounts held in the Trust Account solely in the event that the Company completes an initial Business Combination, subject to the terms of the underwriting agreement.

### Note 7 - Class A Ordinary Shares Subject to Possible Redemption

The Company's Class A ordinary shares feature certain redemption rights that are considered to be outside of the Company's control and subject to the occurrence of uncertain future events. Accordingly, as of June 30, 2022 and December 31, 2021, 34,500,000 shares of Class A ordinary shares subject to possible redemption are presented at redemption value as temporary equity, outside of the shareholders' deficit section of the Company's condensed balance sheets. The value of these redeemable shares was calculated as the gross proceeds from the sale of Waldencast's public units reduced by the proceeds allocable to the Public Warrants, issuance costs related to Waldencast's public units and the accretion of the carrying value to the redemption value. Upon the consummation of the Initial Public Offering, the Company recorded \$31,410,398 in accretion.

### Note 8 — Shareholders' Deficit

*Preference Shares* — The Company is authorized to issue a total of 5,000,000 preference shares at par value of \$0.0001 each. At June 30, 2022 and December 31, 2021, there were no preference shares issued or outstanding.

*Class A Ordinary Shares* — The Company is authorized to issue a total of 500,000,000 Class A ordinary shares at par value of \$0.0001 each. At June 30, 2022 and December 31, 2021, there were no shares issued and outstanding (excluding 34,500,000 shares subject to possible redemption).

*Class B Ordinary Shares* — The Company is authorized to issue a total of 50,000,000 shares of Class B ordinary shares at par value of \$0.0001 each. At June 30, 2022 and December 31, 2021, there were 8,625,000 Class B ordinary shares issued or outstanding.

Only holders of the Class B ordinary shares will have the right to vote on the election of directors prior to the Business Combination. Holders of Class A ordinary shares and holders of Class B ordinary shares will vote together as a single class on all matters submitted to a vote of the Company's shareholders except as otherwise required by law.

The Class B ordinary shares will automatically convert into Class A ordinary shares at the time of the completion of the Business Combination, or earlier at the option of the holder, on a one-for-one basis, subject to adjustment. In the case that additional Class A ordinary shares, or equity-linked securities, are issued or deemed issued in excess of the amounts issued in the Initial Public Offering and related to the closing of a Business Combination, the ratio at which Founder Shares will convert into Class A ordinary shares will be adjusted (subject to waiver by holders of a majority of the Class B ordinary shares) so that the number of Class A ordinary shares issuable upon conversion of all Founder Shares will equal, in the aggregate, on an as-converted basis, 20% of the sum of the ordinary shares issued and outstanding upon completion of the Initial Public Offering plus the number of Class A ordinary shares and equity-linked securities issued or deemed issued in connection with a Business Combination, excluding any Class A ordinary shares or equity-linked securities issued, to any seller in a Business Combination.

## Note 9 — Warrants

Public Warrants may only be exercised for a whole number of shares. No fractional warrants will be issued upon separation of the Units and only whole warrants will trade. The Public Warrants will become exercisable on the later of (a) 30 days after the completion of a Business Combination and (b) 12 months from the closing of the Initial Public Offering. The Public Warrants will expire five years after the completion of a Business Combination or earlier upon redemption or liquidation.

The Company will not be obligated to deliver any Class A ordinary shares pursuant to the exercise of a Public Warrant and will have no obligation to settle such Public Warrant exercise unless a registration statement under the Securities Act with respect to the Class A ordinary shares underlying the Public Warrants is then effective and a prospectus relating thereto is current, subject to the Company satisfying its obligations with respect to registration. No Public Warrant will be exercisable, and the Company will not be obligated to issue any shares to holders seeking to exercise their warrants, unless the issuance of the shares upon such exercise is registered or qualified under the securities laws of the state of the exercising holder, or an exemption is available.

The Company has agreed that as soon as practicable, but in no event later than 15 business days, after the closing of the Company's Business Combination, the Company will use its commercially reasonable efforts to file with the SEC a registration statement for the registration, under the Securities Act, of the Class A ordinary shares issuable upon exercise of the warrants. The Company will use its commercially reasonable efforts to cause the same to become effective and to maintain the effectiveness of such registration statement, and a current prospectus relating thereto, until the expiration or redemption of the warrants in accordance with the provisions of the warrant agreement. If a registration statement covering the Class A ordinary shares issuable upon exercise of the warrants is not effective by the 60th business day after the closing of a Business Combination, warrant holders may, until such time as there is an effective registration statement and during any period when the Company will have failed to maintain an effective registration statement, exercise warrants on a "cashless basis" in accordance with Section 3(a) (9) of the Securities Act or another exemption. Notwithstanding the above, if the Class A ordinary shares are at the time of any exercise of a warrant not listed on a national securities exchange such that they satisfy the definition of a "covered security" under Section 18(b)(1) of the Securities Act, the Company may, at its option, require holders of public warrants who exercise their warrants to do so on a "cashless basis" in accordance with Section 3(a)(9) of the Securities Act and, in the event the Company so elects, the Company will not be required to file or maintain in effect a registration statement, and in the event the Company does not so elect, it will use its commercially reasonable efforts to register or qualify the shares under applicable blue sky laws to the extent an exemption is not available.

Once the warrants become exercisable, the Company may redeem the Public Warrants for redemption:

- in whole and not in part;
- at a price of \$0.01 per Public Warrant;
- upon not less than 30 days' prior written notice of redemption to each warrant holder; and
- if, and only if, the reported last sale price of the Class A ordinary shares for any 20 trading days within a 30-trading day period ending on the third trading day prior to the date on which the Company sends the notice of redemption the warrant holders (the "Reference Value") equals or exceeds \$18.00 per share (as adjusted).

Once the Public Warrants become exercisable, the Company may redeem the Public Warrants:

- in whole and not in part;
- at \$0.10 per warrant upon a minimum of 30 days' prior written notice of redemption provided that holders will be able to exercise their warrants on a
  cashless basis prior to redemption and receive that number of shares determined by reference to the table below, based on the redemption date and the "fair
  market value" of the Class A ordinary shares;
- if, and only if, the Reference Value equals or exceeds \$10.00 per share (as adjusted); and
- if the Reference Value is less than \$18.00 per share (as adjusted), the Private Placement Warrants must also be concurrently called for redemption on the same terms as the outstanding Public Warrants, as described above.

If and when the warrants become redeemable by the Company, the Company may exercise its redemption right even if it is unable to register or qualify the underlying securities for sale under all applicable state securities laws.

The exercise price and number of ordinary shares issuable upon exercise of the Public Warrants may be adjusted in certain circumstances including in the event of a share dividend, extraordinary dividend or recapitalization, reorganization, merger or consolidation. However, except as described below, the Public Warrants will not be adjusted for issuances of ordinary shares at a price below its exercise price. Additionally, in no event will the Company be required to net cash settle the Public Warrants. If the Company is unable to complete a Business Combination within the Combination Period and the Company liquidates the funds held in the Trust Account, holders of Public Warrants will not receive any of such funds with respect to their Public Warrants, nor will they receive any distribution from the Company's assets held outside of the Trust Account with respect to such Public Warrants. Accordingly, the Public Warrants may expire worthless.

In addition, if (x) the Company issues additional Class A ordinary shares or equity-linked securities for capital raising purposes in connection with the closing of a Business Combination at an issue price or effective issue price of less than \$9.20 per Class A ordinary share (with such issue price or effective issue price to be determined in good faith by the Company's board of directors and, in the case of any such issuance to the Sponsor or its affiliates, without taking into account any Founder Shares held by the Sponsor or such affiliates, as applicable, prior to such issuance) (the "Newly Issued Price"), (y) the aggregate gross proceeds from such issuances represent more than 60% of the total equity proceeds, and interest thereon, available for the funding of a Business Combination, and (z) the volume weighted average trading price of the Class A ordinary shares during the 20 trading day period starting on the trading day prior to the day on which the Company consummates a Business Combination (such price, the "Market Value") is below \$9.20 per share, then the exercise price of the warrants will be adjusted (to the nearest cent) to be equal to 115% of the higher of the Market Value and the Newly Issued Price, and the \$10.00 and \$18.00 per share redemption trigger prices will be adjusted (to the nearest cent) to be equal to 100% and 180% of the higher of the Market Value and the Newly Issued Price, respectively.

The Private Placement Warrants will be identical to the Public Warrants underlying the Units being sold in the Initial Public Offering, except that the Private Placement Warrants and the Class A ordinary shares issuable upon the exercise of the Private Placement Warrants will not be transferable, assignable or salable until 30 days after the completion of a Business Combination, subject to certain limited exceptions. Additionally, the Private Placement Warrants will be exercisable on a cashless basis and be non-redeemable, except as described above, so long as they are held by the initial purchasers or their permitted transferees, the Private Placement Warrants will be redeemable by the Company and exercisable by such holders on the same basis as Public Warrants.

## Note 10 — Fair Value Measurements

Fair value is defined as the price that would be received for sale of an asset or paid for transfer of a liability, in an orderly transaction between market participants at the measurement date. GAAP establishes a three-tier fair value hierarchy, which prioritizes the inputs used in measuring fair value. The hierarchy gives the highest priority to unadjusted quoted prices in active markets for identical assets or liabilities (Level 1 measurements) and the lowest priority to unobservable inputs (Level 3 measurements). These tiers include:

- Level 1, defined as observable inputs such as quoted prices (unadjusted) for identical instruments in active markets;
- Level 2, defined as inputs other than quoted prices in active markets that are either directly or indirectly observable such as quoted prices for similar instruments in active markets or quoted prices for identical or similar instruments in markets that are not active; and
- Level 3, defined as unobservable inputs in which little or no market data exists, therefore requiring an entity to develop its own assumptions, such as valuations derived from valuation techniques in which one or more significant inputs or significant value drivers are unobservable.

The following table presents information about the Company's assets that are measured at fair value on a recurring basis at June 30, 2022 and December 31, 2021 and indicates the fair value hierarchy of the valuation inputs the Company utilized to determine such fair value:

	June 30, 2022	Quoted Prices In Active Markets (Level 1)	Prices In Other Active Observable Markets Inputs	
Description				
Assets:	¢ 245 212 702	¢ 245 212 702	¢	¢
Marketable Securities held in Trust Account Liabilities:	\$ 345,312,792	\$ 345,312,792	\$	\$ —
Forward purchase agreement liabilities	(7,002,000)			(7,002,000)
	(7,992,000)			(7,992,000)
Warrant liabilities	\$ (12,552,000)	\$ (8,280,000)	\$	\$ (4,272,000)
		Ouoted	Significant	Significant
	December 31, 2021	Prices In Active Markets (Level 1)	Other Observable Inputs (Level 2)	Other Unobservable Inputs (Level 3)
Description	· · · · ·	Prices In Active Markets	Other Observable Inputs	Other Unobservable Inputs
Assets:	2021	Prices In Active Markets (Level 1)	Other Observable Inputs (Level 2)	Other Unobservable Inputs (Level 3)
1	· · · · ·	Prices In Active Markets	Other Observable Inputs	Other Unobservable Inputs
Assets: Marketable Securities held in Trust Account	2021	Prices In Active Markets (Level 1)	Other Observable Inputs (Level 2)	Other Unobservable Inputs (Level 3)

The Company utilizes a Monte Carlo simulation model to value its private warrants at each reporting period, with changes in fair value recognized in the unaudited condensed statements of operations. The estimated fair value of the warrant liabilities is determined using Level 3 inputs. Inherent in a binomial options pricing model are assumptions related to expected share-price volatility, expected life, risk-free interest rate and dividend yield. The Company estimates the volatility of its ordinary shares based on historical volatility that matches the expected remaining life of the warrants. The risk-free interest rate is based on the U.S. Treasury zero-coupon yield curve on the grant date for a maturity similar to the expected remaining life of the warrants. The expected life of the warrants is assumed to be equivalent to their remaining contractual term. The dividend rate is based on the historical rate, which the Company anticipates to remain at zero.

In connection with the consummation of the Business Combination, the Company waived those certain provisions as contemplated by the Letter Agreement, dated as of March 15, 2021, by and among the Company, its officers and directors, the Sponsor, and certain members of the Sponsor (as amended, the "Letter Agreement"), and certain other agreements related thereto (collectively, the "Waiver"), with respect to any securities held by an Insider (as defined in the Letter Agreement) as of the closing the Business Combination (the "Lock-Up Securities") that would disallow a pledge by such Insider of the Lock-up Securities in a transaction for the purpose of financing such Insider's payment obligations owed in connection with the closing of the Obagi and Milk Business Combinations ...

On July 25, 2022, the Company entered into that certain Waiver and Agreement by and between the Company and Burwell (the "Waiver and Agreement") to permit a pledge by Burwell of its Lock-Up Securities to be used as a portion of the collateral under a loan to finance Burwell's payment obligations under the Sponsor Forward Purchase Agreement in connection with the closing of the Obagi and Milk Business Combinations. Pursuant to the terms of the Waiver and Agreement, in the event of a foreclosure, any such lenders or a collateral agents will be required to execute a joinder to the Letter Agreement pursuant to which they will be bound by the transfer restrictions of the Lock-Up Securities (including the foreclosure of or other exercise of remedies under any such loan documentation) in the Letter Agreement for the duration of such agreement. The Company also agreed to provide any such lender or collateral agent with customary registration rights in the event of default, foreclosure or other exercise of remedies following the respective Lock-Up Periods (as defined in the Letter Agreement).

As described in Note 1, the Company completed the Obagi and Milk Business Combinations on July 27, 2022.

The aforementioned warrant liabilities are not subject to qualified hedge accounting.

For the six months ended June 30, 2022 and 2021, there were no transfers between Levels 1, 2 or 3.

The following table provides quantitative information regarding Level 3 fair value measurements for private warrants and forward purchase agreements:

	J	At June 30, 2022	At ember 31, 2021
Starting share price	\$	10.00	\$ 10.00
Strike price	\$	11.50	\$ 11.50
Term (in years)		5.08	5.50
Volatility		8.50%	19.0%
Risk-free rate		3.01%	1.31%
Dividend yield		0.0%	0.0%

The following table presents the changes in the fair value of warrant liabilities:

			Private			Warrant
		Public	Placement			Liabilities
Fair value as of December 31, 2020	\$	_	\$	_	\$	
Initial measurement on March 18, 2021		11,960,000		6,230,000		18,190,000
Change in fair value of warrant liabilities		1,955,000		1,008,666		2,963,666
Fair value as of December 31, 2021	\$	13,915,000	\$	7,238,666	\$	21,153,666
Change in fair value		(2,875,000)		(1,483,333)		(4,358,333)
Fair value as of March 31, 2022	\$	11,040,000	\$	5,755,333	\$	16,795,333
Change in fair value		(2,760,000)		(1,483,333)		(4,243,333)
Fair value as of June 30, 2022	\$	8,280,000	\$	4,272,000	\$	12,552,000
	_				_	

Prior to their transfer to Level 1 inputs, the estimated fair value of warrant liabilities is determined using Level 3 inputs. Inherent in a binomial options pricing model are assumptions related to expected share-price volatility, expected life, risk-free interest rate and dividend yield. The Company estimates the volatility of its ordinary shares based on historical volatility that matches the expected remaining life of the warrants. The risk-free interest rate is based on the U.S. Treasury zero-coupon yield curve on the grant date for a maturity similar to the expected remaining life of the warrants. The expected life of the warrants is assumed to be equivalent to their remaining contractual term. The dividend rate is based on the historical rate, which the Company anticipates to remain at zero.

The Company has initially classified the FPA as a liability. This financial instrument is subject to re-measurement at each balance sheet date. With each such remeasurement, the FPA asset or liability will be adjusted to fair value, with the change in fair value recognized in the Company's condensed statements of operations. As such, the Company recorded a \$11,655,000 of derivative liabilities related to the FPA as of March 18, 2021. At December 31, 2021, the re-measurement of the derivative associated with the FPA resulted in the following change in the derivative liabilities – forward purchase agreement.

	FPA Liabilities
Derivative liability – forward purchase agreement at March 18, 2021	\$ 11,655,000
Change in fair value of derivative liability – forward purchase agreement	 1,665,000
Derivative liability – forward purchase agreement at December 31, 2021	\$ 13,320,000
Change in fair value of derivative liability – forward purchase agreement	 (2,664,000)
Derivative liability – forward purchase agreement at March 31, 2022	\$ 10,656,000
Change in fair value of derivative liability – forward purchase agreement	 (2,664,000)
Derivative liability – forward purchase agreement at June 30, 2022	\$ 7,992,000

The following table presents information about the assumptions used to value the Company's FPA liabilities classified as Level 3 in the fair value hierarchy that are measured at fair value on a recurring basis.

	_	At June 30, 2022	Dee	At cember 31, 2021
Starting share price	\$	10.00	\$	10.00
Strike price	\$	11.50	\$	11.50
Term (in years)		5.08		5.50
Volatility		8.50%		19.0%
Risk-free rate		3.01%		1.31%
Dividend yield		0.0%		0.0%

## Note 11 — Subsequent Events

The Company evaluated subsequent events and transactions that occurred after the balance sheet date through the date that the unaudited condensed financial statements were issued. Based upon this review, the Company did not identify any subsequent events that would have required adjustment or disclosure in the unaudited condensed financial statements.

On July 15, 2022, the Company entered into a Promissory Note with its Sponsor pursuant to which the Sponsor has agreed to loan the Company up to \$450,000 to be used for working capital purposes. The loan will not bear any interest and will be repayable upon the earlier of the date by which the Company has to complete a merger, share exchange, asset acquisition, share purchase, reorganization or similar business combination with one or more businesses pursuant to its Amended and Restated Memorandum and Articles of Association or the effective date of a Business Combination.

In connection with the consummation of the Business Combination, the Company waived those certain provisions as contemplated by the Letter Agreement, dated as of March 15, 2021, by and among the Company, its officers and directors, the Sponsor, and certain members of the Sponsor (as amended, the "Letter Agreement"), and certain other agreements related thereto (collectively, the "Waiver"), with respect to any securities held by an Insider (as defined in the Letter Agreement) as of the closing the Business Combination (the "Lock-Up Securities") that would disallow a pledge by such Insider of the Lock-up Securities in a transaction for the purpose of financing such Insider's payment obligations owed in connection with the closing of the Obagi and Milk Business Combinations ...

On July 25, 2022, the Company entered into that certain Waiver and Agreement by and between the Company and Burwell (the "Waiver and Agreement") to permit a pledge by Burwell of its Lock-Up Securities to be used as a portion of the collateral under a loan to finance Burwell's payment obligations under the Sponsor Forward Purchase Agreement in connection with the closing of the Obagi and Milk Business Combinations. Pursuant to the terms of the Waiver and Agreement, in the event of a foreclosure, any such lenders or a collateral agents will be required to execute a joinder to the Letter Agreement pursuant to which they will be bound by the transfer restrictions of the Lock-Up Securities (including the foreclosure of or other exercise of remedies under any such loan documentation) in the Letter Agreement for the duration of such agreement. The Company also agreed to provide any such lender or collateral agent with customary registration rights in the event of default, foreclosure or other exercise of remedies following the respective Lock-Up Periods (as defined in the Letter Agreement).

As described in Note 1, the Company completed the Obagi and Milk Business Combinations on July 27, 2022.

## REPORT OF INDEPENDENT REGISTERED PUBLIC ACCOUNTING FIRM

To the shareholders and the Board of Directors of Obagi Global Holdings Limited.

## **Opinion on the Financial Statements**

We have audited the accompanying consolidated balance sheets of Obagi Global Holdings Limited and subsidiaries (the "Company") as of December 31, 2021 and 2020, the related consolidated statements of operations and comprehensive income (loss), shareholder's equity, and cash flows, for each of the three years in the period ended December 31, 2021, and the related notes (collectively referred to as the "financial statements"). In our opinion, the financial statements present fairly, in all material respects, the financial position of the Company as of December 31, 2021 and 2020, and the results of its operations and its cash flows for each of the three years in the period ended December 31, 2021, in conformity with accounting principles generally accepted in the United States of America.

### **Going Concern**

We have not audited any financial statements of the Company for any period subsequent to December 31, 2021. However, as discussed in Note 1 to the financial statements, the Company may not be in compliance with its debt covenant ratios for the period ending June 30, 2022 or future periods, that could result in the underlying debt becoming due and payable. If the debt becomes due and payable, the Company does not have sufficient resources to satisfy its debt obligation which raises substantial doubt about its ability to continue as a going concern. Management's plans in regard to these matters are also described in Note 1. The financial statements do not include any adjustments that might result from the outcome of this uncertainty.

## **Basis for Opinion**

These financial statements are the responsibility of the Company's management. Our responsibility is to express an opinion on the Company's financial statements based on our audits. We are a public accounting firm registered with the Public Company Accounting Oversight Board (United States) (PCAOB) and are required to be independent with respect to the Company in accordance with the U.S. federal securities laws and the applicable rules and regulations of the Securities and Exchange Commission and the PCAOB.

We conducted our audits in accordance with the standards of the PCAOB and in accordance with auditing standards generally accepted in the United States of America. Those standards require that we plan and perform the audit to obtain reasonable assurance about whether the financial statements are free of material misstatement, whether due to error or fraud. The Company is not required to have, nor were we engaged to perform, an audit of its internal control over financial reporting. As part of our audits, we are required to obtain an understanding of internal control over financial reporting but not for the purpose of expressing an opinion on the effectiveness of the Company's internal control over financial reporting. Accordingly, we express no such opinion.

Our audits included performing procedures to assess the risks of material misstatement of the financial statements, whether due to error or fraud, and performing procedures that respond to those risks. Such procedures included examining, on a test basis, evidence regarding the amounts and disclosures in the financial statements. Our audits also included evaluating the accounting principles used and significant estimates made by management, as well as evaluating the overall presentation of the financial statements. We believe that our audits provide a reasonable basis for our opinion.

/s/ Deloitte and Touche LLP

Costa Mesa, California

April 26, 2022 (June 15, 2022 as to going concern and liquidity described in Note 1)

We have served as the Company's auditor since 2018.

# OBAGI GLOBAL HOLDINGS LIMITED CONSOLIDATED BALANCE SHEETS (In thousands of U.S. dollars, except share and per share data)

		As of Dec	embe	er 31,	
		2021	_	2020	
ASSETS					
CURRENT ASSETS:					
Cash and cash equivalents	\$	12,794	\$	8,57	
Restricted cash		650		_	
Accounts and note receivable, net		63,367		37,07	
Inventories		19,339		13,98	
Prepaid expenses		7,944		5,90	
Other current assets		335		80	
Total current assets	_	104,429		66,342	
Property and equipment, net		3,584		1.622	
Intangible assets, net		79,574		92,094	
Goodwill		44,489		44,48	
Deferred income tax assets				10,52	
Other assets		1,497		3,35	
TOTAL ASSETS	\$	233,573	\$	218,42	
	_				
LIABILITIES AND SHAREHOLDER'S EQUITY					
CURRENT LIABILITIES:					
Accounts payable	\$	11,375	\$	2,88	
Other current liabilities	φ	12,983	φ	8,50	
Current portion of long-term debt, net		15,382		47,034	
		<b>39.740</b>		58,42	
Total current liabilities		39,740		58,42	
Long-term debt, net		103,423		67,86	
Deferred income tax liabilities		548		_	
Other liabilities		572		74	
Total liabilities		144,283		127,03	
COMMITMENTS AND CONTINGENCIES (Note 15)					
SHADEHOI DED/S FOURTV.					
SHAREHOLDER'S EQUITY: Common stock, 25,000,000 shares authorized; \$0.50 par value; 8,000,002 shares issued and outstanding as of December					
31, 2021, and 2020, respectively		4.000		4.00	
Additional paid-in capital		100,113		100,111	
Accumulated deficit		(14,798)		(12,72)	
Accumulated other comprehensive (loss) income		(14,796)		(12,72	
Total shareholder's equity		89,290	-	91,39	
		07,270		, 1,0,1	
TOTAL LIABILITIES AND SHAREHOLDER'S EQUITY	S	233,573	\$	218,42	
	φ	200,070	Ψ	210,42	

See accompanying notes to consolidated financial statements.

# OBAGI GLOBAL HOLDINGS LIMITED CONSOLIDATED STATEMENTS OF OPERATIONS AND COMPREHENSIVE INCOME (LOSS) (In thousands of U.S. dollars, except share and per share data)

	For the years ended December 31,				
		2021	2020		2019
Net Revenue		206,069	84,145		117,085
Cost of goods sold (exclusive of depreciation and amortization shown separately below)		48,708	19,969		26,687
Selling, general and administrative		118,243	54,794		62,762
Research and development		6,991	3,929		3,484
Depreciation and amortization		14,053	13,426		12,940
Total operating expenses		187,995	92,118		105,873
Operating income (loss)		18,074	(7,973)		11,212
Interest expense		11,156	6,281		6,834
Loss on extinguishment of debt		2,317			_
Gain on PPP Loan forgiveness (Note 9)		(6,824)	_		—
Other expense, net		194	11		147
Income (loss) before income taxes		11,231	(14,265)		4,231
Income tax expense (benefit)		11,301	(5,094)		(1,589)
Net (loss) income		(70)	(9,171)		5,820
Other comprehensive (loss) income—Foreign currency translation adjustments, net of tax		(32)	16		(9)
Comprehensive (loss) income	\$	(102)	\$ (9,155)	\$	5,811
		<u>_</u>		-	
Net (loss) income per share of common stock-Basic and diluted	\$	(0.01)	\$ (1.14)	\$	0.73
Weighted average shares of common stock outstanding—Basic and diluted (Note 12)		8,000,002	8,000,002		8,000,002

See accompanying notes to consolidated financial statements.

# OBAGI GLOBAL HOLDINGS LIMITED CONSOLIDATED STATEMENTS OF SHAREHOLDER'S EQUITY FOR THE YEARS ENDED DECEMBER 31, 2021, 2020 AND 2019 (In thousands of U.S. dollars, except share data)

	Commo	on Stoo	ck		Additional Paid-In	А	ccumulated		cumulated Other 1prehensive		tal older's
	Shares	1	Amount		Capital		Deficit	(Lo	ss) Income	Equ	uity
BALANCE—January 1, 2019 (Note 1)	8,000,002	\$	4,000	\$	96,055	\$	(5,758)	\$		\$	94,297
Net income	—						5,820				5,820
Foreign currency translation adjustment	—		—		—		—		(9)		(9)
Dividends paid (Note 11)	—						(1,575)				(1,575)
BALANCE—December 31, 2019	8,000,002	\$	4,000	\$	96,055	\$	(1,513)	\$	(9)	\$	98,533
Net loss	—		_		—		(9,171)		_		(9,171)
Foreign currency translation adjustment	—		—		—		—		16		16
Non-cash contribution of trademarks	—		—		4,058		—		—		4,058
Dividends paid (Note 11)							(2,044)				(2,044)
BALANCE—December 31, 2020	8,000,002		4,000		100,113		(12,728)		7		91,392
Net loss				_			(70)				(70)
Foreign currency translation adjustment	—								(32)		(32)
Dividends paid (Note 11)							(2,000)				(2,000)
BALANCE—December 31, 2021	8,000,002	\$	4,000	\$	100,113	\$	(14,798)	\$	(25)	\$	89,290

See accompanying notes to consolidated financial statements.

## OBAGI GLOBAL HOLDINGS LIMITED CONSOLIDATED STATEMENTS OF CASH FLOWS (In thousands of U.S. dollars)

Adjustments to reconcile net (loss) income to net cash provided by (used in) operating activities:       14,053       13,426       12,9         Loss on extinguishment of debt       2,317       -       -         Gain on PPP loan forgiveness       (6,824)       -         Anotrization of debt       2,317       -         Anotrization of debt       1,179       788         Anotrization of debt       1,179       788       7         Loss on disposal of equipment       52       -       -         Accounts receivable       (2,3790)       061)       (7,1         Inventories       (2,654)       (2,150)       (1,7)         Other current assets and other assets       (2,654)       (2,150)       (1,7)         Deferred income taxes       11,074       (4,743)       (1,5)         Accounts payable       8,495       (7,251)       3,7)         CASH FLOWS FROM INVESTING ACTIVITIES:       -       -       (1,97)         Cash provided by (used in) operating activities       (2,500)       -       -         Capital expenditure on property and equipment       (1,923)       (1,235)       3,70         CASH FLOWS FROM INVESTING ACTIVITIES:       -       -       -       -         Capital expenditure		For the years ended December 3			1,		
Net (loss) income         \$         (70)         \$         (9,171)         \$         \$ 5.8           Adjustments to reconcile net (loss) income to net cash provided by (used in) operating activities:         14,053         13,426         12,9           Depreciation and amorization         2,317         -         -         -           Gain on PPI Doan forgiveness         (6,524)         -         -           Amorization of debt issuance costs         1,179         798         7           Changes in operating assets and liabilities:         -         -         -           Accounts receivable         (23,790)         (961)         (7,11)           Inventories         (5,359)         1,593         (8,9)           Prepaid expenses         (2,654)         (2,150)         (1,0)           Other current assets and other assets         2,323         (998)         (1,0)           Accrued interest-related party         -         -         (1,9)           Accounts receivable         (2,700)         (7,251)         3,7           Chard interest-related party         -         -         (1,9)           Accounts receivable         (2,500)         -         (7,251)           Chare current liabilities and other liabilities         (2,2			2021		2020		2019
Adjustments to reconcile net (loss) income to net cash provided by (used in) operating activities:       14,053       13,426       12,9         Loss on extinguishment of debt       2,317       —       —         Gain on PPP loan forgiveness       (6,824)       —       —         Anotrization of debt issuance costs       11,179       778       7         Anostization of debt issuance costs       11,179       778       7         Accounts receivable       (23,709)       (961)       (7,1)         Inventories       (2,539)       1.593       (8,8)         Prepaid expenses       (2,654)       (2,150)       (1,7)         Other current assets and other assets       2,323       (998)       (1,0)         Deferrod income taxes       11,074       (4,743)       (1,5)         Accounts payable       8,495       (7,523)       5,2         Other current liabilities and other liabilities       4,275       2,478       1,4         Accounts payable       (2,500)       —       -         Castial expenditure on intangible assets       (937)       (652)       (7,251)       3,72         CASH FLOWS FROM INVESTING ACTIVITIES:							
Depreciation and amoritzation         14.053         13.426         12.9           Loss on extinguishment of debt         2.317		\$	(70)	\$	(9,171)	\$	5,820
Loss on extinguishment of debt       2,317          Gain on PPP loan forgiveness       (6,824)          Amortization of debt issuance costs       1,179       798       7         Loss on disposal of equipment       52           Changes in operating assets and liabilities:       (23,790)       (961)       (7,11)         Inventories       (2,539)       1,593       (8,98)         Prepaid expenses       (2,654)       (2,150)       (1,72)         Other current assets and other assets       2,323       (998)       (1,00)         Deferred income taxes       11,074       (4,743)       (1,5         Accounts payable       8,495       (7,223)       5,2         Other current liabilities and other liabilities       4,275       2,478       1,4         Accounts payable       (2,500)        -         Capital expenditure on intangible assets       (937)       (652)       (7         Advances for note receivable       (2,500)        -         Capital expenditure on property and equipment       (1,923)       (1,235)       -         Net cash provided by (used in inversing activities       (5,360)       (1,887)       (7         CAsht FLOWS FR							
Gain on PPP Ican forgiveness       (6.824)          Amortization of debt issuance costs       1,179       798       7         Loss on disposal of equipment       52          Changes in operating assets and liabilities:       (23,790)       (961)       (7,11)         Accounts receivable       (23,539)       1,593       (8,9)         Prepaid expenses       (2,654)       (2,150)       (1,7)         Other current assets and other assets       2,323       (998)       (1,0)         Deferred income taxes       11,074       (4,743)       (1,5)         Accruue interset-related party       -       -       (1,9)         Accounts payable       8,495       (7,523)       5,2         Other current liabilities and other liabilities       4,275       2,478       1,4         Net cash provided by (used in) operating activities       (1,074)       (4,743)       (1,5)         Capital expenditure on intangible assets       (937)       (652)       (7         Capital expenditure on intangible assets       (2,500)        (2,510)          Capital expenditure on intangible assets       (2,5300)       (1,887)       (7         Capital expenditure on intangible assets       (2,5300)       (			,		13,426		12,940
Amorization of debt issuance costs       1,179       798       7         Loss on disposal of equipment       52			· · · · ·		—		
Loss on disposal of equipment         52         —           Changes in operating assets and liabilities:         (23,790)         (961)         (7,1)           Accounts receivable         (2,359)         1,593         (8,9)           Prepaid expenses         (2,654)         (2,150)         (1,7)           Other current assets and other assets         2,323         (998)         (1,0)           Deferred income taxes         11,074         (4,743)         (1,5)           Accounts payable         8,495         (7,523)         5,2           Other current liabilities and other liabilities         4,275         2,478         1,4           Net cash provided by (used in) operating activities         5,070         (7,251)         3,7           Capital expenditure on intangible assets         (937)         (652)         (7           Advances for note receivable         (2,500)         —         (2,2560)         (1,887)         (7           Capital expenditure on intangible assets         (2,000)         (2,044)         (1,5)         (1,5)           Net cash used in investing activities         (2,000)         (2,044)         (1,5)         (7           Proceeds from terecivable         (2,000)         (2,044)         (1,5)         (7)							_
					798		731
Accounts receivable         (23,790)         (961)         (7,1)           Inventories         (5,359)         1,593         (8,9)           Prepaid expenses         (2,654)         (2,150)         (1,7)           Other current assets and other assets         2,323         (998)         (1,0)           Deferred income taxes         11,074         (4,743)         (1,5)           Accounts payable         8,495         (7,523)         52,           Other current liabilities and other liabilities         4,275         2,478         14,           Net cash provided by (used in) operating activities         5,070         (7,251)         3,7           Capital expenditure on intangible assets         (937)         (652)         (7,23)           Advances for note receivable         (2,500)         -         -           Capital expenditure on intangible assets         (937)         (652)         (7,23)           Advances for note receivable         (2,500)         -         -         -           CASH FLOWS FROM FINANCING ACTIVITIES:         -         -         -         -           Proceeds from tern loan         (1,020)         -         -         -         -         -         -         -         -         -			52				—
Inventories         (5,359)         1,593         (8,9           Prepaid expenses         (2,654)         (2,150)         (1,7)           Other current assets and other assets         2,323         (998)         (1,0)           Deferred income taxes         11,074         (4,743)         (1,5)           Accounts payable         8,495         (7,523)         5,2           Other current liabilities         4,275         2,478         14,4           Net cash provided by (used in) operating activities         5,070         (7,251)         3,7           CASH FLOWS FROM INVESTING ACTIVITIES:         -         -         -         -           Capital expenditure on property and equipment         (1,923)         (1,235)         -         -           Net cash used in investing activities         (5,360)         (1,887)         (7           Capital expenditure on property and equipment         (1,923)         (1,235)         -           Net cash used in investing activities         (2,000)         (2,044)         (1,5)           Proceeds from term loan         (10,000         -         -         -         6,700           Proceeds from revolving credit facility         20,000         29,000         47,00         Repayment of rewolving credit facility <td></td> <td></td> <td>(</td> <td></td> <td>(0.44)</td> <td></td> <td></td>			(		(0.44)		
Prepaid expenses         (2,654)         (2,150)         (1,7           Other current assets and other assets         2,323         (998)         (1,0)           Deferred interest-related party         -         -         (1,9)           Accounts payable         8,495         (7,523)         5,2           Other current liabilities and other liabilities         4,275         2,478         1,4           Net cash provided by (used in) operating activities         5,070         (7,251)         3,7           CASH FLOWS FROM INVESTING ACTIVITIES:         Capital expenditure on intangible assets         (937)         (652)         (7           Capital expenditure on property and equipment         (1,923)         (1,235)					( )		(7,166)
Other current assets and other assets         2,323         (998)         (1,0)           Deferred income taxes         11,074         (4,743)         (1,5)           Accounds payable         8,495         (7,523)         5,2           Other current liabilities and other liabilities         4,275         2,478         1,4           Net cash provided by (used in) operating activities         5,070         (7,251)         3,7           CASH FLOWS FROM INVESTING ACTIVITIES:         0937)         (652)         (7           Capital expenditure on intangible assets         (937)         (652)         (7           Advances for note receivable         (2,500)         -         -           Capital expenditure on property and equipment         (1,923)         (1,235)         -           Net cash used in investing activities         (5,360)         (1.487)         (7           Casht FLOWS FROM FINANCING ACTIVITIES:         -         -         -           Payment of dividends         (2,000)         (2,044)         (1,5)           Proceeds from term loan         110,000         -         -           Proceeds from term loan         (1,235)         (1,017)         (2           Net cash provided by (used in) financing activities         (6,383)         (1,01					,		(8,922)
Deferred income taxes       11,074       (4,743)       (1,5         Accrunt payable       8.495       (7,523)       5.2         Other current liabilities and other liabilities       4,275       2,478       1.4         Net cash provided by (used in) operating activities       5,070       (7,251)       3.7         CASH FLOWS FROM INVESTING ACTIVITIES:       Capital expenditure on intangible assets       (937)       (652)       (7         Advances for note receivable       (2,500)       -       -       -       (1,923)       (1,235)         Net cash used in investing activities       (5,360)       (1,887)       (7       (7         CASH FLOWS FROM FINANCING ACTIVITIES:       -       -       -       -       (1,52)       (1,5         Payment of dividends       (2,000)       (2,044)       (1,5       -	1 1						(1,722)
Accrued interest-related party(1,9)Accounts payable8,495(7,523)5,2Other current liabilities and other liabilities4,2752,4781,4Net cash provided by (used in) operating activities5,070(7,251)3,7CASH FLOWS FROM INVESTING ACTIVITIES:Capital expenditure on intangible assets(937)(652)(7Advances for note receivable(2,500)Capital expenditure on property and equipment(1,923)(1,235)(1,235)Net cash used in investing activities(5,360)(1,887)(7CASH FLOWS FROM FINANCING ACTIVITIES:Payment of dividends(2,000)(2,044)(1,5Proceeds from terwloing credit facility20,00029,00047,00Repayment of revolving credit facility(44,000)(9,000)(43,00)Repayment of terw loan6,750Payment of debt issuance costs(6,383)(1,017)(2Net cash provided by (used in) financing activities(6,383)(1,017)(2CASH EQUIVALENTS AND RESTRICTED CASH4,8725,181(3,88CASH, CASH EQUIVALENTS AND RESTRICTED CASH8,5723,3917,22CASH, CASH EQUIVALENTS AND RESTRICTED CASH5,16214,319(6,88CASH, CASH EQUIVALENTS AND RESTRICTED CASH8,5723,3917,22CASH, CASH EQUIVALENTS AND RESTRICTED CASH5,16214,319(6,88Chast expaid\$							(1,050)
Accounts payable       8,495       (7,523)       5,2         Other current liabilities and other liabilities       4,275       2,478       1,4         Net cash provided by (used in) operating activities       5,070       (7,251)       3,7         CASH FLOWS FROM INVESTING ACTIVITIES:       (937)       (652)       (7         Capital expenditure on intangible assets       (937)       (652)       (7         Advances for note receivable       (2,500)        (2,500)          Capital expenditure on property and equipment       (1,923)       (1,235)       (1,887)       (7         Net cash used in investing activities       (5,360)       (1,887)       (7       (7       (7,245)       (9,370)       (9,00)       (1,000)         (7,2455)       (9,000)       (4,000)       (9,000)       4,100       (9,000)       4,100       (9,000)       (43,00)       (9,000)       (43,00)       (9,000)       (43,00)       (9,000)       (43,00)       (9,000)       (43,00)       (9,000)       (43,00)       (9,000)       (43,00)       (9,000)       (43,00)       (9,000)       (43,00)       (9,000)       (43,00)       (9,000)       (43,00)       (9,000)       (43,00)       (9,00)       (43,01)       (2,455)			11,074		(4,743)		(1,590)
Other current liabilities         4,275         2,478         1,4           Net cash provided by (used in) operating activities         5,070         (7,251)         3,7           CASH FLOWS FROM INVESTING ACTIVITIES:			-		-		(1,959)
Net cash provided by (used in) operating activities5,070(7,251)3,7CASH FLOWS FROM INVESTING ACTIVITIES: Capital expenditure on intangible assets(937)(652)(7Advances for note receivable(2,500)-Capital expenditure on property and equipment(1,923)(1,235)Net cash used in investing activities(5,360)(1,887)(7CASH FLOWS FROM FINANCING ACTIVITIES: Payment of dividends(2,000)(2,044)(1,5Payment of dividends(2,000)(2,044)(1,5Proceeds from term loan110,000Proceeds from trevolving credit facility20,00029,00047,0Repayment of term loan(72,455)(9,370)(9,00)Proceeds from PPL Loan6,750Payment of debt issuance costs(6,383)(1,017)(2Net cash provided by (used in) financing activities5,162114,319(6,88CASH, CASH EQUIVALENTS AND RESTRICTED CASH4,8725,181(3,88CASH, CASH EQUIVALENTS AND RESTRICTED CASH4,8723,3917,2CASH, CASH EQUIVALENTS AND RESTRICTED CASH5,5723,3917,2CASH, CASH EQUIVALENTS AND RESTRICTED CASH5,5,523,3917,2CASH, CASH EQUIVALENTS AND RESTRICTED CASH5,5,52							5,222
CASH FLOWS FROM INVESTING ACTIVITIES:Capital expenditure on intangible assets(937)(652)(7Advances for note receivable(2,500)(1,923)Capital expenditure on property and equipment(1,923)(1,235)Net cash used in investing activities(5,360)(1,887)(7CASH FLOWS FROM FINANCING ACTIVITIES:(2,000)(2,044)(1,5Payment of dividends(2,000)(2,000)(2,044)(1,5Proceeds from term loan110,000Proceeds from tervolving credit facility(44,000)(9,000)(43,00)Repayment of term loan(72,455)(9,370)(9,00)Proceeds from PPP Loan6,750Payment of debt issuance costs(6,383)(1,017)(2Net cash provided by (used in) financing activities(6,383)(1,017)(2CASH, CASH EQUIVALENTS AND RESTRICTED CASH4,8725,181(3,8CASH, CASH EQUIVALENTS AND RESTRICTED CASH-Beginning of year8,5723,3917,2CASH, CASH EQUIVALENTS AND RESTRICTED CASH-Beginning of year13,4448,5723,3SUPPLEMENTAL CASH FLOW DATA:595Income taxes paid\$\$95Interest paid-related party\$\$1,9Interest paid\$\$95Interest paid\$597\$186\$ <td>Other current liabilities and other liabilities</td> <td></td> <td>4,275</td> <td></td> <td></td> <td></td> <td>1,472</td>	Other current liabilities and other liabilities		4,275				1,472
Capital expenditure on intangible assets         (937)         (652)         (7           Advances for note receivable         (2,500)         —         (1,923)         (1,235)           Capital expenditure on property and equipment         (1,923)         (1,235)         (7           Cash used in investing activities         (5,560)         (1,887)         (7           CASH FLOWS FROM FINANCING ACTIVITIES:         (2,000)         (2,044)         (1,5           Payment of dividends         (2,000)         (2,044)         (1,5           Proceeds from tervolving credit facility         20,000         29,000         47,00           Repayment of revolving credit facility         (44,000)         (9,000)         (43,00)           Proceeds from PPoloan         —         6,750         (9,370)         (9,00)           Payment of detri suance costs         (6,383)         (1,017)         (2           Net cash provided by (used in) financing activities         5,162         14,319         (6,88           CASH, CASH EQUIVALENTS AND RESTRICTED CASH         4,872         5,181         (3,8           CASH, CASH EQUIVALENTS AND RESTRICTED CASH         4,872         3,391         7,2           SUPPLEMENTAL CASH FLOW DATA:         Income taxes paid         \$         —	Net cash provided by (used in) operating activities		5,070		(7,251)		3,776
Advances for note receivable       (2,500)       —         Capital expenditure on property and equipment       (1,923)       (1,235)         Net cash used in investing activities       (5,360)       (1,887)       (7         CASH FLOWS FROM FINANCING ACTIVITIES:       (2,000)       (2,044)       (1,5         Proceeds from term loan       (2,000)       (2,044)       (1,5         Proceeds from revolving credit facility       20,000       29,000       47,0         Repayment of revolving credit facility       (44,000)       (9,000)       (43,00)         Proceeds from PP Loan       —       6,750       (9,370)       (9,00)         Proceeds from PP Loan       —       6,750       (2,455)       (1,017)       (2         Payment of debt issuance costs       (6,383)       (1,017)       (2       (2,454)       (4,872)       5,181       (3,8         CHANGE IN CASH, CASH EQUIVALENTS AND RESTRICTED CASH       4,872       5,181       (3,8         CASH, CASH EQUIVALENTS AND RESTRICTED CASH—End of year       13,444       8,572       3,33         SUPPLEMENTAL CASH FLOW DATA:       [Income taxes paid]       \$       —       \$       9       \$         Interest paid-related party       \$       —       \$       9 <td< td=""><td>CASH FLOWS FROM INVESTING ACTIVITIES:</td><td></td><td></td><td></td><td></td><td></td><td></td></td<>	CASH FLOWS FROM INVESTING ACTIVITIES:						
Capital expenditure on property and equipment         (1,923)         (1,235)           Net cash used in investing activities         (5,360)         (1,887)         (7           CASH FLOWS FROM FINANCING ACTIVITIES:         (2,000)         (2,044)         (1,5           Payment of dividends         (2,000)         (2,044)         (1,5           Proceeds from term loan         110,000            Proceeds from revolving credit facility         20,000         29,000         47,0           Repayment of revolving credit facility         (44,000)         (9,000)         (43,00)           Poceeds from PPL Loan          6,750            Payment of debt issuance costs         (6,383)         (1,017)         (2           Net cash provided by (used in) financing activities         5,162         14,319         66,8           CHANGE IN CASH, CASH EQUIVALENTS AND RESTRICTED CASH         4,872         5,181         6,38           CASH, CASH EQUIVALENTS AND RESTRICTED CASH—Beginning of year         8,572         3,391         7,2           CASH, CASH EQUIVALENTS AND RESTRICTED CASH—End of year         13,444         8,572         3,3           SUPPLEMENTAL CASH FLOW DATA:         -         \$         -         \$         9         \$	Capital expenditure on intangible assets		(937)		(652)		(788)
Net cash used in investing activities(5,360)(1,887)(7)CASH FLOWS FROM FINANCING ACTIVITIES:(2,000)(2,044)(1,5)Payment of dividends(2,000)(2,044)(1,5)Proceeds from term loan110,000	Advances for note receivable		(2,500)		_		
CASH FLOWS FROM FINANCING ACTIVITIES:Payment of dividends(2,000)(2,044)(1,5Proceeds from term loan110,000Proceeds from revolving credit facility20,00029,00047,0Repayment of revolving credit facility(44,000)(9,000)(43,0Repayment of term loan(72,455)(9,370)(9,0Proceeds from PPP Loan6,750Payment of debt issuance costs(6,383)(1,017)(2Net cash provided by (used in) financing activities5,16214,319(6,88CHANGE IN CASH, CASH EQUIVALENTS AND RESTRICTED CASH4,8725,181(3,8CASH, CASH EQUIVALENTS AND RESTRICTED CASH—Beginning of year8,5723,3917,2CASH, CASH EQUIVALENTS AND RESTRICTED CASH—Beginning of year8,5723,3917,2CASH, CASH EQUIVALENTS AND RESTRICTED CASH—End of year13,4448,5723,3SUPPLEMENTAL CASH FLOW DATA:\$-\$9\$Income taxes paid\$\$-\$1,9Interest paid-related party\$\$1,91,9Interest paid\$10,014\$5,449\$6,0NON-CASH INVESTING AND FINANCING ACTIVITIES:Capital expenditures in accounts payable\$97\$186\$	Capital expenditure on property and equipment		(1,923)		(1,235)		
CASH FLOWS FROM FINANCING ACTIVITIES:Payment of dividends(2,000)(2,044)(1,5Proceeds from term loan110,000Proceeds from revolving credit facility20,00029,00047,0Repayment of revolving credit facility(44,000)(9,000)(43,0Repayment of term loan(72,455)(9,370)(9,0Proceeds from PPP Loan6,750Payment of debt issuance costs(6,383)(1,017)(2Net cash provided by (used in) financing activities5,16214,319(6,88CHANGE IN CASH, CASH EQUIVALENTS AND RESTRICTED CASH4,8725,181(3,8CASH, CASH EQUIVALENTS AND RESTRICTED CASH—Beginning of year8,5723,3917,2CASH, CASH EQUIVALENTS AND RESTRICTED CASH—Beginning of year8,5723,3917,2CASH, CASH EQUIVALENTS AND RESTRICTED CASH—End of year13,4448,5723,3SUPPLEMENTAL CASH FLOW DATA:\$-\$9\$Income taxes paid\$\$-\$1,9Interest paid-related party\$\$1,91,9Interest paid\$10,014\$5,449\$6,0NON-CASH INVESTING AND FINANCING ACTIVITIES:Capital expenditures in accounts payable\$97\$186\$	Net cash used in investing activities		(5,360)	-	(1.887)	-	(788)
Payment of dividends       (2,000)       (2,044)       (1,5         Proceeds from term loan       110,000       —       110,000       —         Proceeds from revolving credit facility       20,000       29,000       47,0         Repayment of revolving credit facility       (44,000)       (9,000)       (43,00)         Repayment of revolving credit facility       (44,000)       (9,000)       (43,00)         Proceeds from PPL Loan       —       6,750       —         Payment of debt issuance costs       (6,383)       (1,017)       (2         Net cash provided by (used in) financing activities       5,162       14,319       (6,883)         CHANGE IN CASH, CASH EQUIVALENTS AND RESTRICTED CASH       4,872       5,181       (3,88         CASH, CASH EQUIVALENTS AND RESTRICTED CASH—Beginning of year       8,572       3,391       7,2         CASH, CASH EQUIVALENTS AND RESTRICTED CASH—Beginning of year       13,444       8,572       3,391       7,2         CASH, CASH EQUIVALENTS AND RESTRICTED CASH—End of year       113,444       8,572       3,33         SUPPLEMENTAL CASH FLOW DATA:       —       —       \$       9       \$         Income taxes paid       \$       —       \$       9       \$       1,9 <t< td=""><td>-</td><td></td><td>(-)/</td><td></td><td>()/</td><td></td><td></td></t<>	-		(-)/		()/		
Proceeds from term loan       110,000          Proceeds from revolving credit facility       20,000       29,000       47,0         Repayment of revolving credit facility       (44,000)       (9,000)       (43,0         Repayment of term loan       (72,455)       (9,370)       (9,0         Proceeds from PPP Loan        6,750          Payment of debt issuance costs       (6,383)       (1,017)       (2         Net cash provided by (used in) financing activities       5,162       14,319       (6,8         CHANGE IN CASH, CASH EQUIVALENTS AND RESTRICTED CASH       4,872       5,181       (3,8         CASH, CASH EQUIVALENTS AND RESTRICTED CASH       4,872       5,181       (3,8         CASH, CASH EQUIVALENTS AND RESTRICTED CASH—Beginning of year       8,572       3,391       7,2         CASH, CASH EQUIVALENTS AND RESTRICTED CASH—Beginning of year       8,572       3,391       7,2         CASH, CASH EQUIVALENTS AND RESTRICTED CASH—End of year       13,444       8,572       3,3         SUPPLEMENTAL CASH FLOW DATA:        \$       9       \$         Income taxes paid       \$        \$       9       \$         Interest paid-related party       \$       -       \$       1,9 <td></td> <td></td> <td>(2,000)</td> <td></td> <td>(2.044)</td> <td></td> <td>(1,575)</td>			(2,000)		(2.044)		(1,575)
Proceeds from revolving credit facility       20,000       29,000       47,0         Repayment of revolving credit facility       (44,000)       (9,000)       (43,0         Repayment of term loan       (72,455)       (9,370)       (9,00)         Proceeds from PPP Loan        6,750         Payment of debt issuance costs       (6,383)       (1,017)       (2         Net cash provided by (used in) financing activities       5,162       14,319       (6,88         CHANGE IN CASH, CASH EQUIVALENTS AND RESTRICTED CASH       4,872       5,181       (3,88         CASH, CASH EQUIVALENTS AND RESTRICTED CASH—Beginning of year       8,572       3,391       7,2         CASH, CASH EQUIVALENTS AND RESTRICTED CASH—Beginning of year       8,572       3,391       7,2         CASH, CASH EQUIVALENTS AND RESTRICTED CASH—End of year       13,444       8,572       3,33         SUPPLEMENTAL CASH FLOW DATA:        \$       9       \$         Income taxes paid       \$        \$       9       \$         Interest paid-related party       \$        \$       9       \$         Interest paid       \$       10,014       \$       5,449       \$       6,0         NON-CASH INVESTING AND FINANCING ACTIVITIE	5		( ) )		(2,011)		(1,575)
Repayment of revolving credit facility       (44,000)       (9,000)       (43,0         Repayment of term loan       (72,455)       (9,370)       (9,0         Proceeds from PPP Loan       -       6,750         Payment of debt issuance costs       (6,383)       (1,017)       (2         Net cash provided by (used in) financing activities       5,162       14,319       (6,8         CHANGE IN CASH, CASH EQUIVALENTS AND RESTRICTED CASH       4,872       5,181       (3,8         CASH, CASH EQUIVALENTS AND RESTRICTED CASH—Beginning of year       8,572       3,391       7,2         CASH, CASH EQUIVALENTS AND RESTRICTED CASH—Beginning of year       8,572       3,391       7,2         CASH, CASH EQUIVALENTS AND RESTRICTED CASH—End of year       13,444       8,572       3,391         SUPPLEMENTAL CASH FLOW DATA:       -       \$       9       \$         Income taxes paid       \$       -       \$       9       \$         Interest paid-related party       \$       -       \$       9       \$         Interest paid       \$       10,014       \$       5,449       \$       6,0         NON-CASH INVESTING AND FINANCING ACTIVITIES:       -       \$       97       \$       186       \$			/		29,000		47.000
Repayment of term loan(72,455)(9,370)(9,0Proceeds from PPP Loan-6,750Payment of debt issuance costs(6,383)(1,017)(2Net cash provided by (used in) financing activities5,16214,319(6,8CHANGE IN CASH, CASH EQUIVALENTS AND RESTRICTED CASH4,8725,181(3,8CASH, CASH EQUIVALENTS AND RESTRICTED CASH—Beginning of year8,5723,3917,2CASH, CASH EQUIVALENTS AND RESTRICTED CASH—Beginning of year8,5723,3917,2CASH, CASH EQUIVALENTS AND RESTRICTED CASH—End of year13,4448,5723,3SUPPLEMENTAL CASH FLOW DATA:-\$-\$Income taxes paid\$-\$9\$Interest paid-related party\$-\$-\$Interest paid\$10,014\$5,449\$6,0NON-CASH INVESTING AND FINANCING ACTIVITIES: Capital expenditures in accounts payable\$97\$186\$			- )		,		(43,000)
Proceeds from PPP Loan       -       6,750         Payment of debt issuance costs       (6,383)       (1,017)       (2         Net cash provided by (used in) financing activities       5,162       14,319       (6,8         CHANGE IN CASH, CASH EQUIVALENTS AND RESTRICTED CASH       4,872       5,181       (3,8         CASH, CASH EQUIVALENTS AND RESTRICTED CASH—Beginning of year       8,572       3,391       7,2         CASH, CASH EQUIVALENTS AND RESTRICTED CASH—Beginning of year       13,444       8,572       3,3         SUPPLEMENTAL CASH FLOW DATA:       -       \$       -       \$       9       \$         Income taxes paid       \$       -       \$       9       \$       1         Incerest paid-related party       \$       -       \$       -       \$       9       \$         Interest paid       \$       10,014       \$       5,449       \$       6,0         NON-CASH INVESTING AND FINANCING ACTIVITIES:       Capital expenditures in accounts payable       \$       97       \$       186       \$							(19,000)
Payment of debt issuance costs(6,383)(1,017)(2Net cash provided by (used in) financing activities5,16214,319(6,8CHANGE IN CASH, CASH EQUIVALENTS AND RESTRICTED CASH4,8725,181(3,8CASH, CASH EQUIVALENTS AND RESTRICTED CASH—Beginning of year8,5723,3917,2CASH, CASH EQUIVALENTS AND RESTRICTED CASH—Beginning of year8,5723,3917,2CASH, CASH EQUIVALENTS AND RESTRICTED CASH—End of year13,4448,5723,3SUPPLEMENTAL CASH FLOW DATA:			(,_,)				(),000)
Net cash provided by (used in) financing activities(G)Net cash provided by (used in) financing activities5,16214,319(6,8CHANGE IN CASH, CASH EQUIVALENTS AND RESTRICTED CASH4,8725,181(3,8CASH, CASH EQUIVALENTS AND RESTRICTED CASH—Beginning of year8,5723,3917,2CASH, CASH EQUIVALENTS AND RESTRICTED CASH—End of year13,4448,5723,3SUPPLEMENTAL CASH FLOW DATA:Income taxes paid\$ \$ 9 \$9Income taxes paid\$ \$ \$ 1,9Interest paid-related party\$ 10,014 \$ 5,449 \$ 6,0NON-CASH INVESTING AND FINANCING ACTIVITIES:\$ 97 \$ 186 \$			(6 383)				(239)
CHANGE IN CASH, CASH EQUIVALENTS AND RESTRICTED CASH4,8725,181(3,8CASH, CASH EQUIVALENTS AND RESTRICTED CASH—Beginning of year8,5723,3917,2CASH, CASH EQUIVALENTS AND RESTRICTED CASH—End of year13,4448,5723,3SUPPLEMENTAL CASH FLOW DATA: Income taxes paid\$ \$ 9 \$9Interest paid-related party Interest paid\$ \$ \$ 1,9Interest paid\$ 10,014 \$ 5,449 \$ 6,0NON-CASH INVESTING AND FINANCING ACTIVITIES: Capital expenditures in accounts payable\$ 97 \$ 186 \$	5						(6,814)
CASH, CASH EQUIVALENTS AND RESTRICTED CASH—Beginning of year8,5723,3917,2CASH, CASH EQUIVALENTS AND RESTRICTED CASH—End of year13,4448,5723,33SUPPLEMENTAL CASH FLOW DATA:			,		,		
CASH, CASH EQUIVALENTS AND RESTRICTED CASH—End of year13,4448,5723,3SUPPLEMENTAL CASH FLOW DATA: Income taxes paid\$ \$ 9 \$\$Income taxes paid\$ \$ 9 \$\$Interest paid-related party\$ \$ \$ 1,9Interest paid\$ 10,014 \$ 5,449 \$ 6,0NON-CASH INVESTING AND FINANCING ACTIVITIES: Capital expenditures in accounts payable\$ 97 \$ 186 \$			)-				( )
SUPPLEMENTAL CASH FLOW DATA:Income taxes paid\$\$9\$Interest paid-related party\$\$9\$Interest paid\$\$\$1,9Interest paid\$10,014\$5,449\$6,0NON-CASH INVESTING AND FINANCING ACTIVITIES:Capital expenditures in accounts payable\$97\$186\$			,				7,217
Income taxes paid\$\$\$9\$Interest paid-related party\$\$\$1,9Interest paid\$10,014\$5,449\$6,0NON-CASH INVESTING AND FINANCING ACTIVITIES: Capital expenditures in accounts payable\$97\$186\$	CASH, CASH EQUIVALENTS AND RESTRICTED CASH—End of year		13,444		8,572		3,391
Interest paid-related party\$\$\$1,9Interest paid\$10,014\$5,449\$6,0NON-CASH INVESTING AND FINANCING ACTIVITIES: Capital expenditures in accounts payable\$97\$186\$	SUPPLEMENTAL CASH FLOW DATA:						
Interest paid\$ 10,014\$ 5,449\$ 6,0NON-CASH INVESTING AND FINANCING ACTIVITIES: Capital expenditures in accounts payable\$ 97\$ 186\$	Income taxes paid	\$		\$	9	\$	50
NON-CASH INVESTING AND FINANCING ACTIVITIES: Capital expenditures in accounts payable\$ 97 \$ 186 \$	Interest paid-related party	\$		\$	_	\$	1,959
NON-CASH INVESTING AND FINANCING ACTIVITIES: Capital expenditures in accounts payable\$97\$186\$		\$	10,014	\$	5,449	\$	6,055
	Capital expenditures in accounts payable	\$	97	\$	186	\$	
φ 1,000 φ	Capital contribution of trademarks	\$		\$	4,058	\$	

See accompanying notes to consolidated financial statements.

## OBAGI GLOBAL HOLDINGS LIMITED NOTES TO CONSOLIDATED FINANCIAL STATEMENTS AS OF DECEMBER 31, 2021 AND 2020, AND FOR THE YEARS ENDED DECEMBER 31, 2021, 2020 AND 2019 (In thousands of U.S. dollars, except share and per share data)

## 1. DESCRIPTION OF BUSINESS

Obagi Global Holdings Limited ("Obagi Global") is a holding company incorporated in the Cayman Islands that conducts all operations through its wholly owned subsidiaries (collectively the "Company" or "Obagi"). The Company is a global skincare company that develops, markets, and sells proprietary-topical aesthetic and therapeutic prescription-strength skincare systems and related products primarily in the physician-dispensed market. Obagi provides cosmetic, over-the-counter ("OTC") and prescription products designed to prevent or improve the most common and visible skin disorders in adult skin, including premature aging, photo damage, hyperpigmentation (irregular or patchy discoloration of the skin), acne, sun damage, facial redness, and soft tissue deficits, such as fine lines and wrinkles. The Company is headquartered in Long Beach, California.

On November 30, 2020, the Board of Directors approved (i) an increase in the number of the Company's authorized shares of common stock from 50,000 to 25,000,000, (ii) an issuance of 4,000,000 shares of common stock to ZhongHua Finance Acquisition Fund I, L.P. ("ZhongHua"), and (iii) a two-for-one stock split of the Company's issued and outstanding common stock (in combination with the share issuance to ZhongHua, the "Stock Split"), all of which became effective on December 2, 2020. The Company is held by a single shareholder, and the share issuance to ZhongHua was deemed akin to a stock split. All share, per share amounts and related shareholder's equity balances presented herein have been retroactively adjusted to reflect the impact of the Stock Split.

On July 15, 2021, ZhongHua transferred its shares to its affiliate, Cedarwalk Skincare Ltd. ("Cedarwalk"), which is now the sole shareholder of the Company. This transfer between affiliates did not result in any change of control.

## Proposed Merger

On November 15, 2021, Waldencast Acquisition Corp. ("Waldencast") (NASDAQ: WALD), a special purpose acquisition company, entered into an Agreement and Plan of Merger (the "Merger Agreement") with the Company and Obagi Merger Sub, Inc., indirect wholly owned subsidiaries of Waldencast ("Merger Sub"), pursuant to which the Merger Sub will merge with and into the Company (excluding its operations in the China Region, as defined below), the separate corporate existence of Merger Sub will cease to exist, with the Company surviving as an indirect wholly owned subsidiary of Waldencast. Concurrently with the Merger Agreement, Waldencast entered into an Equity Purchase Agreement with Milk Makeup LLC ("Milk") (together, the transactions contemplated in the Merger Agreement and Equity Purchase Agreement, the "Business Combination") to acquire all of the issued and outstanding membership units of Milk. Following the Business Combination, the company will be organized in an "Up-C" structure, in which the equity interests of the Company and Milk will be held by Waldencast LP. Waldencast plc's interests in the Company and Milk will be held through its wholly owned subsidiaries, Holdco 1 and Waldencast LP. The Business Combination is expected to close in the first half of 2022.

Waldencast will acquire the Company at an enterprise value of approximately \$858,000 excluding 100% of the business of Obagi Hong Kong and certain related entities and assets (the "Obagi China Business"), consisting of approximately \$380,000 in cash (subject to the substitution of an amount of Waldencast stock, in the event of redemptions of Waldencast stock, and such substituted stock would be subject to a lock-up period, and subject to adjustment for transaction expenses as set forth in the Merger Agreement), and \$275,000 in Class A ordinary shares of the post-combination entity, Waldencast plc (as defined in the Plan of Domestication).

Immediately prior to the closing of the Business Combination, the Company will carve out and distribute the Note Receivable and its operations in the People's Republic of China, inclusive of the Hong Kong Special Administrative Region, the Macau Special Administrative Region, and Taiwan (the "China Region") to its shareholder, Cedarwalk.

In connection with the distribution, and prior to the Business Combination, the Company will enter into an Intellectual Property License Agreement (the "IP License Agreement") with the Obagi China Business. Under the IP License Agreement, the Company will exclusively license intellectual property relating to the Obagi brand to the Obagi China Business, and the Company will retain the rights to such intellectual property to conduct the Obagi-branded business worldwide except for the China Region. The Obagi China Business will pay the Company a royalty of five and a half percent (5.5%) of gross sales of licensed products.

In connection with the distribution, and prior to the Business Combination, the Company will enter into a Global Supply Services Agreement (the "Supply Agreement") with the Obagi China Business, pursuant to which the Company will supply, or cause to be supplied through certain CMOs (as defined in the Supply Agreement), products to the Obagi China Business and its affiliates, for the Obagi China Business's distribution and sale in the China Region. The term of the Supply Agreement is perpetual, subject to termination for material breach and failure to cure or termination in the event that the IP License Agreement is terminated.

In connection with the distribution, and prior to the Business Combination, the Company will enter into a Transition Services Agreement (the "Transition Services Agreement") with the Obagi China Business, for the provision of certain transition services to enable the Obagi China Business to conduct Obagibranded business as a going concern in the China Region. The transition services will be provided for an initial term of up to twelve (12) months, with an option for the Obagi China Business to extend the service period for up to an additional twelve (12) months solely as to certain research and development services. Services will be charged at the reasonable, fully-loaded costs of providing the services, but such services will be provided at no charge for a certain period of time or amount of services.

## Going Concern and Liquidity

The Company incurred significant transaction expenses with respect to the Business Combination for the three months ended March 31, 2022. Under the terms of the Company's financing agreement with a syndicate of lenders, including TCW Asset Management Company LLC as administrative agent for the lenders (the "2021 Credit Agreement"), transaction expenses were not considered an adjustment for the maximum leverage ratio calculation and, therefore, the Company was not in compliance with the maximum leverage ratio for the period ended March 31, 2022. As a result, on June 10, 2022 the Company entered into an amendment to the 2021 Credit Agreement to retroactively modify the maximum leverage ratio allowed for the period ended March 31, 2022 that remediated this compliance matter. The Company was in compliance with the 2021 Credit Agreement as of December 31, 2021.

As the closing of the Business Combination has not yet occurred, the Company continues to incur transaction expenses. As such, a risk exists that, in the event that the closing of the Business Combination with Waldencast does not occur, the Company may not be in compliance with its debt covenant ratios for the period ending June 30, 2022 or future periods. In this scenario, the underlying existing debt may become due and payable, unless a new amendment is negotiated with existing creditors. If the debt becomes due and payable, the Company does not have sufficient cash liquidity to satisfy its debt obligation. As a result, this condition raises substantial doubt about the Company's ability to continue as a going concern for at least one year from the date that these financial statements are issued.

The Company plans to seek additional amendments in the event of future non-compliance, or to satisfy such obligation from the resources obtained from the successful completion of the Business Combination. Successful completion of such plans is dependent on factors outside the Company's control.

The accompanying consolidated financial statements do not include any adjustments as to recoverability and classification of assets or the amounts and classifications of liabilities that may result from a going concern as described above.

## 2. SUMMARY OF SIGNIFICANT ACCOUNTING POLICIES

**Basis of Presentation**—The Company has prepared the accompanying consolidated financial statements pursuant to generally accepted accounting principles in the United States ("U.S. GAAP") and applicable rules and regulations of the Securities and Exchange Commission ("SEC").

**Emerging Growth Company**—Section 102(b)(1) of the Jumpstart Our Business Startups Act of 2012 (the "JOBS Act") exempts emerging growth companies from being required to comply with new or revised financial accounting standards until private companies (that is, those that have not had a registration statement declared effective under the Securities Act of 1933, as amended, or do not have a class of securities registered under the Exchange Act of 1934, as amended) are required to comply with the new or revised financial accounting standards. The JOBS Act provides that an emerging growth company can elect to opt out of the extended transition period and comply with the requirements that apply to non-emerging growth companies but any such election to opt out is irrevocable. The Company has elected not to opt out of such extended transition period, which means that when a standard is issued or revised, and it has different application dates for public or private companies, the Company, as an emerging growth company, can adopt the new or revised standard.

This may make comparison of the Company's financial statement with another public company that is neither an emerging growth company nor an emerging growth company that has opted out of using the extended transition period difficult or impossible because of the potential differences in accounting standards used.

Principles of Consolidation—The accompanying consolidated financial statements include the accounts of Obagi Global Holdings Limited and its whollyowned subsidiaries. All intercompany accounts and transactions have been eliminated in consolidation.

Significant Risks and Uncertainties—In March 2020, the World Health Organization declared the novel strain of coronavirus ("COVID-19"), a global pandemic and recommended containment and mitigation measures worldwide. COVID-19 has disrupted everyday life and markets worldwide, leading to significant business and supply-chain disruption, as well as broad-based changes in supply and demand. While the quarantine, social distancing and other regulatory measures instituted or recommended in response to COVID-19 are expected to be temporary, the duration of the business disruptions, and related financial impact, cannot be estimated at this time.

The extent of the continued impact of the COVID-19 pandemic on the Company's operational and financial performance will depend on various future developments, including the duration and spread of the outbreak and impact on Obagi employees, customers and their patients, all of which is uncertain at this time. The direct impact of COVID-19 on the business of the Company, beyond disruptions to normal business operations, resulted from the closure of physician customers' practices for several weeks, which greatly diminished demand for the Company's products. Although some of these customers have now established websites to be able to provide products to their patients through online sales, any re-implementation of similar restrictions could have a material impact on the Company's future net revenue.

While the impact of COVID-19 on the Company's manufacturing and supply chain, sales and marketing, and commercial and clinical trial operations, to-date has not been material, the impact of COVID-19 over the long-term is uncertain and cannot be predicted with confidence. The extent of the adverse impact of COVID-19 on the Company's operations will depend on the extent and severity of the continued spread of COVID-19 globally, the timing and nature of actions taken to respond to COVID-19 and the resulting economic consequences.

Use of Estimates—The preparation of the consolidated financial statements in conformity with U.S. GAAP requires management to make estimates and assumptions that affect the amounts reported in the consolidated financial statements and accompanying notes. Actual results could differ from those estimates. Significant estimates and assumptions reflected in the financial statements include, but are not limited to the valuation allowance for deferred tax assets, fair value measurements including valuation of the Company, useful lives of finite-lived intangible assets, stock-based compensation, and revenue recognition. The Company bases its estimates on historical experience and on assumptions that it believes are reasonable. Due to the inherent uncertainty involved in making assumptions and estimates, changes in circumstances could result in actual results differing from those estimates, and such differences could be material to the Company's consolidated balance sheets, statements of operations and comprehensive income (loss).

**Concentrations of Credit Risk**—Financial instruments that subject the Company to concentrations of credit risk consist primarily of cash and cash equivalents and accounts receivable. The Company maintains its cash balances in accounts held by major banks and financial institutions located primarily in the United States and considers such risk to be minimal. Such bank deposits from time to time may be exposed to credit risk in excess of the Federal Deposit Insurance Corporation insurance limit.

The Company's accounts receivable primarily represent amounts due from wholesale distributors and group purchasing organizations located both inside and outside the U.S. The Company mitigates its credit risks by performing ongoing credit evaluations of its customers' financial conditions, requires customer advance payments in certain circumstances and has historically not had receipt of payment exceed 60 days. The Company generally does not require collateral.

As of December 31, 2021, three customers accounted for 35%, 33% and 13% of accounts receivable, respectively. As of December 31, 2020, three customers accounted for 48%, 21% and 17% of accounts receivable, respectively.

During the years ended December 31, 2021, 2020, and 2019, two vendors exceeded 10% of inventory purchases. In 2021, the Company purchased approximately 45% and 11% of inventory, respectively, from the two vendors. In 2020, the Company purchased approximately 50% and 12% of inventory, respectively, from the two vendors. In 2019, the Company purchased approximately 49% and 11% of inventory, respectively, from the two vendors. As of December 31, 2021, one vendor accounted for 40% of accounts payable. As of December 31, 2020, no vendor accounted for more than 10% of accounts payable.

**Restricted Cash** - The Company's restricted cash represents funds that are not accessible for general purpose cash needs due to contractual limitations. As of December 31, 2021, the Company has restricted cash of \$650. As of December 31, 2020, the Company did not have restricted cash. The restricted cash balance represents cash in a savings account held by a major bank located in the United States and provides collateral for corporate credit cards obtained by the Company for its employees. The Company is required to hold the restricted cash in the bank's savings account until August 2022. As of December 31, 2021, the Company's cash, cash equivalents and restricted cash balance of \$13,444 shown on the consolidated statements of cash flows consisted of \$650 restricted cash and \$12,794 cash and cash equivalents.

Cash and Cash Equivalents—The Company considers highly liquid investments with an initial maturity of three months or less to be cash and cash equivalents.

**Inventories**—The Company's products are produced by third party contract manufacturers. Inventories are comprised mainly of finished goods, which are valued at the lower of cost or net realizable value, using the standard cost method, which approximates actual costs determined on a first-in, first-out basis. Net realizable value is determined as estimated selling prices in the ordinary course of business, less reasonably predictable costs of disposal and transportation. The Company evaluates the carrying value of inventories on a regular basis, taking into account such factors as historical and anticipated future sales compared with quantities on hand, the price the Company expects to obtain for products in their respective markets compared with historical cost and the remaining shelf life of goods on hand. If potential impairment is identified, the Company records write-downs of inventories to cost of goods sold.

Leases —The Company accounts for leases in accordance with Accounting Standards Codification ("ASC") Topic 840, *Leases* ("ASC 840"). An arrangement is or contains a lease if there are specified assets and the right to use the specified asset is conveyed for a period in exchange for consideration. Upon lease inception, the Company determines if an arrangement contains a lease and whether that lease meets the classification criteria of a capital or operating lease.

Operating leases are not recognized on the balance sheet. For income statement purposes, the Company recognizes rent expense on a straight-line basis for operating leases. For capital leases, the Company recognizes interest expense associated with the capital lease liability and amortization expense associated with the capital lease asset. For capital lease assets and leasehold improvements, the estimated useful lives are limited to the shorter of the useful life of the asset or the term of the lease. Variable lease payments are recognized in general and administrative expenses. The Company's lease agreements do not contain any material residual value guarantees, restrictions or covenants.

**Property and Equipment, Net**—Property and equipment are stated at cost, net of accumulated depreciation. Depreciation is computed using the straight-line method over the estimated useful lives of respective assets. The estimated useful lives of the Company's assets are as follows:

	Estimated Useful Lives
Machinery equipment	3 years
Capital lease equipment	3 years
Leasehold improvements	Lesser of useful life or term of lease
Computer software and website development	3 years

Expenditures for maintenance and repairs are charged to expense as incurred. When an asset is sold or otherwise disposed of, the cost and associated accumulated depreciation are removed from the accounts and the resulting gain or loss is recognized in the consolidated statements of operations and comprehensive income (loss).

Internal Use Software—Internal use software consists of capitalized software and website development costs and are included in property and equipment, net on the consolidated balance sheets. The Company accounts for software that is developed for internal use pursuant to ASC Topic 350-40, *Intangibles, Goodwill and Other—Internal-Use Software*. Qualifying costs incurred to develop internal-use software are capitalized when (i) the preliminary project stage is completed, (ii) management has authorized further funding for the completion of the project and (iii) it is probable that the project will be completed and perform as intended. These capitalized costs include compensation for employees who develop internal-use software and external costs related to development of internal use software. Capitalization of these costs ceases once the project is substantially complete and the software is ready for its intended purpose. Internally developed software is amortized using the straight-line method over an estimated useful life of three years.

Intangible Assets, Net—Intangible assets consists primarily of trademarks, customer lists, supply agreements, patents and developed technology. At initial recognition, intangible assets acquired in a business combination are recognized at their fair value as of the date of acquisition. Following initial recognition, intangible assets are carried at cost less accumulated amortization and impairment losses, if any, and are amortized on a straight-line basis over the estimated useful life of the asset.

**Impairment of Long-Lived Assets**—Long-lived assets are reviewed for impairment whenever events or changes in circumstances indicate that the carrying amount of an asset may not be recoverable. If circumstances require a long-lived asset or asset group be tested for possible impairment, for each asset group held for use with indicators of impairment, the Company compares the expected future cash flows generated by the asset group, which represents the lowest level at which cash flows are identifiable, with its associated net carrying value. If the net carrying value of the asset group exceeds expected undiscounted cash flows, the excess of the net book value over estimated fair value is charged to impairment loss. No impairment loss was recognized for the years ended December 31, 2021, 2020, and 2019.

**Goodwill**—Goodwill represents the difference between the purchase price and the fair value of assets and liabilities acquired in a business combination. The Company reviews goodwill for impairment annually on September 30<sup>th</sup> and also if events or changes in circumstances indicate the occurrence of a triggering event. The Company reviews goodwill for impairment by initially considering qualitative factors to determine whether it is more likely than not that the fair value of a reporting unit is less than its carrying amount, including goodwill, as a basis for determining whether it is necessary to perform a quantitative analysis. If it is determined that it is more likely than not that the fair value of reporting unit is less than its carrying amount of reporting unit is less than its carrying amount of Goodwill as of December 31, 2021, 2020, and 2019. The carrying amount of Goodwill as of December 31, 2021 and 2020 was \$44,489.

**Deferred Issuance Costs**—The Company capitalizes costs related to the issuance of debt instruments, as applicable. Such costs are initially recorded as a direct deduction from the applicable debt instrument and amortized over the contractual term of the related debt instrument in Interest expense, net using the straight-line method, which approximates the effective interest method, in the consolidated statements of operations and comprehensive income (loss).

Accounts Receivable, Net—Trade accounts receivable are stated at net realizable value. Receivables represent amounts billed to and currently due from customers that have yet to be collected. The Company maintains an allowance for doubtful accounts, which represents allowances for customer trade accounts receivable that are estimated to be partially or entirely uncollectible. These allowances are used to reduce gross trade receivables to their net realizable value. The Company records these allowances based on estimates related to the following factors: (i) customer-specific allowances, based upon past collection history and identification of specific customer risk and (ii) formula-based general allowances based upon an aging schedule.

The Company establishes a reserve for sales returns that reflects an estimate of future customer returns and are accrued upon sale. The estimate of sales returns is based upon past return history and takes into consideration other factors including, expiration dates, price changes, seasonality, and possible change in product demand. Actual returns are charged against the accrual.

Rebates are reserves for promotions that are extended to physicians and are calculated monthly. Rebates are immediately extended to physicians on their sales invoices and physicians remit payment for the net sales amount due. The reserve is established based on physician sales and promotions set for the month. Actual rebates are charged against the accrual when paid by the Company.

The Company pays distribution fees quarterly to its authorized wholesale distributors. The distribution fees are based on a percentage of gross product sales to such distributor. The collection of accounts receivable from such distributor is offset by the distribution fee.

#### **Revenue Recognition**—

## Product Sales

The Company generates product sales revenue from sales of its products to distributors and directly to retailers. Revenue from product sales is recognized at a point in time, when transfer of control has passed to the customer, based on the terms of the sale.

The Company has determined that each of its products is distinct and represents a separate performance obligation. The Company has different contracted shipping terms with different distributor and direct sales customers that dictate when the right to payment, passage of legal title, transfer of physical possession, and assumption of the risks and rewards occur. Depending on the contract, the company considers transfer of control to have occurred either once the delivery of the product has occurred or once the product has been picked up from the Company's designated warehouse by the customer's shipping agent. Customers have a right of return for outdated, non-moving, discontinued, or recalled product, when product does not meet its specifications. However, historically these returns have not been material.

The Company's contracts with customers may include multiple performance obligations. For such arrangements, the Company allocates the transaction price to each performance obligation based on its relative standalone selling price. Standalone selling price is the price at which Obagi would sell a promised product separately to a customer.

The Company offers discounts and other incentive allowances to customers. The transaction price of product sales includes estimates of these discounts and incentives as variable consideration. Product sales revenue is recognized net of provisions for estimated discounts and allowances, distribution fees, returns, and rebates. Provisions for discounts and allowances are estimated based on the most likely amount using contractual sales terms with customers and historical experience. Accruals for customer rebates are estimated based on the contractual terms and the Company's current evaluation of its experience.

The Company accounts for shipping and handling activities as fulfillment activities instead of as performance obligations and recognizes these costs as selling, general and administrative expenses. Costs related to shipping and handling were not material to the financial statements for the years ended December 31, 2021, 2020 and 2019.

### Royalties

The Company also generates royalty revenues from products sold under the Obagi name by Rohto Pharmaceutical Co, LTD ("Rohto"). Rohto markets its dermatology and topical medication products in the Japanese markets under the Obagi brand name through a license agreement with the Company. Under this agreement, the Company receives a royalty based upon a percentage of Rohto's net sales of those products. As a sales-based royalty, these royalties are exempt from the variable consideration guidance. As such, the Company's recognition of revenue includes in the transaction price only the royalty amount due as Rohto makes subsequent sales of licensed product. The Company recognizes revenue for licensing at a point in time, upon Rohto's sales of Obagi-branded products.

#### Assets Recognized from Costs to Obtain a Contract with a Customer

The Company recognizes the incremental costs of obtaining a customer contract as an expense when incurred if the amortization period of the assets that the Company otherwise would have recognized is one year or less. The incremental costs to obtain contracts primarily relate to sales commission and sales-based bonuses. Total capitalizable costs to obtain a contract were immaterial during the years presented.

**Research and Development**—Research and development costs are expensed as incurred. Substantially all research and development expenses are related to new product development and design improvements or increased functionality in current products.

Advertising—Advertising costs are expensed in the period in which they are incurred. Total advertising costs, included in Selling, general and administrative expense on the consolidated statements of operations and comprehensive income (loss), were \$20,379, \$9,572, and \$9,733 for the years ended December 31, 2021, 2020, and 2019, respectively.

Fair Value Measurement—The Company uses valuation approaches that maximize the use of observable inputs and minimize the use of unobservable inputs to the extent possible. The Company determines fair value based on assumptions that market participants would use in pricing an asset or liability in the principal or most advantageous market. When considering market participant assumptions in fair value measurements, the following fair value hierarchy distinguishes between observable and unobservable inputs, which are categorized in one of the following levels:

- Level 1 inputs: Unadjusted quoted prices in active markets for identical assets or liabilities accessible to the reporting entity at the measurement date.
- Level 2 inputs: Other than quoted prices included in Level 1 inputs that are observable for the asset or liability, either directly or indirectly, for substantially the full term of the asset or liability.
- Level 3 inputs: Unobservable inputs for the asset or liability used to measure fair value to the extent that observable inputs are not available, thereby allowing for situations in which there is little, if any, market activity for the asset or liability at measurement date.

The fair values of the Company's cash, accounts receivable, accounts payable, and all other current liabilities approximate their carrying values because of the short maturities on these instruments. Additionally, amortized cost, short-term debt and long-term debt approximate fair value due to the adjusting interest rates of the term loan, which approximate current market rates.

**Stock Based Compensation**—The Company measures the cost of share-based awards granted to eligible employees, directors, and consultants based on the grant-date fair value of the awards. The grant-date fair value of the stock options is calculated using a Black-Scholes option pricing model. The Black-Scholes pricing model requires the use of subjective assumptions including the option's expected term, the volatility of the underlying stock, the fair value of the stock, dividend yield rate and the risk-free rate. The fair value of the restricted stock units ("Restricted Stock") is equal to the price of the Company's common stock on the grant date. The Company has elected to recognize the effect of forfeitures in the period in which they occur. Share-based awards are classified as equity, unless the underlying shares are classified as liabilities or the Company is required to settle the awards by transferring cash or other assets. The Company recognizes compensation expense for awards with service and qualifying transaction conditions on a straight-line basis over the requisite service period, which is generally the award's vesting period. Compensation expense for employee stock-based awards whose vesting is subject to the fulfillment of both a service condition and the occurrence of a performance condition is recognized on a graded-vesting basis at the time the achievement of the performance condition becomes probable. As of and prior to December 31, 2021, the Company does not expect the occurrence of a qualifying transaction event to be "probable", and therefore no expense has been recorded.

**Foreign Currency**—The U.S. dollar is the reporting currency as well as the functional currency of the Company's consolidated entities operating in the U.S., and certain of its subsidiaries operating outside of the U.S. For transactions entered into in a currency other than its functional currency, the monetary assets and liabilities are re-measured into U.S. dollars at the current exchange rate as of the applicable balance sheet date, and all non-monetary assets and liabilities are re-measured at historical rates. Income and expenses are re-measured at the average exchange rate prevailing during the period. Gains and losses resulting from the re-measurement of these subsidiaries' financial statements are included in the consolidated statements of operations and comprehensive income (loss).

Gains and losses resulting from foreign exchange transactions and revaluation of monetary assets and liabilities in non-functional currencies are included in other income (expense) in the consolidated statements of operations and comprehensive income (loss). Net foreign exchange gain (loss) recorded in the Company's consolidated statements of operations and comprehensive income (loss) was insignificant for all periods presented.

Income Taxes—The Company accounts for income taxes using the asset and liability approach. Under this approach, deferred taxes represent the future tax consequences expected to occur when the reported amounts of assets and liabilities are recovered or paid.

The provision for income taxes represents income taxes paid or payable for the current period plus the change in deferred taxes during the period. Deferred taxes result from differences between the financial and tax basis of the Company's assets and liabilities and are adjusted for changes in tax rates and tax laws when changes are enacted. Valuation allowances are recorded to reduce deferred tax assets when it is more likely than not that a tax benefit will be realized. The assessment of whether a valuation allowance is required often requires significant judgment including the long-range forecast of future taxable income and the evaluation of planning initiatives. Adjustments to the deferred tax valuation allowances are made to earnings in the period when such assessments are made. A valuation allowance of \$14,336 has been recorded as of December 31, 2021. No valuation allowance has been recorded as of December 31, 2020.

The Company accounts for a tax benefit from an uncertain position in the consolidated financial statements only if it is more likely than not that the position is sustainable, based solely on its technical merits and consideration of the relevant taxing authority's widely understood administrative practices and precedents. If the recognition threshold for the tax position is met, the Company records only the portion of the tax benefit that is greater than 50% likely to be realized. As of December 31, 2021, and 2020, the Company had no uncertain positions in the consolidated financial statements.

The Company recognizes accrued interest and penalties related to unrecognized tax benefits as income tax expense. There were no amounts accrued for interest and penalties as of December 31, 2021 and 2020.

Net Income (Loss) Per Share—Basic net income (loss) per share attributable to shareholders of common stock is computed by dividing the Company's net income (loss) attributable to common shareholders by the weighted-average number of shares of common stock used in the income (loss) per share calculation during the period. Diluted net income (loss) per share attributable to shareholders of common stock is computed by giving effect to all potentially dilutive securities.

Segments—The Company operates as a single operating and reportable segment. Operating segments are defined as components of an enterprise for which separate discrete financial information is evaluated regularly by the chief operating decision maker ("CODM") in deciding how to allocate resources and assess the Company's financial and operational performance. The Company has determined that its Chief Executive Officer is the CODM. To date, the Company's CODM has made such decisions and assessed performance at the Company-level.

### Recently Adopted Accounting Standards-

In January 2017, the FASB issued ASU No. 2017-04, *Intangibles – Goodwill and Other (Topic 350)*. This ASU simplifies the subsequent measurement of goodwill. FASB eliminated the Step 2 analysis from the goodwill impairment test which is meant to reduce the cost and complexity of evaluating goodwill for impairment. The new guidance is effective for the Company for the annual reporting period beginning after January 1, 2022, with earlier adoption permitted. The Company early adopted this ASU as of January 1, 2021. The adoption of this pronouncement did not have a material impact on the Company's consolidated financial statements or its goodwill impairment measurement.

## Recently Issued Accounting Standards, Not Yet Adopted-

In February 2016, the Financial Accounting Standards Board ("FASB") issued ASU No. 2016-02, Leases (Topic 842) and since that date has issued subsequent amendments to the initial guidance intended to clarify certain aspects of the guidance and to provide certain practical expedients entities can elect upon adoption. ASU 2016-02 amends the guidance for lease accounting to require lease assets and liabilities to be recognized on the balance sheet, along with additional disclosures regarding key leasing arrangements. The amendments in this ASU are effective for fiscal years beginning after December 15, 2018, and interim periods within those fiscal years, and early adoption is permitted. Entities must adopt the standard using a modified retrospective transition and apply the guidance to the earliest comparative period presented, with certain practical expedients that entities may elect to apply. In June 2020, the FASB issued ASU 2020-05, Revenue from Contracts with Customers (Topic 606) and Leases (Topic 842), which defers the effective date for one year for entities in the "all other" category and public not-for-profit entities that have not yet issued their financial statements reflecting the adoption of Leases. Topic 842 is effective for the Company for the annual period ending December 31, 2022, and interim periods within the annual period ending December 31, 2023, with earlier adoption permitted. The Company will adopt Topic 842 during the annual period ending December 31, 2022 using the modified retrospective method and as a result will not restate prior periods. The Company intends to elect the practical expedients provided in the new ASUs that (i) allow historical lease classification of existing leases, (ii) allow the Company to not reassess whether any expired or existing contracts contain leases, and (iii) allow the Company to not reassess initial direct costs for any existing leases. The Company is currently evaluating its lease agreements and summarizing key contract terms and financial information associated with each lease agreement in order to assess the impact the adoption of ASU 2016-02 will have on its consolidated financial statements. Based on the Company's current lease portfolio, the Company preliminarily expects Topic 842 to have a material impact on its consolidated balance sheet primarily related to the recognition of operating lease assets and liabilities. The Company does not expect the adoption to have a material impact on the Company's consolidated statement of operations or on its consolidated statement of cash flows.

In February 2016, the FASB issued ASU No. 2016-13, *Financial Statements—Credit Losses (Topic 326): Measurement of Credit Losses on Financial Instruments*. This ASU adds an impairment model known as current expected credit loss that is based on expected losses rather than incurred losses. It recognizes an allowance as its estimate of expected credit losses, which may result in more timely recognition of such losses. In 2019, the FASB issued ASU 2019-10, *Financial Instruments—Credit Losses* (Topic 326), *Derivatives and Hedging* (Topic 815), and *Leases* (Topic 842), which defers the effective date for entities in the "all other" category and public not-for-profit entities that have not yet issued their financial statements reflecting the adoption of Credit Losses. The amendments in this ASU are effective for fiscal years beginning after December 15, 2019, and interim periods within those fiscal years, and early adoption is permitted. This guidance is effective for the Company for the annual period beginning on January 1, 2023. The Company's adoption of this standard is not expected to have a material impact on the Company's consolidated financial statements.

In December 2019, the FASB issued ASU No. 2019-12, *Income Taxes—Income Taxes (Topic 740): Simplifying the Accounting for Income Taxes* ("ASU 2019-12"). ASU 2019-12 simplifies the accounting for income taxes by removing certain exceptions to the general principles in Topic 740. The amendments also improve consistent application of and simplify GAAP for other areas of Topic 740 by clarifying and amending existing guidance. ASU 2019-12 is effective for the Company for annual period beginning on January 1, 2022, and interim periods within the annual period beginning on January 1, 2023. The amendments do not create new accounting requirements. The adoption of this standard is not expected to have a material impact on the Company's consolidated financial statements.

In March 2020, the FASB issued ASU No. 2020-04, *Reference Rate Reform (Topic 848): Facilitation of the Effects of Reference Rate Reform on Financial Reporting.* This ASU provides relief that, if elected, will require less accounting analysis and less accounting recognition for modifications related to reference rate reform. This update provides optional guidance for a limited period of time to ease the potential burden in accounting for reference rate reform on financial reporting. The amendments in the update apply only to contracts, hedging relationships, and other transactions that reference the London Inter-Bank Offered Rate ("LIBOR") or another reference rate expected to be discontinued because of reference rate reform. The amendments in this ASU were effective upon issuance and may be applied through December 31, 2022. The Company is implementing a transition plan to modify its debt with interest rates that are influenced by LIBOR. The Company is continuing to assess ASU 2020-04 and its impact on the Company's transition away from LIBOR for its debt.

### 3. REVENUE

The Company disaggregates its revenue from contracts with customers by sales channel, as well as by revenue source and geographic region, based on the location of the end customer, as it believes it best depicts how the nature, amount, timing and uncertainty of its revenue and cash flows are affected by economic factors. Total revenue based on the disaggregation criteria was as follows (in thousands):

	For the years ended December 31,					
	2021		2020			2019
Revenue by Sales Channel						
Medical	\$	198,592	\$	82,532	\$	114,585
Clinical		6,268		1,613		2,500
Other		1,209		_		
Total:	\$	206,069	\$	84,145	\$	117,085
Revenue by Geographic Region						
North America	\$	92,771	\$	55,389	\$	85,025
Asia Pacific		91,908		16,696		20,496
Rest of the World		15,678		6,156		5,225
Net product sales	\$	200,357	\$	78,241	\$	110,746
Asia Pacific Royalties		5,712		5,904		6,339
Total:	\$	206,069	\$	84,145	\$	117,085

For the year ended December 31, 2021, the countries that accounted for more than 10% of the Company's total revenues were the United States, Vietnam, and China, with net product sales amounting to \$90,103, \$52,446, and \$27,364, respectively. For the year ended December 31, 2020, the United States was the only country that accounted for more than 10% of the Company's total revenues, amounting to net product sales of \$54,714. For the year ended December 31, 2019, the countries that accounted for more than 10% of the Company's total revenues were the United States and Vietnam, with net product sales amounting to \$84,143 and \$11,638, respectively.

For the year ended December 31, 2021, two customers accounted for 34% and 25%, respectively, of the Company's revenue. For the year ended December 31, 2020, one customer accounted for 54% of the Company's revenue. For the year ended December 31, 2019, two customers accounted for 61% and 10%, respectively, of the Company's revenue.

### Services Provided by the Customer

Consideration payable to a customer for distinct goods or services is treated as a purchase for an amount up to the fair value of those distinct goods or services. The Company recognizes consideration payable to its customers as an operating expense for distinct services which include marketing, technology support, program management, and regulatory compliance. When consideration payable for the distinct services exceeds the fair value of services provided by the customer, the Company records those excess amounts as a reduction of the transaction price in the arrangement. These services are provided by certain customers that are distributors. Consideration payable to a customer for non-distinct services, mainly traditional distribution services such as packing and shipping, is recorded as a reduction to the transaction price. In cases where the Company cannot reasonably estimate the fair value of the goods or services received from the customer, it will recognize the consideration payable as a reduction of the transaction price.

The expenses recognized relating to distinct services provided by customers are as follows (in thousands):

	For the years ended December 31,					
	20	)21	2020			2019
Selling, general and administrative	\$	34,010	\$	3,545	\$	5,426
Research and development		2,072		—		
Total	\$	36,082	\$	3,545	\$	5,426

## 4. ACCOUNTS AND NOTE RECEIVABLE, NET

As of December 31, 2021, accounts receivable, net consisted of accounts receivable of \$60,929, less allowance for doubtful accounts of \$62. As of December 31, 2020, accounts receivable, net consisted of accounts receivable of \$37,139, less allowance for doubtful accounts of \$62.

The change in the allowance for doubtful accounts are as follows:

	For the years ended December 31,
	2021 2020
Balance at beginning of period	62 —
Provision for bad debts	— 62
Write-off of uncollectible accounts	
Balance at end of period	62 62

On July 30, 2021, and as amended on December 31, 2021, Obagi Cosmeceuticals LLC, a wholly owned subsidiary of the Company, entered into a non-recourse, uncollateralized short-term promissory note, not in the ordinary course of business, lending a third party \$2,500 (the "Note Receivable"). This Note Receivable matures on April 30, 2022 and carries an interest rate of 1.00% from July 30, 2021 to September 29, 2021 and 8.00% from September 30, 2021 through maturity. The outstanding principal and accrued interest are due upon maturity. In connection with the proposed merger described in Note 17, the Note Receivable will be carved out and distributed to the Company's shareholder, Cedarwalk, in exchange for cash.

# 5. INVENTORIES

The components of inventories were as follows (in thousands):

	As of December 31,			
	2021		2020	
Work in process	\$ 1,619	\$	1,937	
Finished goods	17,720		12,024	
Goods in transit	—		19	
Total	\$ 19,339	\$	13,980	

### 6. PROPERTY AND EQUIPMENT-NET

Property and equipment, net consisted of the following (in thousands):

	As of	As of December 31,			
	2021		2020		
Computer software and website development costs	\$ 4,3	34 \$	1,795		
Other property and equipment		83	93		
Total property and equipment	4,4	17	1,888		
Less accumulated depreciation	(8	33)	(266)		
Property and equipment, net	\$ 3,5	84 \$	1,622		

Depreciation expense for property and equipment for the years ended December 31, 2021, 2020, and 2019 was \$584, \$118, and \$104, respectively. Depreciation expense during these years pertain to property and equipment utilized as part of the Company's selling, general and administrative activities and therefore has not been allocated to cost of goods sold.

# 7. INTANGIBLE ASSETS—NET

Intangible assets, net consisted of the following as of December 31, 2021 (in thousands):

	Weighted						
	Average		Gross				Net
	Useful	0	Carrying Accumulated		cumulated		Carrying
	Lives (Years)	A	Amount	Amortization		tion Amo	
Trademarks	10	\$	46,004	\$	(17,842)	\$	28,162
Customer lists	10		39,370		(16,404)		22,966
Supply agreement	10		25,570		(10,654)		14,916
Developed technology	10		22,863		(9,592)		13,271
Patents	20		270		(11)		259
Total		\$	134,077	\$	(54,503)	\$	79,574

Intangible assets, net consisted of the following as of December 31, 2020 (in thousands):

	Weighted Average Useful Lives (Years)	Gross Carrying Amount		Average Gross Useful Carrying Acc Lives (Years) Amount Am		Carrying Accumulated		Net Carrying Amount
Trademarks	10	\$	45,240	\$	(13,207)	\$ 32,033		
Customer lists	10		39,370		(12,467)	26,903		
Supply agreement	10		25,570		(8,097)	17,473		
Developed technology	10		22,863		(7,260)	15,603		
Patents	20		85		(3)	 82		
Total		\$	133,128	\$	(41,034)	\$ 92,094		

No impairment loss was recognized for the years ended December 31, 2021, 2020, and 2019. Amortization expense for the years ended December 31, 2021, 2020, and 2019, was \$13,469, \$13,308, and \$12,836, respectively. Expected amortization for each of the years between 2022 through 2026, and thereafter are as follows (in thousands):

# Years Ending December 31

2022	\$	13,508
2023		13,508
2024		13,345
2025		13,303
2026		13,303
Thereafter		12,607
	\$	79,574

# 8. OTHER CURRENT LIABILITIES

The major components of other current liabilities consisted of the following (in thousands):

		As of December 31,				
	2	2021		2021		2020
Accrued salaries and related expenses	\$	6,741	\$	5,811		
Accrued marketing expenses		2,963		33		
Accrued distribution fees		1,926		2,327		
Accrued interest				111		
Other		1,353		225		
Total	\$	12,983	\$	8,507		

### 9. DEBT

			As of Dece 2021		r 31,
	<b>Maturity Date</b>				2020
2021 Term Loan	March 2026	\$	109,175	\$	
2021 Revolving Credit Facility	March 2026		15,000		
2018 Term Loan	December 2023		—		71,630
2018 Revolving Credit Facility	December 2023				39,000
PPP Loan	May 2022		—		6,750
Unamortized debt issuance costs			(5,370)		(2,483)
Net carrying amount			118,805		114,897
Less: Current portion of long-term debt			(15,382)		(47,034)
Total long-term portion		\$	103,423	\$	67,863

### 2021 Credit Agreement

On March 16, 2021, the Company replaced the 2018 Credit Agreement (described below) for a new financing agreement with a syndicate of lenders, including TCW Asset Management Company LLC as administrative agent for the lenders. The 2021 Credit Agreement included a term loan of \$110,000 (the "2021 Term Loan") and a revolving credit facility with borrowing capacity of up to \$40,000 ("2021 Revolving Credit Facility"). Both the 2021 Term Loan and the 2021 Revolving Credit Facility mature on March 16, 2026. The 2021 Term Loan and 2021 Revolving Credit Facility bear interest at the London Interbank Offered Rate ("LIBOR") plus an applicable margin, as determined by the Company's leverage ratios, and are subject to LIBOR succession provisions. If LIBOR becomes unavailable, the parties will establish an alternate index rate that gives due consideration to the then prevailing market convention for determining a rate of interest for leveraged syndicated loans in the United States. In connection with the issuance of the 2021 Credit Agreement, the Company incurred \$6,383 of debt issuance costs. The 2021 Credit Agreement is secured by the assets of the Company.

As of the date these consolidated financial statements were issued, the Company is in compliance with financial and non-financial debt and other contractual covenants in the 2021 Credit Agreement.

As of December 31, 2021, the Company had unpaid principal of \$109,175, and unamortized debt issuance costs of \$3,938 on the 2021 Term Loan. The interest rate was 8.50% and the accrued interest was \$0 as of December 31, 2021. The current portion of the 2021 Term Loan and 2021 Revolving Credit Facility is \$2,750 and \$15,000, respectively. The current portion of the unamortized debt issuance costs on the 2021 Term Loan and 2021 Revolving Credit Facility is and \$936 and \$1,432, respectively.

#### 2018 Credit Agreement

On December 13, 2018, the Company entered into a credit agreement (the "2018 Credit Agreement") with a syndicate of banks, including Wells Fargo Bank, National Association as administrative agent for the banks (the "Syndicate of Banks"). The 2018 Credit Agreement included a term loan of \$90,000 (the "2018 Term Loan") and a revolving credit facility with borrowing capacity of up to \$35,000 ("2018 Revolving Credit Facility"). Both the 2018 Term Loan and the 2018 Revolving Credit Facility mature on December 13, 2023. In connection with the issuance of the 2018 Credit Agreement, the Company incurred \$2,914 of debt issuance costs. The 2018 Credit Agreement was secured by the assets of the Company. Both the Term Loan and the Revolving Credit Facility carry an interest rate of LIBOR plus applicable margin, as determined by the Company's leverage ratios, and are subject to LIBOR succession provisions. On December 23, 2019, the 2018 Credit Agreement was amended to revise the definition of Consolidated earnings before interest, taxes, depreciation, and amortization ("Consolidated EBITDA") to allow for certain additional adjustments, in relation to the debt covenants.

On March 9, 2020 an increase in the commitment on the 2018 Revolving Credit Facility was approved by the Syndicate of Banks for an additional \$10,000, to \$45,000.

On November 9, 2020, the 2018 Credit Agreement was amended to waive the event of default, adjust the "Applicable Margin Rates" and revise the maximum percentages allowed for the Consolidated Leverage Ratio as well as the minimum percentages allowed for the Consolidated Fixed Charge Ratio (as defined in the 2018 Credit Agreement). In addition, the amendment was revised to include minimum consolidated EBITDA levels and minimum liquidity levels through the end of fiscal year 2021.



As of December 31, 2020, the Company had unpaid principal of \$71,630 and unamortized debt issuance costs of \$2,483 on the 2018 Term Loan. The interest rate on the 2018 Term Loan was 5.50%. Accrued interest was \$67 as of December 31, 2020.

The Company recorded a loss on extinguishment of the 2018 Credit Agreement of \$2,317 to loss on extinguishment of debt in the accompanying consolidated statement of operations and comprehensive income (loss) during the year ended December 31, 2021, which consisted of expensing unamortized debt issuance costs.

#### PPP Loan

On May 11, 2020, the Company received loan proceeds in the amount of \$6,750 under the Paycheck Protection Program ("PPP") from MUFG Union Bank (the "PPP Loan"). The PPP, established as part of the Coronavirus aid, Relief and Economic Security Act ("CARES Act"), provided for loans to qualifying businesses for amounts up to 2.5 times of the average monthly payroll expenses of the qualifying business. The PPP Loan accrued interest at a rate of 1%. The PPP Loan and accrued interest were forgivable after eight or twenty-four weeks as long as the borrower used the proceeds for eligible purposes, including payroll, benefits, rent and utilities and maintains its payroll levels. The Company used the proceeds for purposes consistent with the PPP, and in 2021, received approval from MUFG Union Bank and the Small Business Administration for forgiveness of the full amount of its PPP Loan, inclusive of accrued interest of \$74. The Company recognized a gain on PPP Loan forgiveness of \$6,824 for the year ended December 31, 2021.

#### Scheduled Debt Maturities

Scheduled maturities under the Company's 2021 Credit Agreement (excluding unamortized debt issuance costs of \$5,370) as of December 31, 2021 are as follows (in thousands):

### Year Ending December 31,

2022						\$ 17,750
2023						5,500
2024						5,500
2025						5,500
2026						 89,925
Total unp	aid prin	cipal				\$ 124,175

## **10. STOCK BASED COMPENSATION**

On January 26, 2021, the Company established a Stock Incentive Plan (the "Stock Plan"), under which stock options, stock awards, and restricted stock units ("Restricted Stock") of the Company may be granted to eligible employees, directors, and consultants. Under the Stock Plan, the Company is authorized to issue of a maximum number of 1,500,000 shares of common stock. Incentive stock options must have an exercise price at or above the fair market value of the stock on the date of the grant. Stock options and Restricted Stock granted during the year ended December 31, 2021 have service-based and performance-based vesting conditions.

The options vest over five years, with 25% of options vesting in four equal quarterly installments at the end of each three-month period through the first anniversary of the grant, and the remaining 75% vesting in a series of five equal annual installments over the five-year period measured from the grant date. The Restricted Stock vest in five equal annual installments at the end of each year, over the five-year period from the grant date. Award holders have a ten-year period to exercise the options before they expire. Notwithstanding achievement of the service-based condition, the options and Restricted Stock do not vest or become exercisable until a qualifying transaction is consummated prior to the expiration date. A qualifying transaction consists of either a change in control event or an underwritten initial public offering by the Company of its equity securities on a U.S. or foreign exchange.

The weighted average fair value per share of the awards granted for stock options during the year is \$15.55 and for Restricted Stock is \$38.68. The unrecognized compensation cost as of December 31, 2021 for stock options and Restricted Stock is \$9,411 and \$12,442, respectively.

Stock option activity for the year ended December 31, 2021 was as follows:

	Number of Common Stock Options	Weighted Average Exercise Price	Weighted Average Remaining Contractual Life	Aggregate intrinsic Value <u>(in thousands)</u>
Outstanding as of January 1, 2021		\$		\$
Granted	800,000	41.10	9.1	16,456
Exercised	—	—	—	—
Forfeited		—	—	—
Vested				
Outstanding as of December 31, 2021	800,000	\$ 41.10	9.1	\$ 16,456

The fair value of stock option awards was determined on the grant date using the Black-Scholes valuation model based on the following weighted-average assumptions:

	For the year ended December 31, 2021
Risk-free interest rate <sup>(1)</sup>	0.68%
Expected term (years) <sup>(2)</sup>	6.2
Expected stock price volatility <sup>(3)</sup>	43.0%
Dividend yield <sup>(4)</sup>	N/A
Common stock per share value	\$ 38.68

(1) The risk-free rate is based on U.S. Treasury securities with maturities equivalent to the expected term.

- (2) The expected term is the estimated length of time the grants are expected to be outstanding before it is exercised or terminated. This number is calculated as the midpoint between the requisite service period and the contractual term of the award, as the Company does not have any historical data that would provide a reasonable basis to estimate the expected term for the option.
- (3) The expected price volatility is based on the average of the historical volatility of comparable public companies over a period consistent with the expected term.
- (4) The Company historically made distributions to shareholder but does not plan to declare dividends in the foreseeable future and therefore assumed a dividend yield of zero.

Restricted Stock activity for the year ended December 31, 2021 was as follows:

	Shares	A Gra Fa	/eighted werage ant Date .ir Value er Share
Outstanding as of January 1, 2021			
Granted	243,307	\$	38.68
Exercised	—		
Forfeited	—		
Vested	—		—
Outstanding as of December 31, 2021	243,307	\$	38.68

### 11. SHAREHOLDER'S EQUITY

The Company's equity structure consists of a single class of common stock. On December 2, 2020 the Company amended and restated its Memorandum and Articles of Association, authorizing 25,000,000 shares at \$0.50 par value each. As of December 31, 2021, and 2020, the Company had 8,000,002 shares issued and outstanding. Refer to Note 1 for discussion of the Stock Split, which has been reflected retroactively in these consolidated financial statements. Each share of common stock is entitled to one vote. The Company did not hold any shares as treasury shares as of the periods presented in the accompanying consolidated financial statements.

The Company may, at the discretion of its Directors, declare dividends and distributions out of the funds of the Company lawfully available therefor. Payments of dividends and distributions are limited to realized or unrealized profits of the Company. In the years ended December 31, 2021, 2020, and 2019, the Company, through its wholly owned subsidiary, paid \$2,000 (approximately \$0.25 per share), \$2,044 (approximately \$0.26 per share), and \$1,575 (approximately \$0.20 per share) in dividends, respectively, to its shareholder.

## 12. NET INCOME (LOSS) PER SHARE

The following table sets forth the computation of basic and diluted net income (loss) using the treasury stock method for the years ended December 31, 2021, 2020 and 2019 (in thousands, except for share and per share amounts):

	 Years Ended December 31,				
	2021	_	2020		2019
Net (loss) income	\$ (70)	\$	(9,171)	\$	5,820
Weighted-average number of shares outstanding – basic and diluted	8,000,002		8,000,002		8,000,002
Net (loss) income per share – basic and diluted	\$ (0.01)	\$	(1.14)	\$	0.73

The following table represents potential shares of common stock outstanding that were excluded from the computation of diluted net loss per share of common stock as they are issuable contingent on the occurrence of a qualifying event, and for the periods presented, the necessary conditions have not been satisfied (see Note 10):

	Year	Years Ended December 31,				
	2021	2020	2019			
Stock options	800,000		_			
Restricted Stock	243,307	—	—			
Total	1,043,307					

## 13. INCOME TAX EXPENSE (BENEFIT)

The Company, domiciled in the Cayman Islands, is subject to taxation in the U.S. and various states jurisdictions. ASC Topic 740, Income Taxes ("ASC 740") indicates that the federal statutory income tax rate of a foreign reporting entity be used when preparing the rate reconciliation disclosure. As such, the Company and its wholly owned subsidiaries use the statutory income tax rate in the Cayman Islands, which is 0%. The Company's consolidated pretax income (loss) for the years ended December 31, 2021, 2020 and 2019 were generated by domestic and foreign operations as follows (in thousands):

		For the years ended December 31,				
	2	2021		020	2019	
Current provision:						
Federal	\$	—	\$	(363)	\$ 84	
State		58		(20)	(83)	
Foreign		169		32		
		227		(351)	1	
Deferred expense:						
Federal		9,039		(3,915)	(1,471)	
State		2,035		(828)	(119)	
Foreign		—		_	_	
		11,074		(4,743)	(1,590)	
Net income tax provision	\$	11,301	\$	(5,094)	\$ (1,589)	

The provision for income taxes for the years ended December 31, 2021, 2020 and 2019 consists of the following (in thousands):

	 For the years ended December 31,				
	2021 2020			2019	
Income (loss) before income taxes:					
Federal	\$ (7,861)	\$ (20,65	2) \$	(6,891)	
Foreign	 19,092	6,38	7	11,122	
Total	\$ 11,231	\$ (14,26	5) \$	4,231	

The components of income tax expense relate to the following (in thousands):

	For the years Ended December 31,				
	2021	2020	2019		
Income tax benefit at Cayman Islands statutory rate	0.0%	0.0%	0.0%		
U.S./foreign tax rate differential	(13.2)%	30.1%	(34.1)%		
State income tax benefit, net of federal benefit	0.2%	4.7%	(4.0)%		
Permanent Items	0.2%	(0.6)%	2.4%		
PPP Loan forgiveness	(12.7)%	0.0%	0.0%		
True-Ups	(1.5)%	0.0%	(0.5)%		
Tax credits	0.0%	1.4%	(2.4)%		
Other	0.0%	0.0%	1.0%		
Change in valuation allowance	127.6%	0.0%	0.0%		
Total income tax expense (benefit)	100.6%	35.6 <sup>%</sup>	(37.6)%		

Deferred income taxes reflect the net tax effects of (a) temporary differences between the carrying amounts of assets and liabilities for financial reporting purposes and the amounts used for income tax purposes, and (b) operating losses and tax credit carryforwards. The tax effects of temporary differences that give rise to portions of the deferred tax assets and deferred tax liabilities as of December 31, 2021 and 2020 are presented below (in thousands):

	As of Dec	cember 31,		
	 2021		2020	
Deferred tax assets:				
Accrued interest to foreign related parties	\$ 581	\$	509	
Intangibles	4,110		2,434	
Formation costs	1,629		1,807	
Net operating losses	6,214		4,050	
Other temporary differences	1,235		876	
Accrued compensation	793		694	
R&D tax credits	379		495	
Non-deductible interest carryover	1,186		1,519	
Transaction costs	1,230		—	
Total deferred tax assets	17,357		12,384	
Deferred tax liabilities:				
Goodwill	(2,795)		(1,475)	
Fixed asset basis	(774)		(308)	
Capitalized software costs	_		(75)	
Total deferred tax liabilities	(3,569)		(1,858)	
Net deferred tax assets	13,788		10,526	
Less: valuation allowance	 (14,336)			
Net deferred tax (liabilities) assets	\$ (548)	\$	10,526	

Management assesses the available positive and negative evidence to estimate whether sufficient future taxable income will be generated to permit use of the existing deferred tax assets. A significant piece of objective negative evidence evaluated was a cumulative loss incurred in our U.S. subsidiary over the three-year period ended December 31, 2021. Such objective evidence limits the ability to consider other subjective evidence, such as projections for future growth. On the basis of this evaluation, as of December 31, 2021, a valuation allowance of \$14,336 has been recorded to recognize the portion of the deferred tax asset that is more likely than not to be realized. The amount of the deferred tax asset considered realizable, however, could be adjusted if estimates of future taxable income during the carryforward period are reduced or increased or if objective negative evidence in the form of cumulative losses is no longer present and additional weight is given to subjective evidence such as our projections for growth.

The valuation allowance rollforward is summarize below:

	For the year ended December31,
	2021
Balance at beginning of period	_
Charged to costs and expenses	14,336
Charged to other accounts	—
Deductions	_
Balance at end of period	14,336

Net operating losses and tax credit carryforwards as of December 31, 2021 were as follows (in thousands):

	Α	mount	Expiration Year		
Net operating losses, federal	\$	26,386	Do Not Expire		
Net operating losses, state	\$	27,466	2040-2041		
Tax Credits, federal	\$	283	2040-2041		
Tax Credits, state	\$	121	Do Not Expire		

Pursuant to IRC Sections 382 and 383, annual use of the Company's net operating losses ("NOLs") and R&D credit carryforwards may be limited in the event a cumulative change in ownership of more than 50.0% occurs within a three-year period. The Company has not undergone an analysis to determine whether this limitation would apply to the utilization of the net operating loss carryforward. However, as the federal NOLs do not expire, the Company does not believe that any potential limitations to state NOL or federal credit carryforwards, if applicable, would be material to the financial statements.

The Company recognizes a tax benefit from an uncertain tax position when it is more likely than not that the position will be sustained upon examination, including resolutions of any related appeals or litigation processes, based on the technical merits, and uncertain income tax positions must meet a more likely than not recognized to be recognized. The Company recognizes interest and penalties related to unrecognized tax benefits within the income tax expense line in the consolidated statements of operations and comprehensive income (loss). There were no unrecognized tax benefits as of December 31, 2021.

As of December 31, 2021, there were no active taxing authority examinations in any of the Company's major tax jurisdictions. The Company remains subject to examination for federal and state income tax purposes for the tax years ending 2018 through 2021.

## 14. RELATED PARTY TRANSACTIONS

There were no related party transactions during the year ended December 31, 2021.

In 2020, the Company's shareholder paid \$4,058 to register the Company's products with the National Medical Products Administration in China. This non-cash capital contribution was recorded as additional paid-in capital in the consolidated statements of shareholder's equity.

In 2019, the Company paid \$1,959 in accrued interest to a shareholder related to a shareholder loan, the principal of which was repaid in 2018 upon refinancing with a third-party syndicate of banks.

## **15. COMMITMENTS AND CONTINGENCIES**

### Legal Proceedings

From time to time, the Company may be a party to litigation and subject to claims incidental to its business. Although the results of litigation and claims cannot be predicted with certainty, the Company currently believes that the final outcome of these matters will not have a material adverse effect on its business. Regardless of the outcome, litigation can have an adverse impact on the Company because of judgment, defense and settlement costs, diversion of management resources, and other factors. At each reporting period, the Company evaluates whether or not a potential loss amount or a potential range of loss is probable and reasonably estimable, requiring recognition of a loss accrual, or whether the potential loss is reasonably possible, requiring potential disclosure. Legal fees are expensed as incurred.

## **Operating Lease Obligations**

The Company leases office space under three non-cancelable operating leases expiring between September 2023 and February 2032. Rent expense related to operating leases was \$1,177, \$1,057 and \$1,051 for the years ended December 31, 2021, 2020 and 2019, respectively.

As of December 31, 2021, future minimum lease payments under all noncancelable operating leases with an initial lease term in excess of one year were as follows (in thousands):

## Year Ending December 31

Tear Enang December 01	
2022 \$	1,544
2023	1,625
2024	1,456
2025	1,490
2026	844
Thereafter	1,911
\$	8,870

## **16. EMPLOYEE BENEFIT PLAN**

The Company sponsors a Section 401(k) retirement plan ("plan") for employees. During the years ended December 31, 2021, 2020 and 2019, the Company's contributions to the plan were \$612, \$509 and \$451, respectively.

## **17. SUBSEQUENT EVENTS**

The Company evaluated subsequent events through April 26, 2022, the date on which the December 31, 2021 financial statements were originally available to be issued, and June 15, 2022, the date on which the December 31, 2021 financial statements were available to be reissued.

In March 2022, the Company entered into a lease agreement for approximately 16,470 square feet of office space in Woodlands, Texas. The initial lease term is ten years and four months, with two optional five-year renewal periods. The future minimum rent commitment is approximately \$5,500.

## 18. CONDENSED FINANCIAL INFORMATION OF OBAGI GLOBAL HOLDINGS LIMITED (PARENT COMPANY ONLY)

Obagi Global is a holding company with no material operations of its own that conducts substantially all of its activities through its wholly owned subsidiaries. Obagi Global has no cash and, as a result, all expenditures and obligations of Obagi Global are allocated to and paid by its subsidiaries. Obagi Cosmeceuticals, LLC is the borrower under the 2021 Credit Agreement and the since extinguished 2018 Credit Agreement. The terms and conditions of the credit agreements limit the ability of Obagi Global and its wholly owned subsidiaries to declare dividends or make other distributions, directly or indirectly, to the Company's shareholder, subject to certain enumerated exceptions, including but not limited to, dividends up to a specified amount if the Company is able to achieve certain "Consolidated Total Leverage Ratios" thresholds. Due to the aforementioned restrictions, substantially all of the net assets of Obagi Global's subsidiaries are restricted.

The following condensed financial statements have been presented on a "parent-only" basis. Under a parent-only presentation, Obagi Global's investment in its subsidiaries is presented under the equity method of accounting. During the year ended December 31, 2020, Obagi Global's shareholder, on behalf of a wholly owned subsidiary, paid \$4,058 to register the Company's products with the National Medical Products Administration in China. This non-cash capital contribution was recorded as additional paid-in capital. A condensed statement of cash flows is not presented because Obagi Global has no cash, and, therefore, no material operating, investing, or financing cash flow activities for the years ended December 31, 2021, 2020 and 2019. During the years ended December 31, 2021, 2020 and 2019, the payments of dividends were non-cash transactions for Obagi Global, as the cash outflows associated with those transactions occurred at the level of Obagi Holdings Company Limited, a wholly owned subsidiary of Obagi Global.

## OBAGI GLOBAL HOLDINGS LIMITED (PARENT COMPANY ONLY) CONDENSED BALANCE SHEETS (In thousands of U.S. dollars, except share and per share data)

	As of December 31,			• 31,
		2021		2020
ASSETS				
Current assets	\$	—	\$	
Noncurrent assets				
Investment in subsidiaries		89,290		91,392
TOTAL ASSETS	\$	89,290	\$	91,392
		,	-	- ,
LIABILITIES AND SHAREHOLDER'S EQUITY				
Current liabilities	\$	—	\$	
Noncurrent liabilities		—		—
Total liabilities				
SHAREHOLDER'S EQUITY:				
Common stock, 25,000,000 shares authorized; \$0.50 par value; 8,000,002 shares issued and outstanding as of December 31,				
2021, and 2020, respectively (Note 1)		4,000		4,000
Additional paid-in capital		100,113		100,113
Accumulated deficit		(14,798)		(12,728)
Accumulated other comprehensive (loss) income		(25)		7
TOTAL SHAREHOLDER'S EQUITY	\$	89,290	\$	91,392

## OBAGI GLOBAL HOLDINGS LIMITED (PARENT COMPANY ONLY) CONDENSED STATEMENTS OF OPERATIONS AND COMPREHENSIVE INCOME (LOSS) (In thousands of U.S. dollars, except share and per share data)

	For the years ended December 31,						
	20	21	202	0	2019		
Net revenue	\$	_	\$	— \$			
Selling, general and administrative				—			
Total operating income		—		—			
Other (loss) income							
Equity earnings of consolidated subsidiaries		(70)		(9,171)	5,820		
(Loss) income before income taxes		(70)		(9,171)	5,820		
Income tax benefit		—					
Net (loss) income		(70)		(9,171)	5,820		
Other comprehensive (loss) income — Foreign currency translation adjustments, net of tax		(32)		16	(9)		
Comprehensive (loss) income	\$	(102)	\$	(9,155) \$	5,811		

## OBAGI GLOBAL HOLDINGS LIMITED CONDENSED CONSOLIDATED BALANCE SHEETS (UNAUDITED) (In thousands of U.S. dollars, except share and per share data)

		As	s of	
	June 30, 2022		Dec	cember 31, 2021
ASSETS				2021
CURRENT ASSETS:				
Cash and cash equivalents	\$	6,742	\$	12,794
Restricted cash		650		650
Accounts and note receivable, net		77,665		63,367
Inventories		27,586		19,339
Prepaid expenses		8,086		7,944
Other current assets		374		335
Total current assets		121,103		104,429
Property and equipment, net		3,777		3,584
Intangible assets, net		73,069		79,574
Goodwill		44,489		44,489
Other assets		1,274		1,497
TOTAL ASSETS	\$	243,712	\$	233,573
LIABILITIES AND SHAREHOLDER'S EQUITY				
CURRENT LIABILITIES:				
Accounts payable	\$	18,323	\$	11,375
Current portion of long-term debt, net		22,603		15,382
Other current liabilities		14,417		12,983
Total current liabilities		55,343		39,740
Long-term debt, net		100,764		103,423
Deferred income tax liabilities		548		548
Other liabilities		619		572
Total liabilities		157,274		144,283
COMMITMENTS AND CONTINGENCIES (Note 15) SHAREHOLDER'S EQUITY:				
Common stock, 25,000,000 shares authorized; \$0.50 par value; 8,000,002 shares issued and outstanding as of June 30, 2022 and December 31, 2021	2	4,000		4.000
Additional paid-in capital		4,000		4,000
Accumulated deficit		(17,713)		(14,798
Accumulated other comprehensive income (loss)		38		(14,798
Total shareholder's equity	_	86,438	_	89,290
TOTAL LIABILITIES AND SHAREHOLDER'S EQUITY	¢	0.42 710	¢	000 550
I VIAL LIADILITIES AND SHAKEHULDEK S EQUITY	\$	243,712	\$	233,573

See accompanying notes to condensed consolidated financial statements.

# OBAGI GLOBAL HOLDINGS LIMITED CONDENSED CONSOLIDATED STATEMENTS OF OPERATIONS AND COMPREHENSIVE (LOSS) INCOME (UNAUDITED) (In thousands of U.S. dollars, except share and per share data)

	Six months ended June 30,				
	 2022		2021		
Net revenue	\$ 106,440	\$	94,204		
Cost of goods sold (exclusive of depreciation and amortization shown separately below)	24,701		23,463		
Selling, general and administrative	68,418		45,698		
Research and development	3,262		2,534		
Depreciation and amortization	7,369		6,936		
Total operating expenses	103,750		78,631		
Operating income	2,690		15,573		
Interest expense	5,719		5,041		
Loss on extinguishment of debt	-		2,317		
Gain on PPP Loan forgiveness (Note 9)	-		(6,824)		
Other (income) expense, net	(74)		145		
(Loss) income before income taxes	 (2,955)		14,894		
Income tax (benefit) expense	(40)		1,948		
Net (loss) income	 (2,915)		12,946		
Other comprehensive Income—Foreign currency translation adjustments, net of tax	63		1		
Comprehensive (loss) income	\$ (2,852)	\$	12,947		
Net (loss) income per share of common stock — Basic and diluted	\$ (0.36)	\$	1.62		
Weighted average shares of common stock outstanding — Basic and diluted (Note 12)	8,000,002		8,000,002		

See accompanying notes to condensed consolidated financial statements.

## OBAGI GLOBAL HOLDINGS LIMITED CONDENSED CONSOLIDATED STATEMENTS OF SHAREHOLDER'S EQUITY (UNAUDITED) FOR THE SIX MONTHS ENDED JUNE 30, 2022 AND 2021 (In thousands of U.S. dollars, except share data)

	Common Stock			1	Additional Paid-In	ccumulated		Accumulated Other Comprehensive		Total areholder's				
	Shares	Amount		Amount		Shares Amount		Capital Deficit		Deficit Income (Loss)		ome (Loss)		Equity
BALANCE—January 1, 2021	8,000,002	\$	4,000	\$	100,113	\$	(12,728)	\$	5	\$	91,390			
Net income	-		-		-		12,946		-		12,946			
Foreign currency translation adjustment	-		-		-		-		1		1			
Dividends	-		-		-		(1,998)		-		(1,998)			
BALANCE—June 30, 2021	8,000,002	\$	4,000	\$	100,113	\$	(1,780)	\$	6	\$	102,339			
BALANCE—January 1, 2022	8,000,002	\$	4,000	\$	100,113	\$	(14,798)	\$	(25)	\$	89,290			
Net loss	-		-		-		(2,915)		-		(2,915)			
Foreign currency translation adjustment	-		-		-		-		63		63			
BALANCE—June 30, 2022	8,000,002	\$	4,000	\$	100,113	\$	(17,713)	\$	38	\$	86,438			

See accompanying notes to condensed consolidated financial statements.

## OBAGI GLOBAL HOLDINGS LIMITED CONDENSED CONSOLIDATED STATEMENTS OF CASH FLOWS (UNAUDITED) (In thousands of U.S. dollars)

	Six months er June 30,		
	2022	2021	
CASH FLOWS FROM OPERATING ACTIVITIES:			
Net (loss) income	\$ (2,915)	\$ 12,946	
Adjustments to reconcile net (loss) income to net cash (used in) provided by operating activities:			
Depreciation and amortization	7,369	6,936	
Amortization of debt issuance costs	680	538	
Loss on extinguishment of debt	-	2,317	
Gain on PPP loan forgiveness	-	(6,824)	
Loss on disposal of equipment	-	52	
Changes in operating assets and liabilities:			
Accounts receivable	(14,298)	(14,276)	
Inventories	(8,247)	3,809	
Prepaid expenses	(142)	(3,564)	
Other current assets and other assets	184	-	
Accounts payable	7,134	5,625	
Other current liabilities and other liabilities	1,481	2,969	
Net cash (used in) provided by operating activities	(8,754)	10,528	
CASH FLOWS FROM INVESTING ACTIVITIES:			
Capital expenditure on intangible assets	(261)	(363)	
Capital expenditure on property and equipment	(920)	(507)	
Net cash used in investing activities	(1,181)	(870)	
CASH FLOWS FROM FINANCING ACTIVITIES:			
Payment of dividends	-	(750)	
Proceeds from term loan	-	110,000	
Proceeds from revolving credit facility	6,000	20,000	
Repayment of revolving credit facility	-	(44,000)	
Repayment of term loan	(1,375)	(71,905)	
Payment of debt issuance costs	(742)	(6,383)	
Net cash provided by financing activities	3,883	6,962	
CHANGE IN CASH, CASH EQUIVALENTS AND RESTRICTED CASH	(6,052)	16,620	
CASH, CASH EQUIVALENTS AND RESTRICTED CASH—Beginning of period	13,444	8,572	
CASH, CASH EQUIVALENTS AND RESTRICTED CASH—End of period	7,392	25,192	

See accompanying notes to condensed consolidated financial statements.

### OBAGI GLOBAL HOLDINGS LIMITED NOTES TO CONDENSED CONSOLIDATED FINANCIAL STATEMENTS (UNAUDITED) AS OF JUNE 30, 2022 AND DECEMBER 31, 2021 AND FOR THE SIX MONTHS ENDED JUNE 30, 2022 AND 2021 (In thousands of U.S. dollars, except share and per share data)

## 1. DESCRIPTION OF BUSINESS

Obagi Global Holdings Limited ("Obagi Global") is a holding company incorporated in the Cayman Islands that conducts all operations through its wholly owned subsidiaries (collectively the "Company" or "Obagi"). The Company is a global skincare company that develops, markets, and sells proprietary-topical aesthetic and therapeutic prescription-strength skincare systems and related products primarily in the physician-dispensed market. Obagi provides cosmetic, over-the-counter ("OTC") and prescription products designed to prevent or improve the most common and visible skin disorders in adult skin, including premature aging, photo damage, hyperpigmentation (irregular or patchy discoloration of the skin), acne, sun damage, facial redness, and soft tissue deficits, such as fine lines and wrinkles. The Company is headquartered in Long Beach, California.

On July 15, 2021, ZhongHua Finance Acquisition Fund I, L.P., the Company's sole shareholder, transferred its shares to its affiliate, Cedarwalk Skincare Ltd. ("Cedarwalk"), which is now the sole shareholder of the Company. This transfer between affiliates did not result in any change of control.

#### **Business** Combination

On November 15, 2021, Waldencast Acquisition Corp. ("Waldencast") (NASDAQ: WALD), a special purpose acquisition company, entered into an Agreement and Plan of Merger (the "Merger Agreement") with the Company and Obagi Merger Sub, Inc., indirect wholly owned subsidiaries of Waldencast ("Merger Sub"). On July 27, 2022 the merger was completed and the Merger Sub merged with and into the Company (excluding its operations in the China Region, as defined below), the separate corporate existence of Merger Sub ceased to exist, with the Company surviving as an indirect wholly owned subsidiary of Waldencast. Concurrently with the Merger Agreement, Waldencast entered into an Equity Purchase Agreement with Milk Makeup LLC ("Milk") (together, the transactions contemplated in the Merger Agreement and Equity Purchase Agreement, the "Business Combination") and acquired all of the issued and outstanding membership units of Milk. Following the Business Combination, the company is organized in an "Up-C" structure, in which the equity interests of the Company and Milk are held through its wholly owned subsidiaries, Holdco 1 and Waldencast LP.

Waldencast acquired the Company at an enterprise value of approximately \$858,000 excluding 100% of the business of Obagi Hong Kong Limited and certain related entities and assets (the "Obagi China Business"), consisting of approximately \$317,000 in cash, and \$246,000 in Class A ordinary shares of the post-combination entity, Waldencast plc (as defined in the Plan of Domestication).

Immediately prior to the closing of the Business Combination, the Company carved out and distributed the Note Receivable (as defined below) and its operations in the People's Republic of China, inclusive of the Hong Kong Special Administrative Region, the Macau Special Administrative Region, and Taiwan (the "China Region") to its shareholder, Cedarwalk.

In connection with the distribution, and at the time of the Business Combination, the Company entered into an Intellectual Property License Agreement (the "IP License Agreement") with the Obagi China Business. Under the IP License Agreement, the Company will exclusively license intellectual property relating to the Obagi brand to the Obagi China Business, and the Company retains the rights to such intellectual property to conduct the Obagi-branded business worldwide except for the China Region. The Obagi China Business will pay the Company a royalty of five and a half percent (5.5%) of gross sales of licensed products and services, less taxes and refunded returns.

In connection with the distribution, and at the time of the Business Combination, the Company entered into a Global Supply Services Agreement (the "Supply Agreement") with the Obagi China Business, pursuant to which the Company will supply, or cause to be supplied through certain CMOs (as defined in the Supply Agreement), products to the Obagi China Business and its affiliates, for the Obagi China Business's distribution and sale in the China Region. The term of the Supply Agreement is perpetual, subject to termination for material breach and failure to cure or termination in the event that the IP License Agreement is terminated.

In connection with the distribution, and at the time of the Business Combination, the Company entered into a Transition Services Agreement (the "Transition Services Agreement") with the Obagi China Business, for the provision of certain transition services to enable the Obagi China Business to conduct Obagi-branded business as a going concern in the China Region. The transition services will be provided for an initial term of up to twelve (12) months, with an option for the Obagi China Business to extend the service period for up to an additional twelve (12) months solely as to certain research and development services. Services will be charged at the reasonable, fully-loaded costs of providing the services, but such services will be provided at no charge for a certain period of time or up to a specified amount of services.

### 2. SUMMARY OF SIGNIFICANT ACCOUNTING POLICIES

**Basis of Presentation and Principles of Consolidation**—These condensed consolidated financial statements have been prepared in conformity with U.S. generally accepted accounting principles ("GAAP") and applicable rules and regulations of the Securities and Exchange Commission ("SEC") regarding interim financial reporting. Certain information and note disclosures normally included in the financial statements prepared in accordance with GAAP have been condensed or omitted pursuant to such rules and regulations. Accordingly, these interim condensed consolidated financial statements should be read in conjunction with the audited financial statements and accompanying notes for the years ended December 31, 2021 and 2020, included in Waldencast's definitive proxy statement/final prospectus dated July 7, 2022, and filed with the SEC on July 7, 2022. The consolidated balance sheet as of December 31, 2021, included herein, was derived from the audited financial statements of Obagi Global Holdings Limited as of that date.

The unaudited interim condensed consolidated financial statements, in the opinion of management, reflect all adjustments, consisting only of normal recurring adjustments, necessary to present fairly the Company's financial position as of June 30, 2022, its results of operations, comprehensive (loss) income, shareholder's equity, and cash flows for the six months ended June 30, 2022 and 2021. The results of the six months ended June 30, 2022 and 2021 are not necessarily indicative of the results to be expected for the year ending December 31, 2022 or for any interim period or for any other future year.

There were no changes to the significant accounting policies or recent accounting pronouncements as described in the Company's financial statements for the fiscal year ended December 31, 2021, except as noted below.

**Emerging Growth Company**—Section 102(b)(1) of the Jumpstart Our Business Startups Act of 2012 (the "JOBS Act") exempts emerging growth companies from being required to comply with new or revised financial accounting standards until private companies (that is, those that have not had a registration statement declared effective under the Securities Act of 1933, as amended, or do not have a class of securities registered under the Exchange Act of 1934, as amended) are required to comply with the new or revised financial accounting standards. The JOBS Act provides that an emerging growth company can elect to opt out of the extended transition period and comply with the requirements that apply to non-emerging growth companies but any such election to opt out is irrevocable. The Company has elected not to opt out of such extended transition period, which means that when a standard is issued or revised, and it has different application dates for public or private companies, the Company, as an emerging growth company, can adopt the new or revised standard at the time private companies adopt the new or revised standard.

This may make comparison of the Company's financial statement with another public company that is neither an emerging growth company nor an emerging growth company that has opted out of using the extended transition period difficult or impossible because of the potential differences in accounting standards used.

**Concentrations of Credit Risk**—Financial instruments that subject the Company to concentrations of credit risk consist primarily of cash and cash equivalents and accounts receivable. The Company maintains its cash balances in accounts held by major banks and financial institutions located primarily in the United States and considers such risk to be minimal. Such bank deposits from time to time may be exposed to credit risk in excess of the Federal Deposit Insurance Corporation insurance limit.

The Company's accounts receivable primarily represent amounts due from wholesale distributors and group purchasing organizations located both inside and outside the U.S. The Company mitigates its credit risks by performing ongoing credit evaluations of its customers' financial conditions, requires customer advance payments in certain circumstances and has historically not had receipt of payment exceed 60 days. The Company generally does not require collateral.

As of June 30, 2022, four customers accounted for 37%, 31%, 12% and 12% of accounts receivable, respectively. As of December 31, 2021, three customers accounted for 35%, 33% and 13% of accounts receivable, respectively.

During the six months ended June 30, 2022 and 2021, three vendors and two vendors, respectively, exceeded 10% of inventory purchases. In the six months ended June 30, 2022, the Company purchased approximately 31%, 13%, and 12% of inventory, from the three vendors. In the six months ended June 30, 2021, the Company purchased approximately 59% and 12% of inventory, respectively, from the two vendors. As of June 30, 2022, two vendors accounted for 19%, and 20%, respectively, of accounts payable. As of December 31, 2021, one vendor accounted for 40% of accounts payable.

**Restricted Cash**—The Company's restricted cash represents funds that are not accessible for general purpose cash needs due to contractual limitations. As of June 30, 2022 and December 31, 2021, the Company had restricted cash of \$650. The restricted cash balance represents cash in a savings account held by a major bank located in the United States and provides collateral for corporate credit cards obtained by the Company for its employees. The Company is required to hold the restricted cash in the bank's savings account until August 2022. As of June 30, 2022, the Company's cash, cash equivalents and restricted cash balance of \$7,392 shown on the condensed consolidated statements of cash flows consisted of \$650 restricted cash and \$6,742 in cash and cash equivalents. As of December 31, 2021, the Company's cash, cash equivalents and restricted cash balance of \$13,444 shown on the condensed consolidated statements of cash flows consisted of \$650 restricted cash and \$12,794 cash and cash equivalents.

Segments—The Company operates as a single operating and reportable segment. Operating segments are defined as components of an enterprise for which separate discrete financial information is evaluated regularly by the chief operating decision maker ("CODM") in deciding how to allocate resources and assess the Company's financial and operational performance. The Company has determined that its Chief Executive Officer is the CODM. To date, the Company's CODM has made such decisions and assessed performance at the Company-level.

### Recently Issued Accounting Standards, Not Yet Adopted-

In February 2016, the Financial Accounting Standards Board ("FASB") issued Accounting Standards Update ("ASU") No. 2016-02, Leases (Topic 842) and since that date has issued subsequent amendments to the initial guidance intended to clarify certain aspects of the guidance and to provide certain practical expedients entities can elect upon adoption. ASU 2016-02 amends the guidance for lease accounting to require lease assets and liabilities to be recognized on the balance sheet, along with additional disclosures regarding key leasing arrangements. The amendments in this ASU are effective for fiscal years beginning after December 15, 2018, and interim periods within those fiscal years, and early adoption is permitted. Entities must adopt the standard using a modified retrospective transition and apply the guidance to the earliest comparative period presented, with certain practical expedients that entities may elect to apply. In June 2020, the FASB issued ASU 2020-05, Revenue from Contracts with Customers (Topic 606) and Leases (Topic 842), which defers the effective date for one year for entities in the "all other" category and public not-for-profit entities that have not yet issued their financial statements reflecting the adoption of Leases. Topic 842 is effective for the Company for the annual period ending December 31, 2022, and interim periods within the annual period ending December 31, 2023, with earlier adoption permitted. The Company will adopt Topic 842 during the annual period ending December 31, 2022 using the modified retrospective method and as a result will not restate prior periods. The Company intends to elect the practical expedients provided in the new ASUs that (i) allow historical lease classification of existing leases, (ii) allow the Company to not reassess whether any expired or existing contracts contain leases, and (iii) allow the Company to not reassess initial direct costs for any existing leases. The Company is currently evaluating its lease agreements and summarizing key contract terms and financial information associated with each lease agreement in order to assess the impact the adoption of ASU 2016-02 will have on its consolidated financial statements. Based on the Company's current lease portfolio, the Company preliminarily expects Topic 842 to have a material impact on its consolidated balance sheet primarily related to the recognition of operating lease assets and liabilities. The Company does not expect the adoption to have a material impact on the Company's consolidated statement of operations or on its consolidated statement of cash flows.

In February 2016, the FASB issued ASU No. 2016-13, *Financial Statements—Credit Losses (Topic 326): Measurement of Credit Losses on Financial Instruments.* This ASU adds an impairment model known as current expected credit loss that is based on expected losses rather than incurred losses. It recognizes an allowance as its estimate of expected credit losses, which may result in more timely recognition of such losses. In 2019, the FASB issued ASU 2019-10, *Financial Instruments— Credit Losses* (Topic 326), *Derivatives and Hedging* (Topic 815), and *Leases* (Topic 842), which defers the effective date for entities in the "all other" category and public not-for-profit entities that have not yet issued their financial statements reflecting the adoption of Credit Losses. The amendments in this ASU are effective for fiscal years beginning after December 15, 2019, and interim periods within those fiscal years, and early adoption is permitted. This guidance is effective for the Company for the annual period beginning on January 1, 2023, and interim periods within the annual period beginning on January 1, 2023. The Company's adoption of this standard is not expected to have a material impact on the Company's consolidated financial statements.

In December 2019, the FASB issued ASU No. 2019-12, *Income Taxes—Income Taxes (Topic 740): Simplifying the Accounting for Income Taxes* ("ASU 2019-12"). ASU 2019-12 simplifies the accounting for income taxes by removing certain exceptions to the general principles in Topic 740. The amendments also improve consistent application of and simplify GAAP for other areas of Topic 740 by clarifying and amending existing guidance. ASU 2019-12 is effective for the Company for annual period beginning on January 1, 2022, and interim periods within the annual period beginning on January 1, 2023. The amendments do not create new accounting requirements. The adoption of this standard is not expected to have a material impact on the Company's consolidated financial statements.

In March 2020, the FASB issued ASU No. 2020-04, *Reference Rate Reform (Topic 848): Facilitation of the Effects of Reference Rate Reform on Financial Reporting.* This ASU provides relief that, if elected, will require less accounting analysis and less accounting recognition for modifications related to reference rate reform. This update provides optional guidance for a limited period of time to ease the potential burden in accounting for reference rate reform on financial reporting. The amendments in the update apply only to contracts, hedging relationships, and other transactions that reference the London Inter-Bank Offered Rate ("LIBOR") or another reference rate expected to be discontinued because of reference rate reform. The amendments in this ASU were effective upon issuance and may be applied through December 31, 2022. The Company is implementing a transition plan to modify its debt with interest rates that are influenced by LIBOR. The Company is continuing to assess ASU 2020-04 and its impact on the Company's transition away from LIBOR for its debt.

## **3. REVENUE**

The Company disaggregates its revenue from contracts with customers by sales channel, as well as by revenue source and geographic region, based on the location of the end customer, as it believes it best depicts how the nature, amount, timing and uncertainty of its revenue and cash flows are affected by economic factors. Total revenue based on the disaggregation criteria was as follows (in thousands):

	S	Six months ended June 30,				
		2022		2022		2021
Revenue by Sales Channel						
Medical	\$	85,354	\$	91,186		
Clinical		20,477		2,330		
Other		609		688		
Total	\$	106,440	\$	94,204		
Revenue by Geographic Region						
North America	\$	46,615	\$	46,008		
Asia Pacific		50,275		36,041		
Rest of the World		7,086		8,926		
Net product sales	\$	103,976	\$	90,975		
Asia Pacific Royalties		2,464		3,229		
Total	\$	106,440	\$	94,204		

For the six months ended June 30, 2022, the countries that accounted for more than 10% of the Company's total revenue were the United States and Vietnam, with net product sales amounting to \$46,365 and \$40,864, respectively. For the six months ended June 30, 2021, the countries that accounted for more than 10% of the Company's total revenue were the United States, Vietnam, and China, with net product sales amounting to \$46,008, \$22,529, and 9,872 respectively.

For the six months ended June 30, 2022, two customers accounted for 32% and 31%, respectively, of the Company's total revenue. For the six months ended June 30, 2021, two customers accounted for 40% and 22%, respectively, of the Company's total revenue.

### Services Provided by the Customer

Consideration payable to a customer for distinct goods or services is treated as a purchase for an amount up to the fair value of those distinct goods or services. The Company recognizes consideration payable to its customers as an operating expense for distinct services which include marketing, technology support, program management, and regulatory compliance. When consideration payable for the distinct services exceeds the fair value of services provided by the customer, the Company records those excess amounts as a reduction of the transaction price in the arrangement. These services are provided by certain customers that are distributors. Consideration payable to a customer for non-distinct services, mainly traditional distribution services such as packing and shipping, is recorded as a reduction to the transaction price. In cases where the Company cannot reasonably estimate the fair value of the goods or services received from the customer, it will recognize the consideration payable as a reduction of the transaction price.

The expenses recognized relating to distinct services provided by customers are as follows (in thousands):

	Six months ended June 30,					
		2022	22 20			
Selling, general and administrative	\$	16,383	\$	10,481		
Research and development		823		704		
Total	\$	17,206	\$	11,185		

## 4. ACCOUNTS AND NOTE RECEIVABLE, NET

As of June 30, 2022, accounts receivable, net consisted of accounts receivable of \$75,227, less allowance for doubtful accounts of \$62. As of December 31, 2021, accounts receivable, net consisted of accounts receivable of \$60,929, less allowance for doubtful accounts of \$62.

During the six months ended June 30, 2022 and 2021, there were no changes to the Company's allowance for doubtful accounts. The Company did not have any write-offs.

On July 30, 2021, and as amended on December 31, 2021 and April 30, 2022, Obagi Cosmeceuticals LLC, a wholly owned subsidiary of the Company, entered into a non-recourse, uncollateralized short-term promissory note, not in the ordinary course of business, lending a third party \$2,500 (the "Note Receivable"). This Note Receivable matures on December 31, 2022 and carries an interest rate of 1.00% from July 30, 2021 to September 29, 2021 and 8.00% from September 30, 2021 through maturity. The outstanding principal and accrued interest are due upon maturity. In connection with the Business Combination described in Note 1, on July 27, 2022 the Note Receivable was carved out and distributed to the Company's shareholder, Cedarwalk.

## **5. INVENTORIES**

The components of inventories were as follows (in thousands):

	June 30, 2022	December 31, 2021		
Work in process	\$ 1,420	\$	1,619	
Finished goods	26,166		17,720	
Total	\$ 27,586	\$	19,339	

## 6. PROPERTY AND EQUIPMENT-NET

Property and equipment, net consisted of the following (in thousands):

	une 30, 2022			
Computer software and website development costs	\$ 4,576	\$	4,334	
Other property and equipment	 647		83	
Total property and equipment	5,223	_	4,417	
Less: accumulated depreciation	 (1,446)		(833)	
Property and equipment, net	\$ 3,777	\$	3,584	

Depreciation expense for property and equipment for the six months ended June 30, 2022 and 2021 was \$613 and \$268, respectively. Depreciation expense during these periods pertain to property and equipment utilized as part of the Company's selling, general and administrative activities and therefore has not been allocated to cost of goods sold.



# 7. INTANGIBLE ASSETS, NET

Intangible assets, net consisted of the following as of June 30, 2022 (in thousands):

	Weighted Average Useful Lives (Years)	Useful Lives Gro		Accumulated Amortization				t Carrying Amount
Trademarks	10	\$	46,216	\$	(20,176)	\$ 26,040		
Customer lists	10		39,370		(18,373)	20,997		
Supply agreement	10		25,570		(11,933)	13,637		
Developed technology	10		22,863		(10,759)	12,104		
Patents	20		309		(18)	291		
Total		\$	134,328	\$	(61,259)	\$ 73,069		

Intangible assets, net consisted of the following as of December 31, 2021 (in thousands):

	Weighted Average Useful Lives (Years)	Gross Carrying Accumulated Amount Amortization		Net Carrying Amount
Trademarks	10	\$ 46,004	\$ (17,842)	\$ 28,162
Customer lists	10	39,370	(16,404)	22,966
Supply agreement	10	25,570	(10,654)	14,916
Developed technology	10	22,863	(9,592)	13,271
Patents	20	 270	(11)	259
Total		\$ 134,077	\$ (54,503)	\$ 79,574

No impairment loss was recognized for the six months ended June 30, 2022 and 2021. Amortization expense for the six months ended June 30, 2022 and 2021 was \$6,756 and \$6,668, respectively. Expected amortization for each of the years between 2022 through 2026, and thereafter are as follows (in thousands):

Years Ending December 31,	
2022 (remaining 6 months)	\$ 6,764
2023	13,531
2024	13,368
2025	13,325
2026	13,325
Thereafter	12,756
	\$ 73,069

## 8. OTHER CURRENT LIABILITIES

The major components of other current liabilities consisted of the following (in thousands):

		As of		
	June 30, 2022		December 3 2021	
Accrued salaries and related expenses	\$	6,623	\$	6,741
Accrued marketing expenses		4,031		2,963
Accrued distribution fees		2,930		1,926
Other		833		1,353
Total	\$	14,417	\$	12,983

## 9. DEBT

Current and long-term obligations consisted of the following (in thousands):

	Maturity Date	June 30, 2022			
2021 Term Loan	March 2026	\$	107,800	\$	109,175
2021 Revolving Credit Facility	March 2026		21,000		15,000
Unamortized debt issuance costs			(5,433)		(5,370)
Net carrying amount		_	123,367	_	118,805
Less: Current portion of long-term debt			(22,603)		(15,382)
Total long-term portion		\$	100,764	\$	103,423

#### 2021 Credit Agreement

On March 16, 2021, and as amended on June 10, 2022, the Company replaced the 2018 Credit Agreement (described below) for a new financing agreement with a syndicate of lenders, including TCW Asset Management Company LLC as administrative agent for the lenders (the "2021 Credit Agreement"). The 2021 Credit Agreement included a term loan of \$110,000 (the "2021 Term Loan") and a revolving credit facility with borrowing capacity of up to \$40,000 ("2021 Revolving Credit Facility"). Both the 2021 Term Loan and the 2021 Revolving Credit Facility mature on March 16, 2026. The 2021 Term Loan and 2021 Revolving Credit Facility bear interest at the LIBOR plus an applicable margin, as determined by the Company's leverage ratios, and are subject to LIBOR succession provisions. If LIBOR becomes unavailable, the parties will establish an alternate index rate that gives due consideration to the then prevailing market convention for determining a rate of interest for leveraged syndicated loans in the United States. In connection with the issuance of the 2021 Credit Agreement, the Company incurred \$6,383 of debt issuance costs. The 2021 Credit Agreement is secured by the assets of the Company.

As of June 30, 2022, the Company had unpaid principal of \$107,800 and unamortized debt issuance costs of \$3,984 on the 2021 Term Loan. The interest rate on the term loan was 8.50% and the accrued interest was \$0 as of June 30, 2022. The current portion of the 2021 Term Loan and 2021 Revolving Credit Facility is \$4,125 and \$21,000, respectively. The current portion of the unamortized debt issuance costs on the 2021 Term Loan and 2021 Revolving Credit Facility is \$1,073 and \$1,449, respectively. The outstanding balance under the 2021 Credit Agreement was settled upon the completion of the Business Combination, which occurred on July 27, 2022.

### 2018 Credit Agreement

On December 13, 2018, and as amended on December 23, 2019 and November 9, 2020, the Company entered into a credit agreement (the "2018 Credit Agreement") with a syndicate of banks, including Wells Fargo Bank, National Association as administrative agent for the banks (the "Syndicate of Banks"). The 2018 Credit Agreement included a term loan of \$90,000 (the "2018 Term Loan") and a revolving credit facility with borrowing capacity of up to \$35,000 ("2018 Revolving Credit Facility"). Both the 2018 Term Loan and the 2018 Revolving Credit Facility were due to mature on December 13, 2023. In connection with the issuance of the 2018 Credit Agreement, the Company incurred \$2,914 of debt issuance costs. The 2018 Credit Agreement was secured by the assets of the Company. Both the Term Loan and the Revolving Credit Facility carried an interest rate of LIBOR plus applicable margin, as determined by the Company's leverage ratios, and were subject to LIBOR succession provisions. On December 23, 2019 the 2018 Credit Agreement was amended to revise the definition of consolidated earnings before interest, taxes, depreciation, and amortization ("Consolidated EBITDA") to allow for certain additional adjustments, in relation to the debt covenants.

The Company recorded a loss on extinguishment of the 2018 Credit Agreement of \$2,317 to loss on extinguishment of debt in the accompanying condensed consolidated statement of operations and comprehensive (loss) income during the six months ended June 30, 2021, which consisted of expensing unamortized debt issuance costs.

#### PPP Loan

On May 11, 2020, the Company received loan proceeds in the amount of \$6,750 under the Paycheck Protection Program ("PPP") from MUFG Union Bank (the "PPP Loan"). The PPP, established as part of the Coronavirus aid, Relief and Economic Security Act ("CARES Act"), provided for loans to qualifying businesses for amounts up to 2.5 times of the average monthly payroll expenses of the qualifying business. The PPP Loan accrued interest at a rate of 1%. The PPP Loan and accrued interest were forgivable after eight or twenty-four weeks as long as the borrower used the proceeds for eligible purposes, including payroll, benefits, rent and utilities and maintains its payroll levels. The Company used the proceeds for purposes consistent with the PPP, and in 2021, received approval from MUFG Union Bank and the Small Business Administration for forgiveness of the full amount of its PPP Loan, inclusive of accrued interest of \$74. The Company recognized a gain on PPP Loan forgiveness of \$6,824 in the second quarter of 2021.

## Scheduled Debt Maturities

Scheduled maturities under the Company's 2021 Credit Agreement (excluding unamortized debt issuance costs of \$5,433) as of June 30, 2022 are as follows (in thousands):

## Year Ending December 31,

	-	
2022 (remaining 6 months)	\$	22,375
2023		5,500
2024		5,500
2025		5,500
2026		89,925
Total unpaid principal	\$	128,800

## **10. STOCK BASED COMPENSATION**

On January 26, 2021, the Company established a Stock Incentive Plan (the "Stock Plan"), under which stock options, stock awards, and restricted stock units ("Restricted Stock") of the Company may be granted to eligible employees, directors, and consultants. Under the Stock Plan, the Company is authorized to issue a maximum number of 1,500,000 shares of common stock. Incentive stock options must have an exercise price at or above the fair market value of the stock on the date of the grant. Stock options and Restricted Stock granted by the Company have service-based and performance-based vesting conditions.

The options vest over five years, with 25% of options vesting in four equal quarterly installments at the end of each three-month period through the first anniversary of the grant, and the remaining 75% vesting in a series of five equal annual installments over the five-year period measured from the grant date. The Restricted Stock vests in five equal annual installments at the end of each year, over the five-year period from the grant date. Award holders have a ten-year period to exercise the options before they expire. Notwithstanding achievement of the service-based condition, the options and Restricted Stock do not vest or become exercisable until a qualifying transaction is consummated prior to the expiration date. A qualifying transaction consists of either a change in control event or an underwritten initial public offering by the Company of its equity securities on a U.S. or foreign exchange.

The weighted average fair value per share of the Restricted Stock granted during the six months ended June 30, 2022 was \$63.59. The weighted average fair value per share of the awards granted during the six months ended June 30, 2021 was \$15.55 and \$38.86 for stock options and Restricted Stock, respectively. The unrecognized compensation cost was \$12,442 and \$9,523 for stock options and Restricted Stock, respectively, as of June 30, 2022 and \$12,442 and \$9,411 for stock options and Restricted Stock, respectively, as of December 31, 2021. Immediately prior to the consummation of the Business Combination, the qualifying transaction event became "probable" and previously unrecognized stock-based compensation expense was recognized at the time of close based on the requisite service period through that date.

Stock option activity for the six months ended June 30, 2022 was as follows:

	Number of Common Stock Options	Weighted Average Exercise Price	Weighted Average Remaining Contractual Life	Ir Va	ggregate ntrinsic alue (in ousands)
Outstanding as of January 1, 2022	800,000	\$ 41.10	9.1	\$	16,456
Granted	-	-	-		-
Exercised	-	-	-		-
Forfeited	-	-	-		-
Vested	-	-	-		-
Outstanding as of June 30, 2022	800,000	\$ 41.10	8.6	\$	21,672

Stock option activity for the six months ended June 30, 2021 was as follows:

	Number of Common Stock Options	Weighted Average Exercise Price	Weighted Average Remaining Contractual Life	Aggregate Intrinsic Value (in thousands)
Outstanding as of January 1, 2021	-	\$ -	-	\$ -
Granted	800,000	41.10	9.6	-
Exercised	-	-	-	-
Forfeited	-	-	-	-
Vested	-	-	-	-
Outstanding as of June 30, 2021	800,000	\$ 41.10	9.6	\$ (1,936)

Restricted Stock activity for the six months ended June 30, 2022 was as follows:

	Shares	A Gi Fa	Veighted Average rant Date air Value er Share
Outstanding as of January 1, 2022	243,307	\$	38.68
Granted	1,754	\$	63.59
Exercised	-		-
Forfeited	-		-
Vested	-		-
Outstanding as of June 30, 2022	245,061	\$	38.86

Restricted Stock activity for the six months ended June 30, 2021 was as follows:

	Shares	A Gra Fai	eighted verage ant Date ir Value er Share
Outstanding as of January 1, 2021	-		-
Granted	243,307	\$	38.68
Exercised	-		-
Forfeited	-		-
Vested	-		-
Outstanding as of June 30, 2021	243,307	\$	38.68

# **11. SHAREHOLDER'S EQUITY**

The Company's equity structure consists of a single class of common stock. On December 2, 2020 the Company amended and restated its Memorandum and Articles of Association, authorizing 25,000,000 shares at \$0.50 par value each. Each share of common stock is entitled to one vote. The Company did not hold any shares as treasury shares as of the periods presented in the accompanying condensed consolidated financial statements.

The Company may, at the discretion of its Directors, declare dividends and distributions out of the funds of the Company lawfully available therefor. Payments of dividends and distributions are limited to realized or unrealized profits of the Company. The Company did not pay any dividends in the six months ended June 30, 2022. For the six months ended June 30, 2021, the Company, through its wholly owned subsidiary, paid \$1,998 (approximately \$0.25 per share) in dividends to its shareholder.



## 12. NET (LOSS) INCOME PER SHARE

The following table sets forth the computation of basic and diluted net (loss) income using the treasury stock method for the six months ended June 30, 2022 and 2021 (in thousands, except for share and per share amounts):

	Six Months E	nded June 30,
	2022	2021
Net (loss) income	\$ (2,915)	\$ 12,946
Weighted-average number of shares outstanding – basic and diluted	8,000,002	8,000,002
Net (loss) income per share – basic and diluted	\$ (0.36)	\$ 1.62

The following table represents potential shares of common stock outstanding that were excluded from the computation of diluted net (loss) income per share of common stock as they are issuable contingent on the occurrence of a qualifying event, and for the periods presented, the necessary conditions have not been satisfied (see Note 10):

	Six Months E	Ended June 30,
	2022	2021
Stock options	800,000	800,000
Restricted Stock	245,061	243,307
Total	1,045,061	1,043,307

## 13. INCOME TAX (BENEFIT) EXPENSE

Income taxes are determined using an estimated annual effective tax rate applied against income, and then adjusted for the tax impacts of certain significant and discrete items. The table below sets forth information related to the Company's income tax (benefit) expense:

	 Six Months Ended June 30,					
	2022 2021 Cha			Change		
Income tax (benefit) expense	\$ (40)	\$	1,948	\$	(1,988)	
Effective tax rate	1.4%		13.1%		(11.7)%	

The Company, domiciled in the Cayman Islands, is subject to taxation in the U.S. and various states jurisdictions. ASC Topic 740, *Income Taxes* ("ASC 740") indicates that the federal statutory income tax rate of a foreign reporting entity be used when preparing the rate reconciliation disclosure. As such, the Company and its wholly owned subsidiaries use the statutory income tax rate in the Cayman Islands, which is 0%. The decrease in the effective tax rate for the six months ended June 30, 2022 when compared to the six months ended June 30, 2021, was primarily attributable to the change in pre-tax earnings and the change in valuation allowance recorded during the comparable periods. The Company's future effective tax rate may vary from the statutory tax rate due to the mix of earnings in tax jurisdictions with different statutory tax rates or due to changes in valuation allowance.

The Company files income tax returns in the U.S. federal jurisdiction and in various state and foreign jurisdictions. The Company remains subject to examination for federal and state income tax purposes for the tax years ending 2017 and forward. The Company does not anticipate a significant change in its uncertain tax benefits over the next 12 months. Management believes it is more likely than not that all significant tax positions taken to date would be sustained by the relevant taxing authorities.

## 14. RELATED PARTY TRANSACTIONS

There were no related party transactions during the six months ended June 30, 2022 and 2021.

### **15. COMMITMENTS AND CONTINGENCIES**

#### Legal Proceedings

From time to time, the Company may be a party to litigation and subject to claims incidental to its business. Although the results of litigation and claims cannot be predicted with certainty, the Company currently believes that the final outcome of these matters will not have a material adverse effect on its business. Regardless of the outcome, litigation can have an adverse impact on the Company because of judgment, defense and settlement costs, diversion of management resources, and other factors. At each reporting period, the Company evaluates whether or not a potential loss amount or a potential range of loss is probable and reasonably estimable, requiring recognition of a loss accrual, or whether the potential loss is reasonably possible, requiring potential disclosure. Legal fees are expensed as incurred.

### **Operating Lease Obligations**

The Company leases office space under four non-cancelable operating leases expiring between September 2023 and October 2032. Rent expense related to operating leases was \$796 and \$534 for the six months ended June 30, 2022 and 2021, respectively.

As of June 30, 2022, future minimum lease payments under all noncancelable operating leases with an initial lease term in excess of one year were as follows (in thousands):

### Year Ending December 31

	*	
2022 (remaining 6 months)	\$	811
2023		2,075
2024 2025		1,968
2025		2,012
2026		1,377
Thereafter		5,386
	\$	13,629

### **16. SUBSEQUENT EVENTS**

The Company has evaluated all subsequent events through August 11, 2022, the date these condensed consolidated financial statements were issued.

On July 27, 2022 the Company carved out and distributed the Note Receivable and its operations in the China Region to its shareholder, Cedarwalk, and completed the Business Combination with Waldencast as discussed in Note 1. Upon the completion of the Business Combination the outstanding balance of the 2021 Credit Agreement inclusive of accrued interest was settled.

\*\*\*\*\*

### INDEPENDENT AUDITOR'S REPORT

To the Members, Milk Makeup LLC:

## **Report on the Audit of the Financial Statements**

#### Opinion

We have audited the financial statements of Milk Makeup LLC (the "Company"), which comprise the balance sheets as of December 31, 2021 and 2020, and the related statements of operations and comprehensive loss, redeemable preferred units and members' equity and cash flows for the years then ended December 31, 2021, 2020 and 2019, and the related notes to financial statements.

In our opinion, the accompanying financial statements present fairly, in all material respects, the financial position of the Company as of December 31, 2021 and 2020, and the results of its operations and its cash flows for the years then ended in accordance with accounting principles generally accepted in the United States of America.

### **Basis of Opinion**

We conducted our audits in accordance with auditing standards generally accepted in the United States of America (GAAS). Our responsibilities under those standards are further described in the Auditor's Responsibilities for the Audit of the Financial Statements section of our report. We are required to be independent of the Company and to meet our other ethical responsibilities, in accordance with the relevant ethical requirements relating to our audits. We believe that the audit evidence we have obtained is sufficient and appropriate to provide a basis for our audit opinion.

#### **Responsibilities of Management for the Financial Statements**

Management is responsible for the preparation and fair presentation of the financial statements in accordance with accounting principles generally accepted in the United States of America, and for the design, implementation, and maintenance of internal control relevant to the preparation and fair presentation of financial statements that are free from material misstatement, whether due to fraud or error.

In preparing the financial statements, management is required to evaluate whether there are conditions or events, considered in the aggregate, that raise substantial doubt about the Company's ability to continue as a going concern for one year after the date that the financial statements are available to be issued.

## Auditor's Responsibilities for the Audit of the Financial Statements

Our objectives are to obtain reasonable assurance about whether the financial statements as a whole are free from material misstatement, whether due to fraud or error, and to issue an auditor's report that includes our opinion. Reasonable assurance is a high level of assurance but is not absolute assurance and therefore is not a guarantee that an audit conducted in accordance with GAAS will always detect a material misstatement when it exists. The risk of not detecting a material misstatement resulting from fraud is higher than for one resulting from error, as fraud may involve collusion, forgery, intentional omissions, misrepresentations, or the override of internal control. Misstatements are considered material if there is a substantial likelihood that, individually or in the aggregate, they would influence the judgment made by a reasonable user based on the financial statements.

In performing an audit in accordance with GAAS, we:

- Exercise professional judgment and maintain professional skepticism throughout the audit.
- Identify and assess the risks of material misstatement of the financial statements, whether due to fraud or error, and design and perform audit procedures
  responsive to those risks. Such procedures include examining, on a test basis, evidence regarding the amounts and disclosures in the financial statements.
- Obtain an understanding of internal control relevant to the audit in order to design audit procedures that are appropriate in the circumstances, but not for the
  purpose of expressing an opinion on the effectiveness of the Company's internal control. Accordingly, no such opinion is expressed.
- Evaluate the appropriateness of accounting policies used and the reasonableness of significant accounting estimates made by management, as well as evaluate the overall presentation of the financial statements.
- Conclude whether, in our judgment, there are conditions or events, considered in the aggregate, that raise substantial doubt about the Company's ability to continue as a going concern for a reasonable period of time.

We are required to communicate with those charged with governance regarding, among other matters, the planned scope and timing of the audit, significant audit findings, and certain internal control-related matters that we identified during the audit.

/s/ WithumSmith+Brown, P.C.

WithumSmith+Brown, P.C.

New York, NY April 12, 2022

## Statements of Operations and Comprehensive Loss

	Year ended December 31,						
(In thousands)		2021		2020		2019	
Net sales	\$	47,076	\$	39,515	\$	50,811	
Cost of goods sold (exclusive of depreciation and amortization)		21,781		23,450		23,379	
Selling, general and administrative expenses		30,764		26,559		33,567	
Depreciation and amortization		1,975		1,746		2,536	
Operating loss		(7,444)		(12,240)		(8,671)	
Interest expense, net		18		301		1,369	
Other expense, net		385		393		918	
Loss before provision for income taxes		(7,847)		(12,934)		(10,958)	
Income tax provision				—		—	
Net loss	\$	(7,847)	\$	(12,934)	\$	(10,958)	
Comprehensive loss	\$	(7,847)	\$	(12,934)	\$	(10,958)	

The accompanying notes are an integral part of the financial statements.

## **Balance Sheets**

		Decem	ber 31	,
(In thousands, except share data)		2021		2020
ASSETS				
Current assets				
Cash	\$	4,417	\$	7,207
Accounts receivable, net		1,802		5,529
Inventories		21,428		16,385
Prepaid expenses and other current assets		610		488
Prepaid supplier		1,051		1,039
Total current assets		29,308		30,648
Property, plant and equipment, net		4,970		5,492
Intangible assets, net				14
Due from officers		774		760
Total assets	\$	35,052	\$	36,914
LIABILITIES, REDEEMABLE PREFERRED UNITS, AND MEMBERS' EQUITY				
Current liabilities				
Accounts payable	\$	6,477	\$	3,697
Tenant allowance liability – current		132	_	132
Accrued expenses and other current liabilities		6,735		3,624
Total current liabilities		13,344		7,453
Warrant liabilities		121		99
Deferred rent – non-current		1,063		936
Tenant allowance liability – non-current		1,044	_	1,176
Total liabilities		15,572	_	9,664
COMMITMENTS AND CONTINGENCIES				
Redeemable Series A Preferred units, 3,843,750 units authorized, issued and outstanding as of December 31, 2021 and 2020		23,601		15,375
Redeemable Series B Preferred units, 2,272,727 units authorized, issued and outstanding as of December 31, 2021 and 2020		14,136		10,000
Redeemable Series C Preferred units, 3,515,352 units authorized as of December 31, 2021 and 2020, and 3,505,055 issued				
and outstanding as of December 31, 2021 and 2020		34,210		21,276
Redeemable Series D Preferred units, 1,904,208 units authorized as of December 31, 2021 and 2020, and 1,898,069 units				
issued and outstanding as of December 31, 2021 and 2020		27,335		20,330
Members' Equity:				
Common units, 23,086,766 units authorized as of December 31, 2021 and 2020, and 10,000,000 units issued and outstanding as of December 31, 2021 and 2020				12,647
Members' equity		(79,802)		(52,378)
Total members' equity	_	(79,802)	_	(39,731)
TOTAL LIABILITIES, REDEEMABLE PREFERRED UNITS, AND MEMBERS' EQUITY	\$	35,052	\$	36,914
	*	00,002	-	- 3,9 1 1

The accompanying notes are an integral part of the financial statements.

## Statements of Redeemable Preferred Units and Members' Equity

(In thousands, except	Redeen Serie Preferre	s A	Redeer Serie Preferre	es B	Redeen Serie Preferre	s C	Redeer Serie Preferre	s D	Common	ı Units	Members	Total Members'
share data)	Units	Amount	Units	Amount	Units	Amount	Units	Amount	Units	Amount	Equity	Equity
Balance as of December 31, 2018			2,272,727					<b>\$</b> —				\$ (15,712)
Issuance of Redeemable Series C Preferred Units		_	_	_	3,505,055	21,276	_	_	_	_	_	_
Issuance of Redeemable Series D Preferred Units	_	_	_	_	_	_	915,751	10,000	_	_	_	_
Change in redemption value of Redeemable Preferred Units	_	(115)								115	_	115
Equity based compensation expense	_		_	_	_	_	_	_	_		239	239
Net loss			_				_				(10,958)	(10,958)
Balance as of											(10,550)	(10,950)
December 31, 2019	3,843,750	15,375	2,272,727	10,000	3,505,055	21,276	915,751	10,000	10,000,000	12,977	(39,292)	(26,315)
Issuance of Redeemable Series D Preferred Units				_		_	982,318	10,000	_	_	_	_
Change in redemption value of Redeemable							,,,,,,,,,,,,,,,,,,,,,,,,,,,,,,,,,,,,,,,	10,000				
Preferred Units	_	—			—			330		(330)	—	(330)
Equity based compensation											(150)	(1.50)
expense									_		(152)	
Net loss											(12,934)	(12,934)
Balance as of December 31, 2020	2 942 750	15 275	2 272 727	10 000	3,505,055	21 276	1,898,069	20,330	10,000,000	12,647	(52,378)	(20 721)
Change in redemption value of Redeemable	3,843,750	15,575	2,272,727	10,000	3,303,033	21,270	1,090,009	20,330	10,000,000	12,047	(52,578)	(39,731)
Preferred Units	_	8,226	_	4,136	_	12,934	_	7,005		(12,647)	(19,654)	(32,301)
Equity based compensation												
expense	_	_		_	_	_		_	—	_	77	77
Net loss											(7,847)	(7,847)
Balance as of December 31,												
2021	3,843,750	\$ 23,601	2,272,727	\$ 14,136	3,505,055	\$ 34,210	1,898,069	\$ 27,335	10,000,000	<u>\$                                    </u>	\$ (79,802)	\$ (79,802)

The accompanying notes are an integral part of the financial statements.

## **Statements of Cash Flows**

	Year ended December 31,						
(In thousands)	 2021		2020		2019		
Cash flows from operating activities:							
Net loss	\$ (7,847)	\$	(12,934)	\$	(10,958)		
Adjustments to reconcile net loss to net cash used in operating activities:							
Depreciation and amortization	1,975		1,746		2,536		
Non-cash interest (income) expense	8		(24)		1,370		
Loss on disposal of assets	166		44		42		
Equity-based compensation	77		(152)		239		
Change in operating assets and liabilities:							
Accounts receivable, net	3,727		(627)		(3,231)		
Inventories	(5,043)		11,539		(16,509)		
Prepaid expenses and other current assets	(134)		2,360		(2,992)		
Accounts payable	2,225		(5,737)		3,797		
Other assets and liabilities	 3,106		(909)		5,582		
Net cash used in operating activities	 (1,740)		(4,694)		(20,124)		
Cash flows from investing activities:							
Purchases of property, plant, and equipment	(1,050)		(5,851)		(896)		
Due from officers	 		(150)		(210)		
Net cash used in investing activities	(1,050)		(6,001)	_	(1,106)		
Cash flows from financing activities:							
Contributions from members			10,000		25,000		
Net cash provided by financing activities		-	10,000	_	25,000		
Net (decrease) increase in cash	(2,790)		(695)		3,770		
Cash at beginning of year	7,207		7,902		4,132		
Cash at end of year	\$ 4,417	\$	7,207	\$	7,902		
Supplemental disclosure of cash flow information:		_		_			
Cash paid during the year for interest	\$ 11	\$	324	\$	_		
Supplemental disclosures of non-cash investing and financing activities							
Purchases of property, plant and equipment in accounts payable	\$ 555	\$	237	\$	588		
Conversion of convertible promissory note into Redeemable Series C Preferred Units	\$ _	\$	_	\$	5,021		

The accompanying notes are an integral part of the financial statements.

## Milk Makeup LLC Notes to Financial Statements

### 1. DESCRIPTION OF BUSINESS

Milk Makeup LLC (the "Company") develops and sells cosmetics, skin care and other beauty products.

The Company was organized as a Limited Liability Company (LLC) under the provisions of the Delaware Limited Liability Company Act in 2014 and commenced operations in 2015. The term of the Company shall continue until terminated in accordance with the provisions of the law. Members' personal liability for debts is generally limited similar to stockholders' liability for corporate debts.

On November 15, 2021, Waldencast Acquisition Corp. ("Waldencast"), a special purpose acquisition company ("SPAC"), entered into an Agreement and Plan of Merger (the "Obagi Merger Agreement") with Obagi Global Holdings Limited ("Obagi") and an Equity Purchase Agreement (the "Milk Equity Purchase Agreement") with the Company in transactions contemplated by the agreements (the "Business Combinations"), resulting in the Company becoming a subsidiary of the combined company, subject to the satisfaction or waiver of the conditions to closing of the transactions contemplated by the agreements.

### 2. SUMMARY OF SIGNIFICANT ACCOUNTING POLICIES

### **Basis of Presentation**

The Company's financial statements are presented in U.S. dollars in accordance with accounting principles generally accepted in the United States of America ("U.S. GAAP").

### Use of Estimates

The preparation of financial statements in conformity with U.S. GAAP requires management to make estimates and assumptions in determining the reported amounts of assets and liabilities and disclosure of contingent assets and liabilities at the date of the financial statements and the reported amounts of revenues and expenses during the reporting period. These estimates include the allowance for doubtful accounts, the reserve for inventory obsolescence, and depreciation. As future events and their effects cannot be determined with precision, actual results could differ from those estimates and assumptions. Significant changes, if any, in those estimates and assumptions resulting from continuing changes in the economic environment will be reflected in the financial statements in future periods.

### Accounts Receivable

Accounts receivable, net is stated net of the allowance for doubtful accounts. Payment terms are short-term in nature and are generally less than one year.

Receivables are unsecured and are stated at the amount management expects to collect from outstanding balances with a majority due under normal trade terms requiring payment within 30 days from the invoice date. Customer account balances considered delinquent are evaluated on a case-by-case basis. Unpaid accounts receivable do not bear interest. Accounts receivable are stated at the amount billed to the customer. Payments of accounts receivable are allocated to the specific invoices identified on the customer's remittance advice or to the customer's account, if unspecified, until an invoice can be determined by the customer.

Management provides for probable uncollectible amounts through a charge to earnings and a credit to a valuation allowance based on its assessment of the current status of individual accounts. This assessment is done on a case-by-case basis as considered necessary. Balances that are still outstanding after management has used reasonable collection efforts are written off through a charge to the valuation allowance and a credit to trade accounts receivable. The Company did not have any allowance for doubtful accounts for 2021 and 2020.

### Inventories

Inventories are stated at the lower of cost or net realizable value, based on the average cost method. Included in inventories is an inventory reserve, which represents the difference between the cost of the inventories and its estimated realizable value. This reserve is calculated using an estimated obsolescence and excess percentage applied to the inventories based on age and historical results. In addition, and as necessary, specific reserves for future known or anticipated events may be established.



During the years ended December 31, 2021 and 2020, the Company identified obsolescence of non-finished goods, specifically manufacturing components, labels, etc. The total charges during the years ended December 31, 2021 and 2020 as a result of this review was \$511 thousand and \$1,970, respectively, including destruction of inventories, destruction fees, adjustments to manufacturer and warehouse reports, and old inventory liability and prepaid deposit write offs. The Company records inventory write-offs as a charge to Cost of Goods Sold ("COGS"). During the year ended December 31, 2019, the Company did not record any inventory write-offs.

### **Prepaid Supplier**

Prepaid supplier consists of down payments made by the Company on manufacturing purchase orders and are stated at the amount paid. Prepaid supplier is relieved when the inventory related to the manufacturing purchase order, for which a down payment was made, is received by the Company. As of December 31, 2021 and 2020, respectively, prepaid supplier deposits to amounted to \$1,051 thousand and \$1,039 thousand.

### Property, Plant and Equipment, net

Property, plant and equipment is stated at cost less accumulated depreciation or amortization. Leasehold improvements are amortized on a straight-line basis over the shorter of the lease term or the useful lives of the assets. The cost for maintenance and repairs is expensed as incurred. Property, plant and equipment that is disposed of through sale, trade-in, or scrapping is written off and any gain or loss on the transaction, net of costs to dispose, is recorded in Selling, general and administrative expense. Depreciation is computed using straight line method over the estimated useful lives of the respective assets:

Description	Estimated Useful Lives
Furniture and fixtures	7
Equipment	3-7
Computers	5
Leasehold improvements	Shorter of estimated
	useful life or lease
	term

### Intangible Assets, net

Intangible assets with finite lives, are tested for recoverability whenever events or changes in circumstances indicate that their carrying amount may not be recoverable. When such events or changes in circumstances occur, a recoverability test is performed comparing projected undiscounted cash flows from the use and eventual disposition of an asset or asset group to its carrying value. If the projected undiscounted cash flows are less than the carrying value, an impairment charge would be recorded for the excess of the carrying value over the fair value. The Company estimates fair value based on the best information available, including discounted cash flows and/or the use of third-party valuations. There was no impairment adjustment in 2021, 2020, or 2019.

Intangible assets with finite lives consist of internal use software and other intangibles. Amortization is computed using straight line method over the useful lives of the respective assets:

	Estimated Useful
Description	Lives
Internal use software	3-5
Other intangible assets	3

## **Revenue Recognition**

The Company adopted the new revenue accounting standard, Accounting Standards Codification (ASC 606), under the modified retrospective method to all contracts as of January 1, 2019. There was no significant impact on the Company's results of operations or financial condition upon adoption of the new standard.

The Company generates revenue from the sale of cosmetics to retailers, including off-price retailers, and sales direct to consumer ("DTC") via the company's website. For the years ended December 31, 2021, 2020, and 2019, the Company derived 93%, 89%, and 93%, respectively, of its gross revenue from sales to retailers, with the remainder attributed to DTC sales.



The Company's revenue contracts represent a single performance obligation to sell its products to its customers. The Company recognizes revenue at a point in time upon transfer of control, including passage of title to the customer and transfer of risk of loss related to the products, in an amount that reflects the consideration the Company expects to be entitled to.

For sales to retailers, transfer of control generally passes upon the pickup of goods by the retailer from the Company's distribution center, unless the Company is responsible for shipping the goods, in which case transfer of control passes upon delivery to the retailer. For DTC sales, the Company charges credit cards in advance of shipment. Transfer of control passes upon delivery to the customer.

For sales to retailers, the Company collects cash generally in 15 to 45 days depending on the retailer. The Company has not experienced issues with collectability. For DTC sales, the Company collects cash in advance of shipment. Sales taxes imposed on DTC sales are recorded as a sales tax liability on the Balance Sheet and do not impact Net revenue.

In measuring revenue and determining the consideration the Company is entitled to as part of a contract with a customer, the Company takes into account the related elements of variable consideration. Such elements of variable consideration include product returns and sales incentives, such as volume rebates and discounts, markdowns, margin adjustments and early-payment discounts. For the sale of goods with a right of return, the Company only recognizes revenue for the consideration it expects to be entitled to and records a sales return reserve based on prior history, known events, and projections on sales in the current period. The Company estimates sales incentives and other variable consideration using the most likely amount method and records a reserve when control of the related product is transferred to the customer. Under this method, certain forms of variable consideration are based on expected sell-through results, which requires subjective estimates. These estimates are supported by historical results as well as specific facts and circumstances related to the current period. A reserve for expected returns or sales incentives is presented as part of Accrued expenses and other current liabilities on the balance sheet. The reserve is trued up for actual results on an ongoing basis. The Company recorded a reserve for sales returns and damages of approximately \$4,726 thousand and \$1,926 thousand as of December 31, 2021 and 2020, respectively.

The Company's contract assets consist of accounts receivable, net. The Company's contract liabilities consist of cash collections from its customers prior to the delivery of products purchased for DTC sales. These contract liabilities have not been material to the Company's financial statements. Accounts receivable decreased in 2021 primarily due to the Company's strong efforts in collecting past due balances. Accounts receivable increased in 2020 primarily due to sales to new customers toward the end of 2020 that remained outstanding as of December 31, 2020.

	Accounts Receivable, Net					Contract Liabilities			
(In thousands)	2021		2020		2021		2020		
Beginning of year	\$	5,529	\$	4,902	\$	129	\$	61	
End of year	\$	1,802	\$	5,529	\$	274	\$	129	

### Cost of Goods Sold

Cost of goods sold includes the aggregate costs to manufacture products, including the amounts invoice by third-party contract manufacturers for finished goods, as well as costs related to inbound freight to distribution center and overhead. Cost of goods sold also includes the effect of changes in the balance of reserves for excess and obsolete inventory.

## Shipping and Handling Expenses

Outbound shipping and handling expenses, along with product processing fees, are included in selling expenses. Such amounts aggregated to approximately \$2,326 thousand, \$2,761 thousand, and \$2,567 thousand for the years ended December 31, 2021, 2020, and 2019, respectively.

### Advertising Expenses

Advertising expenses aggregated approximately \$4,142 thousand, \$2,572 thousand, and \$2,534 thousand for the years ended December 31, 2021, 2020, and 2019, respectively, are recorded in Selling, general and administrative expenses in the accompanying statements of operations and comprehensive loss and are expensed as incurred.

### **Research and development**

Research and development costs of \$139 thousand, \$148 thousand, and \$97 thousand during the years ended December 31, 2021, 2020, and 2019, respectively, are recorded in Selling, general and administrative expenses in the accompanying statements of operations and comprehensive loss and are expensed as incurred.

### Income Taxes

The Company accounts for income taxes under the asset and liability method, which requires the recognition of deferred tax assets (DTA) and deferred tax liabilities (DTL) for the expected future tax consequences of events that have been included in the financial statements. Under this method, the Company determined DTAs and DTLs on the basis of the differences between the financial statement and tax bases of assets and liabilities by using enacted tax rates in effect for the year in which the differences are expected to reverse. The effect of a change in tax rates on DTAs and DTLs is recognized in income in the period that includes the enactment date.

The Company recognizes DTAs to the extent the Company believes that these assets are more likely than not to be realized. In making such a determination, we consider all available positive and negative evidence, including future reversals of existing taxable temporary differences, projected future taxable income, taxplanning strategies, carryback potential if permitted under the tax law, and results of recent operations. If the Company determines that we would be able to realize the DTAs in the future in excess of their net recorded amount, the Company would make an adjustment to the DTA valuation allowance, which would reduce the provision for income taxes.

The Company records uncertain tax positions in accordance with ASC 740 on the basis of a two-step process in which (1) we determine whether it is more likely than not that the tax positions will be sustained on the basis of the technical merits of the position and (2) for those tax positions that meet the more-likely-than-not recognition threshold, the Company recognizes the largest amount of tax benefit that is more than 50 percent likely to be realized upon ultimate settlement with the related tax authority. The Company recognizes interest and penalties related to UTBs in tax expense.

### Fair Value of Financial Instruments

The Company accounts for financial instruments in accordance with the ASC 820 — Fair Value Measurements and Disclosures, which provides a framework for measuring fair value and expands required disclosure about fair value measurements of assets and liabilities. ASC 820 defines fair value as the price that would be received for an asset or paid to transfer a liability in the principal or most advantageous market for the asset or liability in an orderly transaction between market participants on the measurement date. The Company applies fair value accounting for all financial assets and liabilities that are recognized or disclosed at fair value in the financial statements on a recurring basis. The topic also establishes a hierarchy for grouping these assets and liabilities based upon the lowest level of input that is significant to the fair value measurement. The definition of each input is described below:

- Level 1: Inputs based on quoted market prices for identical assets or liabilities in active markets at the measurement date.
- Level 2: Observable inputs other than quoted prices included in Level 1, such as quoted prices for similar assets and liabilities in active markets; quoted prices for identical or similar assets and liabilities in markets that are not active; or other inputs that are observable or can be corroborated by observable market data.
- Level 3: Inputs reflect management's best estimate of what market participants would use in pricing the asset or liability at the measurement date. The inputs
  are unobservable in the market and significant to the instrument's valuation.

As of December 31, 2021, and 2020, cash consisted of commercial bank account balances, Paypal balances, cash clearing and petty cash balance. Other financial assets and liabilities including accounts receivable, accounts payable, accrued liabilities, and advances on credit facility are carried at cost which approximates fair value because of the short-term nature of these instruments.

### Concentrations

Sales directly to Sephora accounts for approximately 69%, 56% and 78% of gross revenue and sales indirectly to Sephora through major retailer distribution arrangements accounts for approximately 14%, 7% and 10% of gross revenue during the year ended December 31, 2021, 2020, and 2019, respectively. Accounts receivable related to this same customer amounted to approximately 27% and 47% of accounts receivable at December 31, 2021 and 2020, respectively. In addition, sales to one other customer accounted for approximately 7%, 7%, and 10% of gross revenue for the years ended December 31, 2021, 2020, and 2019, respectively. Accounts receivable related to this other customer amounted to approximately 51% of accounts receivable at December 31, 2021 and was in a credit balance at December 31, 2020, due to an overpayment in 2020, for which the balance was subsequently reclassified to liabilities.

Purchases of inventory from seven manufacturers accounted for approximately 70%, 77%, and 67% of total inventory receipts during the year ended December 31, 2021, 2020, and 2019, respectively. Accounts payable related to these same manufacturers amounted to approximately 24% and 44% of accounts payable as of December 31, 2021 and 2020, respectively. There are no other concentration risks in expenditures during the year ended December 31, 2021 or in accounts payable as of December 31, 2021.

The Company imports a substantial portion of its purchases from suppliers in other countries. Although there are a number of suppliers who could provide the Company's products, a change in suppliers could cause a delay in purchasing and loss of sales, which could adversely affect operating results. These suppliers are subject to various political, economic, and other risks and uncertainties inherent in the countries in which they operate.

The Company maintains its cash in two commercial banks. The amounts held in this account may, at times, exceed federally insured limits. The Company believes there is no significant risk with respect to these deposits. The amount in excess as of December 31, 2021 and 2020 was approximately \$3,917 thousand and \$6,800 thousand, respectively.

#### **Equity Based Compensation**

The Company measures and recognizes the cost of employee services received in exchange for an award of equity instruments. Equity-based compensation expenses are measured at the grant date, based on the fair value of the award, and recognized on a straight-line basis over the requisite service period. The Company has elected to account for its graded vesting options on a straight-line basis over the requisite service period for the entire award. Awards granted to non-employees are accounted for in accordance with the pronouncement addressing equity-based compensation issued to non-employees. The Company elected to account for forfeitures as they occur and to utilize the practical expedient to estimate the expected term of all awards.

### Liquidity

During the year ended December 31, 2021, the Company incurred a net loss of approximately \$7,847 thousand and had cash used in operating activities of approximately \$1,740 thousand. To address future liquidity, the Company has a line of credit financing agreement and additional equity financing in 2020 (see Notes 6 and 7). The novel coronavirus (COVID-19), that was declared a global pandemic, had a direct impact on Company's operations and financial performance in 2021 and 2020. Management took immediate action to secure financing and increased the Company's cash position in response to these events. Management has concluded that as of the financial statement issuance date, the combination of these financing vehicles and the return to sales growth in 2022 will provide enough liquidity for a period not less than one year from the date the financial statements were available to be issued. However, the extent to which COVID-19 impacts the Company's operations and financial performance depends on future developments that are uncertain and unpredictable, including the duration and spread of the pandemic.

### **Recently Adopted Accounting Pronouncements**

No new accounting pronouncement have been recently issued or newly effective which would have or be expected to have a material impact on the Company's financial statements.

### **Recently Issued and Not Yet Adopted Accounting Pronouncements**

In June 2016, the Financial Accounting Standards Board (FASB) issued ASU 2016-13, *Financial Instruments* — *Credit Losses: Measurement of Credit Losses on Financial Instruments*, and subsequent related amendments, which requires the use of a new current expected credit loss ("CECL") model in estimating allowances for doubtful accounts with respect to accounts receivable, and notes receivable. Receivables from revenue transactions, or trade receivables, are recognized when the corresponding revenue is recognized under ASC 606, Revenue from Contracts with Customers. The CECL model requires that the Company estimate its lifetime expected credit loss with respect to these receivables and records allowances when deducted from the balance of the receivables, which represent the estimated net amounts expected to be collected. Given the generally short-term nature of trade receivables, the Company does not expect to apply a discounted cash flow methodology. However, the Company will consider whether historical loss rates are consistent with expectations of forward-looking estimates for its trade receivables. This ASU (collectively "ASC 326") is effective for fiscal years beginning after December 15, 2023, and interim periods within those fiscal years. The Company is in the process of evaluating the effects of adopting this ASU on its financial statements.

In February 2016, the FASB issued ASU 2016-02, *Leases (ASC 842)*, which requires lessees to recognize a right-of-use asset and lease liability for all leases with terms of more than 12 months. Recognition, measurement and presentation of expenses will depend on classification as finance or operating lease. ASU 2016-02 will be effective for fiscal years beginning after December 15, 2020. On April 8, 2020, the F

ASB, *pursuant to ASU 2020-05*, voted to defer the effective date for ASC 842 for one year. For private companies, the leasing standard will be effective for fiscal years beginning after December 15, 2021, and interim periods within fiscal years beginning after December 15, 2022. Early adoption is permitted.

The Company expects to adopt the new standard on January 1, 2022 in connection with the issuance of the annual financial statements for the year ended December 31, 2022 using the modified retrospective approach. Therefore, upon adoption, the Company will recognize and measure leases without revising comparative period information or disclosures.

The Company plans to implement the transition package of three practical expedients permitted within the standard, which allows companies not to reassess whether agreements contain leases, the classification of leases, and the capitalization of initial direct costs. The Company will make an accounting policy election to recognize lease expense for leases with a term of 12 months or less on a straight-line basis over the lease term and will not recognize any right-of-use assets or lease liabilities for those leases.

The Company expects the standard to result in a material increase in long-term assets and long-term liabilities related to operating leases currently not recorded on the balance sheet. The Company is currently completing its implementation efforts and is continuing to evaluate other possible impacts of the adoption of this standard on its financial statements and related disclosures.

### Reclassifications

Certain reclassifications have been made to the financial statements that affected the presentation on the balance sheets as of December 31, 2021 and 2020, and statements of operations and comprehensive loss for the years ended 2021, 2020 and 2019. These reclassifications included amounts previously presented within Accrued bonuses and Other current liabilities line items that are now combined and presented in Accrued expenses and other current liabilities on the balance sheets as of December 31, 2021 and 2020, amounts related to the sales returns and damages allowance previously presented as contra-assets within Accounts receivable, net that are reclassified to Accrued expenses and other current liabilities on the balance sheets as of December 31, 2021 and 2020, amounts receivable, net that are reclassified to Accrued expenses and other current liabilities on the balance sheets as of December 31, 2021 and 2020, amounts receivable, net that are reclassified to Cost of goods sold on the statement of operations for the year ended December 31, 2020, and Depreciation and Amortization amounts that are reclassified from non-operating expense to operating expense on the statements of operations and comprehensive loss for the years ended December 31, 2020 and 2019.

## 3. INVENTORIES

Inventory is comprised of the following:

	As of December 31,						
(In thousands)	2021	2020					
Components	\$ 6,149	\$ 4,704					
Finished goods	15,619	12,451					
	21,768	17,155					
Less: Inventory reserve	340	770					
Total inventories	\$ 21,428	\$ 16,385					

## 4. PROPERTY, PLANT AND EQUIPMENT, NET

Property, plant and equipment are comprised of the following:

		er 31,		
(In thousands)		2021		2020
Furniture and fixtures	\$	197	\$	206
Equipment		5,578		4,724
Computers		297		255
Leasehold improvements		1,984		1,925
Construction in progress		342		—
Property, plant and equipment, gross		8,398		7,110
Less: accumulated depreciation		3,428		1,618
Property, plant and equipment, net	\$	4,970	\$	5,492

Depreciation expense of property, plant and equipment totaled \$1,961 thousand, \$1,451 thousand and \$2,152 thousand for the year ended December 31, 2021, 2020, and 2019, respectively. Equipment predominantly includes retailer makeup gondolas. In 2019, it was determined that a majority of the US gondolas would be replaced with new gondolas in early 2020. As a result, depreciation in the amount of \$1,136 thousand was accelerated in 2019 to reflect the new useful life of the gondolas. In 2020, the fully depreciated assets were written off after they were replaced by the new gondolas, which were capitalized to Equipment. In 2021, the gondolas that were instated in 2020 were written-off and replaced with larger gondolas that could hold more products. Loss on disposal of old gondolas totaled \$166 thousand, \$44 thousand and \$42 thousand for the year ended on December 31, 2021, 2020, and 2019, respectively.

### 5. INTANGIBLE ASSETS, NET

The following table presents the Company's intangible assets and the related amortization:

	December 31, 2021					December 31, 2020						
(In thousands)	Carı	oss rying ount		imulated rtization		Net		Gross Carrying Amount		imulated ortization		Net
Internal use software	\$	1,180	\$	1,180	\$	_	\$	1,180	\$	1,166	\$	14
Total	\$	1,180	\$	1,180	\$		\$	1,180	\$	1,166	\$	14

Amortization expense was \$14 thousand, \$295 thousand, and \$384 thousand for the years ended December 31, 2021, 2020, and 2019, respectively. As of December 31, 2021, all intangible assets subject to amortization were fully amortized.

The Company evaluates the recoverability of identifiable intangible assets whenever events or changes in circumstances indicate that an intangible asset's carrying amount may not be recoverable. The evaluation of asset impairment requires the Company to make assumptions about future cash flows over the life of the asset being evaluated. These assumptions require significant judgment and actual results may differ from assumed and estimated amounts. During the years ended December 31, 2021, 2020, and 2019, no impairment loss was recognized.

## 6. ACCRUED EXPENSES AND OTHER CURRENT LIABILITIES

Accrued expenses and other current liabilities consist of the following:

	 As of December 31,				
(In thousands)	 2021		2020		
Accrued sales returns and damages	\$ 4,726	\$	1,926		
Accrued bonuses	1,350		657		
Accrued payroll and other non-income taxes	296		288		
Deferred revenue	274		548		
Others	89		205		
Accrued expenses and other current liabilities	\$ 6,735	\$	3,624		



### 7. DEBT

#### **Convertible Promissory Note**

During 2018, the Company entered into a secured convertible promissory note in the amount of \$5,000 thousand (the "Note"). The Note bore interest at a rate of 2.76% per annum and had a maturity date on the earlier of (i) March 31, 2019, or (ii) an event of default. It contained an automatic equity settlement following a qualified financing, as defined in the Note Agreement, such that settlement would occur at 80% of the price per unit in the qualified financing. In such case, settlement would also occur at 80% of the price per unit in that subsequent financing. The Note also contained a fixed price conversion such that the holder may elect to receive Redeemable Series B Preferred Units at a price per share of \$4.40. The Note may also be settled in cash following a sale of the Company. In such case, the Note would be settled at two times the entire unpaid principal of the Note, together with any accrued and unpaid interest. The Note was collateralized by all inventory assets and open accounts receivables. The Company identified embedded derivatives related to the above-described variable equity settlements and the redemption following the sale of the Company. Upon the closing of the Redeemable Series C Preferred Units. At the time of the conversion, the outstanding principal amount and all accrued interest on the convertible note amounted to \$5,021 thousand. During the year ended December 31, 2019 the Company recognized approximately \$1,276 thousand of non-cash interest expense related to the above-described embedded derivatives were derecognized. The change in fair value of the embedded derivatives during the year ended December 31, 2019 was not material.

### Line of Credit

In October 2019, the Company entered into a Loan and Security Agreement, which provided the Company with a line of credit that would mature on April 10, 2021. The Company may borrow advances in an aggregate outstanding amount not to exceed the lesser of \$12,500 thousand or the gross profit borrowing base, in each case inclusive of any amounts reserved under the Ancillary Services Sublimit as defined in the Loan and Security Agreement. Advances under the line of credit bore interest on the outstanding daily balance at a variable rate equal to or greater of 0.50% above the Prime Rate then in effect or 6.00%.

In May 2020, the Company amended its Loan and Security Agreement (the "First Amendment") to adjust the amount of advances that the Company may borrow to the lesser of \$8,000 thousand or the gross profit borrowing base, in each case inclusive of any amounts reserved under the Ancillary Services Sublimit as defined in the First Amendment.

In November 2020 and February 2021, the Company amended its Loan and Security Agreement and previous amendment (the "Second Amendment" and the "Third Amendment" respectively) to revise the minimum EBITDA target for each reporting period under the financial covenant.

In April 2021, the Company amended its Loan and Security Agreement and previous amendments (the "Fourth Amendment"). The Fourth Amendment extended the maturity date through April 10, 2022. The Company may borrow advances under a revolving line based on inventory in an aggregate outstanding principal amount not to exceed the lesser of \$8,000 thousand or the inventory borrowing base, as defined in the Fourth Amendment, and in each case inclusive of any amounts reserved under the Ancillary Services Sublimit. The Company may also borrow advances under a revolving line based on accounts receivable in an aggregate outstanding principal amount not to exceed the lesser of \$5,000 thousand or the accounts receivable borrowing base, as defined in the Fourth Amendment. The Company may borrow advances in an aggregate outstanding amount, under both the inventory revolving line and the accounts receivable revolving line, not to exceed \$8,000 thousand. Advances under the inventory revolving line of the Fourth Amendment bore interest at a variable annual rate equal to the greater of 0.50%. Advances under the accounts receivable revolving line of the Fourth Amendment bore interest at a variable annual rate equal to the greater of 0.5% above the Prime Rate then in effect or 6.00%.

In November 2021, the Company amended its Loan and Security Agreement and previous amendments (the "Fifth Amendment") to adjust the limit of amount that can be held in other bank accounts to \$1,500 thousand.

In March 2022, the Company amended its Loan and Security Agreement and previous amendments (the "Sixth Amendment"). The Sixth Amendment extended the maturity date through April 10, 2023. The Company may borrow advances under a revolving line based on inventory in an aggregate outstanding principal amount not to exceed the lesser of \$15,000 thousand or the inventory borrowing base, as defined in the Sixth Amendment, and in each case inclusive of any amounts reserved under the Ancillary Services Sublimit. The Company may also borrow advances under a revolving line based on accounts receivable in an aggregate outstanding principal amount not to exceed the lesser of \$8,000 thousand or the accounts receivable borrowing base, as defined in the Sixth Amendment. The Company may borrow advances in an aggregate outstanding amount, under both the inventory revolving line and the accounts receivable revolving line, not to exceed \$15,000 thousand. Advances under the inventory revolving line of the Sixth Amendment bear interest at a variable annual rate equal to the greater of 0.50%. Advances under the accounts receivable revolving line of the Sixth Amendment bear interest at a variable annual rate equal to the greater of 0.25% above the Prime Rate then in effect or 4.50%.

As of December 31, 2021, and 2020, the Company did not have any outstanding borrowings under the line of credit. For the year ended December 31, 2021, 2020, and 2019, respectively, the Company incurred \$0 thousand, \$49 thousand, and \$0 thousand in interest on outstanding borrowings.

The line of credit is subject to certain financial and restrictive covenants, including but not limited to, minimum monthly EBITDA amounts, limitations on incurrence of indebtedness and liens, restrictions on affiliate transactions, restrictions on the sale or other disposition of collateral, and maintaining cash in other bank accounts.

### 8. REDEEMABLE PREFERRED UNITS AND MEMBERS' EQUITY

The Company's operating agreement as amended states:

- The Founding Member (as defined) acquired 10,000,000 Common Units for all contributions and considerations through December 31, 2016. The Founding
  Member converted \$1,276 thousand of due to affiliates to contributions to the Company during the year ended December 31, 2017.
- \$10,000 thousand was contributed for the purchase of 2,500,000 authorized Redeemable Series A Preferred Units with the purchaser being admitted as a
  member (Preferred Member #1) in 2016. Preferred Member #1 contributed \$2,875 thousand for an additional 718,750 Redeemable Series A Preferred Units
  and the Founding Member contributed \$2,500 thousand for 625,000 Redeemable Series A Preferred Units during the year ended December 31, 2017.
- Preferred Member #1 contributed \$10,000 thousand for 2,272,727 authorized Redeemable Series B Preferred Units during the year ended December 31, 2018
- \$15,000 thousand was contributed for the purchase of 2,471,169 authorized Redeemable Series C Preferred Units with the purchaser being admitted as a member (Preferred Member #2) during the year ended December 31, 2019. The convertible promissory note issued during 2018 by Preferred Member #1 automatically converted into 1,033,886 authorized Redeemable Series C Preferred Units. At the time of the conversion, the outstanding principal amount and all accrued interest on the convertible note amounted to \$5,021 thousand. During the year ended December 31, 2019 the Company recognized approximately \$1,276 thousand of non-cash interest expense related to the embedded features of variable equity settlements and the redemption following the sale of the Company, as described in Note 7.
- \$10,000 thousand was contributed for the purchase of 915,751 authorized Redeemable Series D Preferred Units with the purchaser being admitted as a member (Preferred Member #3) during the year ended December 31, 2019. Preferred Member #3 contributed an additional \$10,000 thousand for the purchase of 982,318 authorized Redeemable Series D Preferred Units during the year ended December 31, 2020.

Common Units have the right to cast one vote per Unit. Redeemable Preferred Units have the right to vote the number of votes equal to the number of the Common Units to which they are equivalent.

Redeemable Preferred Units shall be convertible, at the option of the holders thereof, at any time and from time to time, and without the payment of additional consideration by the holders thereof, into such number of Common Units as is determined by dividing the original purchase price of such Redeemable Preferred Unit by the conversion price of such Redeemable Preferred Unit in effect at the time of conversion. On or after December 23, 2021, the holders of Redeemable Preferred Units may request redemption of all Preferred Units at the sole option of the holders holding a majority of the outstanding Preferred Units. The Company records Redeemable Preferred Units in temporary equity at an initial amount equal to the proceeds received. The Company subsequently remeasures Redeemable Preferred Units to redemption value equal to fair value at each reporting date. Increases in the redemption value are recorded in full and decreases in the carrying amount are only recorded to the extent that increases to the carrying value were previously recorded. In all cases, the offset to the changes in Redeemable Preferred Unit carrying value is recorded against the carrying value of Common Units, as the Company is in an accumulated loss position.



Net profits and losses of the Company are allocated among the Members in such ratio or ratios as may be required to cause the balances of the members' economic capital accounts to equal, as nearly as possible, their Target Balances (as defined).

Company distributions, including liquidating distributions, are distributed first to the Redeemable Preferred Units pro rata until each such member has received an amount equal to their original purchase price and then pro rata to members holding the Common Units.

The sale of the Company (as defined) requires gross proceeds received by holders of the Redeemable Preferred Units (when combined with all other prior distributions) equal to at least three times the Redeemable Preferred Units' original issue price.

The Company may issue additional units or classes or series of Units, having such designations, preferences and relative, participating or other special rights, powers and duties, as the Company shall determine. The Members understand and agree that rights afforded to any additional classes or series of Units (including, without limitation, rights to Company distributions) may result in a reduction and/or dilution in the rights of then outstanding Units.

The complete respective rights, preferences, privileges and restrictions of the Redeemable Preferred Units and Common Units are set forth in the agreement.

### 9. FAIR VALUE MEASUREMENTS

The Company records certain of its financial liabilities at fair value, which is defined as the price that would be paid to transfer a liability, in the principal or most advantageous market for the liability, in an orderly transaction between market participants at the measurement date. The accounting for fair value measurements must be applied to nonfinancial assets and nonfinancial liabilities that require initial measurement or remeasurement at fair value, which principally consist of intangible assets and long-lived assets for the purposes of calculating potential impairment. The Company is required to maximize the use of observable inputs and minimize the use of unobservable inputs when measuring fair value.

In 2019, the Company issued Warrant Agreements giving the lender the option to purchase Redeemable Series C and Series D preferred units. The Company measured and recorded the fair value of the warrant liabilities using the Black-Scholes model. The amount was recorded as a long-term liability on the balance sheet due to the underlying redemption feature. Warrant liabilities are valued using unobservable market inputs and, as such, are considered to be level 3 inputs.

The following table presents the Company's hierarchy for its financial liabilities measured at fair value on a recurring basis as of December 31, 2021:

(In thousands)	Level 1	Level 2	Lev	Level 3		otal
Liabilities:						
Warrant Liabilities	—	—	\$	121	\$	121
Total			\$	121	\$	121
The following table presents the Company's hierarchy for	r its financial liabilities measured at fair value	e on a recurring basi	s as of Dec	cember 31	1, 2020:	
(In thousands)	Level 1	Level 2	Lev	el 3	Т	otal

(In thousands)	Level 1	Level 2	Le	vel 3	]	Fotal
Liabilities:						
Warrant Liabilities		—	\$	99	\$	99
Total			\$	99	\$	99

The following table presents the changes in fair value of the Company's financial liabilities measured on a recurring basis, classified as Level 3, during the 12 months ended December 31, 2021:

(In thousands)	Year en Decembe 2021	er 31,
Opening balance	\$	99
Change in fair value		22
Ending balance	\$	121

### **10. EQUITY BASED COMPENSATION EXPENSE**

The Company's Appreciation Rights Plan ("ARP"), Incentive Rights Plan ("IRP"), and Enterprise Management Incentive (EMI) options for its employees and officers provides for granting of appreciation rights awards, incentive awards, and options at the discretion of the Board of Directors. Appreciation rights awards, incentive awards, using fair values as determined by the Black-Scholes model.

Under the ARP, the total number of units that may be awarded is 2,371,856 common units. Awards granted during 2021 and 2020 totaled 99,000 and 1,385,206 units, respectively. Award terms are 10 years. Awards granted in 2021 vest 25% on vesting commencement date and the remaining units vest in equal monthly installments over the following thirty-six months, contingent upon continued employment or service. Awards granted in 2020 vest in four equal 25% installments on the anniversary date of the vesting commencement date, contingent upon continued employment or service.

Under the EMI, the total number of units that may be awarded is 161,607 common units. Awards granted during 2021 totaled 161,607 units. Award terms are 10 years. Awards granted in 2021 vest 25% on the first anniversary of the vesting commencement date and the remaining vest in equal monthly installments over the following three years, contingent upon continued employment or service.

The appreciation right and option awards granted to employees and non-employees were accounted for as equity-classified awards. The awards are issued as equity appreciation rights or options in accordance with the respective award letters and may be settled in cash or units at the sole option of the Company. During the year ended December 31, 2021, 2020, and 2019, \$77 thousand, \$152 thousand and \$238 thousand of equity-based compensation costs was recognized, respectively.

No awards were reserved or granted under the IRP as of December 31, 2021.

The following summarizes the Company's ARP, EMI, and activity for the year ended December 31, 2021:

(In thousands, except per share data)	Appreciation Rights and Options	Weighted Average Exercise Price	Aggregate Intrinsic Value	Weighted Average Remaining Contractual Term (Years)
Balance at December 31, 2020	2,071,728	\$ 4.52	\$ 168	8.89
Awards granted	260,607	5.63	—	9.69
Awards exercised	—	—	—	—
Awards forfeited	—	_		—
Balance at December 31, 2021	2,332,335	\$ 4.65	\$ 168	8.10
Exercisable at December 31,2021	918,350	\$ 3.26	\$ 168	7.61

As of December 31, 2021, the total unrecognized compensation cost related to unvested awards was \$534 thousand and the related weighted-average period over which it is expected to be recognized is approximately 3.5 years.

### Valuation Assumptions

The Company estimates the fair value of each appreciation right and option grant using the Black-Scholes model with the following weighted-average fair value per share at grant date and assumptions:

	Year Ended December 31,					
	2021			2020		2019
Weighted-average fair value per share at grant date	\$	2.34	\$	0.00	\$	0.00
Expected term		10 years		7 years		7 years
Volatility		57.5%		55.00%		47.69%
Risk-free interest rate		1.52%		0.65%		1.46%
Distributions yield		0%		0%		0%

Expected volatility: The volatility factor for the Company's unit-based options was estimated using publicly available trading data, which was used to estimate the Company's volatility, had the Company been public.

Expected distributions yield: The Company does not anticipate that distributions will be made in the near future.

Expected term: The Company's expected term represents the period that the awards are expected to be outstanding and was determined as a function of contractual terms of the unit-based awards and vesting schedules. The Company uses the ;simplified method of calculation for estimating expected term.

Risk-Free Interest Rate: The Company bases the risk-free interest rate used in the Black-Scholes model on implied yield currently available on U.S. Treasury zero-coupon issues with an equivalent remaining term.

## 11. WARRANT LIABILITIES

In conjunction with the Loan and Security Agreement (see Note 6) signed in 2019, the Company issued Warrant Agreements (the "warrants") giving the lender the option to purchase 10,297 of Redeemable Series C Preferred Units and 6,139 of Redeemable Series D Preferred Units. The Company measured and recorded the fair value of the warrant liabilities using the Black-Scholes model. The fair value of the warrants amounted to approximately \$121 thousand and \$99 thousand as of December 31, 2021 and 2020, respectively, and was recorded as a long-term liability on the balance sheet due to the underlying redemption feature. In accordance with liability-classified award accounting, the company remeasures the fair value of the warrant liabilities using the Black-Scholes model annually. Changes in fair value of the warrant liabilities are recorded in Interest expense, net.

#### Valuation Assumptions

The Company estimated the fair value of the warrants using the Black-Scholes model.

	Year End December	
	2021	2020
Expected term	8 years	10 years
Volatility	50.00%	55.00%
Risk-free interest rate	1.44%	0.93%
Distributions yield	0%	0%

Expected volatility: The volatility factor for the Company's warrants was estimated using publicly available trading data, which was used to estimate the Company's volatility, had the Company been public.

Expected distributions yield: The Company does not anticipate that distributions will be made in the near future.

Expected term: The Company's expected term represents the contractual term as stated in the warrant agreements.

Risk-Free Interest Rate: The Company bases the risk-free interest rate used in the Black-Scholes model on implied yield currently available on U.S. Treasury zero-coupon issues with an equivalent remaining term.

### 12. RELATED PARTY TRANSACTIONS

The Company receives certain administrative services from affiliated companies related through common ownership. Such amounts are included in rent and management fee expenses and amounted to \$60 thousand, \$678 thousand, and \$992 thousand for the years ended December 31, 2021, 2020, and 2019, respectively. During 2020, the Company moved to a new office and will no longer incur rent related fees from affiliated companies.

The amounts due from officers are due and payable on July 30, 2026 or an earlier date (as defined) and July 31, 2029 or an earlier date (as defined), and bear interest rate of 1.90% per year. One officer loan bears interest at 1.7%.

The members of the company are committed to provide the necessary funding in the form of advances and capital contributions to fund the company's operations as needed.

## **13. RETIREMENT PLANS**

The Company maintains a 401(k) plan for the benefit of eligible employees. The plan allows participants to defer salary up to the maximum amount for the year as specified in the Internal Revenue Code and regulations thereunder. The Company may make matching contributions at its discretion. Company contributions were \$221 thousand, \$175 thousand, and \$152 thousand for the years ended December 31, 2021, 2020, and 2019, respectively.

### 14. LEASES

The Company has operating leases primarily for offices with terms up to 10 years and rent escalations every 12 months. The Company incurred rent expense of \$1,479 thousand, \$1,712 thousand and \$872 thousand for the years ended December 31, 2021, 2020, and 2019, respectively.

Future minimum lease payments for the company operating leases:

(In thousands)	Year Ended December 31,
2022	\$ 1,291
2023	1,434
2024	1,463
2025	1,492
2026	1,522
Thereafter	6,260
Total future minimum lease payments	\$ 13,462

## **15. COMMITMENTS & CONTINGENCIES**

The Company is at times involved in various claims and legal actions. While the Company cannot predict any final outcomes relating thereto, management believes that the outcome of current claims and legal actions will not have a material adverse impact on the financial position of the Company or the results of its operations.

### **16. INCOME TAXES**

The Company is treated as a partnership for U.S. federal income tax purposes and, as such, is not subject to any entity-level U.S. federal income tax. Instead, for U.S. federal income tax purposes, taxable income of the Company is allocated to the Company's unitholders. The Company is subject to certain state, local and foreign income taxes.

Income tax expense (benefit) was zero for the years ended December 31, 2021, 2020, and 2019, which is attributable to the partnership not being subject to U.S. federal income tax and minimal foreign and state taxes generating losses that cannot be benefited due to having a full valuation allowance.

As of December 31, 2021, and 2020, the Company did not have material deferred tax assets. As of December 31, 2021, the Company had a gross state operating loss carryforward of approximately \$3,376 thousand (tax effected balance of \$135 thousand), which will begin to expire in 2035. As of December 31, 2021, the Company had a gross foreign operating loss carryforward of approximately \$860 thousand (tax effected balance of \$215 thousand), which will be carried forward indefinitely. Management assesses the available positive and negative evidence to estimate whether sufficient future taxable income will be generated to permit use of the existing DTAs. On the basis of this evaluation, the Company has recorded a full valuation allowance for each period.

During the years ended December 31, 2021, 2020, and 2019, the Company did not have any unrecognized tax benefits related to uncertain tax positions. As of December 31, 2021, we are no longer subject to U.S. state, local, or foreign examinations by tax authorities for years before 2018.

### **17. SUBSEQUENT EVENTS**

The Company has evaluated subsequent events through April 12, 2022, the date the financial statements were available to be issued.

On March 24, 2022, the Company amended its Loan and Security Agreement and previous amendments (the "Sixth Amendment"). The Sixth Amendment extended the maturity date through April 10, 2023. See Note 7 — Debt for additional information.

# Milk Makeup LLC Unaudited Condensed Statements of Income and Comprehensive Income

	Siz	x Months E June 30	
(In thousands)	2022		2021
Net sales	\$ 3	8,548 \$	26,580
Cost of goods sold (exclusive of depreciation and amortization)	1	3,365	11,297
Selling, general and administrative	1	8,815	12,415
Depreciation and amortization		1,169	937
Operating income		5,199	1,931
Interest expense (income), net		21	(25)
Other expense, net		217	(64)
Income before provision for income taxes		4,961	2,020
Income tax provision		-	-
Net income	\$	4,961 \$	2,020
Comprehensive income	\$	4,961 \$	2,020

The accompanying notes are an integral part of the unaudited condensed financial statements.

# Milk Makeup LLC Condensed Balance Sheets

ands, except share data)		June 30, 2022 (Unaudited)		cember 31, 2021 Audited)
ASSETS	_			
Current assets				
Cash	\$	2,666	\$	4,417
Accounts receivable, net		6,390		1,802
Inventories		24,835		21,428
Prepaid expenses and other current assets		453		610
Prepaid supplier		387		1,051
Total current assets		34,731		29,308
Property, plant and equipment, net		5,938		4,970
Due from officers		780		774
Total assets	\$	41,449	\$	35,052
LIABILITIES, REDEEMABLE PREFERED UNITS, AND MEMBERS' EQUITY				
Current liabilities	¢	( 500	¢	( 177
Accounts payable	\$	6,590 161	\$	6,477 132
Tenant allowance liability Accrued expenses and other current liabilities		6,328		6,735
Line of credit		,		0,/33
		1,500		-
Total current liabilities		14,579		13,344
Warrant liabilities		148		121
Deferred rent – non-current		1,172		1,063
Tenant allowance liability – non-current		978		1,044
Total liabilities		16,877		15,572
COMMITMENTS AND CONTINGENCIES				
Redeemable Series A Preferred units, 3,843,750 units authorized, issued and outstanding as of June 30, 2022 and December 31, 2021		44,319		23,601
Redeemable Series B Preferred units, 2,272,727 units authorized, issued and outstanding as of June 30, 2022 and December		, í		
31, 2021		26,227		14,136
Redeemable Series C Preferred units, 3,515,352 units authorized, and 3,505,055 issued and June 30, 2022 and December 31, 2021		46,373		34,210
Redeemable Series D Preferred units, 1,904,208 units authorized as of June 30, 2022 and December 31, 2021, and 1,898,069		, í		,
units issued and outstanding as of June 30, 2022 and December 31, 2021		30,237		27,335
Members' Equity: Common units, 24,069,500 units authorized as of June 30, 2022 and December 31, 2021, and 10,000,000 units issued and outstanding as of June 30, 2022 and December 31, 2021		_		
Members' (deficit)	_	(122,584)	_	(79,802)
Total members' (deficit)		(122,584)		(79,802)
TOTAL LIABILITIES, REDEEMABLE PREFERRED UNITS, AND MEMBERS' EQUITY	\$	41,449	\$	35,052

The accompanying notes are an integral part of the unaudited condensed financial statements.

# Milk Makeup LLC Unaudited Condensed Statements of Redeemable Preferred Units and Members' Equity

(In thousands, except share and per share data)

	Redeemab Preferre	le Series A ed Units	Redeemab Preferre		Redeemab Preferre		Redeemab Preferre		Commor	Units		
	Units	Amount	Units	Amount	Units	Amount	Units	Amount	Units	Amount	Members' Equity	Total Members' Equity
Balance as of December 31, 2021	2 9 42 750	¢ 22 (01	2 272 727	e 14.136	2 505 055	e 24 210	1 000 070	¢ 17.225	10 000 000	¢	¢ (70.903)	¢ (70.902)
(Audited) Change in redemption value of Redeemable Preferred	3,843,750		2,272,727		3,505,055		1,898,069		10,000,000	\$ -	\$ (79,802)	
Units Equity-based compensation expense	-	20,718	-	12,091	-	12,163	-	2,902	_	-	(47,874)	(47,874)
Net income Balance as of June 30, 2022	3,843,750	<u>-</u> \$ 44,319	2,272,727	\$ 26,227	3,505,055	\$ 46,373		\$ 30,237	10,000,000	<u> </u>	4,961 \$ (122,584)	4,961 \$ (122,584)
	Redeemab Preferre	le Series A ed Units	Redeemab Preferre		Redeemab Preferre		Redeemab Preferre	le Series D ed Units	Commo	n Units		
									Common Units	1 Units Amount	Members' Equity	Total Members' Equity
Balance as of December 31, 2020 (Audited)	Preferro	ed Units <u>Amount</u>	Preferre	ed Units Amount	Preferro	ed Units <u>Amount</u>	Preferro	ed Units Amount	Units	Amount		Members' Equity
December 31, 2020 (Audited) Change in redemption value of Redeemable Preferred	Preferre Units	ed Units <u>Amount</u>	Preferre Units	ed Units Amount	Preferro Units	ed Units <u>Amount</u>	Preferre Units	Amount \$ 20,330	Units	<u>Amount</u> \$ 12,647	Equity \$ (52,378)	Members' Equity \$ (39,731)
December 31, 2020 (Audited) Change in redemption value of Redeemable Preferred Units Equity-based compensation expense	Preferre Units	ed Units <u>Amount</u>	Preferre Units	ed Units Amount	Preferro Units	ed Units <u>Amount</u>	Preferre Units	ed Units Amount	Units	Amount	Equity \$ (52,378)	Members' Equity \$ (39,731) (2,803) 6
December 31, 2020 (Audited) Change in redemption value of Redeemable Preferred Units Equity-based compensation	Preferre Units	ed Units <u>Amount</u>	Preferre Units	ed Units Amount	Preferro Units	ed Units <u>Amount</u>	Preferre Units	Amount \$ 20,330	Units	<u>Amount</u> \$ 12,647	Equity \$ (52,378) 6 2,020	Members' Equity \$ (39,731) (2,803) 6 2,020

The accompanying notes are an integral part of the unaudited condensed financial statements.

# Milk Makeup LLC Unaudited Condensed Statements of Cash Flows

	Six Mont June			
(In thousands)	2022		2021	
Cash flows from operating activities:				
Net income	\$ 4,961	\$	2,020	
Adjustments to reconcile net income to net cash (used in) provided by operating activities:				
Depreciation and amortization	1,169		937	
Non-cash interest (income) expense	21		(7)	
Loss (gain) on disposal of assets	24		(27)	
Equity-based compensation	131		6	
Change in operating assets and liabilities:				
Accounts receivable	(4,588)		(281)	
Inventories	(3,407)		367	
Prepaid expenses and other current assets	821		(98)	
Accounts payable	(1,900)		121	
Other assets and liabilities	1,165		(1,768)	
Net cash (used in) provided by operating activities	(1,603)	_	1,270	
Cash flows from investing activities:				
Purchases of property, plant, and equipment	(148)		(38)	
Net cash used in investing activities	(148)		(38)	
Net (decrease) increase in cash	 (1,751)		1,232	
Cash at beginning of period	4,417		7,207	
Cash at end of period	\$ 2,666	\$	8,439	
Supplemental disclosure of cash flow information:				
Cash paid for interest	\$ 28	\$	5	
Supplemental disclosures of non-cash investing and financing activities				
Purchases of property, plant and equipment in accounts payable	\$ 2,013	\$	229	

The accompanying notes are an integral part of the unaudited condensed financial statements.

## 1. DESCRIPTION OF BUSINESS

Milk Makeup LLC (the "Company") develops and sells cosmetics, skin care and other beauty products.

The Company was organized as a Limited Liability Company (LLC) under the provisions of the Delaware Limited Liability Company Act in 2014 and commenced operations in 2015. The term of the Company shall continue until terminated in accordance with the provisions of the law. Members' personal liability for debts is generally limited similar to stockholders' liability for corporate debts.

On November 15, 2021, Waldencast Acquisition Corp. ("Waldencast") (NASDAQ: WALD), a special purpose acquisition company ("SPAC"), entered into an Agreement and Plan of Merger (the "Obagi Merger Agreement") with Obagi Global Holdings Limited ("Obagi") and an Equity Purchase Agreement (the "Milk Equity Purchase Agreement") with the Company in transactions contemplated by the agreements (the "Business Combinations"). On July 27, 2022, the Business Combinations were completed resulting in the Company becoming a subsidiary of the combined company. Following the Business Combination, the combined company is organized in an "Up-C" structure, in which the equity interests of Obagi and the Company are held by Waldencast LP. Waldencast plc's interests in Obagi and the Company are held through its wholly owned subsidiaries, Holdco 1 and Waldencast LP.

Waldencast acquired the Company for total consideration of approximately \$310.8 million, consisting of approximately \$112.5 million in cash, and \$184.0 million in equity consideration, and \$14.3 million in fair value of roll-over equity awards.

### 2. SUMMARY OF SIGNIFICANT ACCOUNTING POLICIES

#### **Basis of Presentation**

The unaudited interim condensed financial statements are presented in U.S. dollars in accordance with U.S. generally accepted accounting principles ("U.S. GAAP") for interim financial information. Accordingly, they do not include all of the information and footnotes required by U.S. GAAP for complete financial statements. The unaudited interim condensed financial statements furnished reflect all adjustments which are, in the opinion of management, necessary for a fair statement of the results for the interim periods presented. The results of operations of any interim period are not necessarily indicative of the results of operations to be expected for the full fiscal year. The unaudited interim condensed financial statements should be read in conjunction with the financial statements and accompanying footnotes included in the Company's annual financial statements for the fiscal year ended December 31, 2021 included in Waldencast's definitive proxy statement/final prospectus dated July 7, 2022, and filed with the SEC on July 7, 2022. The interim results for the six months ended June 30, 2022 are not necessarily indicative of the results to be expected for the year ending December 31, 2022, or for any future periods.

### Use of Estimates

The preparation of financial statements in conformity with U.S. GAAP requires management to make estimates and assumptions in determining the reported amounts of assets and liabilities at the date of the financial statements and the reported amounts of revenues and expenses during the reporting period. These estimates include the allowance for doubtful accounts, the reserve for inventory obsolescence, and depreciation. As future events and their effects cannot be determined with precision, actual results could differ from those estimates and assumptions. Significant changes, if any, in those estimates and assumptions resulting from continuing changes in the economic environment will be reflected in the financial statements in future periods.

### **Revenue Recognition**

The Company generates revenue from the sale of cosmetics to retailers, including off-price retailers, and sales direct to consumer ("DTC") via the Company's website. The Company derived 95% and 94% of its gross revenue from sales to retailers, with the remainder attributed to DTC sales, during each of the six months ended June 30, 2022 and 2021.

The Company's revenue contracts represent a single performance obligation to sell its products to its customers. The Company recognizes revenue at a point in time upon transfer of control, including passage of title to the customer and transfer of risk of loss related to the products, in an amount that reflects the consideration the Company expects to be entitled to.

For sales to retailers, transfer of control generally passes upon the pickup of goods by the retailer from the Company's distribution center, unless the Company is responsible for shipping the goods, in which case transfer of control passes upon delivery to the retailer. For DTC sales, the Company charges credit cards in advance of shipment. Transfer of control passes upon delivery to the customer.



For sales to retailers, the Company collects cash generally in 15 to 45 days depending on the retailer. The Company has not experienced issues with collectability. For DTC sales, the Company collects cash in advance of shipment. Sales taxes imposed on DTC sales are recorded as a sales tax liability on the condensed Balance Sheet and do not impact revenue.

In measuring revenue and determining the consideration the Company is entitled to as part of a contract with a customer, the Company takes into account the related elements of variable consideration. Such elements of variable consideration include product returns and sales incentives, such as volume rebates and discounts, markdowns, margin adjustments and early-payment discounts. For the sale of goods with a right of return, the Company only recognizes revenue for the consideration it expects to be entitled to and records a sales return reserve based on prior history, known events, and projections on sales in the current period. The Company estimates sales incentives and other variable consideration using the most likely amount method and records a reserve when control of the related product is transferred to the customer. Under this method, certain forms of variable consideration are based on expected sell-through results, which requires subjective estimates. These estimates are supported by historical results as well as specific facts and circumstances related to the current period. A reserve for expected returns or sales incentives is presented as part of Accrued expenses and other current liabilities on the balance sheet. The reserve is trued up for actual results on an ongoing basis. The Company recorded a reserve for sales returns and damages of approximately \$4,668 thousand and \$4,726 thousand as of June 30, 2022 and December 31, 2021, respectively.

The Company's contract assets consist of accounts receivable, net. The Company's contract liabilities consist of cash collections from its customers prior to the delivery of products purchased for DTC sales. These contract liabilities are classified as deferred revenues and are included in the accompanying condensed balance sheet, accrued expenses and other current liabilities (reference note 4). Accounts receivable increased in the six months ended June 30, 2022 as significant amount of sales took place towards the end of the quarter. Accounts receivable decreased in 2021 primarily due to the Company's strong efforts in collecting past due balances.

	A	Accounts Receivable, Net				Contract 1	lities	
(In thousands)	June 30, 2022		December 31, 2021			June 30, 2022	December 31, 2021	
Beginning of period	\$	1,802	\$	5,529	\$	274	\$	129
End of period	\$	6,390	\$	1,802	\$	83	\$	274

### Income Taxes

The Company is treated as a partnership for U.S. federal income tax purposes and, as such, is not subject to any entity-level U.S. federal income tax. Instead, for U.S. federal income tax purposes, taxable income of the Company is allocated to the Company's unitholders. We are subject to certain state, local and foreign income taxes, none of which are material for the six months ended June 30, 2022.

During the six months ended June 30, 2022 and 2021, the Company did not have any unrecognized tax benefits related to uncertain tax positions. As of December 31, 2021, the Company is no longer subject to U.S. state, local, or foreign examinations by tax authorities for years before 2017.



### Fair Value of Financial Instruments

The Company accounts for financial instruments in accordance with the Accounting Standards Codification ("ASC") 820 - Fair Value Measurements and Disclosures, which provides a framework for measuring fair value and expands required disclosure about fair value measurements of assets and liabilities. ASC 820 defines fair value as the price that would be received for an asset or paid to transfer a liability in the principal or most advantageous market for the asset or liability in an orderly transaction between market participants on the measurement date. The Company applies fair value accounting for all financial assets and liabilities that are recognized or disclosed at fair value in the financial statements on a recurring basis. The topic also establishes a hierarchy for grouping these assets and liabilities based upon the lowest level of input that is significant to the fair value measurement. The definition of each input is described below:

- Level 1: Inputs based on quoted market prices for identical assets or liabilities in active markets at the measurement date.
- Level 2: Observable inputs other than quoted prices included in Level 1, such as quoted prices for similar assets and liabilities in active markets; quoted prices for identical or similar assets and liabilities in markets that are not active; or other inputs that are observable or can be corroborated by observable market data.
- Level 3: Inputs reflect management's best estimate of what market participants would use in pricing the asset or liability at the measurement date. The inputs are unobservable in the market and significant to the instrument's valuation.

As of June 30, 2022 and December 31, 2021, cash consisted of commercial bank account balances, Paypal balances, cash clearing and petty cash balance. Other financial assets and liabilities including accounts receivable, accounts payable, accrued liabilities, and advances on credit facility are carried at cost which approximates fair value because of the short-term nature of these instruments.

### **Concentrations**

Sales directly to Sephora accounts for approximately 74% and 63% of gross revenue and sales indirectly to Sephora through major retailer distribution arrangements accounts for approximately 17% and 16% of gross revenue during the six months ended June 30, 2022 and 2021, respectively. Accounts receivable related directly to Sephora amounted to approximately 69% and 27% of accounts receivable at June 30, 2022 and December 31, 2021, respectively. Accounts receivable related indirectly to Sephora amounted to approximately 23% and 60% of accounts receivable at June 30, 2022 and December 31, 2021, respectively.

Purchases of inventory from seven manufacturers accounted for approximately 65% and 79% of total inventory receipts during the six months ended June 30, 2022 and 2021, respectively. Accounts payable related to these same manufacturers amounted to approximately 43% and 24% of accounts payable as of June 30, 2022 and December 31, 2021, respectively. There are no other concentration risks in expenditures during the six months ended June 30, 2022 or in accounts payable as of June 30, 2022.

The Company imports a substantial portion of its purchases from suppliers in other countries. Although there are a number of suppliers who could provide the Company's products, a change in suppliers could cause a delay in purchasing and loss of sales, which could adversely affect operating results. These suppliers are subject to various political, economic, and other risks and uncertainties inherent in the countries in which they operate.

The Company maintains its cash in two commercial banks. The amounts held in these accounts may, at times, exceed federally insured limits. The Company believes there is no significant risk with respect to these deposits. The amount in excess as of June 30, 2022 and December 31, 2021 was approximately \$2,166 and \$3,917, respectively.

#### **Equity Based Compensation**

The Company measures and recognizes the cost of employee services received in exchange for an award of equity instruments. Equity-based compensation expenses are measured at the grant date, based on the fair value of the award, and recognized on a straight-line basis over the requisite service period. The Company has elected to account for its graded vesting options on a straight-line basis over the requisite service period for the entire award. Awards granted to non-employees are accounted for in accordance with the pronouncement addressing equity-based compensation issued to non-employees. The Company elected to account for forfeitures as they occur and to utilize the practical expedient to estimate the expected term of all awards.

### **Recently Adopted Accounting Pronouncements**

In February 2016, the FASB issued ASU 2016-02, Leases (ASC 842), which requires lessees to recognize a right-of-use asset and lease liability for all leases with terms of more than 12 months. Recognition, measurement and presentation of expenses will depend on classification as finance or operating lease. ASU 2016-02 will be effective for fiscal years beginning after December 15, 2020. On April 8, 2020, the FASB, pursuant to ASU 2020-05, voted to defer the effective date for ASC 842 for one year. For private companies, the leasing standard will be effective for fiscal years beginning after December 15, 2022. Early adoption is permitted.



The Company adopted the new standard on January 1, 2022 in connection with the issuance of the annual financial statements for the year ended December 31, 2022 using the modified retrospective approach. Therefore, upon adoption, the Company will recognize and measure leases without revising comparative period information or disclosures.

The Company plans to implement the transition package of three practical expedients permitted within the standard, which allows companies not to reassess whether agreements contain leases, the classification of leases, and the capitalization of initial direct costs. The Company will make an accounting policy election to recognize lease expense for leases with a term of 12 months or less on a straight-line basis over the lease term and will not recognize any right-of-use assets or lease liabilities for those leases.

The Company expects the standard to result in a material increase in long-term assets and long-term liabilities related to operating leases currently not recorded on the balance sheet. The Company is currently completing its implementation efforts and is continuing to evaluate other possible impacts of the adoption of this standard on its financial statements and related disclosures.

No other new accounting pronouncement have been recently issued or newly effective which would have or be expected to have a material impact on the Company's unaudited condensed financial statements.

## **3. INVENTORIES**

Inventory is comprised of the following:

(In thousands)		June 30, 2022		,		cember 31, 2021
Components	\$	7,024	\$	6,149		
Finished goods		18,163		15,619		
Inventory, gross		25,187		21,768		
Less: Inventory reserve		352		340		
Total inventories	\$	24,835	\$	21,428		

## 4. ACCRUED EXPENSES AND OTHER CURRENT LIABILITIES

Accrued expenses and other current liabilities consist of the following:

(In thousands)	June 30, 2022		December 31, 2021	
Accrued sales returns and damages	\$	4,668	\$	4,726
Accrued bonuses		1,113		1,350
Accrued payroll and other non-income taxes		419		296
Deferred revenue		83		274
Others		45		89
Accrued expenses and other current liabilities	\$	6,328	\$	6,735

## 5. DEBT

### Line of Credit

In February 2021, the Company amended its Loan and Security Agreement and previous amendments (the "Third Amendment") to revise the minimum EBITDA target for each reporting period under the financial covenant.

In April 2021, the Company amended its Loan and Security Agreement and previous amendments (the "Fourth Amendment"). The Fourth Amendment extended the maturity date through April 10, 2022. The Company may borrow advances under a revolving line based on inventory in an aggregate outstanding principal amount not to exceed the lesser of \$8,000 thousand or the inventory borrowing base, as defined in the Fourth Amendment, and in each case inclusive of any amounts reserved under the Ancillary Services Sublimit. The Company may also borrow advances under a revolving line based on accounts receivable in an aggregate outstanding principal amount not to exceed the lesser of \$5,000 thousand or the accounts receivable borrowing base, as defined in the Fourth Amendment. The Company may borrow advances in an aggregate outstanding amount, under both the inventory revolving line and the accounts receivable revolving line, not to exceed \$8,000 thousand. Advances under the inventory revolving line of the Fourth Amendment bore interest at a variable annual rate equal to the greater of 0.50%. Advances under the accounts receivable revolving line of the Fourth Amendment bore interest at a variable annual rate equal to the greater of 0.5% above the Prime Rate then in effect or 6.00%.

In November 2021, the Company amended its Loan and Security Agreement and previous amendments (the "Fifth Amendment") to adjust the limit of amount that can be held in other bank accounts to \$1,500 thousand. In March 2022, the Company amended its Loan and Security Agreement and previous amendments (the "Sixth Amendment"). The Sixth Amendment extended the maturity date through April 10, 2023. The Company may borrow advances under a revolving line based on inventory in an aggregate outstanding principal amount not to exceed the lesser of \$15,000 thousand or the inventory borrowing base, as defined in the Sixth Amendment, and in each case inclusive of any amounts reserved under the Ancillary Services Sublimit. The Company may also borrow advances under a revolving line based on accounts receivable in an aggregate outstanding principal amount not to exceed the lesser of \$8,000 thousand or the accounts receivable borrowing base, as defined in the Sixth Amendment. The Company may borrow advances in an aggregate outstanding amount, under both the inventory revolving line and the accounts receivable revolving line, not to exceed \$15,000 thousand. Advances under the inventory revolving line of the Sixth Amendment bear interest at a variable annual rate equal to the greater of 0.50% above the Prime Rate then in effect or 5.25%. Advances under the accounts receivable revolving line of the Sixth Amendment bear interest at a variable annual rate equal to the greater of 0.25% above the Prime Rate then in effect or 4.50%.

As of June 30, 2022, the Company had outstanding borrowings under the line of credit of \$1,500 thousand that did not incur any interest. As of December 31, 2021, the Company did not have any outstanding borrowings or incur any interest.

The line of credit is subject to certain financial and restrictive covenants, including but not limited to, minimum monthly EBITDA amounts, limitations on incurrence of indebtedness and liens, restrictions on affiliate transactions, restrictions on the sale or other disposition of collateral, and maintaining cash in other bank accounts. As of June 30, 2022, the Company was in full compliance with all covenants.

### 6. FAIR VALUE MEASUREMENTS

The Company records certain of its financial liabilities at fair value, which is defined as the price that would be paid to transfer a liability, in the principal or most advantageous market for the liability, in an orderly transaction between market participants at the measurement date. The accounting for fair value measurements must be applied to nonfinancial assets and nonfinancial liabilities that require initial measurement or remeasurement at fair value, which principally consist of intangible assets and long-lived assets for the purposes of calculating potential impairment. The Company is required to maximize the use of observable inputs and minimize the use of unobservable inputs when measuring fair value.

In 2019, the Company issued Warrant Agreements giving the lender the option to purchase Redeemable Series C and Series D preferred units. The Company measured and recorded the fair value of the warrant liabilities using the Black-Scholes model. The amount was recorded as a long-term liability on the balance sheet due to the underlying redemption feature. Warrant liabilities are valued using unobservable market inputs and, as such, are considered to be level 3 inputs.

## Table of Contents

The following table presents the Company's hierarchy for its financial liabilities measured at fair value on a recurring basis as of June 30, 2022:

(In thousands)	Level 1	Level 2	L	evel 3	Total
Liabilities:					
Warrant Liabilities	-	-	\$	148	\$ 148
Total		-	\$	148	\$ 148

The following table presents the Company's hierarchy for its financial liabilities measured at fair value on a recurring basis as of December 31, 2021:

(In thousands)	Level 1	Level 2	I	Level 3	 Total
Liabilities:					 
Warrant Liabilities	-	-	\$	121	\$ 121
Total			\$	121	\$ 121

The following table presents the changes in fair value of the Company's financial liabilities measured on a recurring basis, classified as Level 3, during the six months ended June 30, 2022:

		Six
	m	nonths ended
		June 30,
(In thousands)		2022
Opening balance	\$	121
Change in fair value		27
Ending balance	<u>\$</u>	148

## 7. EQUITY BASED COMPENSATION EXPENSE

The Company's Appreciation Rights Plan ("ARP"), Incentive Rights Plan ("IRP"), and Enterprise Management Incentive ("EMI") options for its employees and officers provide for granting of appreciation rights awards, incentive awards, and options at the discretion of the Board of Directors. Appreciation rights awards, incentive awards using fair values as determined by the Black-Scholes model.

The total number of units that may be awarded under the ARP and EMI are 2,371,856 and 161,607 common units, respectively. Under the ARP, no awards were granted during the six months ended June 30, 2022 and 99,000 units of awards were granted during the six months ended June 30, 2021. No awards were granted under the EMI during the six months ended June 30, 2022 and 2021.

The appreciation right and option awards granted to employees and non-employees were accounted for as equity-classified awards. The awards are issued as equity appreciation rights or options in accordance with the respective award letters and may be settled in cash or units at the sole option of the Company. During the six months ended June 30, 2022 and 2021, \$131 thousand and \$6 thousand of equity-based compensation costs were recognized, respectively.

No awards were either reserved or granted under the IRP as of June 30, 2022.

The following summarizes the Company's ARP, EMI, and activity for the six months ended June 30, 2022:

(In thousands, except per share data)	Appreciation Rights and Options	Weight Avera Exercise	ge	 regate sic Value	Weighted Average Remaining Contractual Term (Years)
Balance at December 31, 2021	2,332,335	\$	4.65	\$ 168	8.10
Awards granted	-		-	-	-
Awards exercised	-		-	-	-
Awards forfeited	-		-	-	-
Balance at June 30, 2022	2,332,335	\$	4.65	\$ 168	7.60
Exercisable at June 30, 2022		\$	-	\$ -	

As of June 30, 2022, the total unrecognized compensation cost related to unvested awards was \$403 thousand and the related weighted-average period over which it is expected to be recognized is approximately 3.6 years.

## 8. WARRANT LIABILITIES

In conjunction with the Loan and Security Agreement (see Note 5) signed in 2019, the Company issued Warrant Agreements (the "warrants") giving the lender the option to purchase 10,297 of Redeemable Series C Preferred Units and 6,139 of Redeemable Series D Preferred Units. The Company measured and recorded the fair value of the warrant liabilities using the Black-Scholes model. The fair value of the warrants amounted to approximately \$148 thousand and \$121 thousand as of June 30, 2022 and December 31, 2021, respectively, and was recorded as a long-term liability on the balance sheet due to the underlying redemption feature. In accordance with liability-classified award accounting, the Company remeasures the fair value of the warrant liabilities using the Black-Scholes model annually. Changes in fair value of the warrant liabilities are recorded in Interest expense, net.

### Valuation Assumptions

The Company estimated the fair value of the warrants using the Black-Scholes model.

	Six months ended June 30, 2022	Year ended December 31, 2021
Expected term	7 years	8 years
Volatility	35.20%	50.00%
Risk-free interest rate	3.04%	1.44%
Distributions yield	0%	0%

Expected volatility: The volatility factor for the Company's warrants was estimated using publicly available trading data, which was used to estimate the Company's volatility, had the Company been public.

Expected distributions yield: The Company does not anticipate that distributions will be made in the near future.

Expected term: The Company's expected term represents the contractual term as stated in the warrant agreements.

Risk-Free Interest Rate: The Company bases the risk-free interest rate used in the Black-Scholes model on implied yield currently available on U.S. Treasury zerocoupon issues with an equivalent remaining term.

### 9. RELATED PARTY TRANSACTIONS

The Company receives certain administrative services from affiliated companies related through common ownership. Such amounts are management fee expenses and amounted to \$60 thousand each for the six months ended June 30, 2022 and 2021.

The amounts due from officers are due and payable on July 30, 2026 or an earlier date (as defined) and July 31, 2029 or an earlier date (as defined), and bear interest rate of 1.90% per year. One officer loan bears interest at 1.7%.

The members of the company are committed to provide the necessary funding in the form of advances and capital contributions to fund the company's operations as needed.

## **10. COMMITMENTS & CONTINGENCIES**

The Company is at times involved in various claims and legal actions. While the Company cannot predict any final outcomes relating thereto, management believes that the outcome of current claims and legal actions will not have a material adverse impact on the financial position of the Company or the results of its operations.

### **11. SUBSEQUENT EVENTS**

The Company has evaluated subsequent events through August 5, 2022, the date the financial statements were available to be issued.

On July 22, 2022, the Company granted 200,000 units under the Appreciation Rights Plan to an employee and were accounted for as equity-classified awards. These awards vest 25% upon the first anniversary date of the vesting commencement date and the remaining vest in equal monthly installments over the following three years, contingent upon continued employment or service.

On July 27, 2022, the Company completed the Business Combinations with Waldencast as discussed in Note 1.

### PART II

### INFORMATION NOT REQUIRED IN PROSPECTUS

### Item 13. Indemnification of Directors and Officers

Insofar as indemnification for liabilities arising under the Securities Act of 1933, as amended, may be permitted to directors, officers and controlling persons of the registrant pursuant to the foregoing provisions, or otherwise, the registrant has been advised that in the opinion of the Securities and Exchange Commission such indemnification is against public policy as expressed in the Act and is, therefore, unenforceable. In the event that a claim for indemnification against such liabilities, other than the payment by the registrant of expenses incurred or paid by a director, officer or controlling person of the registrant in the successful defense of any action, suit or proceeding, is asserted by such director, officer or controlling person in connection with the securities being registered, the registrant will, unless in the opinion of its counsel the matter has been settled by controlling precedent, submit to a court of appropriate jurisdiction the question whether such indemnification by it is against public policy as expressed in the Act and will be governed by the final adjudication of such issue.

Subject to the Jersey Companies Law, our Articles permit us (to the fullest extent permitted by the Jersey Companies Law to indemnify any director against any liability, action, proceeding, claim, demand, costs, damages or expenses, including legal expenses, which they may incur as a result of any act or failure to act in carrying out their functions. However this does not apply if such liability incurred by reason of their own actual fraud, willful neglect or willful default. Subject to the Jersey Companies Law, our Articles also permit us to purchase and maintain insurance against any liability for any director and to provide any director with funds (whether by loan or otherwise) to meet expenditure incurred or to be incurred by him in defending any criminal, regulatory or civil proceedings or in connection with an application for relief (or to enable any such director to avoid incurring such expenditure).

However, Article 77 of the Jersey Companies Law limits the ability of a Jersey company to exempt or indemnify a director from any liability arising from acting as a director. It provides that neither a company (or any of its subsidiaries) nor any other person for some benefit conferred or detriment suffered directly or indirectly by the company, may exempt or indemnify any director from, or against, any liability incurred by him as a result of being a director of the company except where the company exempts or indemnifies him against:

- (a) any liabilities incurred in defending any proceedings (whether civil or criminal):
  - (i) in which judgment is given in his or her favor or he or she is acquitted;
  - (ii) which are discontinued otherwise than for some benefit conferred by him or her or on his or her behalf or some detriment suffered by him or her; or
  - (iii) which are settled on terms which include such benefit or detriment and, in the opinion of a majority of the directors of the company (excluding any director who conferred such benefit or on whose behalf such benefit was conferred or who suffered such detriment), he or she was substantially successful on the merits in his or her resistance to the proceedings; or
- (b) any liability incurred otherwise than to the company if he or she acted in good faith with a view to the best interests of the company;
- (c) any liability incurred in connection with an application made under Article 212 of the Jersey Companies Law in which relief is granted to him or her by the court; or
- (d) any liability against which the company normally maintains insurance for persons other than directors.

Article 77 of the Jersey Companies Law does not prevent a company from purchasing and maintaining directors' and officers' insurance and we maintain a directors' and officers' liability insurance policy for the benefit of our directors and officers.

### Item 7. Recent Sales of Unregistered Securities

On January 12, 2021, the Registrant issued 7,187,500 founder shares to the Sponsor for an aggregate purchase price of \$25,000. In February 2021, the sponsor transferred 20,000 Class B ordinary shares to each of the Investor Directors, resulting in the Sponsor holding 7,107,500 Class B ordinary shares. On March 15, 2021, the Registrant effected a dividend of 0.2 of a share of Class B ordinary shares for each share of Class B ordinary shares, resulting in 8,625,000 shares of Class B ordinary shares being issued and outstanding, of which 8,545,000 were held by the Sponsor.

Simultaneously with the closing of the initial public offering, our Sponsor purchased an aggregate of 5,933,333 private placement warrants at a price of \$1.50 per private placement warrant, for an aggregate price of \$8,900,000. Each private placement warrant is exercisable for one Class A ordinary share at a price of \$11.50 per share, subject to adjustment.

On or prior to November 14, 2021, the Initial PIPE Investors agreed to purchase from the Registrant, in the aggregate, 10,500,000 Class A ordinary shares at \$10.00 per share for an aggregate commitment amount of \$105.0 million. On June 14, 2022, the Registrant entered into subsequent subscription agreements with the June Subsequent PIPE Investors, pursuant to which the June Subsequent PIPE Investors collectively subscribed for 800,000 Class A ordinary shares for an aggregate purchase price equal to \$8.0 million. On July 15, 2022, the Registrant entered into subsequent subscription agreements with the July Subsequent PIPE Investors collectively subscribed for 500,000 Class A ordinary shares price equal to \$8.0 million. On July 15, 2022, the Registrant entered into subsequent subscription agreements with the July Subsequent PIPE Investors, pursuant to which the July Subsequent PIPE Investors collectively subscribed for 500,000 Class A ordinary shares for an aggregate purchase price equal to \$5,000,000.

In connection with the initial public offering, (i) on February 22, 2021, the Registrant, the Sponsor and Dynamo Master Fund entered into the Sponsor Forward Purchase Agreement, which was subsequently amended by the assignment and assumption agreement entered into by and between the Sponsor and Burwell on December 20, 2021, under which the Sponsor assigned, and Burwell assumed, all of the Sponsor's rights and benefits under the Sponsor Forward Purchase Agreement, pursuant to which Burwell and Dynamo Master Fund committed to subscribe for and purchase 16,000,000 Class A ordinary shares and 5,333,333 warrants for an aggregate commitment amount of \$160.0 million; and (ii) the Registrant and Beauty Ventures LLC entered into a Forward Purchase Agreement on March 1, 2021, pursuant to which Beauty Ventures committed to subscribe for and purchase 17,300,000 Class A ordinary shares and up to 5,766,666 warrants for an aggregate commitment amount of \$173.0 million.

In connection with the closing of the Business Combination, (i) the Registrant issued 20,000 Class A ordinary shares to Aaron Chatterley, who had been appointed as an independent director in December 2021 and (ii) the Sponsor elected to convert \$1,500,000 of the Convertible Working Capital Note balance into warrants at a price of \$1.50 per warrant for a total of 1,000,000 warrants.

We believe the offers, sales and issuances of the above securities were exempt from registration under the Securities Act (or Regulation D or Regulation S promulgated thereunder) by virtue of Section 4(a)(2) of the Securities Act because the issuance of securities to the recipients did not involve a public offering. The recipients of the securities in each of these transactions represented their intentions to acquire the securities for investment only and not with a view to or for sale in connection with any distribution thereof, and appropriate legends were placed upon the stock certificates issued in these transactions. All recipients had adequate access, through their relationships with us, to information about us. The sales of these securities were made without any general solicitation or advertising.

### Item 8. Exhibits

- (a) Exhibits
- The Exhibit Index is hereby incorporated herein by reference.
- (b) Financial Statement Schedules

All schedules have been omitted because they are not required, are not applicable or the information is otherwise set forth in the consolidated financial statements and related notes thereto.

## Item 9. Undertakings

- (a) The undersigned Registrant hereby undertakes to provide to the underwriters at the closing specified in the underwriting agreement certificates in such denominations and registered in such names as required by the underwriters to permit prompt delivery to each purchaser.
- (b) Insofar as indemnification for liabilities arising under the Securities Act may be permitted to directors, officers and controlling persons of the Registrant pursuant to the foregoing provisions, or otherwise, the Registrant has been advised that in the opinion of the SEC, such indemnification is against public policy as expressed in the Securities Act and is, therefore, unenforceable. In the event that a claim for indemnification against such liabilities (other than the payment by the Registrant of expenses incurred or paid by a director, officer or controlling person of the Registrant in the successful defense of any action, suit or proceeding) is asserted by such director, officer or controlling person in connection with the securities being registered, the Registrant will, unless in the opinion of its counsel the matter has been settled by controlling precedent, submit to a court of appropriate jurisdiction the question whether such indemnification by it is against public policy as expressed in the Securities Act and will be governed by the final adjudication of such issue.
- (c) The undersigned Registrant hereby undertakes that:
  - (1) For purposes of determining any liability under the Securities Act, the information omitted from the form of prospectus filed as part of this Registration Statement in reliance upon Rule 430A and contained in a form of prospectus filed by the Registrant pursuant to Rule 424(b)(1) or (4) or 497(h) under the Securities Act shall be deemed to be part of this Registration Statement as of the time it was declared effective.
  - (2) For the purpose of determining any liability under the Securities Act, each post-effective amendment that contains a form of prospectus shall be deemed to be a new registration statement relating to the securities offered therein, and the offering of such securities at that time shall be deemed to be the initial bona fide offering thereof.

# EXHIBITS

Exhibit No.	
2.1*	Agreement and Plan of Merger, dated as of November 15, 2021, by and among the Registrant, Merger Sub and Obagi (incorporated by reference to
	Exhibit 2.1 to Amendment No. 7 to the Registration Statement on Form F-4 (Reg. No. 333-262692), filed with the SEC on July 1, 2022).
2.2*	Equity Purchase Agreement, dated as of November 15, 2021, by and among the Registrant, Waldencast LP, Holdco Purchaser, Milk, the Milk
	Members and the Equityholder Representative (incorporated by reference to Exhibit 2.2 to Amendment No. 7 to the Registration Statement on Form
	<u>F-4 (Reg. No. 333-262692), filed with the SEC on July 1, 2022).</u>
3.1*	Memorandum and Articles of Association of the Registrant (incorporated by reference to Exhibit 1.1 to the Report on Form 20-F (Reg. No. 001-
	<u>40207), filed with the SEC on August 3, 2022).</u>
3.2*†	Specimen ordinary share certificate of the Registrant (incorporated by reference to Exhibit 4.5 to Amendment No. 7 to the Registration Statement on
	Form F-4 (Reg. No. 333-262692), filed with the SEC on July 1, 2022).
3.3*	Warrant Agreement, dated March 15, 2021, between Waldencast Acquisition Corp. and Continental Stock Transfer & Trust Company (incorporated
	by reference to Exhibit 4.4 to Amendment No. 7 to the Registration Statement on Form F-4 (Reg. No. 333-262692), filed with the SEC on July 1,
5.1	<u>2022).</u>
5.1	Opinion of Maples and Calder (Jersey) LLP, Jersey, as to the validity of the Registrant's ordinary shares.
5.2	Opinion of Skadden, Arps, Slate, Meagher & Flom LLP as to the validity of the Registrant's warrants.
10.1†*	Sponsor Support Agreement, dated November 15, 2021, by and among the Sponsor, the Registrant, certain directors of the Registrant and Obagi (incorporated by reference to Exhibit 10.1 to Amendment No. 7 to the Registration Statement on Form F-4 (Reg. No. 333-262692), filed with the
	<u>SEC on July 1, 2022).</u>
10.2†*	Sec on July 1, 2022). Sponsor Support Agreement, dated November 15, 2021, by and among the Sponsor, the Registrant and Milk (incorporated by reference to Exhibit
10.2	10.2 to Amendment No. 7 to the Registration Statement on Form F-4 (Reg. No. 333-262692), filed with the SEC on July 1, 2022).
10.3†*	Stockholder Support Agreement, dated November 15, 2021, by and among the Registrant, Cedarwalk Skincare Ltd. and Obagi (incorporated by
10.5	reference to Exhibit 10.3 to Amendment No. 7 to the Registration Statement on Form F-4 (Reg. No. 333-262692), filed with the SEC on July 1,
	2022).
10.4*	Form of Subscription Agreement, by and between the Registrant and the undersigned subscriber party thereto (incorporated by reference to Exhibit
	10.4 to Amendment No. 7 to the Registration Statement on Form F-4 (Reg. No. 333-262692), filed with the SEC on July 1, 2022).
10.5*	Form of Lock-Up Agreement (incorporated by reference to Exhibit G of Exhibit 2.1 to Amendment No. 7 to the Registration Statement on Form F-4
	(Reg. No. 333-262692), filed with the SEC on July 1, 2022).
10.6*	Amended and Restated Registration Rights Agreement, dated July 27, 2022, by and among the Registrant, the Sponsor, certain former shareholders
	of Obagi and certain former members of Milk (incorporated by reference to Exhibit 4.8 to the Report on Form 20-F (Reg. No. 001-40207), filed with
	the SEC on August 3, 2022).
10.7*	Waldencast plc 2022 Incentive Award Plan (incorporated by reference to Exhibit 4.9 to the Amendment No. 1 to the Report on Form 20-F (Reg. No.
	<u>001-40207), filed with the SEC on August 3, 2022).</u>
10.8*	Letter Agreement, dated March 15, 2021, among the Registrant, the Sponsor and the Sponsor's officers and directors (incorporated by reference to
	Exhibit 10.6 to Amendment No. 7 to the Registration Statement on Form F-4 (Reg. No. 333-262692), filed with the SEC on July 1, 2022).
10.9*	Investment Management Trust Agreement, dated March 15, 2021, between the Registrant and Continental Stock Transfer & Trust Company, as
	trustee (incorporated by reference to Exhibit 10.7 to Amendment No. 7 to the Registration Statement on Form F-4 (Reg. No. 333-262692), filed with
	<u>the SEC on July 1, 2022).</u>
10.10*	Administrative Services Agreement, dated March 15, 2021, between the Registrant and the Sponsor (incorporated by reference to Exhibit 10.8 to
	Amendment No. 7 to the Registration Statement on Form F-4 (Reg. No. 333-262692), filed with the SEC on July 1, 2022).

10.11*	Sponsor Warrants Purchase Agreement, dated March 15, 2021, between the Registrant and the Sponsor (incorporated by reference to Exhibit 10.9 to
	Amendment No. 7 to the Registration Statement on Form F-4 (Reg. No. 333-262692), filed with the SEC on July 1, 2022).
10.12*	Indemnity Agreement, dated July 27, 2022, between the Registrant and Michel Brousset (incorporated by reference to Exhibit 4.14 to the Report on
	Form 20-F (Reg. No. 001-40207), filed with the SEC on August 3, 2022).
10.13*	Indemnity Agreement, dated July 27, 2022, between the Registrant and Felipe Dutra (incorporated by reference to Exhibit 4.15 to the Report on
	Form 20-F (Reg. No. 001-40207), filed with the SEC on August 3, 2022).
10.14*	Indemnity Agreement, dated July 27, 2022, between the Registrant and Cristiano Souza (incorporated by reference to Exhibit 4.16 to the Report on
	Form 20-F (Reg. No. 001-40207), filed with the SEC on August 3, 2022).
10.15*	Indemnity Agreement, dated July 27, 2022, between the Registrant and Sarah J. Brown (incorporated by reference to Exhibit 4.17 to the Report on
	Form 20-F (Reg. No. 001-40207), filed with the SEC on August 3, 2022).
10.16*	Indemnity Agreement, dated July 27, 2022, between the Registrant and Juliette Hickman (incorporated by reference to Exhibit 4.18 to the Report on
	Form 20-F (Reg. No. 001-40207), filed with the SEC on August 3, 2022).
10.17*	Indemnity Agreement, dated July 27, 2022, between the Registrant and Lindsay Pattison (incorporated by reference to Exhibit 4.19 to the Report on
	Form 20-F (Reg. No. 001-40207), filed with the SEC on August 3, 2022).
10.18*	Indemnity Agreement, dated July 27, 2022, between the Registrant and Zack Werner (incorporated by reference to Exhibit 4.20 to the Report on
	Form 20-F (Reg. No. 001-40207), filed with the SEC on August 3, 2022).
10.19*	Indemnity Agreement, dated July 27, 2022, between the Registrant and Aaron Chatterley (incorporated by reference to Exhibit 4.21 to the Report on
	Form 20-F (Reg. No. 001-40207), filed with the SEC on August 3, 2022).
10.20*	Indemnity Agreement, dated July 27, 2022, between the Registrant and Simon Dai (incorporated by reference to Exhibit 4.22 to the Report on Form
	<u>20-F (Reg. No. 001-40207), filed with the SEC on August 3, 2022).</u>
10.21*	Promissory Note, dated January 12, 2021, issued to the Sponsor (incorporated by reference to Exhibit 10.18 to Amendment No. 7 to the Registration
	Statement on Form F-4 (Reg. No. 333-262692), filed with the SEC on July 1, 2022).
10.22*	Promissory Note, dated August 18, 2021, issued to the Sponsor (incorporated by reference to Exhibit 10.19 to Amendment No. 7 to the Registration
	Statement on Form F-4 (Reg. No. 333-262692), filed with the SEC on July 1, 2022).
10.23*	Forward Purchase Agreement, dated February 22, 2021, by and among the Registrant, the Sponsor and Dynamo Master Fund (incorporated by
	reference to Exhibit 10.24 to Amendment No. 7 to the Registration Statement on Form F-4 (Reg. No. 333-262692), filed with the SEC on July 1,
	<u>2022).</u>
10.24*	Forward Purchase Agreement, dated March 1, 2021, between the Registrant and Beauty Ventures (incorporated by reference to Exhibit 10.25 to
	Amendment No. 7 to the Registration Statement on Form F-4 (Reg. No. 333-262692), filed with the SEC on July 1, 2022).
10.25*	Assignment, Assumption and Joinder Agreement to the Forward Purchase Agreement, dated December 20, 2021, between the Sponsor and Burwell
	Mountain PTC LLC, as trustee of Burwell Mountain Trust (incorporated by reference to Exhibit 10.26 to Amendment No. 7 to the Registration
	Statement on Form F-4 (Reg. No. 333-262692), filed with the SEC on July 1, 2022).

10.26*	Investor Rights Agreement, by and among the Registrant, Cedarwalk Skincare Ltd., the Sponsor and CWC Skincare Ltd., the guarantor of
	Cedarwalk Skincare Ltd.'s obligations thereunder (incorporated by reference to Exhibit 4.28 to the Report on Form 20-F (Reg. No. 001-40207), filed
	with the SEC on August 3, 2022).
10.27*	Promissory Note, dated May 20, 2022, issued to the Sponsor (incorporated by reference to Exhibit 10.43 to Amendment No. 7 to the Registration
	Statement on Form F-4 (Reg. No. 333-262692), filed with the SEC on July 1, 2022).
10.29*	Promissory Note, dated July 15, 2022, issued to the Sponsor (incorporated by reference to Exhibit 10.2 to the Current Report on Form 8-K, filed with
	the SEC on July 15, 2022).
10.30*†	Credit Agreement, dated June 24, 2022, by and among Waldencast Finco Limited, Waldencast Partners LP, as the parent guarantor, the lenders party
	thereto and JPMorgan Chase Bank, N.A., as administrative agent (incorporated by reference to Exhibit 4.31 to the Report on Form 20-F (Reg. No.
	<u>001-40207), filed with the SEC on August 3, 2022).</u>
10.31*	Waiver and Agreement, dated as of July 25, 2022, by and between Waldencast Acquisition Corp. and Burwell Mountain PTC LLC, as trustee of
	Burwell Mountain Trust (incorporated by reference to Exhibit 4.32 to the Report on Form 20-F (Reg. No. 001-40207), filed with the SEC on August
	<u>3, 2022).</u>
10.32*	Joinder to the Letter Agreement, dated as of July 7, 2022, by and between the Registrant and Burwell Mountain PTC LLC, as trustee of Burwell
	Mountain Trust (incorporated by reference to Exhibit 4.33 to the Report on Form 20-F (Reg. No. 001-40207), filed with the SEC on August 3, 2022).
10.33*	Joinder to the Letter Agreement, dated as of December 16, 2021, by and between the Registrant and Aaron Chatterley (incorporated by reference to
	Exhibit 4.34 to the Report on Form 20-F (Reg. No. 001-40207), filed with the SEC on August 3, 2022).
10.34*	Joinder to the Letter Agreement, dated as of July 27, 2022, by and between the Registrant and Simon Dai (incorporated by reference to Exhibit 4.35
	to the Report on Form 20-F (Reg. No. 001-40207), filed with the SEC on August 3, 2022).
21.1	List of Subsidiaries of the Registrant.
23.1	Consent of Marcum LLP.
23.2	Consent of Deloitte & Touche LLP.
23.3	Consent of WithumSmith+Brown, PC.
23.4	Consent of Maples and Calder (Jersey) LLP, Jersey (included as part of Exhibit 5.1)
23.5	Consent of Skadden, Arps, Slate, Meagher & Flom LLP (included as part of Exhibit 5.2).
24.1	Powers of Attorney (included in the signature pages to this registration statement).
107	<u>Filing Fee Table.</u>

\* Previously filed.

\* Portions of this exhibit have been omitted pursuant to Item 601(b)(10)(iv) of Regulation S-K on the basis that the Registrant customarily and actually treats that information as private or confidential and the omitted information is not material.

### SIGNATURES

Pursuant to the requirements of the Securities Act of 1933, as amended, the Registrant certifies that it has reasonable grounds to believe that it meets all of the requirements for filing on Form F-1 and has duly caused this registration statement to be signed on its behalf by the undersigned, thereunto duly authorized, in the City of White Plains, State of New York, on 24th day of August, 2022.

## WALDENCAST PLC

By: /s/ Michel Brousset

Name: Michel Brousset Title: Chief Executive Officer

Each person whose signature appears below constitutes and appoints each of Michel Brousset and Hind Sebti as his or her true and lawful attorney-in-fact and agent, each acting alone, with full power of substitution and resubstitution, for him or her and in his or her name, place and stead, in any and all capacities, to sign any or all amendments (including post-effective amendments) to this registration statement and to sign any related registration statement that is to be effective upon filing pursuant to Rule 462(b) under the Securities Act of 1933, as amended, and to file the same, with all exhibits thereto, and other documents in connection therewith, with the Securities and Exchange Commission, granting unto said attorneys-in-fact and agents, each acting alone, full power and authority to do and perform each and every act and thing requisite and necessary to be done in and about the premises, as fully to all intents and purposes as he might or could do in person, hereby ratifying and confirming all that said attorneys-in-fact and agents, each action alone, or his substitute or substitutes, may lawfully do or cause to be done by virtue hereof.

Pursuant to the requirements of the Securities Act of 1933, as amended, this registration statement has been signed by the following persons in the capacities and on the dates indicated.

Signature	Title	Date
/s/ Michel Brousset Michel Brousset	Chief Executive Officer and Director (Principal Executive Officer, Principal Financial Officer and Principal Accounting Officer)	August 24, 2022
/s/ Felipe Dutra Felipe Dutra	Executive Chairman of the Board of Directors	August 24, 2022
/s/ Hind Sebti Hind Sebti	Chief Operating Officer	August 24, 2022
/s/ Sarah Brown Sarah Brown	Director	August 24, 2022
/s/ Juliette Hickman Juliette Hickman	Director	August 24, 2022
/s/ Lindsay Pattison Lindsay Pattison	Director	August 24, 2022
/s/ Cristiano Souza Cristiano Souza	Director	August 24, 2022
/s/ Zack Werner Zack Werner	Director	August 24, 2022
Simon Dai	Director	August 24, 2022
/s/ Aaron Chatterley Aaron Chatterley	Director	August 24, 2022
	II-7	

# SIGNATURE OF AUTHORIZED U.S. REPRESENTATIVE OF THE REGISTRANT

Pursuant to the requirements of the Securities Act, as amended, the undersigned, the duly authorized representative in the U.S. of the Registrant has signed this Registration Statement on August 24, 2022.

# WALDENCAST PLC

By: /s/ Michel Brousset

Name: Michel Brousset Title: Chief Executive Officer



#### Our ref: AMF/781326-000003/32305749

Waldencast plc 2nd Floor, Sir Walter Raleigh House 48-50 Esplanade St Helier Jersey JE2 3QB

24 August 2022

### Waldencast plc (the "Company")

We have acted as counsel as to Jersey law to the Company. This opinion is being delivered in connection with the Registration Statement of the Company on Form F-1 filed with the United States Securities and Exchange Commission (the "**Commission**") on 24 August 2022 under the United States Securities Act of 1933, as amended (the "**Act**") (including its exhibits, the "**Registration Statement**"), pursuant to which:

- (a) the Company may issue certain class A ordinary shares of US\$0.0001 each in the capital of the Company (the "Class A Ordinary Shares");
- (b) certain selling shareholders may sell:
  - (i) certain Class A Ordinary Shares; and
  - certain warrants exercisable to purchase Class A Ordinary Shares issued pursuant to a warrant agreement dated 15 March 2021 between the Company and Continental Stock Transfer and Trust Company (the "Warrants").

Each offer of Class A Ordinary Shares or Warrants will be the subject of a prospectus supplement which, taken together with the base prospectus set out in the Registration Statement, will form a prospectus (a "**Prospectus**").

This opinion is given in accordance with the terms of the Legal Matters section of the Registration Statement.

## 1 Documents Reviewed

We have reviewed originals, copies, drafts or conformed copies of the following documents:

1.1 The certificate of incorporation of the Company and certificate of continuance of the Company dated 26 July 2022 (the "**Certificate of Continuance**"), the consent dated 26 July 2022 issued to the Company pursuant to the Control of Borrowing (Jersey) Order 1958, the consents issued by the Registrar of Companies of the Jersey Financial Services Commission dated 26 July 2022 and 24 August 2022 to the issue of the Warrants by the Company pursuant to the Control of Borrowing (Jersey) Order 1958 and the memorandum and articles of association of the Company as registered or adopted on 26 July 2022 (the "**Memorandum and Articles**").

## Maples and Calder (Jersey) LLP

2nd Floor Sir Walter Raleigh House 48-50 Esplanade St Helier JE2 3QB Jersey Tel +44 1534 495 300 Fax +44 1534 495 301 maples.com Registered in Jersey with limited liability under the Limited Liability Partnerships (Jersey) Law 2017 Registered number 64 Altst of partners is available on request

- 1.2 A certificate of good standing in respect of the Company issued by the Jersey Financial Services Commission on 24 August 2022 (the "Certificate of Good Standing").
- 1.3 A certificate from a director of the Company, a copy of which is attached to this opinion (the "Director's Certificate").
- 1.4 The Registration Statement.
- 1.5 The public records relating to the Company available for inspection via the website of the Registrar of Companies in Jersey (including, as applicable, the records and information maintained by the Registrar of Companies as Registrar under the Security Interests (Jersey) Law 2012) ("SIJL") at the time we inspected such records (the "Public Records").
- 1.6 The response received by us today from the office of the Viscount of the Royal Court of Jersey to our enquiry made to such office in respect of the Company (the "Viscount Response").
- 1.7 The response received by us today from the office of the Judicial Greffe in Jersey to our enquiry made to such office in respect of a creditors' winding up in relation to the Company (the "**Creditor Winding Up Response**").
- 1.8 Save for the searches referred to at paragraphs 1.5 to 1.7 (inclusive) and our examination of documentation we have expressly referred to, we have not made any searches or enquiries concerning, and have not examined any documents entered into by or affecting, the Company or any other person.

#### 2 Assumptions

The following opinions are given only as to, and based on, circumstances and matters of fact existing and known to us on the date of this opinion letter. These opinions only relate to the laws of Jersey which are in force on the date of this opinion letter. In giving the following opinions, we have relied (without further verification) upon the completeness and accuracy, as at the date of this opinion letter, of the Director's Certificate and the Certificate of Good Standing. We have also relied upon the following assumptions, which we have not independently verified:

- 2.1 Copies of documents provided to us are true and complete copies of, or in the final forms of, the originals, and translations of documents provided to us are complete and accurate.
- 2.2 All signatures, initials and seals are genuine.
- 2.3 The Viscount Response (construed as if the expression "to the best of my knowledge and belief" or similar are not included) is accurate and complete.
- 2.4 The Creditor Winding Up Response (construed as if the expression "to the best of my knowledge and belief" or similar are not included) is accurate and complete.
- 2.5 The Company will receive or has received money or money's worth in consideration for the issue of the Class A Ordinary Shares and none of the Class A Ordinary Shares were or will be issued for less than par value.
- 2.6 The subscription monies for the Class A Ordinary Shares have been or will be paid in full to the Company and the Class A Ordinary Shares have been or will be issued in accordance with the Memorandum and Articles.
- 2.7 The Company has not and will not issue any Class A Ordinary Shares in excess of the authorised share capital of the Company.
- 2.8 The Registration Statement has been, or will be, authorised and duly executed and delivered by or on behalf of all relevant parties in accordance with all relevant laws.
- 2.9 There is no document or other information or matter (including, without limitation, any non- binding or unenforceable arrangement or understanding) that has not been provided or disclosed to us that is relevant to or that might affect the opinions expressed in this opinion.
- 2.10 Save as aforesaid we have not been instructed to undertake and have not undertaken any further enquiry or due diligence in relation to the transaction the subject of this opinion.

## 3 Opinions

Based upon and subject to the foregoing assumptions and the qualifications set out below, and having regard to such legal considerations as we deem relevant, we are of the opinion that once (a) the Class A Ordinary Shares to be offered by the Company as contemplated by a Prospectus (including the issuance of Class A Ordinary Shares upon the exercise of the Warrants) have been duly authorised for issue, (b) the Class A Ordinary Shares to be offered by the Company as contemplated by a Prospectus (including the issuance of Class A Ordinary Shares upon the exercise of the Warrants) have been duly authorised for issue, (b) the Class A Ordinary Shares to be offered by the Company as contemplated by a Prospectus (including the issuance of Class A Ordinary Shares upon the exercise of the Warrants) have been duly issued by the Company in accordance with the Memorandum and Articles and against payment in full of the consideration as set out in a Prospectus and in accordance with the terms set out in such Prospectus and (c) all necessary consents have been obtained from the Jersey Financial Services Commission in respect of the Warrants and any Prospectus, such Class A Ordinary Shares will be validly issued, fully paid and non-assessable shares and, upon entry on the register of members of the Company, the holders of the Class A Ordinary Shares will be the registered holder of such number of Class A Ordinary Shares as will be noted against their respective names on the register of members of the Company. As a matter of Jersey law, a share is only issued when it has been entered in the register of members.

## 4 Qualifications

The opinions expressed above are subject to the following qualifications:

- 4.1 To maintain the Company in good standing with the Registrar of Companies in Jersey under the laws of Jersey, annual filing fees must be paid and returns made to the Registrar of Companies in Jersey within the time frame prescribed by law.
- 4.2 Under Jersey law, the register of members (shareholders) is *prima facie* evidence of title to shares and this register would not record a third party interest in such shares. There are certain limited circumstances where an application may be made to the Jersey court by a person aggrieved, or a member of the company, or the company for rectification of the register. The Jersey court may refuse such application or may order rectification of the register and payment by the company of any damages sustained by a party aggrieved. As far as we are aware, such applications are rarely made in Jersey and for the purposes of the opinion given in paragraph 3 there are no circumstances or matters of fact known to us on the date of this opinion which would properly form the basis for an application for an order for rectification of the register of members of the Company, but if such an application were made in respect of the Class A Ordinary Shares, then the validity of such shares may be subject to re-examination by the Jersey court.
- 4.3 In this opinion the phrase "non-assessable" means, with respect to the issuance of shares, that a shareholder shall not, in respect of the relevant shares and in the absence of a contractual arrangement, or an obligation pursuant to the memorandum and articles of association, to the contrary, have any obligation to make further contributions to the Company's assets (except in exceptional circumstances, such as involving fraud, the establishment of an agency relationship or an illegal or improper purpose or other circumstances in which a court may be prepared to pierce or lift the corporate veil or the shareholder is a contributory as defined under the Law.
- 4.4 The obligations of the Company may be subject to restrictions pursuant to United Nations, European Union and United Kingdom sanctions as implemented under the laws of Jersey and other sanctions or other restrictive measures imposed by Jersey authorities, under Jersey legislation.
- 4.5 The search of the Public Records is not conclusively able to reveal whether or not:
  - (a) a winding up order has been made or a resolution passed to wind up the Company;
  - (b) an order has been made or resolution passed to appoint a liquidator or a provisional liquidator to the Company; or
  - (c) a security interest has been created and perfected under the SIJL.
- 4.6 The Viscount Response relates only to the property of the Company being declared *en désastre*. There is no formal procedure to determine whether the Company is bankrupt pursuant to the Interpretation (Jersey) Law 1954, and the Viscount Response does not confirm whether any statutory demand has been served through the Viscount's Department.

- 4.7 The Creditor Winding Up Response relates only to a search of the Royal Court of Jersey civil records in respect of applications for a creditors' winding up pursuant to Articles 157A to 157C (inclusive) of the Law.
- 4.8 The Creditor Winding Up Response will not cover:
  - (a) any statutory demand that a creditor has served on the Company as a precursor to the creditors' winding up application;
  - (b) where a creditor has agreed not to issue an application for a creditors' winding up or the claim is for the repossession of goods;
  - (c) a creditors' winding up application which has been filed with the Judicial Greffe but has not yet been recorded in the creditors' winding up applications list with the Judicial Greffe;
  - (d) if an order for a creditors' winding up has been made by the Royal Court of Jersey; and
  - (e) where the creditors' winding up application has been dismissed or terminated by the Royal Court of Jersey.
- 4.9 The Royal Court of Jersey may order that a creditors' winding up commences in respect of a Jersey company on the date the application is made or on such other date as the court deems fit. Accordingly, a creditors' winding up considered by the Royal Court after the date of this opinion may be deemed to commence on a date prior to this opinion.
- 4.10 Information available in public registers in Jersey is limited. There is a register of certain Jersey security interests, a record of hypotheques over Jersey real property and a record of mortgages over Jersey-registered ships and aircraft. We have not examined any such public records for the purposes of any opinion given in this opinion letter, other than as expressly referred to in this opinion letter.

We hereby consent to the filing of this opinion as an exhibit to the Registration Statement and to the references to our firm under the heading "Legal Matters" in the prospectus included in the Registration Statement. In providing our consent, we do not thereby admit that we are in the category of persons whose consent is required under section 7 of the Act or the Rules and Regulations of the Commission thereunder.

We express no view as to the commercial terms of the Registration Statement or any ancillary documents or whether such terms represent the intentions of the parties and make no comment with regard to warranties or representations that may be made by the Company.

The opinions in this opinion letter are strictly limited to the matters contained in the Opinions section above and do not extend to any other matters. We have not been asked to review and we therefore have not reviewed any ancillary documents relating to the Registration Statement entered into or to be entered into by the Company and express no opinion or observation upon the terms of any such document.

This opinion letter is addressed to you and may be relied upon by you, your counsel and holders of Class A Ordinary Shares pursuant to the Registration Statement. This opinion letter is limited to the matters detailed herein and is not to be read as an opinion with respect to any other matter.

Yours faithfully

/s/ Maples and Calder (Jersey) LLP

Waldencast plc 2nd Floor, Sir Walter Raleigh House 48-50 Esplanade St Helier Jersey JE2 3QB

To: Maples and Calder (Jersey) LLP 2nd Floor Sir Walter Raleigh House 48-50 Esplanade St. Helier JE2 3QB Jersey

24 August 2022

#### Waldencast plc (the "Company")

I, the undersigned, being a director of the Company, am aware that you are being asked to provide an opinion letter (the "**Opinion**") in relation to certain aspects of Jersey law in relation to connection with the Registration Statement of the Company on Form F-1 filed with the United States Securities and Exchange Commission, pursuant to which:

- (a) the Company may issue certain class A ordinary shares of US\$0.0001 each in the capital of the Company (the "Class A Ordinary Shares");
- (b) certain selling shareholders may sell:
  - (i) certain Class A Ordinary Shares; and
  - certain warrants exercisable to purchase Class A Ordinary Shares issued pursuant to a warrant agreement dated 15 March 2021 between the Cayman Company and Continental Stock Transfer and Trust Company (the "Warrants").

Unless otherwise defined herein, capitalised terms used in this certificate have the respective meanings given to them in the Opinion. I hereby certify on behalf of the Company (and without personal liability) that:

- 1 You have been provided with true and complete copies of:
  - 1.1 The certificate of incorporation of the Company.
  - 1.2 The certificate of continuance dated 26 July 2022 of the Company.
  - 1.3 The consent dated 26 July 2022 issued to the Company pursuant to the Control of Borrowing (Jersey) Order 1958 and the consents issued by the Registrar of Companies of the Jersey Financial Services Commission dated 26 July 2022 and 24 August 2022 to the issue of the Warrants by the Company pursuant to the Control of Borrowing (Jersey) Order 1958 (together the "COBO Consents").
  - 1.4 The memorandum and articles of association of the Company as registered or adopted on 26 July 2022 (the "Memorandum and Articles").
  - 1.5 The register of members of the Company.
  - 1.6 The register of directors and secretaries of the Company.

- 2 The Memorandum and Articles and COBO Consents remain in full force and effect and have not been revoked, superseded or amended and there have been no infringements of any conditions contained in the COBO Consents.
- 3 The shareholders of the Company (the "Shareholders") have not restricted the powers of the directors of the Company in any way.
- 4 Each director of the Company considers the transactions contemplated by the Registration Statement to be of commercial benefit to the Company and has acted in good faith in the best interests of the Company, and for a proper purpose of the Company, in relation to the transactions which are the subject of the Opinion.
- 5 As at the date hereof, the Company was, or will be, able to pay its debts as they fell, or fall, due.
- 6 The Company is not the subject of legal, arbitral, administrative or other proceedings in any jurisdiction. Nor have the directors or Shareholders taken any steps to have the Company struck off or placed in liquidation, nor have any steps been taken to wind up the Company. Nor has any liquidator, provisional liquidator, Viscount of the Royal Court of Jersey or other similar officer been appointed over any of the Company's property or assets. No statutory demand has been received by the Company.
- 7 The Company is not a central bank, monetary authority or other sovereign entity of any state and is not a subsidiary, direct or indirect, of any sovereign entity or state.
- 8 There is nothing contained in the minute book or corporate records of the Company (which we have not inspected) which would or might affect the opinions set out below.
- 9 All documents or information required to be filed with the Registrar of Companies in Jersey in respect of the Company have been filed and appear on the Public Records and are accurate and complete.
- 10 No invitation has been made or will be made by or on behalf of the Company to the public in Jersey to subscribe for any of the Class A Ordinary Shares or the Warrants.
- 11 The Class A Ordinary Shares (including the issuance of Class A Ordinary Shares upon the exercise of the Warrants) have been, or will be, duly registered, and will continue to be registered, in the Company's register of members (shareholders).
- 12 The Class A Ordinary Shares (including the issuance of Class A Ordinary Shares upon the exercise of the Warrants) have been duly authorised and are validly issued as fully paid and non-assessable (as to Jersey stamp duty) shares.
- 13 The Company is subject to income tax in Jersey at a rate of 0% and is an "international services entity" for the purposes of Jersey's goods and services tax legislation.
- 14 The Company has no employees and is not required to have a licence pursuant to the Control of Housing and Work (Jersey) Law 2012.

I confirm that you may continue to rely on this certificate as being true and correct on the day that you issue the Opinion unless I shall have previously notified you in writing personally to the contrary.

(Signature follows on next page)

(Signatures to Maples Jersey Legal Opinion – F-1 Registration Statement – Waldencast plc)

Signature:

Print Name: [\*]

Title: Director

#### ONE MANHATTAN WEST NEW YORK, NY 10001

TEL: (212) 735-3000 FAX: (212) 735-2000 www.skadden.com

## FIRM/AFFILIATE OFFICES

BOSTON CHICAGO HOUSTON LOS ANGELES PALO ALTO WASHINGTON, D.C. WILMINGTON BEIJING BRUSSELS FRANKFURT HONG KONG LONDON MUNICH PARIS SÃO PAULO SEOUL SHANGHAI SINGAPORE TOKYO TORONTO

August 24, 2022

Waldencast plc 10 Bank Street, Suite 350 White Plains, NY 10606

RE: Waldencast plc Registration Statement on Form F-1

Ladies and Gentlemen:

We have acted as special United States counsel to Waldencast plc, a public limited company incorporated under the laws of Jersey (the "Company"), in connection with (a) the issuance of up to 29,533,282 Class A ordinary shares, par value \$0.0001 per share, of the Company (the "Class A Ordinary Shares") upon the exercise of warrants (the "Warrants") issued pursuant to the Warrant Agreement, dated March 15, 2021 (the "Warrant Agreement"), by and between the Company (f/k/a Waldencast Acquisition Corp.) and Continental Stock Transfer & Trust Company, as warrant agent (such shares, the "Warrant Shares"), and (b) the resale by the selling shareholders (the "Selling Shareholders") of up to 18,033,332 Warrants held by the Selling Shareholders (the "Secondary Warrants"). The Warrant Shares and the Secondary Warrants are collectively referred to herein as the "Securities."

This opinion is being furnished in accordance with the requirements of Item 601(b)(5) of Regulation S-K under the Securities Act of 1933 (the "Securities Act").

In rendering the opinions stated herein, we have examined and relied upon the following:

(a) the registration statement on Form F-1 of the Company relating to the Securities, filed on the date hereof with the Securities and Exchange Commission (the "Commission") under the Securities Act allowing for delayed offerings pursuant to Rule 415 of the General Rules and Regulations (the "Rules and Regulations") (such registration statement being hereinafter referred to as the "Registration Statement");

(b) the form of Warrant Certificate (included in the Warrant Agreement) (the "Warrant Certificate"); and

(c) an executed copy of the Warrant Agreement.

We have also examined originals or copies, certified or otherwise identified to our satisfaction, of such records of the Company and the Selling Shareholders and such agreements, certificates and receipts of public officials, certificates of officers or other representatives of the Company and the Selling Shareholders and others, and such other documents as we have deemed necessary or appropriate as a basis for the opinions stated below.

In our examination, we have assumed the genuineness of all signatures, including electronic signatures, the legal capacity and competency of all natural persons, the authenticity of all documents submitted to us as originals, the conformity to original documents of all documents submitted to us as facsimile, electronic, certified or photocopied copies, and the authenticity of the originals of such copies. As to any facts relevant to the opinions stated herein that we did not independently establish or verify, we have relied upon statements and representations of officers and other representatives of the Company and the Selling Shareholders and others and of public officials, including the factual representations and warranties set forth in the Warrant Agreement.

As used herein, "Transaction Documents" means the Warrant Certificate and the Warrant Agreement.

We do not express any opinion with respect to the laws of any jurisdiction other than the laws of the State of New York (the foregoing being referred to as "Opined-on Law").

Based upon the foregoing and subject to the qualifications and assumptions stated herein, we are of the opinion that the Secondary Warrants constitute valid and binding obligations of the Company, enforceable against the Company in accordance with their terms under the laws of the State of New York.

The opinions stated herein are subject to the following qualifications:

(a) we do not express any opinion with respect to the effect on the opinions stated herein of any bankruptcy, insolvency, reorganization, moratorium, fraudulent transfer, preference and other similar laws or governmental orders affecting creditors' rights generally, and the opinions stated herein are limited by such laws and orders and by general principles of equity (regardless of whether enforcement is sought in equity or at law);

(b) we do not express any opinion with respect to the effect on the opinions stated herein of (i) the compliance or non-compliance of any party to any of the Transaction Documents with any laws, rules or regulations applicable to such party or (ii) the legal status or legal capacity of any party to any of the Transaction Documents;

(c) we do not express any opinion with respect to any law, rule or regulation that is applicable to any party to any Transaction Document or the transactions contemplated thereby solely because such law, rule or regulation is part of a regulatory regime applicable to any such party or any of its affiliates as a result of the specific assets or business operations of such party or such affiliates;

(d) except to the extent expressly stated in the opinions contained herein, we have assumed that each of the Transaction Documents constitutes the valid and binding obligation of each party to such Transaction Document, enforceable against such party in accordance with its terms;

(e) the opinions stated herein are limited to the agreements and documents specifically identified in the opinions contained herein without regard to any agreement or other document referenced in such agreement or document (including agreements or other documents incorporated by reference or attached or annexed thereto);

(f) we do not express any opinion with respect to the enforceability of any provision contained in any Transaction Document relating to any indemnification, contribution, non-reliance, exculpation, release, limitation or exclusion of remedies, waiver or other provisions having similar effect that may be contrary to public policy or violative of federal or state securities laws, rules or regulations, or to the extent any such provision purports to, or has the effect of, waiving or altering any statute of limitations;

(g) we call to your attention that irrespective of the agreement of the parties to any Transaction Document, a court may decline to hear a case on grounds of forum non conveniens or other doctrine limiting the availability of such court as a forum for resolution of disputes; in addition, we call to your attention that we do not express any opinion with respect to the subject matter jurisdiction of the federal courts of the United States of America in any action arising out of or relating to any Transaction Document;

(h) to the extent that any opinion relates to the enforceability of the choice of New York law and choice of New York forum provisions contained in any Transaction Document, the opinions stated herein are subject to the qualification that such enforceability may be subject to, in each case, (i) the exceptions and limitations in New York General Obligations Law sections 5-1401 and 5-1402 and (ii) principles of comity and constitutionality;

(i) we call to your attention that the opinions stated herein are subject to possible judicial action giving effect to governmental actions or laws of jurisdictions other than those with respect to which we express our opinion.

In addition, in rendering the foregoing opinions we have assumed that, at all applicable times:

(a) the Company (i) was duly incorporated and validly existing and in good standing under the Jersey Companies Law, (ii) had requisite legal status and legal capacity under the laws of the jurisdiction of its incorporation and (iii) has complied and will comply with all aspects of the laws of the jurisdiction of its incorporation in connection with the transactions contemplated by, and the performance of its obligations under, the Transaction Documents;

(b) the Company had the corporate power and authority to execute, deliver and perform all its obligations under the Transaction Documents;

(c) each of the Transaction Documents had been duly authorized, executed and delivered by all requisite corporate action on the part of the

Company;

(d) neither the execution and delivery by the Company of the Transaction Documents nor the performance by the Company of its obligations thereunder: (i) conflicted or will conflict with the Amended and Restated Memorandum and Articles of Association or other comparable organizational documents of the Company, (ii) constituted or will constitute a violation of, or a default under, any lease, indenture, agreement, or other instrument to which the Company or its property is subject (except that we do not make the assumption set forth in this clause (ii) with respect to those agreements or instruments expressed to be governed by the laws of the State of New York which are listed in Part II of the Registration Statement), (iii) contravened or will contravene any order or decree of any governmental authority to which the Company or its property is subject, or (iv) violated or will violate any law, rule or regulation to which the Company or its property is subject (except that we do not make the assumption set forth in this clause (v) with respect to the Opined-on Law); and

(e) neither the execution and delivery by the Company of the Transaction Documents nor the performance by the Company of its obligations thereunder, including the issuance or sale, as applicable, of the Securities, required or will require the consent, approval, licensing or authorization of, or any filing, recording or registration with, any governmental authority under any law, rule or regulation of any jurisdiction.

We hereby consent to the reference to our firm under the heading "Legal Matters" in the prospectus forming part of the Registration Statement. We also hereby consent to the filing of this opinion with the Commission as an exhibit to the Registration Statement. In giving this consent, we do not thereby admit that we are within the category of persons whose consent is required under Section 7 of the Securities Act or the Rules and Regulations. This opinion is expressed as of the date hereof unless otherwise expressly stated, and we disclaim any undertaking to advise you of any subsequent changes in the facts stated or assumed herein or of any subsequent changes in applicable laws.

Very truly yours,

/s/ Skadden, Arps, Slate, Meagher & Flom LLP

# Subsidiaries of Waldencast plc

Name of Subsidiary	Jurisdiction of Organization		
Obagi Holdco 1 Limited	Jersey		
Waldencast Cayman LLC	Cayman Islands		
Waldencast Partners LP	Cayman Islands		
Obagi Holdco 2 Limited	Jersey		
Milk Makeup LLC	United States (Delaware)		
Waldencast Finco Limited	Jersey		
Obagi Global Holdings Limited	Cayman Islands		
Obagi Holdings Company Limited	Cayman Islands		
Obagi Cosmeceuticals LLC	United States (Delaware)		
Obagi Netherlands B.V.	Netherlands		
Obagi AsiaPac Limited	Hong Kong		
Waldencast UK Operations Limited	England and Wales		

## INDEPENDENT REGISTERED PUBLIC ACCOUNTING FIRM'S CONSENT

We consent to the inclusion in this Registration Statement of Waldencast plc (formerly known as Waldencast Acquisition Corp.) (the "Company") on Form F-1 of our report dated March 31, 2022, which includes an explanatory paragraph as to the Company's ability to continue as a going concern, with respect to our audits of the financial statements of the Company as of December 31, 2021 and 2020 and for the year ended December 31, 2021 and for the period from December 8, 2020 (inception) through December 31, 2020, which report appears in the Prospectus, which is part of this Registration Statement. We also consent to the reference to our Firm under the heading "Experts" in such Prospectus.

Marcum LLP New York, NY August 24, 2022

# CONSENT OF INDEPENDENT REGISTERED PUBLIC ACCOUNTING FIRM

We consent to the use in this Registration Statement on Form F-1 of Waldencast plc of our report dated April 26, 2022 (June 15, 2022 as to going concern and liquidity described in Note 1) relating to the financial statements of Obagi Global Holdings Limited. We also consent to the reference to us under the heading "Experts" in such Registration Statement.

/s/ Deloitte & Touche LLP

Costa Mesa, CA August 24, 2022

## CONSENT OF INDEPENDENT REGISTERED PUBLIC ACCOUNTING FIRM

We hereby consent to the use in the Prospectus constituting a part of this Registration Statement on Form F-1 of our report dated April 12, 2022 relating to the financial statements of Milk Makeup LLC, which is contained in that Registration Statement. We also consent to the reference to us under the caption "Experts" in the Prospectus.

/s/ WithumSmith+Brown, PC

New York, New York August 24, 2022

#### **Calculation of Filing Fee Tables**

# FORM F-1

(Form Type)

## Waldencast plc

(Exact Name of Registrant as Specified in its Charter)

## Table 1: Newly Registered and Carry Forward Securities

	Security Type	Security Class Title	Fee Calculation or Carry Forward Rule Newly Registere	Amount <u>Registered<sup>(1)</sup></u> d Securities	Proposed Maximum Offering Price Per Unit <sup>(2)</sup>	Maximum Aggregate Offering Price	Fee Rate	Amount of Registration Fee		
Fees to be Paid	Equity	Primary Offering: Class A ordinary shares, par value \$0.0001 per share	457(c)	29,533,282(3)	\$ 9.05	\$ 267,276,202.10	.0000927	\$	24,776.50	
	Equity	Secondary Offering: Class A ordinary shares, par value \$0.0001 per share	457(c)	121,120,063(4)		\$ 1,096,136,570.15	.0000927	\$	101,611.86	
	Warrants	Secondary Offering: Warrants to purchase Class A ordinary shares	457(g)	18,033,332(5)				Ť	(6)	
Carry Forward Securities										
Carry Forward Securit	ties									
		Total Offering Amounts \$1,363,412,772.25						\$	126,388.36	
Total Fees Previous Paid							\$	0.00		
	Total Fee Offset							\$	0.00	
Net Fee Due							\$	126,388.36		

- (1) Pursuant to Rule 416(a) under the Securities Act of 1933, as amended (the "Securities Act"), there are also being registered an indeterminable number of additional securities as may be issued as a result of stock splits, stock dividends or similar transactions.
- (2) Estimated in accordance with Rule 457(c) solely for purposes of calculating the registration fee. The maximum price per Security and the maximum aggregate offering price are based on the average of the \$9.79 (high) and \$8.30 (low) sale price of the Registrant's Class A ordinary shares as reported on the Nasdaq Capital Market on August 22, 2022, which date is within five business days prior to filing this Registration Statement.
- (3) Consists of up to 29,533,282 Class A ordinary shares, comprising (i) 18,033,332 Class A ordinary shares issuable upon the exercise of the private placement warrants and (ii) 11,499,950 Class A ordinary shares issuable upon the exercise of the public warrants.
- (4) Consists of up to 121,120,063 Class A ordinary shares, consisting of (i) 8,545,000 Class A ordinary shares converted from the founder shares held in the aggregate by Burwell Mountain PTC LLC, as trustee of Burwell Mountain Trust, Dynamo Master Fund and Waldencast Ventures LP (each, a member of Waldencast Long-Term Capital LLC, a Cayman Islands limited liability company); (ii) 80,000 Class A ordinary shares converted from the founder shares held by the Investor Directors; (iii) 20,000 Class A ordinary shares issued to Aaron Chatterley in a private placement exempt from registration pursuant to Section 4(a) (2) of the Securities Act, and Rule 506 of Regulation D promulgated thereunder, in connection with the consummation of the Business Combination; (iv) 28,237,506 Class A ordinary shares issued pursuant to the Obagi Merger Agreement; (v) 21,104,225 Class A ordinary shares issuable in exchange for 21,104,225 Class B ordinary shares, par value \$0.0001 per share, pursuant to the Milk Equity Purchase Agreement; (vi) 11,800,000 Class A ordinary shares issued in the PIPE Investments; (vii) 33,300,000 Class A ordinary shares issued pursuant the Forward Purchase Agreements; and (viii) 18,033,332 Class A ordinary shares issuable in respect of the private placement warrants.
- (5) Consists of 18,033,332 private placement warrants.
- (6) In accordance with Rule 457(g), the entire registration fee for the warrants is allocated to the Class A ordinary shares underlying the warrants, and no separate fee is payable for the warrants.